
Making the Money Work: UNAIDS Technical Support to Countries

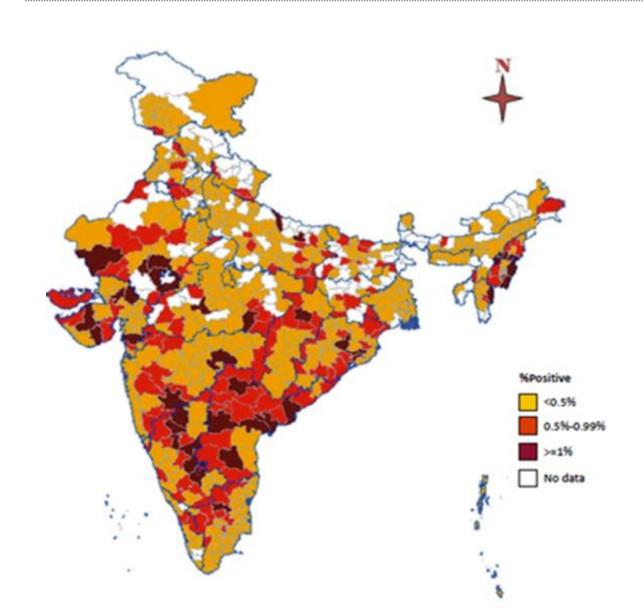




Part 1 The changing environment for technical support provision



Local epidemics - INDIA





Maps illustrate gaps in HIV service provision

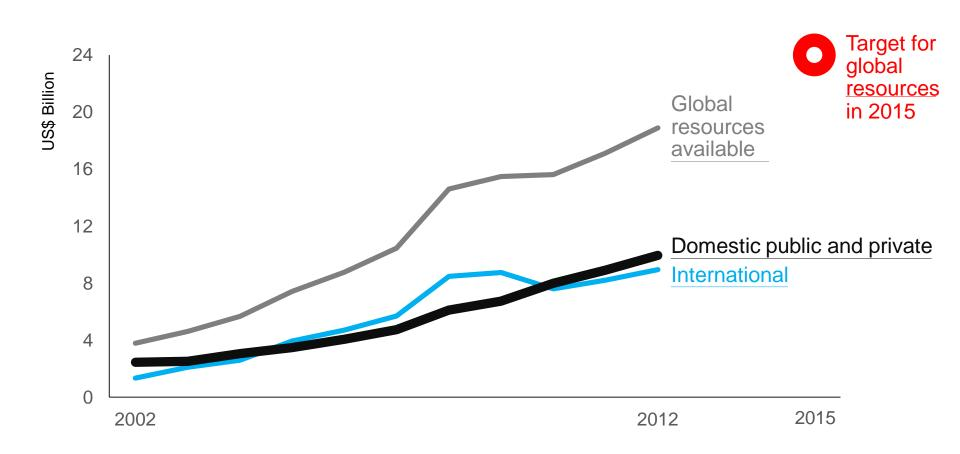
Locations where people meet new sexual partners but where HIV services are absent in Rocha Pinto, Angola, 2012



Source: Hileman S, Pelenda V, Rivas J, Serrano D, Weir SS. Priorities for Local AIDS Control Efforts (PLACE) report for Luanda, Angola 2010–11. Chapel Hill, NC: MEASURE Evaluation, University of North Carolina at Chapel Hill, 2011.



Resources available for HIV in low- and middle-income countries, 2002–2012 and 2015 target*



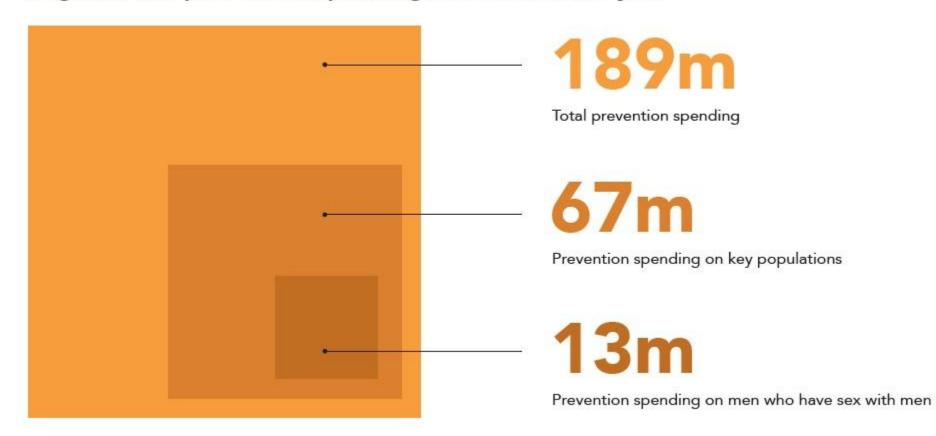
^{*} The UN General Assembly 2011 Political Declaration on HIV and AIDS set a target of US\$ 22bn – 24bn by 2015.



Funding mismatch - AIDS spending for HIV prevention

Example from Asia: <6% investment address over 30% of new infections among MSM

Regional HIV prevention spending, latest available year



Source: www.aidsinfoonline.org

Donors pledge US\$12 billion for Global Fund

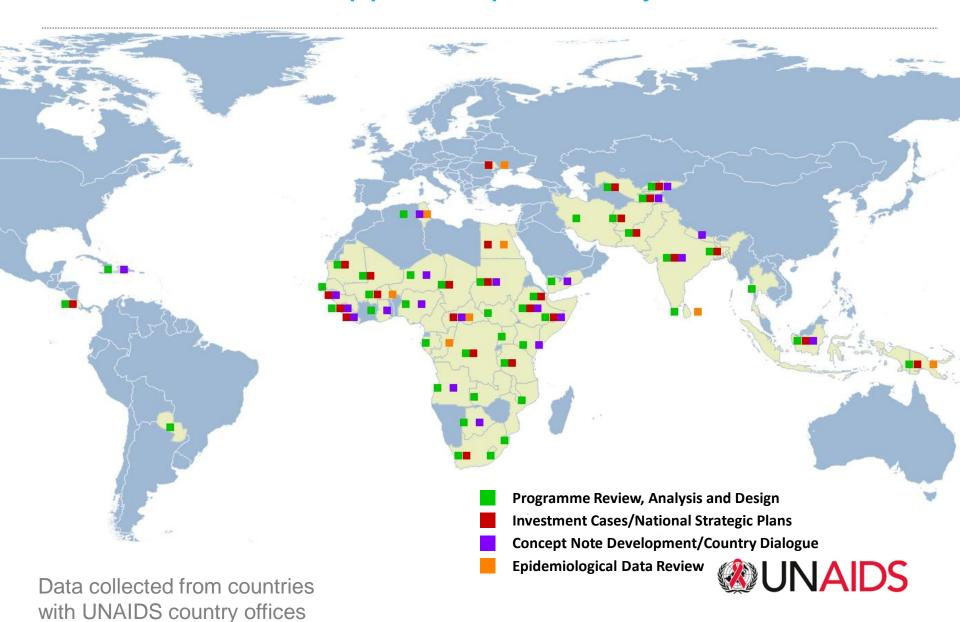




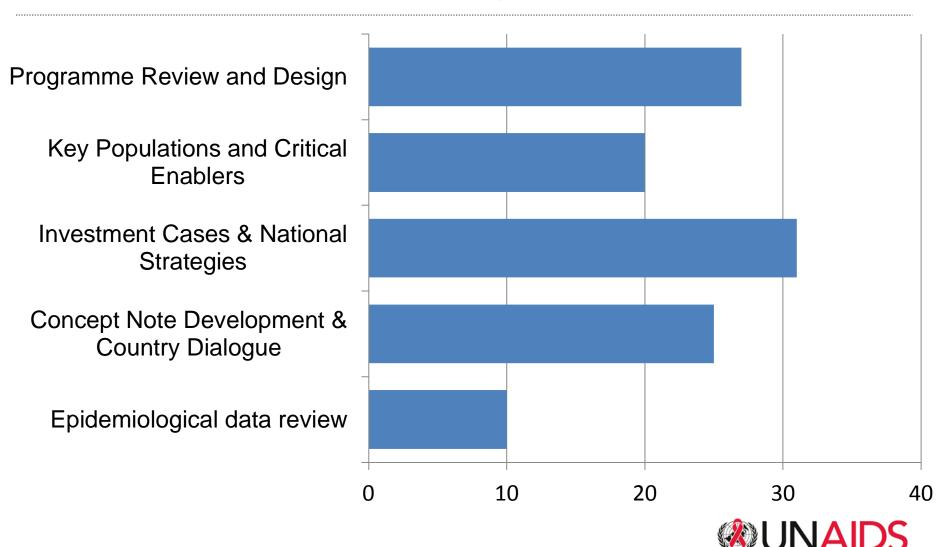
Part 2 Meeting the new technical support needs of countries



Technical Support requested by countries



Technical support priorities of 55 countries planning to submit NFM concept notes in 2014



Differentiated technical support for different countries

Fragile capacity Low progress

Haiti

 Integration in peacekeeping and humanitarian support

Medium capacity Medium progress

Uganda

- Programme Reviews
- Investment Cases/NSP
- Data analysis requests

Exceptional need

Nigeria

- Subnational estimates
- State level Investment cases
- Civil society
- Comprehensive programming

High capacity High progress

Thailand

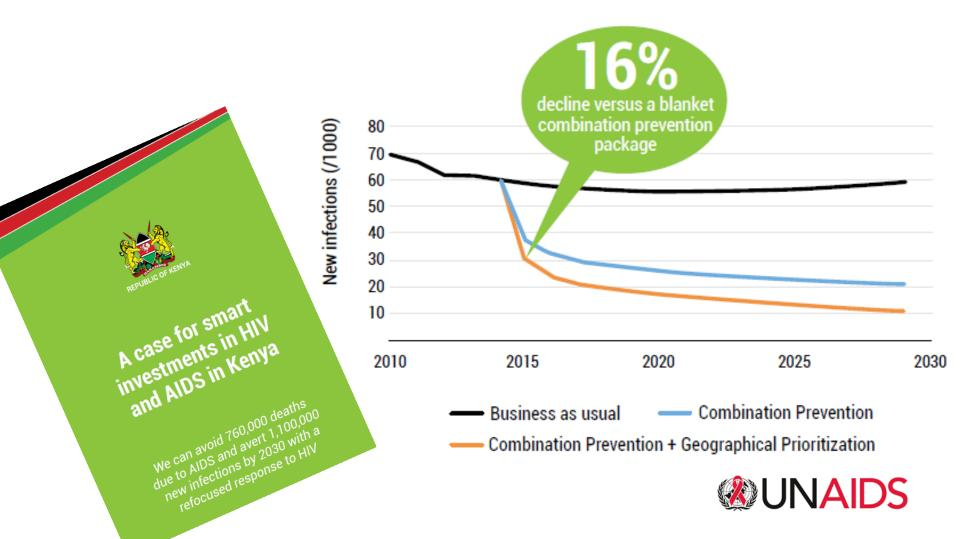
- Investment Case/NSP
- Specific data analysis requests

Country Dialogue

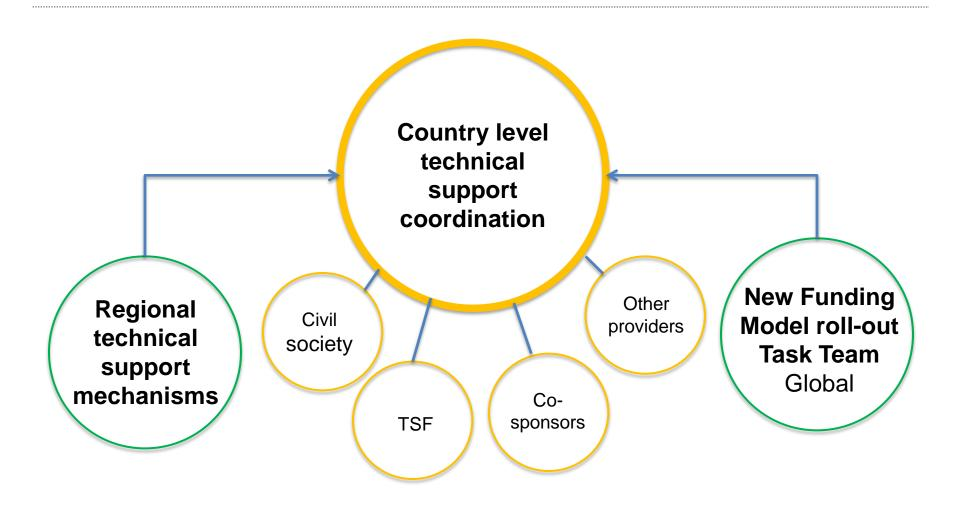
Part 3 How will UNAIDS support countries



Impact of geographical prioritisation on new HIV infections - Kenya



Technical support coordination and delivery model





Part 4 Proof of concept



Results of UNAIDS 2012 Realignment

- 80 staff redeployed from Geneva to regions or 30+ high impact countries
- Reconstituted Regional Support Teams include:
 - Program Gap Analysis Advisers
 - Strategic Investment Advisers
 - Rights / Gender & Social Protection Advisers
 - Community Mobilization Officers
 - Youth & Social Media Mobilizers



Support to country applications under Global Fund Round 8-10

UNAIDS family supported country proposals resulting in **US\$1.7 billion** raised in first two years of implementation

- Round 8 41 countries
- Round 9 37 countries
- Round 10 30 countries were supported overall

15 countries received more intensive support from UNAIDS and WHO in Round 10 with a success rate of 69% compared to an overall success rate of 41%



"As members of the concept note drafting team, UNAIDS supported us through a transparent and inclusive consultation process (...)

Network members representing key populations were consulted to ensure their priority needs were fully understood and incorporated to reflect and complete the country concept note"

Mr Soe Moe Kyaw, Myanmar Positive Group.







IATT for virtual elimination of new HIV infections and keep their mothers alive provided:

- Costing/Resource Analysis
- Monitoring & Evaluation
- Planning and Strategy Development
- Supply chain management
- Adoption of innovation
- Proposal Development



GLOBAL PLAN TOWARDS THE ELIMINATION OF NEW HIV INFECTION AMONG CHILDREN BY 2015 AND KEEPING THEIR MOTHERS ALIVE

2011-2015

Countries included: Cameroon, DRC, Ethiopia, Ghana, Mozambique, Namibia, Nigeria and Zimbabwe

VCT@WORK

5 million women and men workers reached with Voluntary and Confidential HIV Counselling and Testing by 2015

