The Pew Research Center for the People & the Press Pew Global Attitudes Project 44-Nation Major Survey (2002) FINAL TOPLINE

This is the second of two topline releases from this survey. See "What the World Thinks in 2002" (Dec. 4 2002) for other results.

Q.16 For each item on this list, tell me if you think it is happening a lot more, somewhat more, only a little more or not more these days than five years ago. [SHOW CARD]

a. Trade and business ties between (survey country) and other countries

Trade and business ties bet	, .	I AMERI				AMERI	CA					
	United	TIVILITY	1011	-	Argen-	THITLINE	.071	Guate-	Hon-			Vene-
	States	Canada			tina	Bolivia	Brazil	mala	duras	Mexico	Peru	zuela
A lot more	39	34			10	21	31	33	40	41	14	24
Somewhat more	28	35			18	44	39	26	30	36	31	21
Only a little more	16	15			19	20	11	20	19	14	30	31
Not more	9	9			40	5	7	16	7	2	12	22
Don't know/Refused	<u>8</u>	<u>7</u>			12	10	12	<u>5</u>	<u>4</u>	6	13	2
Don't know/kerused	100	100			99	100	100	100	100	<u>0</u> 99	100	$\frac{2}{100}$
	WEST I	EUROPE	2				EAST F	UROPI	C			
	Great			Germany	v		Bul-	Czech			Slovak	
		France	<u>Italy</u>	Total	FRG	GDR	garia		Poland	Russia		Ukraine
A lot more	33	21	26	23	25	17	17	20	36	34	21	42
Somewhat more	28	29	45	33	33	32	25	40	40	41	30	37
Only a little more	22	28	18	27	26	31	15	17	7	14	26	10
Not more	8	18	3	9	9	11	24	16	8	6	20	5
Don't know/Refused	9	<u>5</u>	9	<u>7</u>	7	9	21	7	9	<u>5</u>	<u>3</u>	6
Don't mio w/retuseu	100	101	101	99	100	100	102	100	100	100	100	100
	AFRICA											
	Angola		Ivory					South	Tan-		•	
		Ghana	Coast	Kenya	Mali	Nigeria	Senegal		zania	<u>Uganda</u>		
A lot more	50	31	27	33	45	47	43	42	23	37		
Somewhat more	29	39	21	34	34	35	31	27	29	32		
Only a little more	9	15	35	17	13	11	16	13	17	18		
Not more	4	3	17	7	3	4	9	8	13	4		
Don't know/Refused	8	12	0	9	<u>5</u>	3	1	11	19	9		
Don't know/relused	100	100	100	100	100	100	100	101	101	$\frac{2}{100}$		
	ASIA											
	Bangla-			Indo-		Phili-	South	Viet-	-			
	desh	China	India	nesia	Japan	ppines	Korea	nam				
A lot more	19	20	41	37	32	37	20	66				
Somewhat more	12	43	24	36	42	41	57	26				
Only a little more	28	15	6	19	10	14	15	6				
Not more	11	11	2	6	8	4	4	1				
Don't know/Refused	30	10	27	<u>2</u>	8	4	<u>4</u>	<u>2</u>				
	100	99	100	100	100	100	100	101				
	MIDDL	E EAST	AND C	ONFLIC	T AREA	<u> </u>	_					
	Egypt		Leb-	Paki-		Uzbek-	•					
		Jordan	anon	stan	Turkey							
A lot more	34	26	31	36	27	57						
Somewhat more	32	24	43	27	24	27				n national		
Only a little more	12	34	14	8	12	11		Angola, l	Bolivia, B	razıl, Chin	a, Egypt,	Guatemala,



Only a little more

Don't know/Refused

Not more

Honduras, India, Indonesia, Ivory Coast, Mali, Pakistan, Senegal, Venezuela and Vietnam (predominantly urban). See Methodological Appendix for details.

3

<u>26</u>

12

27

10

11

4

1

100

12

3

19

34

15

1

14

4

For each item on this list, tell me if you think it is happening a lot more, somewhat more, only a little more or not more these days Communication and travel between the people of (survey country) and people in other countries

	•	•	ERICA LATIN AMERICA									
	United	AWIEKI	CA	-	Argen-	ANIEKI	CA	Guate-	Hon-			Vene-
	States	Canada			tina	Bolivia	Brazil	mala	duras	Mexico	Peru	zuela
A lot more	42	37			11	27	34	34	42	41	26	29
Somewhat more	25	32			26	37	38	33	28	37	33	26
						24			20			
Only a little more	15	15			18		14	19		14	20	28
Not more	14	10			32	4	5	9	4	4	9	15
Don't know/Refused	4	<u>5</u>			12	8	9	<u>4</u>	<u>5</u>	4	12	2
	100	99			99	100	100	99	100	100	100	100
		EUROPE						EUROPE	E			
	Great			German	,		Bul-	Czech			Slovak	
	<u>Britain</u>	<u>France</u>	<u>Italy</u>	<u>Total</u>	FRG	<u>GDR</u>	garia	-		Russia	Repub.	<u>Ukraine</u>
A lot more	65	31	32	30	30	30	34	36	49	35	28	47
Somewhat more	20	33	47	29	31	24	35	29	37	38	30	37
Only a little more	10	24	14	24	23	25	13	16	6	14	20	9
Not more	3	12	2	14	14	15	6	15	2	9	19	6
Don't know/Refused	<u>2</u>	1	<u>6</u>	<u>3</u>	<u>2</u>	<u>6</u>	<u>11</u>	<u>4</u>	<u>5</u>	<u>4</u>	<u>3</u>	<u>3</u>
	100	101	101	100	100	100	99	100	99	100	100	102
	AFRICA	\										
	Angola		Ivory					South	Tan-			
	(Luanda)	Ghana	Coast	Kenya	Mali	Nigeria	Senegal	Africa	zania	<u>Uganda</u>		
A lot more	41	40	29	43	45	57	57	47	28	50		
Somewhat more	30	36	27	32	37	30	26	28	27	31		
Only a little more	18	11	30	16	12	8	13	11	19	11		
Not more	2	3	15	3	2	2	2	6	10	1		
Don't know/Refused	8	10	0	6	<u>4</u>	3	<u>1</u>	9	16	7		
Bon vinio witterapou	99	100	101	100	100	100	99	101	100	100		
	ASIA											
	Bangla-			Indo-		Phili-	South	Viet-	•			
	desh	China	India	nesia	<u>Japan</u>	ppines	Korea	nam				
A lot more	19	20	48	34	31	39	35	58				
Somewhat more	16	42	21	44	45	41	49	35				
Only a little more	27	20	3	14	11	15	12	3				
Not more	6	11	1	5	10	3	2	1				
Don't know/Refused	<u>32</u>	<u>7</u>	<u>27</u>	<u>3</u>	2	<u>2</u>	<u>2</u>	<u>3</u>				
	100	100	100	100	<u>=</u> 99	100	100	100				
	MIDDL	E EAST	AND C	ONFLIC	T ARE	4						
	Egypt		Leb-	Paki-		Uzbek-	i)					
	(Cairo)	Jordan	anon	stan	Turkey							
A lot more	31	17	55	31	28	47						
Somewhat more	30	44	32	33	26	30				n national		
Only a little more	18	30	8	6	15	14						Guatemala,
Not more	6	7	2	1	22	9				ndonesia, Iv	-	
Don't know/Refused	15	<u>2</u>	<u>2</u>	<u>27</u>	<u>9</u>	<u>1</u>				Venezuela		
Don't know/Refused	100	100	<u>∠</u> 99	98	100	101		(predomi Appendix	-	oan). See M	vietnodolo	gicai
	100	100	27	20	100	101		Appendix	toi uetal	15.		



T-2

Q.16 For each item on this list, tell me if you think it is happening a lot more, somewhat more, only a little more or not more these days Availability of movies, TV and music from different parts of the world

	NORTH	I AMERI	CA		LATIN	AMERI	CA					
	United		0.12	-	Argen-			Guate-	Hon-			Vene-
	States	Canada			tina	Bolivia	Brazil	mala	duras	Mexico	Peru	zuela
A lot more	40	46			23	43	47	50	59	56	37	45
Somewhat more	22	27			30	34	35	29	26	30	30	28
Only a little more	18	13			14	12	8	13	12	9	18	20
Not more	11	8			23	3	4	3	1	2	3	6
Don't know/Refused					10	8			2		12	
Don't know/Refused	9	7			_	_	<u>6</u>	<u>5</u>	_	<u>3</u>		100
	100	101			100	100	100	100	100	100	100	100
	WEST I	EUROPE					EAST I	UROPI	E			
	Great			German	y		Bul-	Czech			Slovak	
	Britain	France	<u>Italy</u>	Total	FRG	GDR	garia	Repub.	Poland	Russia	Repub.	Ukraine
A lot more	58	41	36	42	43	35	52	39	59	54	47	74
Somewhat more	19	23	42	25	25	27	28	25	30	34	22	20
Only a little more	14	22	13	20	19	25	5	10	5	5	8	4
Not more	5	11	4	9	10	9	5	25	2	5	22	2
Don't know/Refused	<u>5</u>	<u>2</u>	6	<u>3</u>	3	4	10	<u>2</u>	<u>5</u>	<u>2</u>	<u>2</u>	0
Don't know/Refused	101	<u>2</u> 99	101	<u>9</u>	100	100	100	101	101	100	101	100
	AFRICA	4	T					C4l-	Tan-		i	
	Angola	CI	Ivory	17	3.6.11	. .	G 1	South		T.T. 1		
	(Luanda)		Coast	<u>Kenya</u>	<u>Mali</u>		Senegal		<u>zania</u>	<u>Uganda</u>		
A lot more	55	38	47	50	55	64	57	58	32	46		
Somewhat more	27	41	27	30	30	25	31	21	26	29		
Only a little more	11	9	19	9	7	6	9	9	19	12		
Not more	2	3	7	3	3	2	3	6	10	3		
Don't know/Refused	<u>5</u>	<u>9</u>	<u>0</u>	<u>8</u>	<u>5</u>	<u>3</u>	<u>1</u>	<u>6</u>	13	10		
	100	100	100	100	100	100	101	100	100	100		
	ASIA											
	Bangla-			Indo-		Phili-	South	Viet-	-			
	desh	China	India	nesia	Japan	ppines	Korea	nam				
A lot more	39	25	61	59	34	48	47	56				
Somewhat more	38	40	13	31	39	35	39	36				
Only a little more	8	19	3	8	10	12	10	6				
Not more	4	11	1	2	12	3	2	1				
Don't know/Refused	11	<u>5</u>	<u>22</u>	0	<u>5</u>	<u>2</u>	<u>2</u>	<u>1</u>				
Don't know/Refused	$\frac{11}{100}$	100	100	100	100	100	100	$\frac{1}{100}$				
							100	100				
		E EAST		ONFLIC	T AREA							
	Egypt		Leb-		T 1	Uzbek-						
A.1.	(Cairo)		anon	stan	Turkey							
A lot more	42	26	68	56	45	51		Note: Da	ta based o	n national	samples e	xcept:
Somewhat more	27	35	24	18	24	28						Guatemala,
Only a little more	16	33	5	3	10	12			-	donesia, I		
Not more	4	6	1	3	13	8				Venezuela	-	
Don't know/Refused	<u>11</u>	<u>0</u>	2	<u>20</u>	<u>8</u>	<u>1</u>				an). See l		
	100	100	100	100	100	100			x for detail			



T-3

For each item on this list, tell me if you think it is happening a lot more, somewhat more, only a little more or not more these days Influence of international investors, banks, and financial organizations on our country's economic policies

initiacinee of international inve	25t015, Outil	.s, and m	unciai o	Iguinzutio)II3 OII O	ii country	3 CCOIIC	mic poin	0103			
	NORTH	I AMERI	CA		LATIN	AMERI	CA					
	United			_	Argen-			Guate-	Hon-			Vene-
	States	Canada			tina	Bolivia	Brazil	mala	duras	Mexico	Peru	zuela
A lot more	41	40			24	25	36	36	47	38	22	27
Somewhat more	25	28			20	43	32	27	24	33	29	21
Only a little more	14	13			12	15	12	11	16	17	22	23
Not more	8	8			29	5	5	19	3	4	11	27
Don't know/Refused	<u>12</u>	<u>11</u>			<u>15</u>	12	<u>15</u>	<u>7</u>	10	<u>9</u>	16	<u>2</u>
	100	100			100	100	100	100	100	101	100	100
									_			
		EUROPE		_	ı			EUROPE	E		a	
	Great	_		German	,		Bul-	Czech			Slovak	
	<u>Britain</u>	<u>France</u>	<u>Italy</u>	<u>Total</u>	FRG	GDR	garia	-		Russia	-	<u>Ukraine</u>
A lot more	49	34	23	40	45	19	24	31	51	31	25	44
Somewhat more	23	28	44	29	28	33	25	33	31	34	28	31
Only a little more	11	19	13	18	16	26	14	16	5	12	27	11
Not more	5	11	7	8	6	14	8	12	3	6	15	5
Don't know/Refused	<u>12</u>	<u>8</u>	<u>13</u>	<u>5</u>	<u>5</u>	<u>8</u>	<u>29</u>	<u>8</u>	<u>10</u>	<u>17</u>	<u>6</u>	<u>9</u>
	100	100	100	100	100	100	100	100	100	100	101	100
	AFRICA	A									i	
	Angola		Ivory					South	Tan-			
	(Luanda)		Coast	<u>Kenya</u>	<u>Mali</u>		Senegal		zania	<u>Uganda</u>		
A lot more	44	28	30	27	42	42	33	37	21	35		
Somewhat more	26	35	19	27	29	35	26	27	21	27		
Only a little more	13	17	31	23	13	14	23	15	16	11		
Not more	4	3	20	10	4	4	11	8	14	3		
Don't know/Refused	<u>13</u>	<u>17</u>	0	<u>13</u>	<u>12</u>	<u>5</u>	<u>7</u>	<u>14</u>	<u>28</u>	<u>24</u>		
	100	100	100	100	100	100	100	101	100	100		
	ASIA								•			
	Bangla-			Indo-	-	Phili-	South	Viet-				
	desh	China	<u>India</u>	nesia	<u>Japan</u>	ppines	Korea	<u>nam</u>				
A lot more	21	15	39	32	43	41	29	43				
Somewhat more	20	36	20	36	35	38	43	40				
Only a little more	12	19	4	21	7	16	16	10				
Not more	4	14	2	4	5	2	6	1				
Don't know/Refused	43	<u>16</u>	<u>35</u>	<u>7</u>	10	<u>4</u>	<u>6</u>	<u>6</u>				
	100	100	100	100	100	101	100	100				
		E EAST			T ARE							
	Egypt		Leb-	Paki-	m 1	Uzbek-						
A.1.	(Cairo)	<u>Jordan</u>	anon	stan 26	Turkey							
A lot more	24	19	30	26	43	42		Note: Da	ta based o	n national	samples e	xcept:
Somewhat more	27	35	29	25	19	30					~	Guatemala,
Only a little more	14	30	21	5	10	14		Honduras	s, India, Iı	ndonesia, I	vory Coas	t, Mali,
Not more	5	16	7	2	14	8				Venezuela		
Don't know/Refused	<u>29</u>	1	<u>13</u>	<u>42</u>	<u>13</u>	7			-	oan). See M	Methodolo	gical
	99	101	100	100	99	101		Appendix	for detai	ls.		



T-4

Q.16 For each item on this list, tell me if you think it is happening a lot more, somewhat more, only a little more or not more these days SUMMARY TABLE -- PERCENT "A LOT/SOMEWHAT MORE"

		NORTH	AMERI	CA		LATIN	AMERI	CA					
		United				Argen-			Guate-	Hon-			Vene-
		States	Canada			tina	Bolivia	Brazil	mala	duras	Mexico	Peru	zuela
a.	Trade and business	67	69			28	65	70	59	70	77	45	45
b.	Comm and travel	67	69			37	64	72	67	70	78	59	55
c.	Movies, TV and music	62	73			53	77	82	79	85	86	67	73
d.	International finance	66	68			44	68	68	63	71	71	51	48
		WEST I	EUROPE					EASTE	UROPE	,			
		Great	LUKUFE	'	Germany	,		Bul-	Czech	<u> </u>		Slovak	
		Britain	France	Italy	Total	FRG	GDR	garia		Poland	Duggio		Ukraine
0	Trade and business	61	50	71	56	58	49	<u>garia</u> 42	60	76	75	Repub. 51	79
a. b.	Comm and travel	85	64	71 79	59	50 61	54	69	65	76 86	73	58	79 84
о. С.	Movies, TV and music	77	64	79 78	67	68	62	80	64	89	88	69	94
d.	International finance	72	62	67	69	73	52	49	64	89 82	65	53	94 75
u.	international infance	12	02	07	09	13	32	47	04	62	03	33	13
		AFRICA	١										
		Angola		Ivory					South	Tan-			
		(Luanda)	<u>Ghana</u>	Coast	Kenya	<u>Mali</u>		Senegal		<u>zania</u>	<u>Uganda</u>		
a.	Trade and business	79	70	48	67	79	82	74	69	52	69		
b.	Comm and travel	71	76	56	75	82	87	83	75	55	81		
c.	Movies, TV and music	82	79	74	80	85	89	88	79	58	75		
d.	International finance	70	63	49	54	71	77	59	64	42	62		
		ASIA								i			
		Bangla-			Indo-		Phili-	South	Viet-				
		<u>desh</u>	<u>China</u>	<u>India</u>	nesia	<u>Japan</u>	ppines	<u>Korea</u>	<u>nam</u>				
a.	Trade and business	31	63	65	73	74	78	77	92				
b.	Comm and travel	35	62	69	78	76	80	84	93				
c.	Movies, TV and music	77	65	74	90	73	83	86	92				
d.	International finance	41	51	59	68	78	79	72	83				
		Mark	E E 4 CE		0 N 1 T T T C								
			E EAST		ONFLIC'	I AKEA		•					
		Egypt (Caira)	Iond	Leb-	Paki-	T.,,,,,1	Uzbek-						
	To de su the sistens	(Cairo)	<u>Jordan</u>	anon	stan 62	Turkey			Note: Da	a based o	n national	samples e	xcept:
a. L	Trade and business	66	50	74	63	51	84						Guatemala,
b.	Comm and travel	61	61	87	64	54	77			, ,	donesia, I	5	, ,
C.	Movies, TV and music	69	61	92	74	69	79				Venezuela		
d.	International finance	51	54	59	51	62	72			-	an). See N	Methodolo	gical
									Appendix	for detail	IS.		



Q.17 Please tell me whether you completely agree, mostly agree, mostly disagree or completely disagree with the following statements. [SHOW CARD]

a. Most people are better off in a free market economy, even though some people are rich and some are poor

	NORTH	AMERI	CA	_	LATIN	AMERI	CA			on- Ven			
	United			_	Argen-			Guate-	Hon-			Vene-	
	States	Canada			<u>tina</u>	<u>Bolivia</u>	Brazil	mala	duras	Mexico	Peru	<u>zuela</u>	
Completely Agree	28	19			7	12	19	24	24	14	14	38	
Mostly Agree	44	42			19	42	37	26	30	31	30	25	
Mostly Disagree	14	22			27	28	20	23	32	39	31	19	
Completely Disagree	7	11			29	8	15	20	12	12	14	17	
Don't know/Refused	<u>7</u>	<u>5</u>			<u>17</u>	9	<u>9</u>	<u>7</u>	<u>2</u>	<u>3</u>	<u>11</u>	<u>2</u>	
	100	99			99	99	100	100	100	99	100	101	
	WEST I	EUROPE					EAST F	UROPE	C				
	Great			German	V	•	Bul-	Czech			Slovak		
	Britain	France	<u>Italy</u>	Total	FRG	GDR	garia	Repub.	Poland	Russia	Repub.	Ukraine	
Completely Agree	20	21	20	22	22	21	9	19	15	13	13	29	
Mostly Agree	46	40	51	47	50	34	22	43	29	32	38	35	
Mostly Disagree	20	24	14	20	18	26	32	25	32	33	32	24	
Completely Disagree	7	11	4	9	8	17	30	11	19	18	15	11	
Don't know/Refused	<u>7</u>	4	11	<u>2</u>	<u>2</u>	<u>2</u>	<u>8</u>	<u>2</u>	6	<u>4</u>	1	<u>1</u>	
Don't know/refused	100	100	100	100	100	100	101	100	101	100	99	100	
	AEDIC												
	AFRICA	1	Ivory					South	Tan-				
	Angola	Chana	-	Vanua	Mali	Nigorio	Canagal			Haanda			
Completely Agree	(Luanda) 10	Ghana 29	Coast 54	Kenya 34	Mali 39	-	Senegal 28	Africa 37	<u>zania</u> 29	Uganda			
Completely Agree	38	45	25	33	39 27	38 42		36	29 27	38			
Mostly Agree		43 9				42 9	29			35			
Mostly Disagree	40		14	16	12		26	10	10	11			
Completely Disagree	4	4	6	11	12	6	15	9	15	10			
Don't know/Refused	8	13	0	<u>5</u>	10	<u>5</u>	2	8	<u>19</u>	<u>6</u>			
	100	100	99	99	100	100	100	100	100	100			
	ASIA								•				
	Bangla-			Indo-		Phili-	South	Viet-					
	desh	China ±	<u>India</u>	nesia	Japan	ppines	Korea	nam					
Completely Agree	13	19	29	11	14	29	12	61					
Mostly Agree	19	51	15	43	29	42	70	34					
Mostly Disagree	9	20	13	31	45	18	12	4					
Completely Disagree	8	9	14	8	10	8	1	*					
Don't know/Refused	<u>51</u>	1	<u>29</u>	<u>7</u>	<u>1</u>	<u>3</u>	<u>5</u>	<u>1</u>					
	100	100	100	100	99	100	100	100					
	MIDDL	E EAST .	AND C	ONFLIC	T AREA	1							
	Egypt		Leb-	Paki-		Uzbek-							
	(Cairo)	<u>Jordan</u>	anon	stan	Turkey	<u>istan</u>							
Completely Agree	20	28	44	24	36	29		NI-4. P	4-1 1	4: 1	1		
Mostly Agree	32	19	32	26	24	33				n national	-		
Mostly Disagree	14	40	11	8	15	24				azii, Cnin donesia, I		Guatemala,	
Completely Disagree	6	13	4	14	15	13				donesia, i Venezuela	-		
Don't know/Refused	<u>28</u>	0	9	<u>28</u>	10	1				an). See M			
	100	100	100	100	100	100			for detail		,	.	

±Chinese respondents asked "Please tell me whether you completely agree, mostly agree, mostly disagree or completely disagree with the following statement: Most people have better life now, even though some are rich and some are still poor."



Q.17 Please tell me whether you completely agree, mostly agree, mostly disagree or completely disagree with the following statements.
 b. Success in life is pretty much determined by forces outside our control

	NORTH	[AMER]	[CA		LATIN	AMERI	CA					
	United			-	Argen-			Guate-	Hon-			Vene-
	States	Canada			tina	Bolivia	Brazil	mala	duras	Mexico	Peru	zuela
Completely Agree	9	9			21	17	23	21	21	16	14	20
Mostly Agree	23	26			31	38	32	35	42	33	31	28
Mostly Disagree	39	40			20	27	21	24	26	34	27	30
Completely Disagree	26	23			16	11	15	13	9	7	16	19
Don't know/Refused	3	2			12	8	9	7	2	10	12	2
	100	100			100	101	100	100	100	100	100	<u>=</u> 99
	WEST I	EUROPE					EAST I	UROPE	E			
	Great			Germany	y		Bul-	Czech			Slovak	
	Britain	France	<u>Italy</u>	<u>Total</u>	FRG	<u>GDR</u>	garia	Repub.	Poland	Russia	Repub.	<u>Ukraine</u>
Completely Agree	14	19	17	23	20	32	12	10	20	16	10	27
Mostly Agree	34	35	49	45	47	35	40	37	43	36	39	35
Mostly Disagree	31	30	25	24	25	22	22	37	21	27	35	22
Completely Disagree	17	14	6	7	7	11	6	11	8	9	13	13
Don't know/Refused	<u>3</u>	<u>2</u>	<u>3</u>	<u>1</u>	<u>1</u>	0	20	<u>4</u>	<u>9</u>	12	<u>3</u>	<u>4</u>
	99	100	100	100	100	100	100	99	101	100	100	101
	AFRICA	\										
	Angola		Ivory					South	Tan-			
	(Luanda)	Ghana	Coast	Kenya	Mali	Nigeria	Senegal	Africa	zania	<u>Uganda</u>		
Completely Agree	10	18	25	25	49	33	22	38	25	33		
Mostly Agree	35	38	27	28	22	31	37	29	26	34		
Mostly Disagree	42	25	31	24	14	18	25	11	16	19		
Completely Disagree	7	10	17	18	10	14	14	13	21	12		
Don't know/Refused	<u>5</u>	<u>9</u>	0	<u>5</u>	<u>5</u>	<u>4</u>	<u>2</u>	<u>8</u>	12	2		
	99	100	100	100	100	100	100	99	100	100		
	ASIA											
	Bangla-			Indo-		Phili-	South	Viet-	•			
	desh	China	<u>India</u>	nesia	<u>Japan</u>	ppines	Korea	nam				
Completely Agree	29	14	36	13	15	22	15	20				
Mostly Agree	31	44	22	39	28	31	60	38				
Mostly Disagree	2	20	7	29	43	31	20	20				
Completely Disagree	7	5	7	17	9	14	2	19				
Don't know/Refused	30	17	<u>28</u>	<u>2</u>	6	<u>2</u>	<u>3</u>	<u>3</u>				
	99	100	100	100	101	100	100	100				
	MIDDL	E EAST	AND C	ONFLIC	T AREA	A						
	Egypt		Leb-	Paki-		Uzbek-						
	(Cairo)	<u>Jordan</u>	anon	stan	Turkey	istan						
Completely Agree	21	15	25	31	46	20		N. A. D.	. 1 1	,		,
Mostly Agree	27	46	29	28	30	34				n national		
Mostly Disagree	21	29	25	7	10	25			-	razii, Chin idonesia, I		Guatemala,
Completely Disagree	21	10	17	9	7	11				idonesia, i Venezuela	-	
Don't know/Refused	10	0	4	24	<u>8</u>	9				an). See M		
	100	100	$\frac{100}{100}$	99	101	99			for detai			.5.541



Q.17 Please tell me whether you completely agree, mostly agree, mostly disagree or completely disagree with the following statements.
 c. Children need to learn English to succeed in the world today.

	NORTH	AMERI	ICA	_	LATIN	AMERI	CA					
	United			_	Argen-			Guate-	Hon-			Vene-
	$\underline{\text{States}} \pm$	Canada	±		<u>tina</u>	Bolivia	Brazil	<u>mala</u>	duras	Mexico	<u>Peru</u>	<u>zuela</u>
Completely Agree	31	44			35	44	58	58	61	51	60	50
Mostly Agree	39	32			40	37	28	31	31	39	28	34
Mostly Disagree	20	16			11	12	8	5	3	7	5	10
Completely Disagree	10	7			10	4	5	3	4	2	2	7
Don't know/Refused	<u>1</u>	<u>1</u>			<u>4</u>	<u>3</u>	<u>1</u>	<u>3</u>	<u>1</u>	<u>1</u>	<u>5</u>	<u>0</u>
	101	100			100	100	100	100	100	100	100	101
	WEST I	EUROPE	2				EAST E	UROPE	E			
	Great ±			German	y		Bul-	Czech			Slovak	
	Britain	France	Italy	Total	FRG	GDR	garia	Repub.	Poland	Russia	Repub.	Ukraine
Completely Agree	36	59	49	71	72	68	44	72	48	44	71	66
Mostly Agree	36	31	37	24	24	23	42	24	40	40	26	24
Mostly Disagree	20	5	9	3	2	4	3	2	7	9	2	6
Completely Disagree	8	5	3	2	2	5	1	1	1	2	1	3
Don't know/Refused	<u>0</u>	0	<u>2</u>	0	0	0	9	1	<u>4</u>	<u>5</u>	0	<u>0</u>
_ 0.00 0 0.0000 0.0000 00	100	100	100	100	100	100	99	100	100	100	100	99
	AFRICA	١										
	Angola		Ivory					South	Tan-			
	(Luanda)		Coast	Kenya	<u>Mali</u>		Senegal		zania	<u>Uganda</u>		
Completely Agree	43	50	61	49	55	70	55	83	54	70		
Mostly Agree	34	24	23	26	20	21	28	12	27	21		
Mostly Disagree	14	15	11	9	9	4	8	3	9	6		
Completely Disagree	4	8	5	16	8	3	6	1	5	3		
Don't know/Refused	<u>5</u>	<u>3</u>	<u>0</u>	<u>0</u>	<u>7</u>	<u>2</u>	<u>3</u>	<u>0</u>	<u>5</u>	<u>0</u>		
	100	100	100	100	99	100	100	99	100	100		
	ASIA											
	Bangla-			Indo-		Phili-	South	Viet-	•			
	desh	China	<u>India</u>	nesia	<u>Japan</u>	ppines	Korea	nam				
Completely Agree	82	66	87	71	62	69	38	86				
Mostly Agree	12	26	6	25	29	23	53	12				
Mostly Disagree	2	5	1	3	8	5	7	1				
Completely Disagree	0	1	1	*	1	2	1	1				
Don't know/Refused	4	2	<u>5</u>	1	0	1	1	0				
	100	100	100	100	100	100	100	100				
	MIDDL	E EAST	AND C	ONFLIC	T ARE	A						
	Egypt		Leb-	Paki-		Uzbek-						
	(Cairo)	<u>Jordan</u>	anon	stan	Turkey	istan						
Completely Agree	63	34	62	67	70	78						
Mostly Agree	25	31	32	16	19	19		Note: Da	ta based o	n national	samples e	xcept:

<u>4</u>

31

28

7

0

100

3

2

1

Angola, Bolivia, Brazil, China, Egypt, Guatemala, Honduras, India, Indonesia, Ivory Coast, Mali, Pakistan, Senegal, Venezuela and Vietnam (predominantly urban). See Methodological Appendix for details.



Mostly Agree

Mostly Disagree

Completely Disagree

Don't know/Refused

T-8

16

3

3

<u>11</u>

19

3

<u>4</u>

19

1

1

1

 $[\]pm$ U.S. and British respondents asked "Please tell me whether you completely agree, mostly agree, mostly disagree or completely disagree with the following statements: Children need to learn a foreign language to succeed in the world today." Canadian respondents asked "...need to learn a second language."

Q.17 Please tell me whether you completely agree, mostly agree, mostly disagree or completely disagree with the following statements. [SHOW CARD]

d. Protecting the environment should be given priority, even if it causes slower economic growth and some loss of jobs

	AMERI	CAS	ASIA						
	United			Great			Germany	7	<u>.</u>
	<u>States</u>	Canada	<u>Japan</u>	Britain	France	<u>Italy</u>	Total	FRG	GDR
Completely Agree	25	42	37	36	25	40	34	34	32
Mostly Agree	44	40	35	45	41	42	44	47	36
Mostly Disagree	18	12	20	14	21	11	15	13	22
Completely Disagree	8	4	3	3	12	2	6	6	8
Don't know/Refused	<u>4</u>	<u>1</u>	<u>5</u>	<u>2</u>	<u>1</u>	<u>4</u>	1	<u>0</u>	<u>2</u>
	99	99	100	100	100	99	100	100	100

Note: Asked only in the U.S., Canada, Western Europe and Japan



Q.18 Please tell me which of the following statements is closest to your own opinion. The closing of large inefficient factories (enterprises) is a hardship, but it is necessary for economic improvement, OR large inefficient factories (enterprises) should not be allowed to close because it is too great a hardship for people.

	LATIN	AMERIC	CA					
	Argen-			Guate-	Hond-			Vene-
	<u>tina</u>	<u>Bolivia</u>	<u>Brazil</u>	<u>mala</u>	uras	Mexico	<u>Peru</u>	<u>zuela</u>
Hardship but necessary	16	35	29	22	25	36	30	32
Too great a hardship	74	60	65	70	64	54	60	66
Don't know/Refused	<u>10</u>	<u>5</u>	<u>6</u>	7	<u>11</u>	<u>10</u>	10	<u>2</u>
	100	100	100	99	100	100	100	100

	EASTE	UKOPE				
	Bul-	Czech			Slovak	
	garia	Repub.	Poland	Russia	Repub.	Ukraine
Hardship but necessary	38	63	37	27	50	38
Too great a hardship	47	33	53	64	47	59
Don't know/Refused	14	<u>4</u>	9	<u>9</u>	<u>3</u>	<u>3</u>
	99	100	99	100	100	100

	AFRICA	١								
	Angola		Ivory					South	Tan-	
	(Luanda)	Ghana	Coast	Kenya	Mali	Nigeria	Senegal	Africa	zania	<u>Uganda</u>
Hardship but necessary	48	42	45	40	29	33	43	42	54	45
Too great a hardship	42	48	55	55	68	63	56	53	34	51
Don't know/Refused	<u>10</u>	10	<u>0</u>	<u>5</u>	<u>3</u>	<u>4</u>	<u>2</u>	<u>5</u>	12	<u>4</u>
	100	100	100	100	100	100	101	100	100	100

	ASIA							
	Bangla			Indo-		Phili-	South	Viet-
	desh	China ±	<u>India</u>	nesia	Japan	ppines	Korea	nam
Hardship but necessary	32	67	18	33	N/A	39	49	66
Too great a hardship	56	16	78	62		56	46	29
Don't know/Refused	<u>12</u>	<u>17</u>	<u>4</u>	<u>5</u>		<u>5</u>	<u>4</u>	<u>5</u>
	100	100	100	100		100	99	100

	MIDDL	E EAST	AND C	ONFLIC	T AREA	<u> </u>
	Egypt		Leb-	Paki-		Uzbek-
	(Cairo)	<u>Jordan</u>	anon	stan	Turkey	istan
Hardship but necessary	34	27	42	28	22	40
Too great a hardship	59	72	53	48	70	55
Don't know/Refused	<u>7</u>	<u>1</u>	<u>5</u>	23	<u>8</u>	<u>5</u>
	100	100	100	99	100	100

±Chinese respondents asked "Please tell me which of the following is closest to your own opinion. Less inefficient large enterprises is helpful for economic improvement. OR Less inefficient large enterprises is not helpful for economic development."

Note: Not asked in U.S., Canada, Western Europe or Japan

Note: Data based on national samples except: Angola, Bolivia, Brazil, China, Egypt, Guatemala, Honduras, India, Indonesia, Ivory Coast, Mali, Pakistan, Senegal, Venezuela and Vietnam (predominantly urban). See Methodological Appendix for details.



Q.19 Which of the following comes closer to your view? I like the pace of modern life, OR I do not like the pace of modern life.

	NORTH	AMERI	CA	A LATIN AMERICA								
	United				Argen-			Guate-	Hon-			Vene-
	<u>States</u>	Canada			<u>tina</u>	<u>Bolivia</u>	<u>Brazil</u>	<u>mala</u>	<u>duras</u>	Mexico	<u>Peru</u>	<u>zuela</u>
I like the pace of modern life	48	55			45	49	64	56	51	56	41	71
I do not like the pace of modern life	48	43			48	47	34	43	48	40	53	28
Don't know/Refused	<u>3</u>	<u>3</u>			<u>7</u>	<u>4</u>	<u>2</u>	<u>1</u>	<u>1</u>	<u>4</u>	<u>6</u>	<u>1</u>
	99	101			100	100	100	100	100	100	100	100
	WEST I	EUROPE					EAST E	UROPE	2			
	Great			Germany	y	•	Bul-	Czech			Slovak	
	Britain	France	<u>Italy</u>	Total	FRG	GDR	garia	Repub.	Poland	Russia	Repub.	<u>Ukraine</u>
I like the pace of modern life	51	51	35	47	46	49	50	53	35	35	57	42
I do not like the pace of modern life	47	48	62	51	52	48	36	44	60	52	41	54
Don't know/Refused	<u>2</u>	1	<u>4</u>	<u>2</u>	<u>2</u>	<u>3</u>	14	<u>4</u>	<u>5</u>	<u>13</u>	<u>2</u>	<u>3</u>
Don't know/terased	100	100	101	100	100	100	100	101	$\frac{2}{100}$	100	100	<u>9</u>
	AFRICA	\										
	Angola		Ivory					South	Tan-			
	(Luanda)	Ghana	Coast	Kenya	Mali	Nigeria	Senegal		zania	Uganda		
I like the pace of modern life	75	54	66	47	47	85	64	42	58	67		
I do not like the pace of	21	43	34	53	52	14	35	55	34	31		
modern life							33					
Don't know/Refused	<u>4</u>	<u>3</u>	0	1	1	1	1	<u>2</u>	8	2		
	100	100	100	101	100	100	100	99	100	100		
	ASIA											
	Bangla-			Indo-		Phili-	South	Viet-				
	desh	<u>China</u>	<u>India</u>	nesia	<u>Japan</u>	ppines	Korea	<u>nam</u>				
I like the pace of modern life	73	65	51	85	63	66	36	79				
I do not like the pace of modern life	24	28	43	15	33	31	59	20				
Don't know/Refused	<u>3</u>	<u>7</u>	<u>5</u>	<u>0</u>	<u>4</u>	<u>3</u>	<u>5</u>	<u>1</u>				
	100	100	99	100	100	100	100	100				
	MIDDL	E EAST	AND C	ONFLIC	T AREA							
	Egypt		Leb-	Paki-		Uzbek-				on natio		les except:

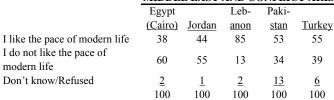
istan

79

20

1

100



Note: Data based on national samples except: Angola, Bolivia, Brazil, China, Egypt, Guatemala, Honduras, India, Indonesia, Ivory Coast, Mali, Pakistan, Senegal, Venezuela and Vietnam (predominantly urban). See Methodological Appendix for details.



Q.20 And which of these comes closer to your view? Our traditional way of life is getting lost, OR our traditional way of life remains strong.

	NORTH	AMERI	[CA	_	LATIN	AMERI	CA					
	United			_	Argen-			Guate-	Hon-			Vene-
	States	Canada			<u>tina</u>	Bolivia	<u>Brazil</u>	<u>mala</u>	duras	Mexico	<u>Peru</u>	<u>zuela</u>
Our traditional way of life is getting lost	67	62			86	81	74	81	87	85	78	84
Our traditional way of life remains strong	29	33			10	17	24	18	12	14	18	15
Don't know/Refused	<u>4</u>	<u>5</u>			<u>3</u>	<u>1</u>	<u>2</u>	<u>1</u>	<u>1</u>	<u>1</u>	<u>4</u>	<u>1</u>
	100	100			99	99	100	100	100	100	100	100
	WEST F	EUROPE					EAST I	EUROPI	E			
	Great			German	y y		Bul-	Czech			Slovak	
	<u>Britain</u>	France	<u>Italy</u>	Total	FRG	GDR	garia	Repub.	Poland	Russia	Repub.	<u>Ukraine</u>
Our traditional way of life is getting lost	70	67	73	69	67	76	68	66	79	72	75	66
Our traditional way of life remains strong	25	33	25	30	31	24	25	31	16	22	24	30
Don't know/Refused	<u>4</u>	1	<u>2</u>	1	<u>2</u>	<u>0</u>	<u>7</u>	<u>2</u>	<u>4</u>	<u>6</u>	<u>2</u>	<u>4</u>
	99	101	100	100	100	100	100	99	99	100	101	100
	AFRICA											
	Angola		Ivory					South	Tan-			
	(Luanda)	<u>Ghana</u>	Coast	<u>Kenya</u>	<u>Mali</u>	<u>Nigeria</u>	Senegal	Africa	zania	<u>Uganda</u>		
Our traditional way of life is	81	89	89	88	87	83	86	87	87	82		
getting lost Our traditional way of life												
remains strong	15	10	11	12	12	15	14	11	10	18		
Don't know/Refused	<u>5</u>	<u>1</u>	<u>0</u>	<u>0</u>	1	<u>2</u>	<u>0</u>	<u>2</u>	<u>3</u>	<u>0</u>		
	101	100	100	100	100	100	100	100	100	100		
	ASIA											
	Bangla-			Indo-		Phili-	South	Viet-	-			
	desh	China	<u>India</u>	nesia	<u>Japan</u>	ppines	Korea	nam				
Our traditional way of life is getting lost	92	68	77	52	72	41	87	57				
Our traditional way of life												
remains strong	5	27	15	48	25	57	12	42				
Don't know/Refused	<u>3</u>	<u>5</u>	<u>8</u>	<u>0</u>	<u>3</u>	<u>2</u>	<u>1</u>	<u>2</u>				
	100	100	100	100	100	100	100	101				
	MIDDL	E EAST	AND C	ONFLIC	T ARE	4						
	Egypt		Leb-	Paki-		Uzbek-	•	Note: D	ata basec	l on natio	nal samp	les except:
	(Cairo)	<u>Jordan</u>	anon	<u>stan</u>	Turkey	<u>istan</u>				Brazil, C		
Our traditional way of life is	54	56	79	67	77	38				duras, Ind		
getting lost Our traditional way of life										li, Pakista 'ietnam (p		
remains strong	42	44	20	20	22	60				hodologic		-
Don't know/Refused	<u>4</u>	<u>0</u>	1	<u>13</u>	1	<u>2</u>		details.			FF	_
	100	100	100	100	100	100						



T-12

100

100

100

100

100

100

Q.21 And finally, which comes closer to your view? Consumerism and commercialism are a threat to our culture, OR consumerism and commercialism are not a threat to our culture.

	NORTH	AMERI	CA		LATIN	AMERI	CA					
	United			-	Argen-			Guate-	Hon-			Vene-
	States	Canada			<u>tina</u>	<u>Bolivia</u>	Brazil	<u>mala</u>	<u>duras</u>	Mexico	<u>Peru</u>	<u>zuela</u>
Threat to our culture	46	49			58	72	46	56	53	64	48	47
Not a threat	48	47			25	22	44	40	38	30	36	51
Don't know/Refused	<u>6</u>	<u>4</u>			<u>17</u>	<u>6</u>	10	<u>4</u>	<u>9</u>	<u>6</u>	<u>16</u>	<u>2</u>
	100	100			100	100	100	100	100	100	100	100
	WEST I	EUROPE					EAST E	UROPE	E			
	Great			Germany	y		Bul-	Czech			Slovak	
	Britain	France	<u>Italy</u>	Total	FRG	GDR	garia	Repub.	Poland	Russia	Repub.	<u>Ukraine</u>
Threat to our culture	52	63	64	55	54	59	33	51	55	37	53	43
Not a threat	43	35	29	41	42	37	46	45	32	45	45	51
Don't know/Refused	<u>4</u>	<u>2</u>	<u>7</u>	<u>4</u>	<u>4</u>	<u>4</u>	21	<u>4</u>	12	<u>17</u>	<u>2</u>	<u>6</u>
	99	100	100	100	100	100	100	100	99	99	100	100
	A EDIC											
	AFRICA	4	Ivory					South	Tan-		į.	
	Angola (Luanda)	Ghana	Coast	Kenya	Mali	Nigorio	Senegal		zania	Uganda		
Threat to our culture	33	37	51	49	57	30	54	45	<u>zaiiia</u> 65	<u>Oganua</u> 47		
Not a threat	56	29	48	46	37	65	43	48	20	37		
Don't know/Refused	11	<u>34</u>	1 1	<u>5</u>	<u>6</u>	<u>5</u>	<u>3</u>	40 <u>7</u>	15	16		
Don't know/kerused	100	100	100	100	100	100	100	100	100	100		
	100	100	100	100	100	100	100	100	100	100		
	ASIA								_			
	Bangla-			Indo-		Phili-	South	Viet-				
	desh	China	<u>India</u>	nesia	<u>Japan</u>	ppines	Korea	<u>nam</u>				
Threat to our culture	27	N/A	53	38	50	36	50	29				
Not a threat	36		22	58	40	56	41	66				
Don't know/Refused	<u>37</u>		<u>25</u>	<u>4</u>	<u>10</u>	<u>8</u>	<u>9</u>	<u>5</u>				
	100		100	100	100	100	100	100				
	MIDDI	F FAST	AND C	ONEL IC	TARE							
	MIDDL	E EAST .	AND C	ONFLIC	T AREA	A						

	MIDDL	E EAST.	AND CO	ONFLIC	T AREA	1
	Egypt		Leb-	Paki-		Uzbek-
	(Cairo)	<u>Jordan</u>	anon	stan	Turkey	istan
Threat to our culture	31	45	29	31	33	32
Not a threat	47	54	64	36	50	57
Don't know/Refused	<u>22</u>	<u>1</u>	<u>7</u>	<u>33</u>	<u>17</u>	<u>11</u>
	100	100	100	100	100	100

Note: Data based on national samples except: Angola, Bolivia, Brazil, China, Egypt, Guatemala, Honduras, India, Indonesia, Ivory Coast, Mali, Pakistan, Senegal, Venezuela and Vietnam (predominantly urban). See Methodological Appendix for details.



Q.22 I'm going to read a list of some changes that have taken place. Please tell me if you think each one has been a change for the better, a change for the worse, or hasn't it made much difference. [SHOW CARD]

a. television

	NORTH AMERICA LATIN AMERICA											
	United			-	Argen-			Guate-	Hon-			Vene-
	States	Canada			tina	Bolivia	Brazil	mala	duras	Mexico	Peru	zuela
Better	36	47			32	47	51	55	50	60	22	42
Worse	42	34			48	37	36	34	44	26	44	41
Not much difference	19	17			15	14	12	8	5	12	32	17
Don't know/Refused	<u>3</u>	<u>1</u>			<u>5</u>	1	1	<u>3</u>	1	<u>2</u>	<u>2</u>	<u>0</u>
	100	99			100	99	100	100	100	100	100	100
	WEST I	EUROPE					EAST I	EUROPE	E			
	Great			Germany	y		Bul-	Czech			Slovak	
	Britain	France	Italy	Total	FRG	GDR	garia	Repub.	Poland	Russia	Repub.	Ukraine
Better	48	49	33	25	25	23	63	66	60	62	68	61
Worse	32	30	49	45	43	47	10	18	24	30	18	32
Not much difference	18	20	17	30	30	28	22	14	12	7	13	7
Don't know/Refused	<u>2</u>	1	1	1	1	<u>1</u>	<u>5</u>	<u>1</u>	<u>4</u>	1	<u>0</u>	<u>0</u>
	100	100	100	101	99	99	100	99	100	100	99	100
	AFRICA	\										
	Angola		Ivory					South	Tan-			
	(Luanda)	Ghana	Coast	Kenya	Mali	Nigeria	Senegal	Africa	zania	<u>Uganda</u>		
Better	87	80	85	81	87	85	66	66	73	76		
Worse	2	8	6	9	12	7	24	20	14	9		
Not much difference	10	6	9	5	1	4	10	13	6	5		
Don't know/Refused	1	6	0	4	0	4	0	2	7	10		
	100	100	100	99	100	100	100	101	100	100		
	ASIA											
	Bangla-			Indo-		Phili-	South	Viet-				
	desh	China	India	nesia	Japan	ppines	Korea	nam				
Better	80	83	70	81	54	76	42	99				
Worse	12	6	15	13	26	12	26	*				
Not much difference	6	9	3	6	16	10	32	1				
Don't know/Refused	<u>2</u>	1	<u>12</u>	0	4	2	0	0				
	100	99	100	100	100	100	100	100				
	MIDDL	E EAST	AND C	ONFLIC	T ARE	4						
	Egypt		Leb-	Paki-		Uzbek-		Note: D	ata based	on natio	nal samp	les except:
	(Cairo)	<u>Jordan</u>	anon	stan	Turkey	istan		Angola,	Bolivia,	Brazil, C	hina, Eg	ypt,
Better	65	59	73	33	63	84		_		luras, Ind		-
Worse	26	18	24	49	20	8		Ivory Co	oast, Mal	i, Pakista	n, Seneg	al,
Not much difference	8	22	2	9	15	8				ietnam (į		
Don't know/Refused	1	1	0	8	2	0		urban).	See Met	hodologi	al Apper	ndix for
	100	100	99	99	100	100		details.		J		



Q.22 I'm going to read a list of some changes that have taken place. Please tell me if you think each one has been a change for the better, a change for the worse, or hasn't it made much difference. [SHOW CARD]

b. the Internet

	NORTH	AMERI	CA		LATIN	AMERI	CA					
	United			•	Argen-			Guate-	Hon-			Vene-
	States	Canada			<u>tina</u>	Bolivia	<u>Brazil</u>	mala	duras	Mexico	<u>Peru</u>	<u>zuela</u>
Better	63	69			59	68	63	59	64	69	52	80
Worse	21	13			12	11	13	14	20	14	9	9
Not much difference	7	10			5	6	13	3	2	6	17	9
Don't know/Refused	<u>9</u>	<u>9</u>			<u>24</u>	<u>15</u>	<u>11</u>	<u>25</u>	<u>14</u>	<u>11</u>	<u>22</u>	<u>2</u>
	100	101			100	100	100	101	100	100	100	100
	WEST I	EUROPE					EAST I	EUROPE	E			
	Great			German	y		Bul-	Czech			Slovak	
	Britain	France	<u>Italy</u>	Total	FRG	GDR	garia	Repub.	Poland	Russia	Repub.	<u>Ukraine</u>
Better	66	63	47	66	65	71	60	87	68	56	86	75
Worse	14	13	16	11	12	6	2	5	9	10	5	7
Not much difference	9	16	12	11	11	9	2	5	9	6	5	3
Don't know/Refused	<u>11</u>	<u>8</u>	25	13	12	14	<u>35</u>	<u>4</u>	<u>15</u>	<u>28</u>	<u>4</u>	<u>15</u>
	100	100	100	101	100	100	99	101	101	100	100	100
	AFRICA											
	Angola	<u> </u>	Ivory					South	Tan-			
	(Luanda)	Ghana	Coast	Kenya	Mali	Nigeria	Senegal		zania	Uganda		
Better	71	51	95	70	67	84	80	52	45	38		
Worse	3	9	1	4	1	5	6	7	6	3		
Not much difference	6	7	2	5	2	1	2	6	3	4		
Don't know/Refused	21	33	<u>1</u>	21	30	10	<u>12</u>	35	46	<u>55</u>		
Boil villowittelasea	101	100	99	100	100	100	100	100	100	100		
	A CIT A											
	ASIA Bangla-			Indo-		Phili-	South	Viet-	•			
	desh	China	India	nesia	Ionon	ppines	Korea					
Better	68	69	45	52	<u>Japan</u> 55	<u>ppines</u> 57	59	<u>nam</u> 84				
Worse	3	4	43 5	32 11	33 24	37 17	21	3				
Not much difference	2	5	2	7	10	15	18	2				
Don't know/Refused	28 28	22	48	<u>29</u>	11	13 12	18 <u>2</u>	11				
Don't know/Keruseu	101	100	100	99	$\frac{11}{100}$	101	100	$\frac{11}{100}$				
		E EAST		ONFLIC	T AREA		ı					
	Egypt		Leb-	Paki-		Uzbek-					_	les except:
	(Cairo)	<u>Jordan</u>	anon	<u>stan</u>	Turkey	<u>istan</u>				Brazil, C		
Better	52	28	76	21	71	71				duras, Ind		
Worse	16	58	14	23	9	2		_		i, Pakista	, .	
Not much difference	3	10	2	5	6	5				ietnam (p		
Don't know/Refused	<u>29</u>	<u>4</u>	8	<u>50</u>	14	<u>22</u>			See Met	hodologi	cal Apper	ndix for
	100	100	100	99	100	100		details.				



Q.22 I'm going to read a list of some changes that have taken place. Please tell me if you think each one has been a change for the better, a change for the worse, or hasn't it made much difference. [SHOW CARD]

c. cellular phones

	NORTH AMERICA LATIN AMERICA											
	United			•	Argen-			Guate-	Hon-			Vene-
	States	Canada			tina	Bolivia	Brazil	mala	duras	Mexico	Peru	zuela
Better	62	49			61	68	80	81	78	78	59	85
Worse	25	32			15	16	9	10	12	10	7	7
Not much difference	9	16			13	8	8	3	4	8	19	8
Don't know/Refused	<u>4</u>	<u>2</u>			<u>11</u>	<u>8</u>	<u>3</u>	<u>6</u>	<u>6</u>	<u>4</u>	<u>15</u>	<u>0</u>
	100	99			100	100	100	100	100	100	100	100
	WEST I	EUROPE					EAST I	EUROPE	2			
	Great			Germany	y		Bul-	Czech			Slovak	
	Britain	France	<u>Italy</u>	Total	FRG	<u>GDR</u>	garia	Repub.	Poland	Russia	Repub.	<u>Ukraine</u>
Better	60	60	66	65	63	74	75	86	76	67	82	80
Worse	29	21	21	15	16	11	1	8	6	10	10	10
Not much difference	9	18	10	16	17	12	2	4	9	7	6	3
Don't know/Refused	<u>3</u>	<u>1</u>	<u>3</u>	<u>3</u>	<u>3</u>	<u>3</u>	<u>22</u>	1	9	<u>16</u>	2	<u>6</u>
	101	100	100	99	99	100	100	99	100	100	100	99
	AFRICA	1										
	Angola		Ivory					South	Tan-			
	(Luanda)	Ghana	Coast	Kenya	Mali	Nigeria	Senegal	Africa	zania	<u>Uganda</u>		
Better	80	66	96	88	88	86	90	83	89	84		
Worse	5	7	1	5	7	6	8	6	3	8		
Not much difference	5	7	3	4	1	2	2	4	3	2		
Don't know/Refused	<u>10</u>	<u>20</u>	<u>0</u>	<u>3</u>	<u>4</u>	<u>6</u>	<u>0</u>	<u>7</u>	<u>5</u>	<u>6</u>		
	100	100	100	100	100	100	100	100	100	100		
	ASIA											
	Bangla-			Indo-		Phili-	South	Viet-				
	desh	China	<u>India</u>	nesia	<u>Japan</u>	ppines	Korea	nam				
Better	96	87	63	81	49	73	61	92				
Worse	2	3	6	3	37	15	19	2				
Not much difference	1	4	4	7	9	9	20	2				
Don't know/Refused	<u>1</u>	<u>6</u>	<u>27</u>	<u>9</u>	<u>5</u>	<u>3</u>	<u>0</u>	<u>4</u>				
	100	100	100	100	100	100	100	100				
	MIDDL	E EAST .	AND C	ONFLIC	T ARE	A						
	Egypt		Leb-	Paki-		Uzbek-					_	les except:
	(Cairo)	<u>Jordan</u>	anon	<u>stan</u>	Turkey	<u>istan</u>		Angola,	Bolivia,	Brazil, C	hina, Eg	ypt,
Better	73	66	86	49	78	85		Guatema	ala, Hono	luras, Ind	lia, Indon	iesia,
Worse	11	16	9	11	11	5		Ivory Co	oast, Mal	i, Pakista	n, Seneg	al,
Not much difference	3	17	3	8	8	3		Venezue	ela and V	ietnam (1	oredomin	antly
Don't know/Refused	<u>13</u>	<u>1</u>	<u>2</u>	<u>32</u>	<u>3</u>	<u>8</u>		urban).	See Met	nodologic	al Apper	ndix for
	100	100	100	100	100	101		details.				



Q.22 I'm going to read a list of some changes that have taken place. Please tell me if you think each one has been a change for the better, a change for the worse, or hasn't it made much difference. [SHOW CARD]

d. birth control or family planning

	NORTH AMERICA LATIN AMERICA											
	United			-	Argen-			Guate-	Hon-			Vene-
	States	Canada			tina	Bolivia	Brazil	mala	duras	Mexico	Peru	zuela
Better	61	60			56	68	60	61	62	86	56	49
Worse	13	16			17	14	19	25	21	7	9	32
Not much difference	21	21			13	10	13	10	11	5	23	18
Don't know/Refused	<u>5</u>	<u>4</u>			14	8	8	<u>4</u>	<u>6</u>	2	12	1
	100	101			100	100	100	100	100	100	100	100
	WEST F	EUROPE					EAST I	EUROPE	7.			
	WEST I	ZCKOI L		German	V		L/IDI I	ZCROIL				
	Great				,		Bul-	Czech			Slovak	
	Britain	France	Italy	Total	FRG	GDR	garia	Repub.	Poland	Russia	Repub.	Ukraine
Better	70	60	41	47	46	49	14	84	45	45	68	35
Worse	8	9	30	17	17	20	39	5	19	20	14	44
Not much difference	18	30	20	30	32	25	22	9	21	18	16	14
Don't know/Refused	3	1	9	<u>5</u>	<u>5</u>	6	26	<u>2</u>	15	17	1	<u>7</u>
	99	100	100	99	100	100	101	100	100	100	99	100
	AEDICA											
	AFRICA	,	Ivory					South	Tan-			
	Angola	Chana	Ivory	Vanua	Moli	Nigorio	Senegal			Haanda		
Better	(Luanda) 52	Ghana 75	Coast 96	Kenya 70	<u>Mali</u> 75	73	70	60	<u>zania</u> 76	Uganda 75		
Worse	23	75 6	2		21	13	26	60 19	76 14	75 19		
Not much difference	23 19	12	2	16 12	2	9	3		5	4		
Don't know/Refused	6	6	0		<u>2</u>			16				
Don t know/keruseu	100	<u>0</u> 99	100	<u>2</u> 100	100	<u>5</u> 100	$\frac{1}{100}$	<u>5</u> 100	<u>5</u> 100	<u>2</u> 100		
	ASIA											
	Bangla-			Indo-		Phili-	South	Viet-				
	<u>desh</u>	<u>China</u>	<u>India</u>	<u>nesia</u> ±	<u>Japan</u>	ppines	Korea	<u>nam</u>				
Better	91	77	87	76	32	89	47	99				
Worse	5	5	3	5	29	4	21	1				
Not much difference	1	13	1	18	28	6	28	*				
Don't know/Refused	<u>4</u>	<u>4</u>	<u>10</u>	1	<u>11</u>	1	<u>4</u>	<u>0</u>				
	101	99	101	100	100	100	100	100				
	MIDDL	E EAST .	AND C	ONFLIC	T ARE	A						
	Egypt		Leb-	Paki-		Uzbek-	•	Note: D	ata based	l on natio	nal samp	les except:
	(Cairo)	Jordan	anon	stan	Turkey	istan		Angola,	Bolivia,	Brazil, C	hina, Eg	ypt,
Better	83	46	66	55	81	80		Guatem	ala, Hono	duras, Ind	lia, Indor	nesia,
Worse	6	35	23	16	6	9		Ivory Co	oast, Mal	i, Pakista	n, Seneg	al,
Not much difference	6	15	6	10	8	8		-		ietnam (¡	_	
Don't know/Refused	4	4	<u>5</u>	19	<u>5</u>	<u>3</u>		urban).	See Met	hodologi	al Appe	ndix for
	99	100	100	100	100	100		details.				

±Indonesian respondents asked only "family planning."



Q.22 I'm going to read a list of some changes that have taken place. Please tell me if you think each one has been a change for the better, a change for the worse, or hasn't it made much difference. [SHOW CARD]

e. fast food or convenience food

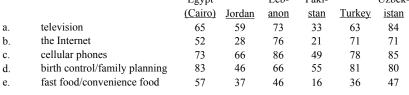
	NORTH AMERICA LATIN AMERICA											
	United			-	Argen-			Guate-	Hon-			Vene-
	States	Canada			tina	Bolivia	Brazil	mala	duras	Mexico	Peru	zuela
Better	23	17			27	44	40	66	74	36	29	57
Worse	47	57			51	24	15	21	12	45	25	22
Not much difference	27	26			11	21	22	6	6	14	26	21
Don't know/Refused	<u>3</u>	<u>1</u>			<u>11</u>	<u>10</u>	<u>23</u>	<u>7</u>	<u>8</u>	<u>4</u>	<u>20</u>	<u>0</u>
	100	101			100	99	100	100	100	99	100	100
	WEST I	EUROPE					EAST I	EUROPE	2			
	Great			German	y		Bul-	Czech			Slovak	
	Britain	France	<u>Italy</u>	Total	FRG	GDR	garia	Repub.	Poland	Russia	Repub.	<u>Ukraine</u>
Better	27	14	19	10	10	13	42	30	25	41	31	27
Worse	53	55	49	63	63	60	15	36	42	25	32	62
Not much difference	19	30	24	24	24	23	13	32	24	13	35	6
Don't know/Refused	<u>1</u>	<u>0</u>	<u>8</u>	<u>3</u>	<u>3</u>	<u>4</u>	<u>30</u>	<u>3</u>	9	21	1	<u>5</u>
	100	99	100	100	100	100	100	101	100	100	99	100
	AFRICA	1										
	Angola		Ivory					South	Tan-			
	(Luanda)	Ghana	Coast	Kenya	Mali	<u>Nigeria</u>	Senegal	Africa	<u>zania</u>	<u>Uganda</u>		
Better	33	51	64	52	59	67	78	55	42	49		
Worse	22	11	15	24	22	11	12	24	15	13		
Not much difference	15	20	20	18	6	17	7	17	8	9		
Don't know/Refused	<u>30</u>	18	0	<u>5</u>	13	<u>5</u>	<u>2</u>	<u>4</u>	34	<u>29</u>		
	100	100	99	99	100	100	99	100	99	100		
	ASIA											
	Bangla-			Indo-		Phili-	South	Viet-				
	desh	China	<u>India</u>	nesia	<u>Japan</u>	ppines	Korea	nam				
Better	46	72	31	61	27	78	14	76				
Worse	13	8	35	9	54	10	67	15				
Not much difference	17	15	3	16	16	9	19	8				
Don't know/Refused	<u>25</u>	<u>5</u>	<u>30</u>	<u>14</u>	<u>3</u>	<u>2</u>	<u>1</u>	1				
	101	100	99	100	100	99	101	100				
		E EAST .			T ARE							
	Egypt		Leb-	Paki-		Uzbek-					_	les except:
	(Cairo)	<u>Jordan</u>	anon	stan	<u>Turkey</u>			_		Brazil, C		-
Better	57	37	46	16	36	47				luras, Ind		
Worse	20	46	46	23	37	18				i, Pakista		
Not much difference	15	16	6	13	16	11				ietnam (p		-
Don't know/Refused	<u>8</u>	<u>1</u>	<u>2</u>	<u>48</u>	<u>11</u>	<u>24</u>		urban).	See Met	nodologic	cal Apper	ndix for
	100	100	100	100	100	100		details.				



Q.22 I'm going to read a list of some changes that have taken place. Please tell me if you think each one has been a change for the better, a change for the worse, or hasn't it made much difference. [SHOW CARD]

SUMMARY TABLE -- PERCENT "BETTER"

		NORTH	AMERI	CA		LATIN	AMERI	CA					
		United			_	Argen-			Guate-	Hon-			Vene-
		States	Canada			tina	Bolivia	Brazil	mala	duras	Mexico	Peru	zuela
a.	television	36	47			32	47	51	55	50	60	22	42
b.	the Internet	63	69			59	68	63	59	64	69	52	80
c.	cellular phones	62	49			61	68	80	81	78	78	59	85
d.	birth control/family planning	61	60			56	68	60	61	62	86	56	49
e.	fast food/convenience food	23	17			27	44	40	66	74	36	29	57
		WEST E	UROPE	1		_			UROPI	E			
		Great			German	,		Bul-	Czech			Slovak	
		<u>Britain</u>	<u>France</u>	<u>Italy</u>	<u>Total</u>	FRG	<u>GDR</u>	garia	Repub.	Poland	Russia	Repub.	<u>Ukraine</u>
a.	television	48	49	33	25	25	23	63	66	60	62	68	61
b.	the Internet	66	63	47	66	65	71	60	87	68	56	86	75
c.	cellular phones	60	60	66	65	63	74	75	86	76	67	82	80
d.	birth control/family planning	70	60	41	47	46	49	14	84	45	45	68	35
e.	fast food/convenience food	27	14	19	10	10	13	42	30	25	41	31	27
		AFRICA	1									_	
		Angola		Ivory					South	Tan-			
		(Luanda)	Ghana	Coast	Kenya	Mali	Nigeria	Senegal	Africa	zania	<u>Uganda</u>		
a.	television	87	80	85	81	87	85	66	66	73	76		
b.	the Internet	71	51	95	70	67	84	80	52	45	38		
c.	cellular phones	80	66	96	88	88	86	90	83	89	84		
d.	birth control/family planning	52	75	96	70	75	73	70	60	76	75		
e.	fast food/convenience food	33	51	64	52	59	67	78	55	42	49		
		ASIA			T., 1.		DL :1:	G . 41.	V 7: . 4				
		Bangla-	China	T., 11.	Indo-	T	Phili-	South	Viet-				
	4-1- inten	<u>desh</u>	China 02	<u>India</u>	nesia	<u>Japan</u>	ppines	Korea	nam				
a.	television	80	83	70	81	54	76	42	99				
b.	the Internet	68	69	45	52	55	57	59	84				
c.	cellular phones	96	87	63	81	49	73	61	92				
d.	birth control/family planning	91	77	87	76	32	89	47	99				
e.	fast food/convenience food	46	72	31	61	27	78	14	76				
		MIDDI	E EAST	A NID C	ONEL LO	T ADE							
		MIDDL	L EASI	Leb-	Paki-	1 AKEA	Uzbek-	•	Note: D	ata basad	l on notic	nal comm	oles except
		Egypt (Cairo)	Lordon			Turkey					Brazil, C		
9	talavision	(Cairo)	Jordan 50	anon 72	stan 22	62	<u>istan</u>				biazii, C	, .	



Note: Data based on national samples except Angola, Bolivia, Brazil, China, Egypt, Guatemala, Honduras, India, Indonesia, Ivory Coast, Mali, Pakistan, Senegal, Venezuela and Vietnam (predominantly urban). See Methodological Appendix for details.



Q.23 Some people say that it is good to scientifically alter some fruits and vegetables because it increases crop yields to feed more people and is good for the environment. Others say it is bad to scientifically alter some fruits and vegetables because it could hurt human health and the environment. Which comes closer to your view?

	NORTE	I AMERICA		WEST I	EUROPE	2				ASIA
	United		_	Great			Germany	1		
	States	<u>Canada</u>		<u>Britain</u>	France	<u>Italy</u>	<u>Total</u>	FRG	<u>GDR</u>	<u>Japan</u>
Good because crop yield is good for environment	37	31		27	10	17	17	17	17	20
Bad because could hurt health and environment	55	63		65	89	74	81	81	80	76
Don't know/Refused	8	<u>6</u>		8	1	9	2	<u>2</u>	<u>3</u>	<u>4</u>
	100	100		100	100	100	100	100	100	100

Note: Asked only in the U.S., Canada, Western Europe and Japan



Q.24 What do you think about the growing trade and business ties between (survey country) and other countries – do you think it is a very good thing, somewhat good, somewhat bad or a very bad thing for our country? [SHOW CARD]

	NORTH	I AMERI	CA	_	LATIN	AMERI	CA					
	United			= :	Argen-			Guate-	Hon-			Vene-
	States	Canada			<u>tina</u>	Bolivia	<u>Brazil</u>	<u>mala</u>	duras	Mexico	Peru	<u>zuela</u>
Very good	21	36			18	15	14	29	41	28	19	40
Somewhat good	57	50			42	62	59	54	52	51	64	46
Somewhat bad	14	10			21	12	14	10	5	9	9	8
Very bad	4	2			10	7	4	4	1	4	4	4
Don't know/Refused	<u>4</u>	<u>3</u>			<u>9</u>	<u>5</u>	<u>9</u>	<u>2</u>	<u>1</u>	8	<u>4</u>	<u>1</u>
	100	101			100	101	100	99	100	100	100	99
	WEST 1	EUROPE					EAST E	UROPE	2			
	Great			Germany	y		Bul-	Czech			Slovak	
	Britain	France	<u>Italy</u>	Total	FRG	GDR	garia	Repub.	Poland	Russia	Repub.	<u>Ukraine</u>
Very good	32	32	19	37	36	40	41	28	17	26	32	31
Somewhat good	55	56	60	54	55	51	48	56	61	62	54	62
Somewhat bad	7	8	12	7	7	5	5	13	12	5	10	5
Very bad	2	3	1	1	1	1	1	1	3	2	2	1
Don't know/Refused	<u>3</u>	<u>1</u>	8	1	<u>1</u>	<u>3</u>	<u>5</u>	<u>3</u>	<u>7</u>	<u>4</u>	<u>1</u>	<u>1</u>
	99	100	100	100	100	100	100	101	100	99	99	100
	AFRICA	4										
	Angola		Ivory					South	Tan-			
	(Luanda)	Ghana	Coast	Kenya	Mali	Nigeria	Senegal	Africa	zania	<u>Uganda</u>		
Very good	47	40	55	63	48	67	63	63	35	64		
Somewhat good	42	48	41	27	47	28	35	25	47	31		
Somewhat bad	5	4	3	4	3	2	1	5	4	3		
Very bad	1	1	1	1	0	1	0	4	3	1		
Don't know/Refused	<u>5</u>	<u>8</u>	0	<u>5</u>	<u>2</u>	2	<u>0</u>	<u>3</u>	<u>11</u>	<u>1</u>		
	100	101	100	100	100	100	99	100	100	100		
	ASIA											
	Bangla-			Indo-		Phili-	South	Viet-	1			
	desh	China	<u>India</u>	nesia	<u>Japan</u>	ppines	Korea	nam				
Very good	46	32	35	25	12	28	37	56				
Somewhat good	38	58	34	62	60	55	53	42				
Somewhat bad	6	2	3	9	19	10	6	1				
Very bad	3	1	4	1	3	3	1	0				
Don't know/Refused	<u>7</u>	6	23	3	<u>6</u>	<u>4</u>	3	<u>1</u>				
	100	99	99	100	100	100	100	100				
	MIDDL	E EAST	AND C	ONFLIC:	T ARE	A						
	Egypt		Leb-	Paki-		Uzbek-		Note: Da	ata based	on natio	nal samp	les except:

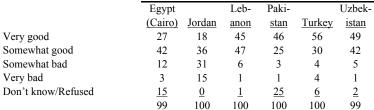
Egypt Leb-Paki-Uzbek-<u>Jordan</u> **Turkey** (Cairo) anon stan istan Very good 25 15 29 62 53 60 Somewhat good 42 37 54 16 29 37 Somewhat bad 13 37 11 6 2 1 Very bad 2 11 3 1 6 1 Don't know/Refused 19 0 3 <u>20</u> 0 6 101 100 100 100 100 100

Note: Data based on national samples except: Angola, Bolivia, Brazil, China, Egypt, Guatemala, Honduras, India, Indonesia, Ivory Coast, Mali, Pakistan, Senegal, Venezuela and Vietnam (predominantly urban). See Methodological Appendix for details.



Q.25 And what about the faster communication and greater travel between the people of (survey country) and people in other countries – do you think this is a very good thing, somewhat good, somewhat bad or a very bad thing for our country? [SHOW CARD]

	NORTH	AMERI	CA		LATIN	AMERI	CA					
	United			<u> </u>	Argen-			Guate-	Hon-			Vene-
	States	Canada			<u>tina</u>	Bolivia	Brazil	<u>mala</u>	duras	Mexico	Peru	zuela
Very good	32	39			23	17	19	34	45	38	23	50
Somewhat good	52	54			55	59	66	56	49	47	63	39
Somewhat bad	11	5			10	15	7	7	3	6	7	7
Very bad	3	1			4	3	1	2	*	2	1	2
Don't know/Refused	2	2			9	<u>6</u>	<u>7</u>	2	3	8	6	1
	100	101			101	100	100	101	100	101	100	99
	WEST I	EUROPE					EAST E	UROPI	E			
	Great			Germany	V		Bul-	Czech			Slovak	
	Britain	France	<u>Italy</u>	Total	FRG	GDR	garia	Repub.	Poland	Russia	Repub.	Ukraine
Very good	49	49	27	39	39	43	49	38	36	27	36	28
Somewhat good	45	49	62	52	52	51	41	57	54	58	58	64
Somewhat bad	3	1	6	7	7	5	3	3	5	5	4	6
Very bad	1	*	0	1	1	*	0	1	1	1	2	0
Don't know/Refused	1	0	5	1	1	1	<u>6</u>	1	4	8	0	<u>2</u>
	99	99	100	100	100	100	99	100	100	99	100	100
	AFRICA											
	Angola		Ivory					South	Tan-		•	
	(Luanda)	Ghana	Coast	Kenya	Mali	Nigeria	Senegal	Africa	zania	Uganda		
Very good	40	48	46	58	45	73	61	55	40	68		
Somewhat good	51	41	47	38	48	23	36	37	46	28		
Somewhat bad	7	3	5	1	4	2	2	4	3	2		
Very bad	0	1	2	0	1	1	0	2	1	1		
Don't know/Refused	<u>3</u>	<u>7</u>	0	<u>3</u>	<u>2</u>	1	0	<u>2</u>	9	<u>1</u>		
	101	100	100	100	100	100	99	100	99	100		
	A CT A											
	ASIA Bangla-			Indo-		Phili-	South	Viet-	•			
	desh	China	India	nesia	Japan	ppines	Korea					
Very good	45	33	<u>11101a</u>	25	<u> 28</u>	34	32	<u>nam</u> 59				
Somewhat good	43	60	29	61	28 64	54 54	62	39 40				
Somewhat bad	5	2	3									
	0	2 *	2	11 *	5 *	6 2	4 *	1				
Very bad Don't know/Refused												
Don t know/Refused	<u>6</u>	<u>5</u>	<u>22</u>	<u>3</u>	<u>3</u>	<u>3</u> 99	<u>2</u>	<u>0</u>				
	100	100	100	100	100	99	100	100				
	MIDDL	E EAST	AND C	ONFLIC	T AREA	A						
	Egypt		Leb-	Paki-		Uzbek-	•	Note: D	ata based	on natio	nal samp	les except:
		Jordan	anon	stan	Turkev	istan		Angola,	Bolivia,	Brazil, C	hina, Eg	ypt,

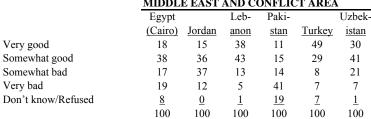


Note: Data based on national samples except Angola, Bolivia, Brazil, China, Egypt, Guatemala, Honduras, India, Indonesia, Ivory Coast, Mali, Pakistan, Senegal, Venezuela and Vietnam (predominantly urban). See Methodological Appendix for details.



Q.26 What about the way movies, TV and music from different parts of the world are now available in (survey country) – do you think this is a very good thing, somewhat good, somewhat bad or a very bad thing for our country? [SHOW CARD]

	NORTH	I AMERI	CA		LATIN	AMERI	CA					
	United			-	Argen-			Guate-	Hon-			Vene-
	States	Canada			tina	Bolivia	Brazil	mala	duras	Mexico	Peru	zuela
Very good	31	48			20	8	16	18	25	27	10	47
Somewhat good	47	42			56	44	62	54	48	48	53	41
Somewhat bad	11	6			12	33	16	19	18	12	26	9
Very bad	4	2			5	13	2	6	8	6	4	2
Don't know/Refused	<u>7</u>	<u>2</u>			<u>7</u>	<u>2</u>	<u>4</u>	<u>2</u>	1	<u>7</u>	<u>7</u>	0
	100	100			100	100	100	99	100	100	100	99
	WEST I	EUROPE					EAST E	UROPE	2			
	Great			Germany	V		Bul-	Czech			Slovak	
	Britain	France	Italy	Total	FRG	GDR	garia	Repub.	Poland	Russia	Repub.	Ukraine
Very good	41	35	22	36	36	36	41	35	28	13	22	16
Somewhat good	46	56	56	50	49	54	43	52	54	41	57	54
Somewhat bad	7	7	12	11	12	7	8	11	12	30	17	23
Very bad	1	1	2	0	*	1	2	2	0	10	3	5
Don't know/Refused	<u>4</u>	<u>1</u>	<u>7</u>	<u>3</u>	<u>3</u>	<u>1</u>	<u>5</u>	<u>1</u>	<u>5</u>	<u>5</u>	<u>1</u>	<u>0</u>
	99	100	99	100	100	99	99	101	99	99	100	98
	AFRICA	1										
	Angola		Ivory					South	Tan-			
	(Luanda)	Ghana	Coast	Kenya	Mali	<u>Nigeria</u>	Senegal	Africa	zania	<u>Uganda</u>		
Very good	38	29	52	35	41	68	21	54	28	49		
Somewhat good	41	44	43	31	36	22	41	29	44	29		
Somewhat bad	17	15	5	20	18	4	25	10	12	12		
Very bad	1	6	1	9	4	4	12	5	7	6		
Don't know/Refused	<u>3</u>	<u>6</u>	<u>0</u>	<u>6</u>	1	<u>2</u>	<u>0</u>	<u>2</u>	<u>9</u>	<u>4</u>		
	100	100	101	101	100	100	99	100	100	100		
	ASIA											
	Bangla-			Indo-		Phili-	South	Viet-				
	<u>desh</u>	China	<u>India</u>	<u>nesia</u>	<u>Japan</u>	ppines	Korea	<u>nam</u>				
Very good	19	31	31	25	37	25	17	28				
Somewhat good	32	59	29	49	54	50	61	59				
Somewhat bad	28	5	9	22	5	18	18	10				
Very bad	19	1	14	4	*	4	1	1				
Don't know/Refused	<u>2</u>	<u>4</u>	<u>17</u>	<u>0</u>	<u>4</u>	<u>3</u>	<u>3</u>	<u>2</u>				
	100	100	100	100	100	100	100	100				
	MIDDL	E EAST.	AND C	ONFLIC'	T AREA	A						
	Egypt		Leb-	Paki-		Uzbek-		Note: D	ata based	l on natio	nal samp	les except:



Note: Data based on national samples except Angola, Bolivia, Brazil, China, Egypt, Guatemala, Honduras, India, Indonesia, Ivory Coast, Mali, Pakistan, Senegal, Venezuela and Vietnam (predominantly urban). See Methodological Appendix for details.



Q.27 And what about the different products that are now available from different parts of the world – do you think this is a very good thing, somewhat good, somewhat bad or a very bad thing for our country? [SHOW CARD]

	NORTH	I AMERI	CA		LATIN	AMERI	CA					
	United			-	Argen-			Guate-	Hon-			Vene-
	States	Canada			tina	Bolivia	Brazil	mala	duras	Mexico	Peru	<u>zuela</u>
Very good	30	46			13	9	12	32	46	31	17	47
Somewhat good	51	47			42	44	61	58	49	45	51	45
Somewhat bad	12	5			28	32	21	8	3	12	20	5
Very bad	4	1			10	12	2	1	1	5	6	2
Don't know/Refused	<u>3</u>	<u>1</u>			<u>7</u>	<u>3</u>	<u>4</u>	<u>1</u>	<u>1</u>	<u>7</u>	<u>6</u>	<u>1</u>
	100	100			100	100	100	100	100	100	100	100
	WEST I	EUROPE					EAST E	UROPE	E			
	Great			Germany	7	•	Bul-	Czech			Slovak	
	Britain	France	Italy	Total	FRG	GDR	garia	Repub.	Poland	Russia	Repub.	Ukraine
Very good	51	34	22	32	33	26	35	34	20	22	14	9
Somewhat good	43	57	56	54	54	57	46	54	50	55	51	48
Somewhat bad	4	8	16	12	11	14	13	9	21	14	28	37
Very bad	1	1	3	1	1	1	1	2	5	5	6	6
Don't know/Refused	<u>1</u>	<u>0</u>	<u>4</u>	<u>1</u>	<u>1</u>	<u>2</u>	<u>5</u>	<u>1</u>	<u>4</u>	<u>3</u>	<u>1</u>	<u>0</u>
	100	100	101	100	100	100	100	100	100	99	100	100
	AFRICA	A										
	Angola		Ivory					South	Tan-			
	(Luanda)	<u>Ghana</u>	Coast	Kenya	Mali	<u>Nigeria</u>	Senegal	Africa	zania	<u>Uganda</u>		
Very good	33	44	53	49	36	68	30	49	42	65		
Somewhat good	38	48	40	34	48	26	51	34	46	29		
Somewhat bad	19	4	5	13	12	3	15	7	4	4		
Very bad	7	2	2	2	3	2	4	6	3	1		
Don't know/Refused	<u>3</u>	<u>2</u>	<u>0</u>	<u>2</u>	1	1	<u>0</u>	<u>4</u>	<u>5</u>	1		
	100	100	100	100	100	100	100	100	100	100		
	ASIA											
	Bangla-			Indo-		Phili-	South	Viet-	•			
	desh	China	<u>India</u>	nesia	<u>Japan</u>	ppines	Korea	<u>nam</u>				
Very good	33	31	34	23	30	27	10	37				
Somewhat good	40	58	33	65	53	47	59	57				
Somewhat bad	19	6	7	9	13	15	27	4				
Very bad	6	1	7	1	1	6	3	*				
Don't know/Refused	<u>2</u>	<u>4</u>	<u>19</u>	<u>2</u>	<u>3</u>	<u>4</u>	<u>1</u>	<u>2</u>				
	100	100	100	100	100	99	100	100				
	MIDDL	E EAST	AND C	ONFLIC'	ΓARE	A						
	Egypt		Leb-	Paki-		Uzbek-		Note: D	ata based	l on natio	nal samp	les except:
	((():)	T 1			T .1 .	1.4		A 1	Dalissia	D:1 C	hima Da	4

	MIDDL	E EASI	AND C	JNFLIC	JI AKE	1
	Egypt		Leb-	Paki-		Uzbek-
	(Cairo)	<u>Jordan</u>	anon	stan	Turkey	istan
Very good	21	20	32	24	55	23
Somewhat good	39	40	50	33	29	45
Somewhat bad	16	28	12	12	5	24
Very bad	15	12	6	10	6	7
Don't know/Refused	<u>9</u>	<u>0</u>	<u>0</u>	21	<u>5</u>	<u>1</u>
	100	100	100	100	100	100

Note: Data based on national samples except: Angola, Bolivia, Brazil, China, Egypt, Guatemala, Honduras, India, Indonesia, Ivory Coast, Mali, Pakistan, Senegal, Venezuela and Vietnam (predominantly urban). See Methodological Appendix for details.



Q.28 All in all, how do you feel about the world becoming more connected through greater economic trade and faster communication – do you think this is a very good thing, somewhat good, somewhat bad or a very bad thing for our country? [SHOW CARD]

	NORTH	I AMERI	ICA		LATIN	AMERI	CA					
	United			•	Argen-			Guate-	Hon-			Vene-
	States	Canada			tina	Bolivia	Brazil	mala	duras	Mexico	Peru	zuela
Very good	36	43			22	21	18	30	38	36	30	48
Somewhat good	52	49			53	58	61	59	54	49	58	44
Somewhat bad	7	5			10	14	11	7	3	5	4	4
Very bad	2	2			5	2	1	1	1	2	1	2
Don't know/Refused	<u>3</u>	1			11	<u>4</u>	<u>8</u>	3	4	<u>8</u>	<u>7</u>	1
Don't know/refused	100	100			101	99	<u>9</u>	100	100	100	100	<u>-</u> 99
	WEST I	EUROPE					EAST I	EUROPE	Ē			
	Great			German	y		Bul-	Czech			Slovak	
	Britain	France	<u>Italy</u>	Total	FRG	GDR	garia		Poland	Russia	Repub.	Ukraine
Very good	47	36	25	37	38	30	31	41	16	29	31	19
Somewhat good	45	58	60	55	52	64	48	55	63	60	63	68
Somewhat bad	4	4	8	7	8	3	5	3	9	2	4	8
Very bad	2	1	1	*	1	2	1	0	1	1	1	2
Don't know/Refused	<u>3</u>	<u>1</u>	<u>6</u>	1	<u>1</u>	<u>1</u>	<u>15</u>	<u>1</u>	12	<u>8</u>	<u>1</u>	<u>3</u>
	101	100	100	100	100	100	100	100	101	100	100	100
	AFRICA	A										
	Angola		Ivory					South	Tan-			
	(Luanda)	<u>Ghana</u>	Coast	<u>Kenya</u>	<u>Mali</u>			Africa	<u>zania</u>	<u>Uganda</u>		
Very good	42	51	62	67	48	68	59	55	19	71		
Somewhat good	41	39	34	27	40	26	37	31	25	23		
Somewhat bad	5	2	3	3	6	2	3	5	5	3		
Very bad	7	0	1	1	1	1	1	4	1	1		
Don't know/Refused	<u>5</u>	<u>7</u>	<u>0</u>	<u>2</u>	<u>4</u>	<u>3</u>	<u>0</u>	<u>5</u>	<u>50</u>	<u>2</u>		
	100	99	100	100	99	100	100	100	100	100		
	ASIA											
	Bangla-			Indo-		Phili-	South	Viet-	•			
	desh	China	<u>India</u>	nesia	<u>Japan</u>	ppines	Korea	nam				
Very good	42	32	43	32	35	33	23	57				
Somewhat good	41	58	26	58	56	51	69	40				
Somewhat bad	4	2	3	7	5	9	5	0				
Very bad	0	*	4	1	*	1	1	0				
Don't know/Refused	<u>13</u>	8	<u>24</u>	<u>2</u>	<u>3</u>	<u>5</u>	<u>2</u>	<u>3</u>				
	100	100	100	100	99	99	100	100				
		E EAST			T ARE			NI . F	. 1			1
	Egypt		Leb-	Paki-	m •	Uzbek-					-	oles except:
	(Cairo)		anon	stan	Turkey					Brazil, C		
Very good	22	22	32	34	50	54				duras, Inc		
Somewhat good	44	35	51	28	30	42				i, Pakista		
Somewhat bad	13	32	11	4	6	3				ietnam (j		
Very bad	4	10	3	2	5	*		urban).	See Met	hodologi	cal Appe	ndix for



Don't know/Refused

T-25

9

100

100

details.

<u>32</u>

100

<u>2</u> 99

1

100

<u>17</u> 100

Q.29 Now thinking about you and your family – do you think the growing trade and business ties between our country and other countries are very good, somewhat good, somewhat bad or very bad for you and your family? [SHOW CARD]

	NORTH	I AMERI	CA	_	LATIN	AMERI	CA					
	United			= .	Argen-			Guate-	Hon-			Vene-
	States	Canada			tina	Bolivia	Brazil	mala	duras	Mexico	Peru	zuela
Very good	20	29			15	14	9	29	42	25	20	45
Somewhat good	59	58			44	61	66	60	52	51	61	43
Somewhat bad	11	6			15	17	13	7	3	8	9	7
Very bad	4	2			6	5	1	1	0	3	2	2
Don't know/Refused	<u>7</u>	<u>5</u>			20	<u>4</u>	11	<u>2</u>	<u>3</u>	12	<u>8</u>	<u>3</u>
	101	100			100	101	100	99	100	99	100	100
	WEST I	EUROPE					EAST E	UROPE	E			
	Great			German	V		Bul-	Czech			Slovak	
	Britain	France	<u>Italy</u>	Total	FRG	GDR	garia	Repub.	Poland	Russia	Repub.	Ukraine
Very good	28	24	15	23	24	19	22	17	12	15	13	15
Somewhat good	59	66	61	65	64	68	45	66	60	54	69	63
Somewhat bad	5	7	11	6	6	5	6	9	11	8	11	7
Very bad	1	1	1	0	1	6	1	1	2	1	1	1
Don't know/Refused	<u>7</u>	<u>3</u>	12	<u>6</u>	<u>6</u>	<u>2</u>	<u>25</u>	<u>7</u>	<u>15</u>	<u>22</u>	<u>5</u>	<u>13</u>
	100	101	100	100	101	100	99	100	100	100	99	99
	AFRICA	A										
	Angola		Ivory					South	Tan-		1	
	(Luanda)	Ghana	Coast	Kenya	Mali	Nigeria	Senegal	Africa	zania	<u>Uganda</u>		
Very good	39	39	46	10	31	58	44	45	28	53		
Somewhat good	47	46	50	23	57	35	48	37	50	40		
Somewhat bad	7	4	3	38	7	3	6	7	8	3		
Very bad	2	3	1	28	1	2	1	7	2	1		
Don't know/Refused	<u>4</u>	<u>8</u>	<u>0</u>	<u>1</u>	<u>4</u>	<u>2</u>	<u>1</u>	<u>4</u>	<u>12</u>	<u>3</u>		
	99	100	100	100	100	100	100	100	100	100		
	ASIA											
	Bangla-			Indo-		Phili-	South	Viet-	•			
	desh	China	India	nesia	Japan	ppines	Korea	nam				
Very good	22	18	32	27	16	25	15	55				
Somewhat good	50	61	35	61	67	57	67	42				
Somewhat bad	4	5	6	9	6	11	8	0				
Very bad	0	*	4	1	1	3	1	0				
Don't know/Refused	24	16	23	<u>3</u>	10	<u>5</u>	9	2				
	100	100	100	101	100	101	100	99				
	MIDDI	E EAST	AND C	ONFLIC	TARE	4						
	Egypt		Lob	Dolei		Hzbok	ı	Note: D	ata bacad	on natio	nal camn	les excent

	MIDDL	E EAST	AND CO	JNFLIC	TAKEA	<u> </u>
	Egypt		Leb-	Paki-		Uzbek-
	(Cairo)	<u>Jordan</u>	anon	stan	Turkey	istan
Very good	15	20	23	55	43	38
Somewhat good	44	33	54	18	36	53
Somewhat bad	14	30	14	2	5	5
Very bad	5	16	3	2	5	*
Don't know/Refused	<u>22</u>	1	<u>6</u>	24	<u>11</u>	<u>4</u>
	100	100	100	101	100	100

Note: Data based on national samples except: Angola, Bolivia, Brazil, China, Egypt, Guatemala, Honduras, India, Indonesia, Ivory Coast, Mali, Pakistan, Senegal, Venezuela and Vietnam (predominantly urban). See Methodological Appendix for details.



Q.30 And do you think that having the opportunity to watch movies and TV and listen to music from different parts of the world is very good, somewhat good, somewhat bad or very bad for you and your family? [SHOW CARD]

	NORTH	I AMERI	CA		LATIN	AMERI	CA					
	United			•	Argen-			Guate-	Hon-			Vene-
	States	Canada			tina	Bolivia	Brazil	mala	duras	Mexico	Peru	zuela
Very good	36	51			23	8	18	21	22	24	14	51
Somewhat good	50	44			53	48	66	58	53	52	60	40
Somewhat bad	7	2			11	28	10	13	20	11	16	7
Very bad	2	1			5	12	2	5	3	5	4	1
Don't know/Refused	<u>5</u>	<u>2</u>			8	<u>4</u>	<u>4</u>	<u>2</u>	<u>2</u>	<u>8</u>	<u>6</u>	<u>1</u>
	100	100			100	100	100	99	100	100	100	100
	WEST I	EUROPE					EAST E	UROPE	E			
	Great			Germany	7	•	Bul-	Czech			Slovak	
	Britain	France	<u>Italy</u>	Total	FRG	GDR	garia	Repub.	Poland	Russia	Repub.	<u>Ukraine</u>
Very good	42	41	20	33	33	32	42	35	28	13	25	24
Somewhat good	51	52	63	56	56	58	41	57	56	46	65	56
Somewhat bad	4	4	8	7	7	6	6	6	11	24	10	16
Very bad	1	1	2	*	*	3	1	0	0	8	1	1
Don't know/Refused	<u>2</u>	<u>2</u>	<u>7</u>	<u>4</u>	<u>3</u>	<u>1</u>	<u>10</u>	<u>2</u>	<u>5</u>	9	1	<u>2</u>
	100	100	100	100	99	100	100	100	100	100	102	99
	AFRICA	A										
	Angola		Ivory					South	Tan-			
	(Luanda)	Ghana	Coast	Kenya	<u>Mali</u>	Nigeria	Senegal	Africa	zania	<u>Uganda</u>		
Very good	38	33	48	16	34	69	18	51	28	49		
Somewhat good	48	44	46	21	42	22	47	33	45	30		
Somewhat bad	9	13	5	27	17	5	24	7	13	12		
Very bad	2	3	1	34	4	3	10	6	6	5		
Don't know/Refused	<u>3</u>	<u>6</u>	0	<u>2</u>	<u>3</u>	<u>2</u>	1	<u>2</u>	<u>8</u>	<u>4</u>		
	100	99	100	100	100	101	100	99	100	100		
	ASIA											
	Bangla-			Indo-		Phili-	South	Viet-	•			
	desh	China	<u>India</u>	nesia	Japan	ppines	Korea	nam				
Very good	12	27	25	28	50	28	20	44				
Somewhat good	37	61	31	55	45	53	62	50				
Somewhat bad	25	4	9	15	3	13	13	3				
Very bad	21	1	16	2	*	4	1	1				
Don't know/Refused	<u>6</u>	<u>7</u>	<u>18</u>	<u>0</u>	<u>2</u>	<u>3</u>	<u>4</u>	<u>2</u>				
	101	100	99	100	100	101	100	100				
	MIDDL	E EAST .	AND C	ONFLIC'	T ARE	A						
	Egypt		Leb-	Paki-		Uzbek-		Note: Da	ata based	l on natio	nal samp	les except:

	MIDDL	E EAST	AND CO	JNFLIC	TAKE	1	
	Egypt		Leb-	Paki-		Uzbek-	
	(Cairo)	<u>Jordan</u>	anon	stan	Turkey	istan	
Very good	17	12	38	8	47	29	
Somewhat good	38	38	45	16	35	44	
Somewhat bad	16	36	12	13	8	20	
Very bad	20	13	4	42	4	6	
Don't know/Refused	<u>9</u>	<u>0</u>	<u>2</u>	21	<u>7</u>	<u>1</u>	
	100	99	101	100	101	100	

Note: Data based on national samples except: Angola, Bolivia, Brazil, China, Egypt, Guatemala, Honduras, India, Indonesia, Ivory Coast, Mali, Pakistan, Senegal, Venezuela and Vietnam (predominantly urban). See Methodological Appendix for details.



Q.31a Has each of the following gotten better or worse over the last five years in our country? [SHOW CARD]

Q.32a Do you think this change is largely because of the way the world has become more connected or mostly for other reasons?

the availability of good-paying jobs

	NORTH	I AMERICA	LATIN	AMERI	CA					
	United		Argen-			Guate-	Hon-			Vene-
	<u>States</u>	<u>Canada</u>	<u>tina</u>	Bolivia	Brazil	<u>mala</u>	duras	Mexico	Peru	<u>zuela</u>
Better	37	36	2	8	15	21	29	21	8	20
More connected	15	17			8	11	20	14		12
Other reasons	19	17			6	9	7	6		8
Don't know/Refused	3	2			1	1	2	1		0
Worse	55	52	95	86	80	74	58	65	81	72
More connected	15	14	16	34	21	38	21	17	18	21
Other reasons	37	36	68	43	53	29	34	41	51	50
Don't know/Refused	3	2	11	9	6	7	3	7	12	1
Has not changed (VOL.)	5	7	2	4	3	4	11	11	10	7
Don't know/Refused	<u>4</u>	<u>6</u>	<u>1</u>	<u>2</u>	<u>2</u>	1	<u>2</u>	<u>2</u>	1	<u>0</u>
	101	101	100	100	100	100	100	99	100	99

	WEST I	EUROPE					EAST I	EUROPE	C			
	Great			Germany	y		Bul-	Czech			Slovak	
	Britain	France	<u>Italy</u>	Total	FRG	<u>GDR</u>	garia	Repub.	Poland	Russia	Repub.	<u>Ukraine</u>
Better	39	18	25	16	17	9	7	30	15	34	20	33
More connected	21	6	11	7	8			22	11	13	13	20
Other reasons	16	12	11	8	8			7	4	14	6	12
Don't know/Refused	2	*	3	1	1			1	*	7	1	1
Worse	47	77	53	80	78	86	72	61	70	49	74	55
More connected	12	23	14	23	25	17	11	28	30	8	27	19
Other reasons	32	50	28	53	50	63	37	30	30	28	43	31
Don't know/Refused	3	4	11	4	3	6	24	3	9	12	4	5
Has not changed (VOL.)	7	3	18	1	1	1	11	5	6	11	4	9
Don't know/Refused	<u>8</u>	<u>2</u>	<u>4</u>	<u>3</u>	<u>3</u>	<u>4</u>	9	<u>4</u>	9	<u>6</u>	<u>3</u>	<u>3</u>
	101	100	100	100	99	100	99	100	100	100	101	100

	AFRICA	1								
	Angola		Ivory					South	Tan-	
	(Luanda)	Ghana	Coast	Kenya	Mali	Nigeria	Senegal	Africa	zania	<u>Uganda</u>
Better	24	21	22	5	31	30	27	33	30	34
More connected	14	11	15		26	21	17	21	20	20
Other reasons	9	8	7		4	8	10	11	6	12
Don't know/Refused	1	2	0		1	1	*	2	4	2
Worse	52	39	71	93	62	63	62	64	57	54
More connected	16	10	15	27	24	12	21	21	22	20
Other reasons	29	26	56	63	35	47	40	37	24	29
Don't know/Refused	7	3	0	3	3	4	1	6	11	5
Has not changed (VOL.)	17	35	7	2	2	6	9	2	6	7
Don't know/Refused	<u>7</u>	<u>5</u>	<u>0</u>	<u>1</u>	<u>5</u>	<u>1</u>	<u>2</u>	<u>1</u>	<u>7</u>	<u>5</u>
	100	100	100	101	100	100	100	100	100	100

continued on next page....



Q31a/32a continued

	ASIA							
	Bangla-			Indo-		Phili-	South	Viet-
	desh	China	<u>India</u>	nesia	<u>Japan</u>	ppines	Korea	nam
Better	21	52	41	32	8	68	29	92
More connected	15	28	25	26		39	16	75
Other reasons	5	19	10	5		28	12	14
Don't know/Refused	1	5	6	1		1	1	3
Worse	28	37	48	58	85	28	54	7
More connected	20	13	13	31	23	12	17	
Other reasons	4	19	21	25	58	14	33	
Don't know/Refused	4	5	14	2	4	2	4	
Has not changed (VOL.)	18	7	2	9	4	2	15	1
Don't know/Refused	<u>33</u>	<u>4</u>	<u>9</u>	<u>1</u>	<u>3</u>	<u>2</u>	<u>2</u>	<u>0</u>
	100	100	100	100	100	100	100	100

MIDDLE EAST A	ND CONFLIC	CT AREA
---------------	------------	---------

	Egypt		Leb-	Paki-		Uzbek-
	(Cairo)	Jordan	anon	stan	Turkey	istan
Better	36	28	10	24	21	39
More connected	25	24	6	13	13	27
Other reasons	10	4	4	5	6	9
Don't know/Refused	1	0	0	6	2	3
Worse	40	61	84	46	70	53
More connected	16	30	33	17	21	16
Other reasons	21	31	47	15	37	31
Don't know/Refused	3	*	4	14	12	6
Has not changed (VOL.)	12	11	5	15	4	6
Don't know/Refused	<u>12</u>	<u>0</u>	<u>1</u>	<u>15</u>	<u>5</u>	<u>2</u>
	100	100	100	100	100	100

Note: Data based on national samples except: Angola, Bolivia, Brazil, China, Egypt, Guatemala, Honduras, India, Indonesia, Ivory Coast, Mali, Pakistan, Senegal, Venezuela and Vietnam (predominantly urban). See Methodological Appendix for details.



Q.31b Has each of the following gotten better or worse over the last five years in our country? [SHOW CARD]

Q.32b Do you think this change is largely because of the way the world has become more connected or mostly for other reasons?

the working conditions for ordinary workers

	NORTH	I AMERICA	LATIN	AMERI	CA					
	United		Argen-			Guate-	Hon-			Vene-
	<u>States</u>	<u>Canada</u>	<u>tina</u>	<u>Bolivia</u>	Brazil	<u>mala</u>	duras	Mexico	Peru	<u>zuela</u>
Better	50	48	2	8	11	17	26	27	4	20
More connected	11	15	1	5	5	10	17	16	1	10
Other reasons	36	32	1	3	5	7	8	10	3	10
Don't know/Refused	2	2	*	*	1	1	1	1	0	*
Worse	39	39	94	83	84	78	63	54	85	68
More connected	9	12	16	29	21	32	23	16	16	16
Other reasons	28	24	68	45	57	39	39	34	55	51
Don't know/Refused	2	2	10	10	6	7	2	4	14	1
Has not changed (VOL.)	8	7	2	5	4	4	10	16	10	12
Don't know/Refused	<u>3</u>	<u>6</u>	<u>2</u>	<u>3</u>	1	1	1	<u>3</u>	1	1
	100	100	100	99	100	100	100	100	100	101

	WEST I	EUROPE					EAST I	EUROPE	C			
	Great			Germany	y		Bul-	Czech			Slovak	
	Britain	France	<u>Italy</u>	Total	FRG	GDR	garia	Repub.	Poland	Russia	Repub.	<u>Ukraine</u>
Better	57	31	31	25	26	19	3	19	8	12	11	16
More connected	21	10	14	6	7	3	3	11	3	2	5	9
Other reasons	31	21	15	17	18	14	1	9	6	6	5	7
Don't know/Refused	5	1	2	2	1	2	1	*	*	2	*	*
Worse	33	64	48	68	66	75	65	69	83	65	85	70
More connected	8	18	10	19	20	11	8	23	26	6	21	16
Other reasons	23	43	31	47	44	59	42	44	46	44	59	49
Don't know/Refused	1	3	6	3	2	5	15	3	10	14	5	6
Has not changed (VOL.)	7	3	19	4	5	2	19	7	6	16	3	11
Don't know/Refused	<u>4</u>	<u>2</u>	<u>2</u>	<u>3</u>	<u>3</u>	<u>4</u>	14	<u>4</u>	<u>2</u>	<u>7</u>	<u>2</u>	<u>2</u>
	101	100	100	100	100	100	101	99	99	100	101	99

	AFRICA	1								
	Angola		Ivory					South	Tan-	
	(Luanda)	Ghana	Coast	Kenya	Mali	Nigeria	Senegal	Africa	zania	<u>Uganda</u>
Better	18	20	30	6	35	31	34	39	20	29
More connected	9	8	15	4	21	19	20	20	11	14
Other reasons	8	10	15	2	13	11	14	17	6	13
Don't know/Refused	1	2	*	*	1	1	*	2	3	2
Worse	54	44	58	89	58	61	53	56	63	53
More connected	20	11	11	19	18	14	15	18	19	17
Other reasons	29	31	47	67	38	45	37	34	34	33
Don't know/Refused	6	3	*	2	2	3	1	4	10	4
Has not changed (VOL.)	18	31	11	4	2	6	11	3	6	11
Don't know/Refused	<u>9</u>	<u>5</u>	<u>0</u>	<u>1</u>	<u>5</u>	<u>1</u>	<u>2</u>	<u>2</u>	<u>11</u>	<u>6</u>
	99	100	99	100	100	99	100	100	100	99

continued on next page....



Q31b/32b continued

	ASIA							
	Bangla-			Indo-		Phili-	South	Viet-
	desh	China	<u>India</u>	nesia	<u>Japan</u>	ppines	Korea	nam
Better	12	43	25	32	13	45	47	85
More connected	7	19	11	21	5	21	21	56
Other reasons	3	21	10	11	8	21	23	26
Don't know/Refused	1	4	5	1	*	2	3	2
Worse	40	37	63	56	80	47	32	11
More connected	20	10	19	23	22	17	9	5
Other reasons	12	23	31	31	53	30	21	6
Don't know/Refused	8	4	13	1	5	1	2	1
Has not changed (VOL.)	15	12	4	10	5	4	18	3
Don't know/Refused	33	8	<u>8</u>	2	<u>2</u>	<u>4</u>	<u>3</u>	2
	100	100	100	100	100	100	100	101

MIDDLE EAST	' AND CONFLICT	AREA
-------------	----------------	------

	Egypt		Leb-	Paki-		Uzbek-
	(Cairo)	<u>Jordan</u>	anon	stan	Turkey	istan
Better	24	30	4	17	12	28
More connected	12	18	2	8	6	18
Other reasons	12	12	2	6	5	8
Don't know/Refused	*	1	*	4	1	2
Worse	50	58	88	45	81	58
More connected	20	13	28	14	18	15
Other reasons	28	43	56	18	49	36
Don't know/Refused	3	1	4	13	14	7
Has not changed (VOL.)	12	12	7	17	5	12
Don't know/Refused	<u>13</u>	<u>0</u>	<u>1</u>	21	<u>2</u>	<u>2</u>
	99	100	100	100	100	100

Note: Data based on national samples except: Angola, Bolivia, Brazil, China, Egypt, Guatemala, Honduras, India, Indonesia, Ivory Coast, Mali, Pakistan, Senegal, Venezuela and Vietnam (predominantly urban). See Methodological Appendix for details.



Q.31 Has each of the following gotten better or worse over the last five years in our country? [SHOW CARD] c. the spread of diseases

	NORTH	AMERI	CA		LATIN AMERICA							
	United			-	Argen-			Guate-	Hon-			Vene-
	<u>States</u>	Canada			<u>tina</u>	<u>Bolivia</u>	<u>Brazil</u>	<u>mala</u>	<u>duras</u>	Mexico	<u>Peru</u>	<u>zuela</u>
Better	22	32			7	18	22	8	6	17	10	13
Worse	68	55			84	74	71	87	89	74	82	78
Has not changed (VOL.)	6	9			4	5	3	4	4	7	7	9
Don't know/Refused	<u>4</u>	<u>4</u>			<u>5</u>	<u>2</u>	<u>4</u>	1	<u>1</u>	<u>2</u>	1	<u>0</u>
	100	100			100	99	100	100	100	100	100	100
	WEST I	EUROPE					EAST E	UROPE	2			
	Great			Germany	/		Bul-	Czech			Slovak	
	Britain	France	Italy	Total	FRG	GDR	garia	Repub.	Poland	Russia	Repub.	Ukraine
Better	29	39	29	38	39	38	2	22	19	4	15	44
Worse	59	58	54	50	49	54	77	62	56	90	75	50
Has not changed (VOL.)	8	2	14	7	7	3	14	10	19	4	6	3
Don't know/Refused	<u>4</u>	<u>1</u>	<u>3</u>	<u>5</u>	<u>5</u>	<u>5</u>	<u>7</u>	<u>6</u>	<u>6</u>	2	<u>4</u>	<u>3</u>
	100	100	100	100	100	100	100	100	100	100	100	100
	AFRICA											
	Angola		Ivory					South	Tan-			
	(Luanda)	Ghana	Coast	Kenya	Mali	Nigeria	Senegal		zania	Uganda		
Better	8	23	18	5	22	14	30	13	23	15		
Worse	79	59	79	95	76	82	67	85	70	80		
Has not changed (VOL.)	9	16	3	0	0	3	2	2	2	4		
Don't know/Refused	<u>4</u>	2	0	0	2	<u>1</u>	<u>1</u>	0	<u>5</u>	1		
	100	100	100	100	100	100	100	100	100	100		
	ASIA											
	Bangla-			Indo-		Phili-	South	Viet-	•			
	desh	China	India	nesia	Japan	ppines	Korea	nam				
Better	14	44	13	24	23	14	29	34				
Worse	56	41	81	66	57	83	51	64				
Has not changed (VOL.)	16	8	2	7	17	2	16	1				
Don't know/Refused	14	6	4	2	3	1	4	2				
	100	99	100	99	100	100	100	101				
	MIDDL	E EAST .	AND C	ONFLIC	T ARE							
	Egypt		Leb-	Paki-		Uzbek-						
	(Cairo)	Jordan	anon	stan	Turkey	istan						
Better	40	29	24	39	16	26						
Worse	47	54	65	31	75	67						
Has not changed (VOL.)	7	16	9	14	6	5						
Don't know/Refused	<u>6</u>	1	2	16	3	2						
	100	100	100	100	100	100						



Q.31d Has each of the following gotten better or worse over the last five years in our country? [SHOW CARD]

Q.32c Do you think this change is largely because of the way the world has become more connected or mostly for other reasons?

the availability of modern medicines and treatments

	NORTH	I AMERICA	LATIN	AMERI	CA					
	United		Argen-			Guate-	Hon-			Vene-
	States	<u>Canada</u>	<u>tina</u>	<u>Bolivia</u>	<u>Brazil</u>	<u>mala</u>	duras	Mexico	<u>Peru</u>	<u>zuela</u>
Better	75	67	22	48	59	55	50	68	50	43
More connected	32	43	12	28	30	36	35	49	31	27
Other reasons	40	23	9	18	25	16	14	17	17	16
Don't know/Refused	3	1	2	3	5	3	2	3	2	1
Worse	18	27	71	38	35	39	42	24	35	41
More connected	4	7	13	15	9	19	16	9	11	16
Other reasons	13	20	50	19	23	18	25	14	18	24
Don't know/Refused	1	1	9	5	3	2	1	2	6	*
Has not changed (VOL.)	5	4	3	7	5	3	7	6	12	15
Don't know/Refused	<u>3</u>	<u>2</u>	<u>3</u>	<u>6</u>	<u>2</u>	<u>2</u>	1	1	<u>4</u>	1
	101	100	99	99	101	99	100	99	101	100

	WEST I	WEST EUROPE					EAST I					
	Great			Germany	y		Bul-	Czech			Slovak	
	Britain	France	<u>Italy</u>	Total	FRG	<u>GDR</u>	garia	Repub.	Poland	Russia	Repub.	<u>Ukraine</u>
Better	76	82	69	79	83	61	57	69	54	47	30	81
More connected	48	47	45	48	50	37	44	45	34	31	18	71
Other reasons	25	33	18	28	30	21	9	22	15	10	11	9
Don't know/Refused	3	2	6	3	3	3	5	2	5	6	1	1
Worse	17	15	18	19	15	35	13	23	32	48	64	16
More connected	4	4	6	6	5	8	3	6	13	24	16	9
Other reasons	13	11	11	12	9	25	5	16	15	16	44	6
Don't know/Refused	*	*	2	1	*	2	4	1	4	7	4	1
Has not changed (VOL.)	3	2	11	2	2	2	19	6	10	4	4	3
Don't know/Refused	<u>4</u>	1	<u>2</u>	<u>1</u>	1	<u>2</u>	<u>11</u>	<u>3</u>	<u>4</u>	<u>2</u>	<u>3</u>	<u>1</u>
	100	100	100	101	101	100	100	101	100	101	101	101

	AFRICA	١								
	Angola		Ivory					South	Tan-	
	(Luanda)	Ghana	Coast	Kenya	Mali	Nigeria	Senegal	Africa	zania	<u>Uganda</u>
Better	43	62	63	36	68	58	76	50	50	56
More connected	20	42	43	27	50	46	55	34	32	34
Other reasons	19	16	20	9	16	11	21	15	12	18
Don't know/Refused	4	4	*	*	2	2	1	1	6	4
Worse	33	15	30	60	31	34	19	43	40	36
More connected	15	5	8	17	13	9	6	17	18	14
Other reasons	14	8	22	40	17	22	13	24	15	19
Don't know/Refused	4	1	*	2	1	3	1	2	7	3
Has not changed (VOL.)	17	20	7	4	*	6	4	5	4	8
Don't know/Refused	<u>8</u>	<u>3</u>	<u>0</u>	*	1	<u>1</u>	1	<u>2</u>	<u>5</u>	<u>1</u>
	101	100	100	100	100	99	100	100	99	101

continued on next page....



Q31d/32c continued

	ASIA							
	Bangla-			Indo-		Phili-	South	Viet-
	desh	China	<u>India</u>	nesia	<u>Japan</u>	ppines	Korea	nam
Better	65	79	73	79	72	79	61	95
More connected	50	59	53	70	45	52	45	77
Other reasons	6	15	11	8	24	25	13	15
Don't know/Refused	9	5	9	1	3	2	3	3
Worse	18	11	19	15	13	16	24	5
More connected	10	6	5	10	4	8	10	3
Other reasons	4	4	7	6	8	7	14	2
Don't know/Refused	4	1	7	*	1	1	1	*
Has not changed (VOL.)	10	5	1	5	12	3	13	*
Don't know/Refused	<u>7</u>	<u>4</u>	<u>7</u>	1	<u>2</u>	<u>2</u>	<u>2</u>	*
	100	99	100	100	99	100	100	100

	Egypt		Leb-	Paki-		Uzbek-
	(Cairo)	<u>Jordan</u>	anon	stan	Turkey	istan
Better	66	29	79	41	52	67
More connected	50	17	65	19	31	54
Other reasons	14	11	11	11	14	12
Don't know/Refused	2	1	3	11	7	2
Worse	21	46	16	29	35	30
More connected	9	30	9	9	9	16
Other reasons	11	15	6	12	23	12
Don't know/Refused	1	1	1	9	4	3
Has not changed (VOL.)	7	24	5	13	6	3
Don't know/Refused	<u>6</u>	<u>1</u>	<u>1</u>	<u>17</u>	<u>6</u>	<u>1</u>
	100	100	101	100	99	101

Note: Data based on national samples except: Angola, Bolivia, Brazil, China, Egypt, Guatemala, Honduras, India, Indonesia, Ivory Coast, Mali, Pakistan, Senegal, Venezuela and Vietnam (predominantly urban). See Methodological Appendix for details.



Q.31e Has each of the following gotten better or worse over the last five years in our country? [SHOW CARD]

Q.32d Do you think this change is largely because of the way the world has become more connected or mostly for other reasons? the availability of food in stores

	NORTH	I AMERICA	LATIN	AMERI	CA					
	United		Argen-			Guate-	Hon-			Vene-
	<u>States</u>	<u>Canada</u>	<u>tina</u>	<u>Bolivia</u>	<u>Brazil</u>	<u>mala</u>	duras	Mexico	Peru	<u>zuela</u>
Better	82	82	22	49	76	55	59	63	45	51
More connected	39	57	8	24	37	29	43	44	25	29
Other reasons	41	23	11	23	35	23	15	18	18	21
Don't know/Refused	3	1	2	2	4	3	1	2	2	1
Worse	6	8	60	34	17	38	30	23	32	30
More connected	2	3	10	11	4	17	10	7	8	12
Other reasons	4	5	41	19	11	19	19	15	17	18
Don't know/Refused	*	*	9	4	2	1	1	2	8	*
Has not changed (VOL.)	10	9	11	10	6	5	9	12	18	18
Don't know/Refused	<u>2</u>	<u>1</u>	<u>7</u>	8	<u>1</u>	2	2	<u>2</u>	<u>5</u>	<u>2</u>
	100	100	100	101	100	100	100	100	100	101

	WEST I			EAST I								
	Great			Germany	y		Bul-	Czech			Slovak	
	Britain	France	<u>Italy</u>	Total	FRG	GDR	garia	Repub.	Poland	Russia	Repub.	<u>Ukraine</u>
Better	94	87	74	82	82	83	79	91	82	77	89	96
More connected	75	55	55	57	59	51	49	73	47	56	62	80
Other reasons	17	29	16	23	21	30	20	17	29	14	26	15
Don't know/Refused	2	2	3	2	2	2	10	1	7	7	1	*
Worse	2	7	11	8	7	9	2	2	9	18	6	3
More connected	*	3	3	3	2	5	*	1	3	11	2	1
Other reasons	2	4	7	5	5	5	1	2	6	5	3	2
Don't know/Refused	*	*	1	*	*	*	1	*	*	3	1	*
Has not changed (VOL.)	4	6	14	10	10	8	15	6	6	5	4	1
Don't know/Refused	*	1	<u>2</u>	1	1	*	<u>3</u>	*	<u>3</u>	<u>1</u>	<u>1</u>	*
	100	101	101	101	100	100	99	99	100	101	100	100

	AFRICA	١								
	Angola		Ivory					South	Tan-	
	(Luanda)	Ghana	Coast	Kenya	Mali	Nigeria	Senegal	Africa	zania	<u>Uganda</u>
Better	57	54	70	28	28	45	80	64	68	47
More connected	35	31	44	16	19	28	54	41	35	17
Other reasons	19	19	26	11	8	15	25	22	23	27
Don't know/Refused	3	4	*	1	1	1	*	2	10	3
Worse	27	11	24	61	69	46	14	30	23	35
More connected	14	2	5	16	23	11	4	14	10	9
Other reasons	11	8	19	43	44	32	10	14	9	24
Don't know/Refused	2	2	*	3	2	3	1	1	4	3
Has not changed (VOL.)	11	27	6	10	1	7	6	5	5	11
Don't know/Refused	<u>6</u>	<u>8</u>	*	<u>1</u>	<u>2</u>	<u>2</u>	<u>1</u>	<u>1</u>	<u>5</u>	<u>6</u>
	101	100	100	100	100	100	101	100	101	99

continued on next page....



Q31e/32d continued

	ASIA							
	Bangla-			Indo-		Phili-	South	Viet-
	<u>desh</u>	China	<u>India</u>	nesia	<u>Japan</u>	ppines	Korea	nam
Better	54	89	55	81	91	78	89	91
More connected	39	55	40	65	75	44	54	56
Other reasons	10	29	11	16	15	31	32	33
Don't know/Refused	6	5	4	*	1	3	4	2
Worse	13	4	24	11	3	16	6	8
More connected	8	2	8	6	2	7	1	2
Other reasons	5	2	11	5	1	9	5	5
Don't know/Refused	*	*	5	*	*	*	*	*
Has not changed (VOL.)	17	5	2	6	6	5	4	1
Don't know/Refused	<u>15</u>	<u>2</u>	<u>20</u>	1	<u>1</u>	1	<u>1</u>	<u>1</u>
	99	100	101	99	101	100	100	101

MIDDLE EAST A	ND CONFLIC	CT AREA
---------------	------------	---------

	Egypt		Leb-	Paki-		Uzbek-
	(Cairo)	<u>Jordan</u>	anon	stan	Turkey	istan
Better	57	52	76	37	64	71
More connected	35	24	53	16	37	52
Other reasons	19	27	21	12	19	18
Don't know/Refused	2	1	2	9	8	2
Worse	24	30	17	28	26	25
More connected	14	9	10	8	6	16
Other reasons	9	19	7	12	17	8
Don't know/Refused	1	1	1	8	3	1
Has not changed (VOL.)	13	18	6	15	6	3
Don't know/Refused	<u>7</u>	<u>1</u>	<u>1</u>	<u>20</u>	<u>5</u>	*
	101	101	100	100	101	99

Note: Data based on national samples except: Angola, Bolivia, Brazil, China, Egypt, Guatemala, Honduras, India, Indonesia, Ivory Coast, Mali, Pakistan, Senegal, Venezuela and Vietnam (predominantly urban). See Methodological Appendix for details.



Q.31f Has each of the following gotten better or worse over the last five years in our country? [SHOW CARD]
 Q.32e Do you think this change is largely because of the way the world has become more connected or mostly for other reasons?

the gap between the rich and the poor

	NORTH	AMERICA	LATIN	AMERI	CA					
	United		Argen-			Guate-	Hon-			Vene-
	<u>States</u>	<u>Canada</u>	<u>tina</u>	<u>Bolivia</u>	Brazil	<u>mala</u>	duras	Mexico	Peru	<u>zuela</u>
Better	15	10	2	12	8	9	15	15	4	13
More connected	4	3	*	4	3	3	8	6	1	8
Other reasons	10	6	1	7	4	5	5	8	2	5
Don't know/Refused	1	1	*	1	*	*	2	1	1	*
Worse	67	77	94	81	83	79	66	63	81	74
More connected	14	22	19	32	17	25	19	14	18	29
Other reasons	51	52	66	42	60	49	43	46	51	44
Don't know/Refused	2	3	10	7	6	5	5	4	12	1
Has not changed (VOL.)	13	9	3	6	7	8	15	20	13	12
Don't know/Refused	<u>6</u>	<u>5</u>	<u>2</u>	<u>2</u>	<u>2</u>	<u>4</u>	<u>4</u>	<u>3</u>	<u>2</u>	<u>1</u>
	101	101	101	101	100	100	100	101	100	100

	WEST I	EUROPE					EAST I	EUROPE	C			
	Great			Germany	y		Bul-	Czech			Slovak	
	Britain	France	<u>Italy</u>	Total	FRG	GDR	garia	Repub.	Poland	Russia	Repub.	<u>Ukraine</u>
Better	17	12	12	6	7	4	5	8	8	3	5	51
More connected	6	6	5	3	3	2	1	2	5	2	1	20
Other reasons	10	6	6	3	3	2	4	5	3	1	3	30
Don't know/Refused	1	*	1	*	*	*	*	*	1	1	*	2
Worse	68	82	64	90	89	84	86	84	85	92	91	44
More connected	18	25	14	24	24	21	17	29	28	24	22	16
Other reasons	48	55	42	62	61	69	49	51	47	54	65	25
Don't know/Refused	2	2	7	4	4	4	20	3	11	15	4	3
Has not changed (VOL.)	10	4	23	3	3	2	5	5	4	3	2	5
Don't know/Refused	<u>6</u>	<u>2</u>	<u>2</u>	<u>1</u>	<u>2</u>	*	<u>4</u>	<u>4</u>	<u>2</u>	<u>2</u>	<u>2</u>	1
	101	100	101	100	101	90	100	101	99	100	100	101

	AFRICA	1								
	Angola		Ivory					South	Tan-	
	(Luanda)	Ghana	Coast	Kenya	Mali	Nigeria	Senegal	Africa	zania	<u>Uganda</u>
Better	6	9	12	12	12	15	18	18	23	14
More connected	2	4	5	4	6	8	5	8	10	5
Other reasons	3	5	7	8	4	7	13	9	10	8
Don't know/Refused	1	*	*	1	2	1	*	1	4	1
Worse	81	61	80	85	83	77	76	73	63	77
More connected	25	24	20	17	32	20	21	22	27	23
Other reasons	46	32	61	66	48	53	53	48	25	47
Don't know/Refused	10	5	*	2	4	4	2	4	11	7
Has not changed (VOL.)	7	26	7	3	2	7	6	5	5	7
Don't know/Refused	<u>6</u>	<u>4</u>	*	*	<u>3</u>	<u>1</u>	1	<u>4</u>	9	<u>3</u>
	100	100	99	100	100	100	101	100	100	101

continued on next page....



Q31f/32e continued

	ASIA							
	Bangla-			Indo-		Phili-	South	Viet-
	desh	China	<u>India</u>	nesia	<u>Japan</u>	ppines	Korea	nam
Better	9	N/A	15	16	17	18	6	36
More connected	3		8	8	7	6	2	19
Other reasons	4		5	8	5	11	3	16
Don't know/Refused	2		3	*	1	1	1	2
Worse	51		71	74	56	73	83	51
More connected	23		22	44	12	23	21	12
Other reasons	21		36	2	25	48	55	38
Don't know/Refused	89		14	*	19	2	7	1
Has not changed (VOL.)	18		4	9	24	5	10	9
Don't know/Refused	<u>22</u>		10	1	<u>3</u>	<u>4</u>	<u>1</u>	<u>4</u>
	100		100	100	100	100	100	100

	MIDDL	E EAST	AND C	ONFLIC	CT AREA	١
	Egypt		Leb-	Paki-		Uzbek-
	(Cairo)	Jordan	anon	stan	Turkey	istan
Better	22	15	9	13	8	8
More connected	14	8	3	6	2	3
Other reasons	7	5	6	4	5	4
Don't know/Refused	1	1	*	3	1	1
Worse	55	65	84	53	86	88
More connected	33	33	28	17	18	27
Other reasons	19	31	50	20	56	52
Don't know/Refused	3	1	5	16	13	9
Has not changed (VOL.)	12	19	6	17	4	3
Don't know/Refused	<u>11</u>	<u>1</u>	<u>2</u>	<u>17</u>	<u>2</u>	<u>1</u>
	100	100	101	100	100	100

Note: Data based on national samples except: Angola, Bolivia, Brazil, China, Egypt, Guatemala, Honduras, India, Indonesia, Ivory Coast, Mali, Pakistan, Senegal, Venezuela and Vietnam (predominantly urban). See Methodological Appendix for details.



Q.31 Has each of the following gotten better or worse over the last five years in our country? [SHOW CARD] g. the affordability of health care

	NORTH	AMERI	CA		LATIN	AMERI	CA					
	United			•	Argen-			Guate-	Hon-			Vene-
	States	Canada			<u>tina</u>	Bolivia	Brazil	<u>mala</u>	duras	Mexico	Peru	<u>zuela</u>
Better	18	17			4	38	13	27	34	29	15	27
Worse	75	71			90	50	81	68	53	60	72	57
Has not changed (VOL.)	4	8			3	8	4	3	11	9	10	15
Don't know/Refused	<u>2</u>	<u>4</u>			<u>3</u>	<u>4</u>	<u>2</u>	<u>2</u>	<u>2</u>	<u>2</u>	<u>3</u>	<u>1</u>
	99	100			100	100	100	100	100	100	100	100
	WEST I	EUROPE					EAST E	UROPE	2			
	Great			German	y		Bul-	Czech			Slovak	
	Britain	France	<u>Italy</u>	Total	FRG	GDR	garia	Repub.	Poland	Russia	Repub.	<u>Ukraine</u>
Better	31	73	29	8	8	6	9	54	26	25	13	16
Worse	56	19	52	90	90	93	78	34	57	69	79	80
Has not changed (VOL.)	7	7	17	1	1	*	8	11	14	5	6	3
Don't know/Refused	6	1	<u>2</u>	<u>1</u>	<u>1</u>	<u>1</u>	<u>5</u>	<u>1</u>	<u>3</u>	<u>2</u>	1	1
	100	100	100	100	100	100	100	100	100	101	99	100
	AFRICA	\										
	Angola		Ivory					South	Tan-			
	(Luanda)	Ghana	Coast	Kenya	Mali	Nigeria	Senegal	Africa	zania	Uganda		
Better	19	20	22	7	16	42	27	45	16	39		
Worse	53	47	72	91	83	51	69	51	75	53		
Has not changed (VOL.)	18	31	6	2	0	6	3	2	4	8		
Don't know/Refused	<u>10</u>	<u>2</u>	0	0	<u>1</u>	1	<u>1</u>	<u>2</u>	<u>5</u>	0		
	100	100	100	100	100	100	100	100	100	100		
	ASIA											
	Bangla-			Indo-		Phili-	South	Viet-				
	desh	China	India	nesia	Japan	ppines	Korea	nam				
Better	23	26	43	22	12	64	10	76				
Worse	44	62	39	64	75	29	80	19				
Has not changed (VOL.)	22	7	2	12	11	6	8	3				
Don't know/Refused	11	<u>5</u>	15	<u>2</u>	<u>2</u>	1	2	2				
	100	100	99	100	100	100	100	100				
	MIDDL	E EAST	AND C	ONFLIC	T ARE	4						
	Egypt		Leb-	Paki-		Uzbek-						
	(Cairo)	<u>Jordan</u>	anon	stan	Turkey	istan						
Better	50	29	7	26	29	32						
Worse	32	51	87	33	61	64						
Has not changed (VOL.)	8	19	5	16	6	3						
Don't know/Refused	9	1	1	<u>25</u>	4	1						
	99	100	100	100	100	100						



Q.31 Has each of the following gotten better or worse over the last five years in our country? [SHOW CARD]

the ability of people to provide for themselves in their old age

	NORTH	AMERI	CA		LATIN	AMERI	CA					
	United				Argen-			Guate-	Hon-			Vene-
	States	Canada			<u>tina</u>	Bolivia	Brazil	<u>mala</u>	duras	Mexico	Peru	<u>zuela</u>
Better	22	28			4	25	12	12	24	23	9	27
Worse	69	63			91	57	84	83	60	65	77	60
Has not changed (VOL.)	5	5			2	11	3	3	11	10	10	12
Don't know/Refused	<u>4</u>	<u>5</u>			<u>3</u>	<u>7</u>	<u>1</u>	<u>2</u>	<u>5</u>	<u>2</u>	<u>4</u>	<u>1</u>
	100	101			100	100	100	100	100	100	100	100
	WEST I	EUROPE					EAST E	UROPE	2			
	Great			Germany	V		Bul-	Czech			Slovak	
	Britain	France	Italy	Total	FRG	GDR	garia		Poland	Russia	Repub.	Ukraine
Better	25	57	23	36	39	26	1	38	5	23	19	11
Worse	70	37	62	58	55	68	94	49	84	66	76	87
Has not changed (VOL.)	3	4	14	3	3	3	3	7	7	7	3	2
Don't know/Refused	3	2	<u>2</u>	<u>3</u>	3	3	1	<u>6</u>	3	4	<u>2</u>	0
	101	100	101	100	100	100	99	100	99	100	100	100
	AFRICA											
		1	Ivory					South	Tan-			
	Angola (Luanda)	Ghana	Coast	Kenya	Mali	Nigeria	Senegal		zania	Uganda		
Better	5	12	14	3	22	21	11	39	9	11		
Worse	63	52	77	93	74	70	78	54	72	69		
Has not changed (VOL.)	15	33	9	4	1	70	9	4	10	17		
Don't know/Refused	17	<u>4</u>	<u>0</u>	<u>0</u>	<u>3</u>	<u>2</u>	<u>2</u>	<u>2</u>	<u>9</u>	<u>2</u>		
Don't know/Keluseu	$\frac{17}{100}$	101	100	100	100	100	100	<u>2</u> 99	100	<u>2</u> 99		
	4.67.4											
	ASIA			T 1		D1 :1:	G .1	¥ 7° .				
	Bangla-	C1 :	r 1:	Indo-		Phili-	South	Viet-				
D #	<u>desh</u>	<u>China</u>	<u>India</u>	<u>nesia</u>	<u>Japan</u>	ppines	Korea	nam				
Better	10	45	34	15	48	55	39	80				
Worse	35	35	48	71	39	39	39	13				
Has not changed (VOL.)	26	12	3	11	11	3	18	3				
Don't know/Refused	<u>29</u> 100	<u>8</u> 100	<u>16</u> 101	<u>2</u> 99	<u>2</u> 100	$\frac{3}{100}$	$\frac{4}{100}$	<u>4</u> 100				
	100	100	101	,,,	100	100	100	100				
		E EAST		ONFLIC	T AREA		i					
	Egypt		Leb-	Paki-		Uzbek-						
	(Cairo)	<u>Jordan</u>	anon	stan	<u>Turkey</u>	istan						
Better	42	18	11	9	17	49						
Worse	39	51	76	35	71	43						
Has not changed (VOL.)	10	30	11	22	8	5						
Don't know/Refused	<u>9</u>	<u>1</u>	<u>2</u>	<u>34</u>	<u>4</u>	<u>3</u>						
	100	100	100	100	100	100						



Q.33 There has been a lot of talk about globalization these days. Do you think that globalization is a very good thing, somewhat good, somewhat bad or a very bad thing? [SHOW CARD]

	NORTH	I AMERI	·CA		I.ATIN	AMERI	·CA					
	United			•	Argen-	. 1171EKI		Guate-	Hon-			Vene-
	States	Canada			tina	Bolivia	Brazil	mala	duras	Mexico	Peru	zuela
Very good	10	11			6	8	9	9	14	8	7	32
Somewhat good	52	58			29	41	57	55	51	37	45	45
Somewhat bad	14	16			26	21	13	15	10	13	15	10
	9	7			13	10	4	5	3	5	5	7
Very bad												
Don't know/Refused	15 100	9			<u>26</u>	<u>20</u>	<u>17</u>	<u>16</u>	<u>22</u>	<u>37</u>	<u>28</u>	<u>6</u>
	100	101			100	100	100	100	100	100	100	100
		EUROPE						EUROPE	E			
	Great			German			Bul-	Czech			Slovak	
	<u>Britain</u>	<u>France</u>	<u>Italy</u>	<u>Total</u>	FRG	<u>GDR</u>	garia		<u>Poland</u>	Russia	Repub.	<u>Ukraine</u>
Very good	9	4	6	6	5	5	5	4	3	3	5	5
Somewhat good	59	56	45	61	61	61	28	65	35	28	60	38
Somewhat bad	15	26	23	22	23	21	10	23	26	10	23	17
Very bad	6	10	7	4	4	4	4	3	4	4	6	5
Don't know/Refused	<u>11</u>	<u>4</u>	<u>19</u>	<u>7</u>	<u>7</u>	<u>9</u>	<u>53</u>	<u>5</u>	<u>31</u>	<u>55</u>	<u>7</u>	<u>35</u>
	100	100	100	100	100	100	100	100	99	100	101	100
	AFRICA											
		1	Ivory					South	Tan-		•	
	Angola (Luanda)	Ghana	Coast	Kenya	Mali	Nigeria	Senegal		zania	Uganda		
Very good	21	34	31	46	10	58	29	41	21	44		
Somewhat good	40	39	44	36	32	32	40	29	26	29		
Somewhat bad	15	4	7	6	9	2	12	4	5	7		
Very bad	3	1	4	1	2	3	5	5	2	5		
Don't know/Refused	22	22	14	1 11	47	5 5	14	2 <u>1</u>	47	15		
Don't know/Keruseu	101	100	100	100	100	100	100	$\frac{21}{100}$	101	100		
	101	100	100	100	100	100	100	100	101	100		
	ASIA								•			
	Bangla-			Indo-		Phili-	South	Viet-				
	desh	<u>China</u>	<u>India</u>	nesia	<u>Japan</u>	ppines	Korea	nam				
Very good	29	22	26	19	12	15	11	40				
Somewhat good	34	54	19	60	41	48	73	39				
Somewhat bad	5	4	2	12	4	13	12	2				
Very bad	3	1	4	1	1	4	*	*				
Don't know/Refused	<u>29</u>	19	<u>49</u>	<u>7</u>	<u>42</u>	<u>20</u>	<u>4</u>	<u>18</u>				
	100	100	100	99	100	100	100	99				
	MIDDI		AND G	ONEL 10	T ADE							
		E EAST			TAREA							
	Egypt	T 1	Leb-	Paki-		Uzbek-		Mata. D	-4- l ¹			1
	(Cairo)		anon	<u>stan</u>	Turkey							les except:
Very good	8	8	13	15	21	9				Brazil, C		
Somewhat good	29	19	31	18	24	16				luras, Inc		
Somewhat bad	14	41	16	4	7	3		-		i, Pakista	_	
Very bad	7	23	13	5	16	1				ietnam (j		
Don't know/Refused	<u>42</u>	<u>9</u>	<u>26</u>	<u>57</u>	<u>32</u>	<u>70</u>			See Met	hodologi	cal Appe	ndix for
	100	100	00	00	100	00		dotoila				



100

99

99

99

details.

Q.34 Turning to another subject, what's more important in (survey country) society – that everyone be free to pursue their life's goals without interference from the (state or government) OR that the (state or government) play an active role in society so as to guarantee that nobody is in need?

	NORTH	AMERI	CA		LATIN	AMERI	CA					
	United			_	Argen-			Guate-	Hon-			Vene-
	States	Canada			<u>tina</u>	<u>Bolivia</u>	<u>Brazil</u>	<u>mala</u>	<u>duras</u>	Mexico	<u>Peru</u>	<u>zuela</u>
Free to pursue goals without interference from state	58	43			25	31	28	61	68	46	35	68
State guarantee nobody is in need	34	52			68	65	70	37	30	50	58	31
Don't know/Refused	<u>8</u> 100	<u>5</u> 100			<u>7</u> 100	<u>3</u> 99	<u>2</u> 100	<u>2</u> 100	<u>1</u> 99	<u>4</u> 100	<u>7</u> 100	<u>1</u> 100
					100					100	100	100
		EUROPE					EAST E		2			
	Great			Germany			Bul-	Czech			Slovak	
77	<u>Britain</u>	France	<u>Italy</u>	Total	FRG	<u>GDR</u>	garia	Repub.	Poland	Russia	Repub.	<u>Ukraine</u>
Free to pursue goals without interference from state	33	36	24	39	44	22	29	40	31	22	27	24
State guarantee nobody is in need	62	62	71	57	52	77	67	58	64	74	70	76
Don't know/Refused	<u>5</u> 100	<u>2</u> 100	<u>5</u> 100	<u>3</u> 99	<u>4</u> 100	1 100	<u>5</u> 101	<u>3</u> 101	<u>4</u> 99	$\frac{4}{100}$	<u>2</u> 99	<u>0</u> 100
	100	100	100	99	100	100	101	101	99	100	99	100
	AFRICA	1										
	Angola		Ivory					South	Tan-			
77	(Luanda)	<u>Ghana</u>	Coast	<u>Kenya</u>	Mali	Nigeria	Senegal	<u>Africa</u>	<u>zania</u>	<u>Uganda</u>		
Free to pursue goals without interference from state	51	63	51	55	42	61	41	44	47	50		
State guarantee nobody is in need	44	26	49	45	57	36	59	53	48	49		
Don't know/Refused	<u>6</u>	11	0	0	1	3	0	3	<u>5</u>	1		
	101	100	100	100	100	100	100	100	100	100		
	ASIA											
	Bangla-			Indo-		Phili-	South	Viet-				
	<u>desh</u>	China	<u>India</u>	nesia	<u>Japan</u>	ppines	Korea	<u>nam</u>				
Free to pursue goals without interference from state	32	N/A	53	38	45	35	27	N/A				
State guarantee nobody is in need	63		25	61	50	62	71					
Don't know/Refused	<u>5</u>		<u>22</u>	1	<u>4</u>	<u>3</u>	<u>2</u>					
	100		100	100	99	100	100					
	MIDDL	E EAST	AND C	ONFLIC'	T ARE	A						
	F		T .1.	D.L.		TT 11	•	Mata. D.			1	1

Free to pursue goals without interference from state
State guarantee nobody is in need
Don't know/Refused

Egypt Leb-Paki-Uzbek-(Cairo) **Jordan** anon stan **Turkey** istan N/A 35 52 61 52 49 63 47 24 39 49 2 15 1 1 100 100 100 100 99

Note: Data based on national samples except: Angola, Bolivia, Brazil, China, Egypt, Guatemala, Honduras, India, Indonesia, Ivory Coast, Mali, Pakistan, Senegal, Venezuela and Vietnam (predominantly urban). See Methodological Appendix for details.



Q.35 Here is a list of groups, organizations and institutions. For each, please tell me what kind of influence the group is having on the way things are going in (survey country). Is the influence of (read name of organization) very good, somewhat good, somewhat bad or very bad in (survey country) [SHOW CARD]

e. the trade unions

	NORTH	AMERI	CA		I ATIN	AMERI	CA					
	United	AWILKI	CA	-	Argen-	AMERI	CA	Guate-	Hon-			Vene-
	States	Canada			tina	Bolivia	Brazil	mala	duras	Mexico	Peru	zuela
Very good	10	10			2	11	4	14	13	9	12	11
Somewhat good	53	44			10	54	39	38	44	36	50	32
Somewhat bad	19	28			33	24	34	27	26	26	19	34
Very bad	4	10			42	2	8	12	12	14	6	21
Don't know/Refused	14	<u>8</u>			13	9	14	9	5	15	12	3
Don't know/refused	$\frac{14}{100}$	100			100	100	99	100	100	100	99	101
	WEST	TIDADE					EASTE	TID () DI	7			
	Great	EUROPE		German	- **		Bul-	Czech	L .		Slovak	
	Britain	Eropos	Italy:	Total	<u>FRG</u>	GDR	garia	Repub.	Poland	Russia	Repub.	Ukraine
Vorus good		France	<u>Italy</u>			12						
Very good	11 56	8 51	7 31	13 52	14 52	54	4 34	7 55	3 37	4 33	4 47	6 32
Somewhat good Somewhat bad	56	32	40		30			24	37 27			
	19 6	6	40 15	29 4	30	23 5	19 9	24 5	13	18 10	35 9	22 23
Very bad												
Don't know/Refused	$\frac{8}{100}$	<u>3</u> 100	<u>7</u> 100	<u>2</u> 100	$\frac{1}{100}$	<u>6</u> 100	34 100	<u>9</u> 100	20 100	35 100	<u>4</u> 99	<u>17</u> 100
	100	100	100	100	100	100	100	100	100	100	99	100
	AFRICA	1										
	Angola		Ivory					South	Tan-			
	(Luanda)	Ghana	Coast	Kenya	Mali		Senegal		zania	<u>Uganda</u>		
Very good	13	25	14	36	14	32	29	27	22	28		
Somewhat good	35	51	54	39	53	50	48	32	32	39		
Somewhat bad	27	7	23	13	18	10	13	13	11	6		
Very bad	8	1	9	4	3	4	5	18	4	3		
Don't know/Refused	18	<u>15</u>	0	9	12	<u>4</u>	<u>5</u>	10	31	24		
	101	99	100	101	100	100	100	100	100	100		
	ASIA											
	Bangla-			Indo-		Phili-	South	Viet-	•			
	desh	China	<u>India</u>	nesia	Japan	ppines	Korea	nam				
Very good	15	7	29	11	4	18	9	59				
Somewhat good	29	42	29	53	52	57	57	33				
Somewhat bad	17	19	7	27	26	17	24	1				
Very bad	10	7	8	3	3	2	4	0				
Don't know/Refused	<u>29</u>	<u> 26</u>	27	6	15	6	6	<u>6</u>				
	100	101	100	100	100	100	100	99				
	MIDDL	E EAST .	AND C	ONFLIC	T ARE							
	Egypt		Leb-	Paki-		Uzbek-						
	(Cairo)	Jordan	anon	stan	Turkey			Note: D	ata based	l on natio	nal samp	les except:
Very good	N/A	12	6	14	13	14				Brazil, C	_	_

	Egypt		Leb-	Paki-		Uzbek-
	(Cairo)	<u>Jordan</u>	anon	stan	Turkey	<u>istan</u>
Very good	N/A	12	6	14	13	14
Somewhat good		26	40	27	28	38
Somewhat bad		34	25	11	19	19
Very bad		23	10	6	24	8
Don't know/Refused		<u>5</u>	<u>17</u>	<u>41</u>	<u>17</u>	<u>22</u>
		100	98	99	101	101

Note: Data based on national samples except: Angola, Bolivia, Brazil, China, Egypt, Guatemala, Honduras, India, Indonesia, Ivory Coast, Mali, Pakistan, Senegal, Venezuela and Vietnam (predominantly urban). See Methodological Appendix for details.



Here is a list of groups, organizations and institutions. For each, please tell me what kind of influence the group is having on the Q.35 way things are going in (survey country). Is the influence of (read name of organization) very good, somewhat good, somewhat bad or very bad in (survey country) [SHOW CARD]

immigrants g.

		I AMERI	CA	_		AMERI	CA					
	United				Argen-			Guate-	Hon-		_	Vene-
	<u>States</u>	Canada			<u>tina</u>	<u>Bolivia</u>		<u>mala</u>	<u>duras</u>	Mexico		<u>zuela</u>
Very good	8	19			3	7	2	7	11	7	3	8
Somewhat good	41	58			30	34	45	28	40	35	38	30
Somewhat bad	31	14			24	43	28	40	31	31	29	40
Very bad	12	4			17	9	4	18	11	12	8	18
Don't know/Refused	<u>8</u>	<u>6</u>			<u>26</u>	<u>7</u>	21	<u>7</u>	<u>7</u>	<u>15</u>	<u>22</u>	<u>4</u>
	100	101			100	100	100	100	100	100	100	100
	WEST I	EUROPE						EUROPE	E			
	Great			German	,		Bul-	Czech			Slovak	
	<u>Britain</u>	<u>France</u>	<u>Italy</u>	<u>Total</u>	FRG	<u>GDR</u>	garia	Repub.	Poland	Russia	Repub.	<u>Ukraine</u>
Very good	4	4	3	2	2	3	2	1	2	1	1	3
Somewhat good	33	42	22	33	36	23	40	16	22	12	24	27
Somewhat bad	33	38	43	51	50	56	20	60	39	42	62	32
Very bad	17	12	24	9	8	10	4	19	6	17	7	15
Don't know/Refused	14	<u>4</u>	8	<u>4</u>	<u>4</u>	<u>8</u>	<u>35</u>	<u>5</u>	31	<u>28</u>	<u>5</u>	<u>23</u>
	101	100	100	99	100	100	101	101	100	100	99	100
	AFRICA	١										
	Angola		Ivory					South	Tan-		•	
	(Luanda)	Ghana	Coast	Kenya	Mali	Nigeria	Senegal		zania	Uganda		
Very good	5	10	6	18	9	17	8	8	8	14		
Somewhat good	29	37	39	18	46	42	47	20	22	35		
Somewhat bad	42	28	32	31	29	25	31	23	18	24		
Very bad	9	13	22	23	10	11	10	44	23	17		
Don't know/Refused	<u>15</u>	12	1	10	<u>5</u>	<u>5</u>	4	<u>5</u>	<u>29</u>	10		
Don't know/Refused	100	100	100	100	<u>9</u>	100	100	100	100	100		
	ACTA											
	ASIA			T 1		D1 '1'	0 4	X 7° 4	-			
	Bangla-	CIL:	T 1'	Indo-	-	Phili-	South	Viet-				
**	<u>desh</u>	<u>China</u>	<u>India</u>	nesia	<u>Japan</u>	ppines	Korea	nam				
Very good	9	5	10	3	1	9	2	12				
Somewhat good	24	38	23	38	29	54	38	38				
Somewhat bad	24	27	12	41	50	26	35	32				
Very bad	8	7	19	4	5	6	4	7				
Don't know/Refused	<u>35</u>	<u>23</u>	<u>36</u>	<u>14</u>	<u>15</u>	<u>5</u>	<u>22</u>	<u>11</u>				
	100	100	100	100	100	100	101	100				
	MIDDL	E EAST	AND C	ONFLIC	T ARE	A	•					
	Egypt		Leb-	Paki-		Uzbek-						
	(Cairo)	<u>Jordan</u>	anon	<u>stan</u>	Turkey	istan		Note: D	ata basec	l on natio	nal samp	les except:
Very good	N/A	13	17	4	5	3		Angola,	Bolivia,	Brazil, C	hina, Eg	ypt,
Somewhat good		18	34	9	20	19		Guatem	ala, Hon	duras, Inc	lia, Indor	nesia,
Somewhat bad		38	25	12	23	29		Ivory Co	oast, Mal	i, Pakista	n, Seneg	al,
Very bad		25	18	15	31	9		-		ietnam (j	_	
Don't know/Refused		6	<u>5</u>	60	21	40				hodologi		
		100	99	100	100	100		details.		_		



T-44

Q.35 Here is a list of groups, organizations and institutions. For each, please tell me what kind of influence the group is having on the way things are going in (survey country). Is the influence of (read name of organization) very good, somewhat good, somewhat bad or very bad in (survey country) [SHOW CARD]

h. relevant ethnic group (specific to each country)

	NORTH	NORTH AMERICA		LATIN							
				Argen-	Argen-		Guate-	Hon-			Vene-
	United	States	Canada	<u>tina</u>	<u>Bolivia</u>	<u>Brazil</u>	<u>mala</u>	duras	Mexico	<u>Peru</u>	<u>zuela</u>
	African				Indegi-		groups	Indige-	Indige-	People	
	Ameri-	Hisp-	French		nous		such as	nous	nous	of Asian	Colom-
	cans	anics	speakers		groups		Ladinos	groups	groups	origin	bians
Very good	19	14	20	N/A	10	N/A	9	14	18	5	6
Somewhat good	59	53	55		52		55	55	48	37	25
Somewhat bad	9	16	12		25		19	14	12	28	37
Very bad	3	5	2		5		9	4	4	9	27
Don't know/Refused	9	<u>11</u>	<u>11</u>		<u>8</u>		8	13	18	<u>22</u>	<u>3</u>
	99	99	100		100		100	100	100	101	98

	WEST	WEST EUROPE					EAST EUROPE					
	Great Britain	France	Germany Italy Total FRG			<u>GDR</u>	Bul- garia	Czech Repub.	Poland	Russia	Slovak <u>Repub.</u>	<u>Ukraine</u>
	Black & Asian groups	North Africans	Alba- nians	Turks	Turks	Turks	Bulg. Muslim	Slovaks	Ger- mans	Chech- ens	Czechs	Russians
Very good	8	4	2	3	3	4	4	9	2	1	18	16
Somewhat good	55	39	12	44	47	30	38	60	31	4	67	45
Somewhat bad	19	39	32	35	33	43	14	16	28	33	10	20
Very bad	7	12	48	6	5	9	2	2	5	49	1	7
Don't know/Refused	<u>11</u>	<u>6</u>	<u>6</u>	<u>12</u>	<u>11</u>	<u>14</u>	<u>42</u>	<u>13</u>	<u>33</u>	<u>13</u>	<u>4</u>	<u>12</u>
	100	100	100	100	99	100	100	100	99	100	100	100

	AFRICA	1										
	Angola		Ivory				South	Tan-				
	(Luanda)	Ghana	Coast	Kenya	Mali	Senegal	Africa	zania	<u>Uganda</u>		Nigeria	
	Black						Black		Banyan-			
	people	Ewes	Dioulas		Touregs	Diolas	people		kole ╪	Igbo	Yoruba	Hausa
Very good	8	17	12	N/A	5	1	35	N/A	24	19	21	19
Somewhat good	39	37	43		42	3	35		35	49	42	44
Somewhat bad	17	14	29		24	10	14		17	19	23	21
Very bad	6	6	16		21	83	12		15	9	12	12
Don't know/Refused	<u>30</u>	<u> 26</u>	0		<u>8</u>	<u>3</u>	<u>4</u>		<u>9</u>	<u>4</u>	<u>3</u>	<u>4</u>
	100	100	100		100	100	100		100	100	101	100

Note: Data based on national samples except: Angola, Bolivia, Brazil, China, Egypt, Guatemala, Honduras, India, Indonesia, Ivory Coast, Mali, Pakistan, Senegal, Venezuela and Vietnam (predominantly urban). See Methodological Appendix for details.

≠ "The Westerners"

Continued on next page....



Q.35 Continued...

h. relevant ethnic group (specific to each country)

	ASIA							
	Bangla-			Indo-		Phili-	South	Viet-
	<u>desh</u>	desh China India			<u>Japan</u>	ppines	Korea	nam
	Minor-ity				Foreign-	Muslims		
	commu-			Ethnic	ers in	in Min-		
	nities			Chinese	Japan	dano		
Very good	11	N/A	N/A	3	2	4	N/A	N/A
Somewhat good	38			48	47	28		
Somewhat bad	25			37	36	43		
Very bad	5			8	4	19		
Don't know/Refused	<u>21</u>			<u>4</u>	<u>11</u>	<u>6</u>		
	100			100	100	100		

	MIDDLE EAST AND CONFLICT AREA												
	Egypt		Leb-		Uzbek-								
	(Cairo)	<u>Jordan</u>	anon	<u>Turkey</u>	<u>istan</u>	Paki	stan +						
					Rus-		Relig.						
				Kurds	sians	MQM	groups						
Very good	N/A	N/A	N/A	11	17	3	5						
Somewhat good				20	58	6	8						
Somewhat bad				17	6	12	13						
Very bad				35	3	24	23						
Don't know/Refused				<u>17</u>	<u>15</u>	<u>55</u>	<u>51</u>						

100

99

100

100

Note: Data based on national samples except: Angola, Bolivia, Brazil, China, Egypt, Guatemala, Honduras, India, Indonesia, Ivory Coast, Mali, Pakistan, Senegal, Venezuela and Vietnam (predominantly urban). See Methodological Appendix for details.



⁺ Note: Respondents in Pakistan were asked about "Muttahida Quami Movement" and about "religious group such as Lashar-E-Jahngir and Sipahe Muhammed" separately.

Here is a list of groups, organizations and institutions. For each, please tell me what kind of influence the group is having on the Q.35 way things are going in (survey country). Is the influence of (read name of organization) very good, somewhat good, somewhat bad or very bad in (survey country) [SHOW CARD]

large companies from other countries

NORTH AMERICA LATIN AMERICA												
	United			-	Argen-	THITTE		Guate-	Hon-			Vene-
	States	Canada			tina	Bolivia	Brazil	mala	duras	Mexico	Peru	zuela
Very good	5	8			4	9	8	16	14	16	12	30
Somewhat good	45	47			21	52	55	52	53	48	45	45
Somewhat bad	30	28			31	22	23	17	16	18	18	15
Very bad	9	10			29	8	3	6	4	8	12	7
Don't know/Refused	11	<u>7</u>			15	10	10	<u>9</u>	13	10	13	<u>2</u>
Don't know/kerused	100	100			100	101	99	100	100	100	100	<u>2</u> 99
	100	100			100	101	99	100	100	100	100	77
	WEST I	EUROPE			_			EUROPI	C			
	Great			German			Bul-	Czech			Slovak	
	Britain	France	<u>Italy</u>	Total	FRG	<u>GDR</u>	garia	Repub.	Poland	Russia	Repub.	<u>Ukraine</u>
Very good	9	3	3	8	7	11	11	5	5	3	11	9
Somewhat good	52	47	48	49	47	58	44	55	39	39	60	46
Somewhat bad	25	35	28	35	37	24	18	28	34	24	23	23
Very bad	9	10	11	4	4	2	3	5	8	11	2	10
Don't know/Refused	<u>5</u>	<u>5</u>	10	4	4	<u>5</u>	24	<u>7</u>	14	23	4	<u>12</u>
	100	100	100	100	99	100	100	100	100	100	100	100
	AFRICA											
		1	Ivory					South	Tan-		Ī	
	Angola (Luanda)	Ghana	Coast	Kenya	Mali	Nigeria	Senegal		zania	Uganda		
Very good	19	39	27	36	21	29	26	39	16	42		
Somewhat good	50	46	58	42	44	46	57	39	37	41		
Somewhat bad	15	7	11	11	5	15	7	8	13	5		
Very bad	3	1	3	7	3	6	4	8	8	3		
Don't know/Refused	<u>13</u>	8	1	<u>5</u>	<u>27</u>	4	6	<u>6</u>	26	<u>9</u>		
Don't line wittersoon	100	101	100	101	100	100	100	100	100	100		
	ASIA											
	Bangla-			Indo-		Phili-	South	Viet-	•			
	desh	China	<u>India</u>	nesia	<u>Japan</u>	ppines	Korea	nam				
Very good	20	17	22	11	7	18	5	50				
Somewhat good	28	59	24	60	56	56	51	43				
Somewhat bad	16	8	9	22	23	17	29	3				
Very bad	6	1	16	1	3	6	5	0				
Don't know/Refused	30	<u>15</u>	28	<u>6</u>	11	<u>2</u>	10	<u>4</u>				
	100	100	99	100	100	99	100	100				
	MIDDI	E EAST	AND C	ONEL LO	T ADE							
	Egypt	E EASI	Leb-	Paki-	, I ARCA	Uzbek-						
	C5 1	Jordan			Turkov			Note: D	ata bacad	l on natio	nal camp	les except:
Very good	(Cairo)		anon 10	stan 11	Turkey 16					Brazil, C		
Very good	N/A	15	19	11	16	22 54		_		duras, Inc		-
Somewhat good		27	38	18	25							
Somewhat bad		26	23	9	16	6		-		i, Pakista	_	
Very bad		30	12	9	24	2				ietnam (j		-
Don't know/Refused		2	9	<u>53</u>	<u>19</u>	<u>17</u>			See Met	hodologi	cal Appe	naix for
		100	101	100	100	101		details.				



Q.35 Here is a list of groups, organizations and institutions. For each, please tell me what kind of influence the group is having on the way things are going in (survey country). Is the influence of (read name of organization) very good, somewhat good, somewhat bad or very bad in (survey country) [SHOW CARD]

j. the European Union

	NORTH	I AMERICA
	United	
	States	Canada
Very good	7	9
Somewhat good	38	49
Somewhat bad	14	9
Very bad	6	5
Don't know/Refused	<u>35</u>	<u>28</u>
	100	100

	WEST I	EUROPE					EAST EUROPE					
	Great			Germany	ny		Bul-	Czech			Slovak	
	Britain	France	<u>Italy</u>	Total	FRG	<u>GDR</u>	garia	Repub.	Poland	Russia	Repub.	<u>Ukraine</u>
Very good	10	16	20	14	14	11	15	10	6	3	13	17
Somewhat good	43	63	52	58	60	53	48	52	42	41	65	46
Somewhat bad	27	15	16	20	20	24	12	28	26	13	14	12
Very bad	13	5	4	4	3	5	2	5	6	7	3	7
Don't know/Refused	<u>8</u>	<u>1</u>	<u>8</u>	<u>4</u>	<u>3</u>	<u>7</u>	24	<u>5</u>	<u>20</u>	<u>36</u>	<u>5</u>	18
	101	100	100	100	100	100	101	100	100	100	100	100

Note: Asked only in North America and Europe



Q.35 Here is a list of groups, organizations and institutions. For each, please tell me what kind of influence the group is having on the way things are going in (survey country). Is the influence of (read name of organization) very good, somewhat good, somewhat bad or very bad in (survey country) [SHOW CARD]

k. the United Nations

	NORTH	NORTH AMERICA		LATIN	AMERI	CA					
	United	United		Argen-			Guate-	Hon-			Vene-
	<u>States</u>	<u>Canada</u>		tina	Bolivia	Brazil	<u>mala</u>	duras	Mexico	Peru	<u>zuela</u>
Very good	18	28		4	16	4	29	19	22	17	29
Somewhat good	54	53		21	46	41	49	55	41	49	47
Somewhat bad	13	10		24	21	30	11	11	11	8	14
Very bad	6	3		26	6	4	4	2	3	4	6
Don't know/Refused	<u>9</u>	<u>6</u>		<u> 26</u>	<u>12</u>	21	<u>7</u>	14	<u>23</u>	<u>22</u>	<u>4</u>
	100	100		101	101	100	100	101	100	100	100

	WEST I	EST EUROPE					EAST EUROPE					
	Great		Germany				Bul-	Bul- Czech			Slovak	
	Britain	France	<u>Italy</u>	Total	FRG	<u>GDR</u>	garia	Repub.	Poland	Russia	Repub.	<u>Ukraine</u>
Very good	20	13	16	17	17	15	13	13	5	5	12	19
Somewhat good	58	62	50	62	62	61	46	67	50	40	70	50
Somewhat bad	11	16	19	16	16	16	10	10	16	15	11	10
Very bad	4	5	5	2	2	1	1	1	2	6	2	6
Don't know/Refused	<u>8</u>	<u>4</u>	<u>11</u>	<u>4</u>	<u>3</u>	<u>7</u>	<u>31</u>	<u>9</u>	<u>27</u>	<u>34</u>	<u>5</u>	<u>14</u>
	101	100	101	101	100	100	101	100	100	100	100	99

	AFRICA									
	Angola		Ivory					South	Tan-	
	(Luanda)	Ghana	Coast	<u>Kenya</u>	Mali	<u>Nigeria</u>	Senegal	Africa	<u>zania</u>	<u>Uganda</u>
Very good	26	39	33	51	24	38	39	36	24	45
Somewhat good	48	44	56	42	48	45	46	34	39	34
Somewhat bad	9	5	8	4	6	6	6	8	10	3
Very bad	6	1	3	1	2	3	4	8	4	1
Don't know/Refused	<u>11</u>	<u>11</u>	<u>0</u>	<u>2</u>	<u>20</u>	<u>8</u>	<u>5</u>	<u>14</u>	<u>23</u>	<u>16</u>
	100	100	100	100	100	100	100	100	100	99

	ASIA								
	Bangla-			Indo-	Phili-	South	Viet-		
	desh	China	<u>India</u>	nesia	<u>Japan</u>	ppines	Korea	nam	
Very good	13	17	29	12	14	36	8	52	
Somewhat good	31	47	21	50	52	53	55	33	
Somewhat bad	14	8	5	18	16	5	18	2	
Very bad	5	2	6	4	1	2	3	1	
Don't know/Refused	<u>37</u>	<u>26</u>	<u>40</u>	<u>15</u>	<u>17</u>	<u>4</u>	<u>16</u>	<u>12</u>	
	100	100	101	99	100	100	100	100	

MIDDLE EAST AND CONFLICT AREA Egypt Leb- Paki- Uzbek(Cairo) Jordan anon stan Turkey istan N/A 19 16 10 15 41

AFDICA

Very good N/A 16 10 15 41 Somewhat good 24 33 43 16 28 Somewhat bad 31 22 10 16 3 Very bad 24 19 11 18 1 Don't know/Refused 2 <u>11</u> 53 22 12 99 100 101 100 100 Note: Data based on national samples except: Angola, Bolivia, Brazil, China, Egypt, Guatemala, Honduras, India, Indonesia, Ivory Coast, Mali, Pakistan, Senegal, Venezuela and Vietnam (predominantly urban). See Methodological Appendix for details.



Q.35 Here is a list of groups, organizations and institutions. For each, please tell me what kind of influence the group is having on the way things are going in (survey country). Is the influence of (read name of organization) very good, somewhat good, somewhat bad or very bad in (survey country) [SHOW CARD]

1. international organizations like the World Bank, IMF and World Trade Organization

	NORTH	I AMERI	CA		LATIN	AMERI	CA					
	United			_	Argen-			Guate-	Hon-			Vene-
	States	Canada			<u>tina</u>	<u>Bolivia</u>	Brazil	<u>mala</u>	duras	Mexico	Peru	zuela
Very good	10	11			3	17	2	27	22	16	16	28
Somewhat good	50	53			13	47	28	46	47	43	39	40
Somewhat bad	18	15			24	19	34	12	13	15	12	19
Very bad	8	7			42	6	14	6	3	5	8	9
Don't know/Refused	<u>14</u>	<u>15</u>			18	<u>11</u>	<u>22</u>	<u>10</u>	<u>16</u>	<u>21</u>	<u>25</u>	<u>4</u>
	100	101			100	100	100	101	101	100	100	100
	WFST I	EUROPE					EAST E	TIRAPE	,			
	Great	ECKOI E	'	German	- NV		Bul-	Czech			Slovak	
	Britain	France	Italy	Total	FRG	GDR	garia	Repub.	Poland	Russia	Repub.	Ukraine
Very good	12	8	12	9	9	8	10	8	4	3	8	18
Somewhat good	55	58	46	57	58	55	38	62	46	39	66	44
Somewhat bad	19	22	18	24	23	27	17	19	18	17	15	14
Very bad	4	6	5	3	3	4	6	2	3	10	3	10
Don't know/Refused	10	7	19	<u>7</u>	7	6	29	9	29	31	<u>8</u>	<u>14</u>
	100	101	100	100	100	100	100	100	100	100	100	100
	AFRICA	A										
	Angola		Ivory					South	Tan-			
	(Luanda)	<u>Ghana</u>	Coast	Kenya		_	Senegal		zania	<u>Uganda</u>		
Very good	26	32	39	40	25	34	37	30	18	32		
Somewhat good	48	40	48	31	44	45	44	38	35	31		
Somewhat bad	7	11	9	13	8	7	9	7	12	6		
Very bad	4	2	4	10	6	4	5	6	4	3		
Don't know/Refused	<u>15</u>	<u>14</u>	<u>0</u>	<u>6</u>	<u>18</u>	<u>11</u>	<u>5</u>	<u>19</u>	<u>32</u>	<u>27</u>		
	100	99	100	100	101	101	100	100	101	99		
	ASIA											
	Bangla-			Indo-		Phili-	South	Viet-				

	ASIA							
	Bangla-			Indo-		Phili-	South	Viet-
	<u>desh</u>	China	<u>India</u>	nesia	<u>Japan</u>	ppines	Korea	nam
Very good	16	20	29	13	9	26	5	52
Somewhat good	26	50	21	35	48	55	53	33
Somewhat bad	9	5	4	22	17	9	21	2
Very bad	8	1	5	8	1	2	5	1
Don't know/Refused	<u>41</u>	<u>25</u>	<u>41</u>	<u>22</u>	<u>25</u>	<u>7</u>	<u>16</u>	12
	100	101	100	100	100	99	100	100

MIDDLE EAST AND CONFLICT AREA
Egypt Leb- Paki-

	Egypt		Leb-	Paki-		Uzbek-
	(Cairo)	<u>Jordan</u>	anon	stan	Turkey	<u>istan</u>
Very good	N/A	7	15	9	8	40
Somewhat good		25	29	14	16	45
Somewhat bad		29	20	8	17	4
Very bad		34	14	10	40	1
Don't know/Refused		<u>5</u>	23	<u>59</u>	<u>20</u>	10
		100	101	100	101	100

Note: Data based on national samples except: Angola, Bolivia, Brazil, China, Egypt, Guatemala, Honduras, India, Indonesia, Ivory Coast, Mali, Pakistan, Senegal, Venezuela and Vietnam (predominantly urban). See Methodological Appendix for details.



Q.35 Here is a list of groups, organizations and institutions. For each, please tell me what kind of influence the group is having on the way things are going in (survey country). Is the influence of (read name of organization) very good, somewhat good, somewhat bad or very bad in (survey country) [SHOW CARD]

m. anti-globalization protestors

8												
	NORTH	AMERI	CA		LATIN	AMERI	CA					
	United			_	Argen-			Guate-	Hon-			Vene-
	States	Canada			tina	<u>Bolivia</u>	<u>Brazil</u>	<u>mala</u>	<u>duras</u>	Mexico	<u>Peru</u>	<u>zuela</u>
Very good	4	7			4	10	3	18	11	10	4	10
Somewhat good	26	32			20	37	28	26	35	27	24	24
Somewhat bad	35	35			17	26	32	26	12	20	15	20
Very bad	14	15			14	6	7	12	5	8	5	22
Don't know/Refused	21	<u>11</u>			<u>45</u>	21	<u>30</u>	<u>18</u>	<u>37</u>	<u>35</u>	<u>52</u>	<u>24</u>
	100	100			100	100	100	100	100	100	100	100
	WEST I	EUROPE					EAST E	UROPE	E			
	Great			German	v		Bul-	Czech			Slovak	
	Britain	France	Italy	Total	FRG	GDR	garia	Repub.	Poland	Russia	Repub.	Ukraine
Very good	7	7	5	3	4	1	3	1	1	1	2	4
Somewhat good	32	37	22	31	31	32	13	17	20	8	30	16
Somewhat bad	35	41	31	48	48	47	12	56	29	17	52	15
Very bad	8	11	23	7	8	7	3	16	5	7	6	8
Don't know/Refused	<u>19</u>	<u>5</u>	20	10	9	13	<u>69</u>	11	<u>45</u>	66	10	<u>56</u>
Bon t know/resused	101	101	101	99	100	100	100	101	100	99	100	99
	AFRICA											
	Angola	<u>, </u>	Ivory					South	Tan-			
	(Luanda)	Ghana	Coast	Kenya	Mali	Nigeria	Senegal		zania	Uganda		
Very good	7	11	11	8	7	13	6	18	6	8		
Somewhat good	20	25	32	13	13	15	16	26	14	14		
Somewhat bad	23	11	20	17	11	20	25	14	8	15		
Very bad	9	7	16	28	5	22	27	18	9	22		
Don't know/Refused	<u>42</u>	46	21	<u>34</u>	64	30	<u>26</u>	24	63	41		
Don't know/Refused	101	100	$\frac{21}{100}$	100	100	100	100	$\frac{24}{100}$	100	100		
	ASIA											
	Bangla-			Indo-		Phili-	South	Viet-	•			
	desh	China	India	nesia	Japan	ppines	Korea	nam				
Very good	7	N/A	12	3	<u>заран</u> 1	10	2	12				
Somewhat good	15	1 N //A	12	3 17	16	44	19	11				
Somewhat bad	13		10	25	24	27	14	21				
	8		9	6	5	5	5	13				
Very bad Don't know/Refused					5 <u>55</u>							
Don't know/Keruseu	<u>57</u> 100		<u>57</u> 100	<u>49</u> 100	101	<u>15</u> 101	<u>61</u> 101	<u>44</u> 101				
	MIDDI	E EAST .	AND C	ONELIC	TADE							
		E EASI.	Leb-	Paki-	AREA	Uzbek-						
	Egypt (Cairo)	Jordan		stan	Turkey			Note: D	ata hased	l on natio	nal samn	oles except:
Voru good	N/A	<u> </u>	anon 9	3	10 10	1				Brazil, C	_	_
Very good	1 N /A	9	9	3	10	1		Angula,	DUIIVIA,	Diazii, C	ııma, Eg	yμι,

	Egypt		Leb-	Paki-		Uzbek-
	(Cairo)	<u>Jordan</u>	anon	stan	Turkey	istan
Very good	N/A	9	9	3	10	1
Somewhat good		14	15	6	19	4
Somewhat bad		39	25	6	11	11
Very bad		18	15	6	16	8
Don't know/Refused		<u>20</u>	<u>36</u>	<u>79</u>	<u>44</u>	<u>76</u>
		100	100	100	100	100

Note: Data based on national samples except Angola, Bolivia, Brazil, China, Egypt, Guatemala, Honduras, India, Indonesia, Ivory Coast, Mali, Pakistan, Senegal, Venezuela and Vietnam (predominantly urban). See Methodological Appendix for details.



Q.35 Here is a list of groups, organizations and institutions. For each, please tell me what kind of influence the group is having on the way things are going in (survey country). Is the influence of (read name of organization) very good, somewhat good, somewhat bad or very bad in (survey country) [SHOW CARD]

n. NGO's, that is non-governmental organizations such as (give examples specific to country)

	NORTH	I AMERI	[CA		LATIN	AMERI	CA					
	United				Argen-			Guate-	Hon-			Vene-
	States	Canada			<u>tina</u>	<u>Bolivia</u>	<u>Brazil</u>	<u>mala</u>	<u>duras</u>	Mexico	<u>Peru</u>	<u>zuela</u>
Very good	50	55			29	35	17	37	21	30	11	44
Somewhat good	39	39			48	48	48	44	49	44	46	37
Somewhat bad	6	3			5	7	13	7	8	8	8	10
Very bad	3	1			6	2	3	5	3	3	2	6
Don't know/Refused	<u>2</u>	<u>2</u>			<u>11</u>	<u>7</u>	<u>19</u>	<u>7</u>	<u>19</u>	<u>15</u>	<u>33</u>	<u>2</u>
	100	100			99	99	100	100	100	100	100	99
	WEST I	EUROPE	ļ			_	EAST E	UROPE	2			
	Great			Germany	y		Bul-	Czech			Slovak	
	<u>Britain</u>	<u>France</u>	<u>Italy</u>	<u>Total</u>	FRG	<u>GDR</u>	garia	Repub.	Poland	Russia	Repub.	<u>Ukraine</u>
Very good	46	43	41	30	31	29	16	40	17	27	31	34
Somewhat good	47	51	42	54	55	54	52	53	61	54	62	43
Somewhat bad	3	4	8	12	12	13	3	3	5	3	3	8
Very bad	1	1	3	1	*	2	0	1	1	1	1	6
Don't know/Refused	<u>2</u>	1	<u>6</u>	<u>2</u>	<u>2</u>	<u>3</u>	<u>29</u>	<u>3</u>	<u>16</u>	<u>15</u>	<u>3</u>	<u>9</u>
	99	100	100	99	100	101	100	100	100	100	100	100
	AFRICA	A										
	Angola		Ivory					South	Tan-			
	(Luanda)	<u>Ghana</u>	Coast	Kenya	Mali		Senegal	Africa	zania	<u>Uganda</u>		
Very good	26	54	45	59	42	36	59	48	24	67		
Somewhat good	49	36	47	36	41	45	37	28	38	25		
Somewhat bad	5	1	6	1	3	6	1	7	7	2		
Very bad	1	1	2	1	1	2	1	6	2	1		
Don't know/Refused	<u>18</u>	<u>8</u>	0	<u>3</u>	<u>14</u>	<u>11</u>	<u>2</u>	11	<u>28</u>	<u>5</u>		
	99	100	100	100	101	100	100	100	99	100		
	ASIA											
	Bangla-			Indo-		Phili-	South	Viet-				
	desh	China	<u>India</u>	nesia	<u>Japan</u>	ppines	Korea	nam	2105		. ~	
Very good	31	21	21	9	13	22	15	50		E: Spec		^
Somewhat good	41	50	24	52	42	59	56	33		ant to ea		
Somewhat bad	8	4	5	15	20	7	12	2	were	provide	d. Cont	act
Very bad	19	1	3	3	3	2	2	0	the P	ew Rese	arch Ce	nter
Don't know/Refused	1	<u>24</u>	<u>47</u>	<u>20</u>	<u>22</u>	<u>9</u>	<u>15</u>	<u>14</u>	for d	etails.		
	100	100	100	99	100	99	100	99				

MIDDLEF	AST AND	CONFLICT	AREA
MIDDLEE	ASI AND	CONFLICT	AKEA

	Egypt		Leb-	Paki-		Uzbek-
	(Cairo)	<u>Jordan</u>	anon	stan	Turkey	istan
Very good	N/A	27	42	8	37	18
Somewhat good		30	42	15	30	48
Somewhat bad		17	7	6	5	7
Very bad		25	2	7	7	1
Don't know/Refused		<u>1</u>	<u>7</u>	<u>64</u>	<u>21</u>	<u>26</u>
		100	100	100	100	100

Note: Data based on national samples except: Angola, Bolivia, Brazil, China, Egypt, Guatemala, Honduras, India, Indonesia, Ivory Coast, Mali, Pakistan, Senegal, Venezuela and Vietnam (predominantly urban). See Methodological Appendix for details.



Some say that most people who don't succeed in life fail because of society's failures. Others say that most people who don't Q.36 succeed do so because of their own individual failures. Which comes closer to your point of view?

	NORTH	I AMERI	[CA		LATIN	AMERI	CA					
	United				Argen-			Guate-	Hon-			Vene-
	States	Canada			<u>tina</u>	<u>Bolivia</u>	Brazil	<u>mala</u>	duras	Mexico	<u>Peru</u>	zuela
Society's failures	12	18			42	35	48	17	19	20	29	28
Individual failures	82	76			44	61	46	76	77	76	65	70
Don't know/Refused	<u>5</u>	<u>6</u>			<u>14</u>	<u>4</u>	<u>6</u>	<u>6</u>	<u>4</u>	<u>4</u>	<u>6</u>	<u>2</u>
	99	100			100	100	100	99	100	100	100	100
	WEST I	EUROPE					EAST I	EUROPE	E			
	Great			German	y		Bul-	Czech			Slovak	
	Britain	France	Italy	Total	FRG	GDR	garia	Repub.	Poland	Russia	Repub.	Ukraine
Society's failures	19	28	31	22	19	35	47	14	55	38	20	48
Individual failures	75	68	57	74	77	59	38	82	32	52	76	50
Don't know/Refused	<u>7</u>	<u>4</u>	<u>12</u>	<u>4</u>	<u>4</u>	<u>7</u>	<u>15</u>	<u>4</u>	<u>13</u>	<u>10</u>	<u>3</u>	<u>2</u>
	101	100	100	100	100	101	100	100	100	100	99	100
	. EDIC											
	AFRICA	<u> </u>	т					C . 41	Tan-		•	
	Angola	CI	Ivory	17	3.6.12	. .	G 1	South				
Gradet In Call and	(Luanda)		Coast	<u>Kenya</u>	<u>Mali</u>		Senegal		zania	<u>Uganda</u>		
Society's failures Individual failures	57	38	37	50	41	46	44	29	42	43		
Don't know/Refused	36	58	63	49	55	51	53	67	48	54		
Don t know/Refused	<u>6</u> 99	<u>4</u> 100	<u>0</u> 100	<u>1</u> 100	<u>4</u> 100	<u>3</u> 100	<u>3</u> 100	<u>4</u> 100	<u>10</u> 100	<u>3</u> 100		
	99	100	100	100	100	100	100	100	100	100		
	ASIA											
	Bangla-			Indo-		Phili-	South	Viet-				
	desh	China	<u>India</u>	nesia	<u>Japan</u>	ppines	Korea	nam				
Society's failures	36	34	32	11	13	20	38	N/A				
Individual failures	60	57	62	87	78	73	59					
Don't know/Refused	<u>4</u>	<u>9</u>	<u>6</u>	<u>2</u>	<u>9</u>	<u>7</u>	<u>3</u>					
	100	100	100	100	100	100	100					
	MIDDL	E EAST	AND C	ONFLIC	T AREA	A						
	Egypt		Leb-	Paki-		Uzbek-	•	Note: D	ata based	l on natio	nal samp	les except:
	(Cairo)	Jordan	anon	stan	Turkey					Brazil, C	_	-
Society's failures	28	30	42	22	48	20				duras, Inc	, .	

	MIDDL	E EAST.	AND CO	JNFLIC	TAKEA	<u> </u>
	Egypt		Leb-	Paki-		Uzbek-
	(Cairo)	<u>Jordan</u>	anon	stan	Turkey	istan
Society's failures	28	30	42	22	48	20
Individual failures	65	69	55	62	47	79
Don't know/Refused	<u>7</u>	<u>1</u>	<u>2</u>	16	<u>5</u>	1
	100	100	00	100	100	100

Ivory Coast, Mali, Pakistan, Senegal, Venezuela and Vietnam (predominantly urban). See Methodological Appendix for details.



Q.37 Here is a list of statements. For each one, please tell me whether you completely agree, mostly agree, mostly disagree or completely disagree with it. [SHOW CARD]

The (state or government) controls too much of our daily lives.

United States Canads C		NORTH	I AMERI	CA		LATIN	AMERI	CA					
Completely Agree 26 23		United			_	Argen-			Guate-	Hon-			Vene-
Mostly Agree		States	Canada			<u>tina</u>	Bolivia	Brazil	<u>mala</u>	duras	Mexico	Peru	zuela
Mostly Disagree 31 31 31 31 31 32 32 32	Completely Agree	26	23			15	12	29	20	24	20	11	15
Mostly Disagree 31 31 31 31 31 32 32 32	Mostly Agree	34	34			26	31	45	28	35	40	24	24
Pon't know/Refused 2 2 1 2 2 1 2 2 2 2		31	31			29	36	14	26	24	28	33	26
Non't know/Refused 2 2 1 2 2 1 2 2 1 2 2	Completely Disagree	7	11			25	16	8	21	15	8	26	34
Most	1 , 0	2	2			5	5	4	5	2		7	0
Great													
Great		WEST I	EUROPE					EAST I	UROPE	E			
Completely Agree					German	ıy						Slovak	
Completely Agree		Britain	France	Italy			GDR	garia	Repub.	Poland	Russia	Repub.	Ukraine
Mostly Agree 33 29 49 40 40 45 26 30 20 26 35 32	Completely Agree	21		15	20			10	12	8	8	10	
Mostly Disagree 35 30 27 31 32 27 39 46 47 43 45 29 Completely Disagree 8 13 7 8 7 9 14 11 17 17 9 17 Don't know/Refused 3 1 3 1 1 2 11 10 100	1 5 6	33	29	49	40	40	45	26	30	20		35	32
Completely Disagree 8		35	30	27	31	32	27	39	46	47	43	45	29
Note		8	13	7	8	7	9	14	11	17	17	9	17
Note Part													
Nagola Coast Coa													
Nagola Coast Coa													
Completely Agree			4	T					C4l-	Т.,,,		1	
Completely Agree		-	Chana	-	V	Mali	Niconia	Camanal			Handa		
Mostly Agree 13 26 20 33 30 31 26 25 34 27 Mostly Disagree 58 41 32 27 28 25 42 16 21 28 Completely Disagree 14 22 22 12 10 16 18 19 17 17 Don't know/Refused 8 4 0 0 3 1 2 2 6 1 Mostly Agree Bangla-	Commission Assess										-		
Mostly Disagree 58													
Completely Disagree 14 22 22 12 10 16 18 19 17 17 17	, ,												
Non't know/Refused 8													
Mostly Disagree 18 11 48 46 36 44 41 5 5 100													
ASIA Bangla-	Don't know/Refused												
Bangla-		100	100	100	100	,,	,,,	100	100	101	100		
Completely Agree										_			
Completely Agree 21 N/A 22 6 14 17 5 N/A Mostly Agree 18 26 22 28 32 43 Mostly Disagree 18 11 48 46 36 44 Completely Disagree 17 25 23 10 12 5 Don't know/Refused 26 16 1 3 2 3 100 100 100 101 99 100 MIDDLE EAST AND CONFLICT AREA Egypt Leb- Paki- Uzbek- (Cairo) Jordan anon stan Turkey istan Note: Data based on national samples except: Completely Agree N/A 24 29 53 36 50 Angola, Bolivia, Brazil, China, Egypt, Mostly Agree 22 36 25 23 31 Guatemala, Honduras, India, Indonesia,		Bangla-			Indo-		Phili-	South	Viet-				
Mostly Agree 18 26 22 28 32 43 Mostly Disagree 18 11 48 46 36 44 Completely Disagree 17 25 23 10 12 5 Don't know/Refused 26 16 1 3 2 3 100 100 100 101 99 100 MIDDLE EAST AND CONFLICT AREA Egypt Leb- Paki- Uzbek- (Cairo) Jordan anon stan Turkey istan Note: Data based on national samples except: Note: Data based on national samples except: Angola, Bolivia, Brazil, China, Egypt, Guatemala, Honduras, India, Indonesia, Guatemala, Honduras, India, Indonesia,						-							
Mostly Disagree 18 11 48 46 36 44 Completely Disagree 17 25 23 10 12 5 Don't know/Refused 26 16 1 3 2 3 100 100 100 101 99 100 MIDDLE EAST AND CONFLICT AREA Egypt Leb- Paki- Uzbek- Uzbek- (Cairo) Jordan anon anon stan samples except: Note: Data based on national samples except: Completely Agree N/A 24 29 53 36 50 Angola, Bolivia, Brazil, China, Egypt, Mostly Agree 22 36 25 23 31 Guatemala, Honduras, India, Indonesia,			N/A						N/A				
Completely Disagree 17 25 23 10 12 5 Don't know/Refused $\frac{26}{100}$ $\frac{16}{100}$ $\frac{1}{100}$ $\frac{3}{100}$ $\frac{2}{101}$ $\frac{3}{99}$ $\frac{2}{100}$ $\frac{3}{100}$ $\frac{2}{100}$ $\frac{3}{100}$ $\frac{2}{100}$ $\frac{3}{100}$ $\frac{2}{100}$ $\frac{3}{100}$ $\frac{2}{100}$ $\frac{3}{100}$ $\frac{2}{100}$ $\frac{2}{10$	Mostly Agree												
$ \begin{array}{c ccccccccccccccccccccccccccccccccccc$	Mostly Disagree	18			48	46	36	44					
$ \begin{array}{c ccccccccccccccccccccccccccccccccccc$													
	Don't know/Refused	<u>26</u>		<u>16</u>	1	<u>3</u>	2	<u>3</u>					
Egypt (Cairo) Jordan anon stan Turkey istan Note: Data based on national samples except: Completely Agree N/A 24 29 53 36 50 Angola, Bolivia, Brazil, China, Egypt, Mostly Agree 22 36 25 23 31 Guatemala, Honduras, India, Indonesia,		100		100	100	101	99	100					
Completely Agree N/A 24 29 53 36 50 Angola, Bolivia, Brazil, China, Egypt, Mostly Agree 22 36 25 23 31 Guatemala, Honduras, India, Indonesia,		MIDDL	E EAST	AND C	ONFLIC	CT AREA	A						
Completely Agree N/A 24 29 53 36 50 Angola, Bolivia, Brazil, China, Egypt, Mostly Agree 22 36 25 23 31 Guatemala, Honduras, India, Indonesia,		Egypt		Leb-	Paki-		Uzbek-						
Mostly Agree 22 36 25 23 31 Guatemala, Honduras, India, Indonesia,		(Cairo)	<u>Jordan</u>	anon	stan	Turkey	istan		Note: D	ata basec	l on natio	nal samp	les except:
/ / / / / / /	Completely Agree	N/A	24	29	53	36	50		Angola,	Bolivia,	Brazil, C	hina, Eg	ypt,
Mostly Disagree 37 22 4 14 14 Ivory Coast, Mali, Pakistan, Senegal,	Mostly Agree		22	36	25	23	31		Guatem	ala, Hone	duras, Inc	lia, Indor	nesia,
	Mostly Disagree		37	22	4	14	14		Ivory C	oast, Mal	li, Pakista	n, Seneg	al,



Completely Disagree

Don't know/Refused

T-54

3

100

details.

Venezuela and Vietnam (predominantly

urban). See Methodological Appendix for

21

<u>6</u>

100

16

1

100

11

<u>2</u> 100

<u>14</u>

100

Q.37 Here is a list of statements. For each one, please tell me whether you completely agree, mostly agree, mostly disagree or completely disagree with it. [SHOW CARD]

It is the responsibility of the (state or government) to take care of very poor people who can't take care of themselves. b.

States Canada C		NORTH	AMERI	CA		LATIN	AMERI	CA					
Mostly Agree		United			•	Argen-			Guate-	Hon-			Vene-
Mostly Disagree		States	Canada					Brazil	mala	duras	Mexico	Peru	zuela
Mosty Disagree	Completely Agree	29	43			51	33	66	53	53	41	48	44
Completely Disagree 6	Mostly Agree	44	44			34	45	25	27	36	43	33	32
Public Now/Refused 2	Mostly Disagree	19	10			9	15	6	8	9	12	10	15
Part	Completely Disagree	6	3			4	4	2	8	2	2	7	8
Note Part	Don't know/Refused	2	1			2	3	1	<u>4</u>	1	2	2	0
Completely Agree So So So So So So So						100	100				100		99
Part		WEST I	EUROPE	,				EAST 1	EUROPE	E			
Completely Agree 59 50 48 45 43 51 67 57 59 70 51 57 Mostly Agree 36 37 41 45 47 39 30 35 35 25 40 25 Mostly Disagree 5 8 7 8 8 8 2 7 4 3 7 7 Completely Disagree 1 5 2 1 1 2 1 1 1 2 10 Don't know/Refused 1 0 2 0 1 0 10 100 101 100 101 100 100 Part		Great			German	y		Bul-	Czech			Slovak	
Completely Agree 59 50 48 45 43 51 67 57 59 70 51 57 Mostly Agree 36 37 41 45 47 39 30 35 35 25 40 25 Mostly Disagree 5 8 7 8 8 8 2 7 4 3 7 7 Completely Disagree 1 5 2 1 1 2 1 1 1 2 10 Don't know/Refused 1 0 2 0 1 0 10 100 101 100 101 100 100 Part		Britain	France	<u>Italy</u>	Total	FRG	GDR	garia	Repub.	Poland	Russia	Repub.	<u>Ukraine</u>
Mostly Agree 36 37 41 45 47 39 30 35 35 25 40 25 Mostly Disagree 5 8 7 8 8 8 2 7 4 3 7 7 Completely Disagree 1 5 2 1 1 1 1 1 1 2 10 Don't know/Refused 1 0 2 0 1 0 10 100 101 100 100 100 Don't know/Refused 10 100 100 100 101 100 101 100 100 100 AFRICA	Completely Agree	59	50	48	45	43	51	67	57	59	70	-	
Completely Disagree		36	37	41	45	47	39	30	35	35	25	40	25
Note Dam't know/Refused 1	Mostly Disagree	5	8	7	8	8	8	2	7	4	3	7	7
Note Dam't know/Refused 1	Completely Disagree	1	5	2	1	1	2	1	1	1	1	2	10
Note 100 100 100 100 100 100 101 100 100 100 100 99 100 100 100 100 100 100 100 99 99		1	0	2	0	1	0	1	0	2	1	0	0
Completely Agree 32 46 58 65 67 55 61 74 68 61							100						
Completely Agree 32 46 58 65 67 55 61 74 68 61		AFRICA	\										
Completely Agree 32 46 58 65 67 55 61 74 68 61		Angola		Ivory					South	Tan-			
Mostly Agree 50 36 26 29 23 33 30 16 20 24 Mostly Disagree 13 13 11 4 7 8 8 4 7 9 Completely Disagree 1 4 4 2 2 3 1 5 4 6 Don't know/Refused 4 1 0 0 1 1 0 0 1 0 0 1 0 0 1 0 0 1 0 0 1 0 0 1 0 0 1 0 0 1 0 0 1 0 0 0 1 0 0 0 1 0 0 0 1 0 0 0 1 0 0 0 1 0 0 0 0 0 0 0 0 0 0 0 0 0		_	Ghana	Coast	Kenya	Mali	Nigeria	Senegal	Africa	zania	<u>Uganda</u>		
Mostly Disagree	Completely Agree	32	46	58	65	67	55	61	74	68	61		
Completely Disagree 1	Mostly Agree	50	36	26	29	23	33	30	16	20	24		
Don't know/Refused	Mostly Disagree	13	13	11	4	7	8	8	4	7	9		
ASIA Bangla- Bangla- India India Description	Completely Disagree	1	4	4	2	2	3	1	5	4	6		
Middle M	Don't know/Refused	<u>4</u>	1	0	0	1	1	0	0	1	0		
Bangla- Indo- Phili- South Viet-			100	99	100	100		100	99	100	100		
Bangla- Indo- Phili- South Viet-		ASIA											
Completely Agree 73 N/A 74 59 23 46 43 N/A Mostly Agree 20 15 34 42 36 48 Mostly Disagree 3 3 6 28 14 8 Completely Disagree 2 4 1 4 3 * Don't know/Refused 2 4 0 2 0 1 100 100 100 99 99 100 **MIDDLE EAST AND CUNELICATION OF TAREA **Egypt Cairol Jordan anon stan Turkey istan Note: Data based on national samples except: **Onto Data based on national samples except:					Indo-		Phili-	South	Viet-	•			
Mostly Agree 20 15 34 42 36 48 Mostly Disagree 3 3 6 28 14 8 Completely Disagree 2 4 1 4 3 * Don't know/Refused 2 4 0 2 0 1 100 100 100 99 99 100 MIDDLE EAST AND CONFLICT AREA Egypt Cairo) Jordan anon stan Turkey istan Note: Data based on national samples except:		desh	China	<u>India</u>	nesia	<u>Japan</u>	ppines	Korea	nam				
Mostly Disagree 3 3 6 28 14 8 Completely Disagree 2 4 1 4 3 * Don't know/Refused 2 4 0 2 0 1 100 100 100 99 99 100 MIDDLE EAST AND CONFLICT AREA Egypt Egypt Cairo Jordan anon stan Turkey istan Note: Data based on national samples except:	Completely Agree	73	N/A	74	59	23	46	43	N/A				
MIDDLE EAST AND CONFLICT AREA Egypt Leb- Paki- Uzbek- (Cairo) Jordan anon stan Turkey istan Note: Data based on national samples except:	Mostly Agree	20		15	34	42	36	48					
Don't know/Refused 2 4 0 2 0 1 100 100 99 99 100 MIDDLE EAST AND CONFLICT AREA Egypt Leb- Paki- Uzbek- (Cairo) Jordan anon stan Turkey istan Stan Turkey istan Note: Data based on national samples except:	Mostly Disagree	3		3	6	28	14	8					
100 100 99 99 100 MIDDLE EAST AND CONFLICT AREA Egypt Leb- Paki- Uzbek- (Cairo) Jordan anon stan Turkey istan Note: Data based on national samples except:	Completely Disagree	2		4	1	4	3	*					
100 100 99 99 100 MIDDLE EAST AND CONFLICT AREA Egypt Leb- Paki- Uzbek- (Cairo) Jordan anon stan Turkey istan Note: Data based on national samples except:	Don't know/Refused	2		4	0	2	0	1					
Egypt Leb- Paki- Uzbek- (Cairo) Jordan anon stan Turkey istan Note: Data based on national samples except:													
(Cairo) Jordan anon stan <u>Turkey</u> istan <u>Note: Data based on national samples except:</u>		MIDDL	E EAST	AND C	<u>ONF</u> LIC	T ARE	<u> </u>						
(Cairo) Jordan anon stan <u>Turkey</u> istan Note: Data based on national samples except:		Egypt		Leb-	Paki-		Uzbek-	•					
			<u>Jordan</u>	anon	stan	Turkey	<u>istan</u>		Note: D	ata basec	l on natio	nal samp	les except:
Completely Agree 63 16 60 66 73 70 Angola, Bolivia, Brazil, China, Egypt,	Completely Agree	63	16	60	66		70		Angola,	Bolivia,	Brazil, C	hina, Eg	ypt,
Mostly Agree 27 45 36 18 17 25 Guatemala, Honduras, India, Indonesia,	Mostly Agree	27	45	36	18	17	25		Guatem	ala, Hone	duras, Ind	ia, Indor	nesia,



Mostly Disagree

Completely Disagree

Don't know/Refused

T-55

0

31

8

0

100

3

1

0

100

3

1

<u>12</u>

100

4

2

0

101

details.

Ivory Coast, Mali, Pakistan, Senegal,

Venezuela and Vietnam (predominantly

urban). See Methodological Appendix for

Q.37 Here is a list of statements. For each one, please tell me whether you completely agree, mostly agree, mostly disagree or completely disagree with it. [SHOW CARD]

c. When something is run by the (state or government), it is usually inefficient and wasteful.

Completely Agree Completely Disagree Completely Disagree Completely Disagree Completely Disagree Completely Disagree Completely Disagree Completely Agree Completely Agree Completely Agree Completely Agree Completely Agree Completely Disagree Completely Agree Completely Disagree Completely Agree Completely Disagree Completely Agree Completely Agree Completely Agree Completely Agree Completely Disagree Completely Agree Completely Disagree Completely Disagree Completely Agree Completely Ag		NORTH	AMERI	CA		LATIN	AMERI	CA					
Completely Agree					_				Guate-	Hon-			Vene-
Completely Agree		States	Canada			tina	Bolivia	Brazil	mala	duras	Mexico	Peru	zuela
Mostly Agree	Completely Agree	21	24				25	45		36	24		
Mostry Disagree 29 30 30 30 30 30 30 30 3													
Completely Disagree 6													
Non't know/Refused 2 2 100													
Note 100 10													
Main Parison Parison	Bon t know/redused												
Completely Agree Finance Italy Total Finance 10 Finance 1		100	100			100	100	100	,,	100	100	101	101
Completely Agree Britain France Italy Total FRG GDR Repub Re			EUROPE							E			
Completely Agree													
Mostly Agree		<u>Britain</u>						-	-	<u>Poland</u>		-	<u>Ukraine</u>
Mostly Disagree 24 23 16 25 26 19 31 34 24 32 33 32	1 , 0												
Completely Disagree 7	Mostly Agree	41	38	46	47	47	50	29	35	45	42	42	43
Non't know/Refused 3	Mostly Disagree	24	23	16	25	26	19	31	34	24	32	33	32
Main	Completely Disagree	7	6	1	6	5	9	11	8	6	3	7	3
AFRICA	Don't know/Refused	<u>3</u>	<u>1</u>	<u>2</u>	<u>3</u>	<u>3</u>	<u>4</u>	<u>13</u>	<u>2</u>	<u>9</u>	8	<u>2</u>	<u>1</u>
Angola Claumelan Claumel		100	100	101	99	100	100	100	100	100	100	100	100
Angola Claumelan Claumel		A EDIC											
Completely Agree			1	Ivory					South	Ton		į.	
Completely Agree 14 24 21 27 33 42 11 33 34 27		_	Chana	-	V	Mali	Niconia	C1			Handa		
Mostly Agree 32 35 31 36 33 34 29 28 29 26 Mostly Disagree 31 23 33 25 22 17 45 19 19 24 Completely Disagree 8 16 15 7 8 6 14 17 12 20 Don't know/Refused 15 3 0 5 4 1 2 3 5 3 Completely Agree 41 N/A 37 9 28 24 20 N/A Mostly Agree 41 N/A 37 9 28 24 29 N/A Mostly Agree 12 16 36 20 24 14 <td>Completel Access</td> <td></td> <td></td> <td></td> <td></td> <td></td> <td>-</td> <td>_</td> <td></td> <td></td> <td>-</td> <td></td> <td></td>	Completel Access						-	_			-		
Mostly Disagree 31 23 33 25 22 17 45 19 19 24	1 , 0												
Completely Disagree 8	, ,												
Don't know/Refused 15 3 0 100 100 100 100 101 100 99 100 100 100 101 100 99 100 100 100 101 100 99 100	, .												
Note: Data based on national samples except: Note; Indo 100 100 100 100 100 100 100 100 99 100 1													
Note	Don't know/Refused												
Bangla-		100	101	100	100	100	100	101	100	99	100		
Bangla-		ASIA											
Completely Agree 41 N/A 37 9 28 24 29 N/A Mostly Agree 28 23 44 46 45 52 Mostly Disagree 12 16 36 20 24 14 Completely Disagree 5 12 7 3 6 1 Don't know/Refused 15 12 4 3 2 4 101 100 100 100 101 100 MIDDLE EAST AND CONFLICT AREA Egypt Leb- Paki- Uzbek- (Cairo) Jordan anon stan Turkey istan Note: Data based on national samples except: Completely Agree N/A 10 30 19 40 11 Angola, Bolivia, Brazil, China, Egypt, Mostly Agree 38 26 24 24 21 Guatemala, Honduras, India, Indonesia, Mostly Disagree 41 26 20 17 34 Ivo		Bangla-			Indo-		Phili-	South	Viet-	•			
Completely Agree 41 N/A 37 9 28 24 29 N/A Mostly Agree 28 23 44 46 45 52 Mostly Disagree 12 16 36 20 24 14 Completely Disagree 5 12 7 3 6 1 Don't know/Refused 15 12 4 3 2 4 101 100 100 100 101 100 MIDDLE EAST AND CONFLICT AREA Egypt Leb- Paki- Uzbek- (Cairo) Jordan anon stan Turkey istan Note: Data based on national samples except: Completely Agree N/A 10 30 19 40 11 Angola, Bolivia, Brazil, China, Egypt, Mostly Agree 38 26 24 24 21 Guatemala, Honduras, India, Indonesia, Mostly Disagree 41 26 20 17 34 Ivo		desh	China	India	nesia	Japan	ppines	Korea	nam				
Mostly Agree 28 23 44 46 45 52 Mostly Disagree 12 16 36 20 24 14 Completely Disagree 5 12 7 3 6 1 Don't know/Refused 15 12 4 3 2 4 101 100 100 100 101 100 **MIDDLE EAST AND CONFLICT AREA **Egypt** **Egypt** **Egypt** **Leb*** **Paki** **Cairo** **Izerbet** **Cairo** **Jordan** **Izerbet** **Izerbet** **Izerbet** **Cairo** **Jordan** **Izerbet** **Izerbet** **Izerbet** **Note: Data based on national samples except: **Note: Data based on national samples except: **Outerbet** **Outerbet** **Angola, Bolivia, Brazil, China, Egypt, **Mostly Agree** **Mostly Agree** **Mostly Disagree** **Angola, Bolivia, Brazil, China, Egypt, **Guatemala, Honduras, India, Indonesia, **Mostly Disagree** **Angola, Bolivia, Brazil, China, Egypt, **Guatemala, Honduras, India, Indonesia, **Izerbet** **Izerbet** **Completely Disagree** **Jordan** **Angola, Bolivia, Brazil, China, Egypt, **Guatemala, Honduras, India, Indonesia, **Izerbet** **Izerbe	Completely Agree					-							
Mostly Disagree 12 16 36 20 24 14 Completely Disagree 5 12 7 3 6 1 Don't know/Refused 15 12 4 3 2 4 101 100 100 100 101 100 Completely Agree MIDDLE EAST AND CONFLICT AREA Uzbek- Uzbek- Uzbek- (Cairo) Jordan anon stan Turkey istan Note: Data based on national samples except: Completely Agree N/A 10 30 19 40 11 Angola, Bolivia, Brazil, China, Egypt, Mostly Agree 38 26 24 24 21 Guatemala, Honduras, India, Indonesia, Mostly Disagree 41 26 20 17 34 Ivory Coast, Mali, Pakistan, Senegal, Completely Disagree 9 13 16 10 29 Venezuela and Vietnam (predominantly							45						
$ \begin{array}{c ccccccccccccccccccccccccccccccccccc$													
Don't know/Refused 15 12 4 3 2 4 100													
MIDDLE EAST AND CONFLICT AREAEgypt (Cairo)Leb- (Cairo)Paki- (Cairo)Uzbek- (Cairo)Mostly AgreeN/A1030194011Angola, Bolivia, Brazil, China, Egypt, Guatemala, Honduras, India, Indonesia, Honstly DisagreeMostly Disagree4126201734Ivory Coast, Mali, Pakistan, Senegal, Completely DisagreeCompletely Disagree913161029Venezuela and Vietnam (predominantly													
	Bon t know/Keruseu												
Egypt (Cairo) Jordan anon stan Turkey istan Note: Data based on national samples except: Completely Agree N/A 10 30 19 40 11 Angola, Bolivia, Brazil, China, Egypt, Mostly Agree 38 26 24 24 21 Guatemala, Honduras, India, Indonesia, Mostly Disagree 41 26 20 17 34 Ivory Coast, Mali, Pakistan, Senegal, Completely Disagree 9 13 16 10 29 Venezuela and Vietnam (predominantly													
Completely AgreeN/A1030194011Angola, Bolivia, Brazil, China, Egypt,Mostly Agree3826242421Guatemala, Honduras, India, Indonesia,Mostly Disagree4126201734Ivory Coast, Mali, Pakistan, Senegal,Completely Disagree913161029Venezuela and Vietnam (predominantly			E EAST			T AREA		ı					
Completely Agree N/A 10 30 19 40 11 Angola, Bolivia, Brazil, China, Egypt, Mostly Agree 38 26 24 24 21 Guatemala, Honduras, India, Indonesia, Mostly Disagree 41 26 20 17 34 Ivory Coast, Mali, Pakistan, Senegal, Completely Disagree 9 13 16 10 29 Venezuela and Vietnam (predominantly			T1			Tueles			Note: D	oto boss-	on noti-	nol com-	lag avaant:
Mostly Agree3826242421Guatemala, Honduras, India, Indonesia,Mostly Disagree4126201734Ivory Coast, Mali, Pakistan, Senegal,Completely Disagree913161029Venezuela and Vietnam (predominantly													
Mostly Disagree 41 26 20 17 34 Ivory Coast, Mali, Pakistan, Senegal, Completely Disagree 9 13 16 10 29 Venezuela and Vietnam (predominantly		N/A											
Completely Disagree 9 13 16 10 29 Venezuela and Vietnam (predominantly													
									_		*	, .	
D 2(1 /D C 1 1 / C O1 O C J) C. M.(1. 1.1 1 A 1 C			9		16						-		-



Don't know/Refused

T-56

<u>5</u> 100

details.

100

urban). See Methodological Appendix for

<u>5</u> 100

21

100

Q.37 Here is a list of statements. For each one, please tell me whether you completely agree, mostly agree, mostly disagree or completely disagree with it. [SHOW CARD]

d. Generally, the (state or government) is run for the benefit of all the people.

	NORTH	AMERI	CA		LATIN	AMERI	CA					
	United			_	Argen-			Guate-	Hon-			Vene-
	States	Canada			<u>tina</u>	Bolivia	<u>Brazil</u>	<u>mala</u>	duras	Mexico	Peru	zuela
Completely Agree	17	17			8	12	22	22	25	13	21	24
Mostly Agree	48	42			9	30	29	23	38	34	30	30
Mostly Disagree	25	26			31	34	28	30	22	39	29	29
Completely Disagree	9	14			49	19	19	20	12	12	13	15
Don't know/Refused	<u>2</u>	<u>1</u>			<u>3</u>	<u>5</u>	<u>2</u>	<u>5</u>	<u>3</u>	<u>2</u>	<u>7</u>	<u>2</u>
	101	100			100	100	100	100	100	100	100	100
	WEST I	EUROPE			-		EAST E	UROPE	E			
	Great			German			Bul-	Czech			Slovak	
	Britain	<u>France</u>	<u>Italy</u>	<u>Total</u>	FRG	<u>GDR</u>	garia	Repub.	Poland	Russia	Repub.	<u>Ukraine</u>
Completely Agree	16	7	41	36	36	36	14	19	48	8	24	8
Mostly Agree	50	33	47	50	51	46	23	37	40	42	30	24
Mostly Disagree	24	43	9	11	10	14	34	33	8	37	32	36
Completely Disagree	9	17	2	2	2	3	24	9	1	7	12	31
Don't know/Refused	<u>1</u>	<u>0</u>	<u>2</u>	<u>1</u>	<u>1</u>	<u>1</u>	<u>4</u>	<u>2</u>	<u>3</u>	<u>6</u>	1	<u>1</u>
	100	100	101	100	100	100	99	100	100	100	99	100
	AFRICA	1										
	Angola		Ivory					South	Tan-			
	(Luanda)	<u>Ghana</u>	Coast	Kenya	<u>Mali</u>	<u>Nigeria</u>	Senegal	<u>Africa</u>	<u>zania</u>	<u>Uganda</u>		
Completely Agree	20	50	34	48	31	50	21	48	46	61		
Mostly Agree	44	35	35	25	30	24	32	27	29	25		
Mostly Disagree	20	10	21	15	28	11	33	12	17	10		
Completely Disagree	7	2	10	12	10	14	13	12	6	4		
Don't know/Refused	<u>9</u>	<u>3</u>	0	<u>0</u>	<u>1</u>	<u>1</u>	1	<u>1</u>	<u>2</u>	0		
	100	100	100	100	100	100	100	100	100	100		
	ASIA								_			
	Bangla-			Indo-		Phili-	South	Viet-				
	desh	China	<u>India</u>	nesia	<u>Japan</u>	ppines	Korea	nam				
Completely Agree	81	N/A	53	29	4	37	11	N/A				
Mostly Agree	12		18	38	22	47	39					
Mostly Disagree	5		6	27	49	13	40					
Completely Disagree	2		10	6	23	3	8					
Don't know/Refused	<u>0</u>		<u>13</u>	<u>1</u>	1	<u>1</u>	<u>2</u>					
	100		100	101	99	101	100					
	MIDDL	E EAST			T ARE							
	Egypt		Leb-	Paki-		Uzbek-						
	(Cairo)	<u>Jordan</u>	anon	<u>stan</u>	Turkey							les except:
Completely Agree	54	20	48	48	59	45				Brazil, C	, ,	ypt,



Mostly Agree

Mostly Disagree

Completely Disagree

Don't know/Refused

<u>17</u>

T-57

Guatemala, Honduras, India, Indonesia,

Venezuela and Vietnam (predominantly

urban). See Methodological Appendix for

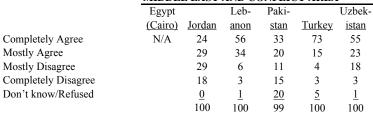
Ivory Coast, Mali, Pakistan, Senegal,

details.

Q.37 Here is a list of statements. For each one, please tell me whether you completely agree, mostly agree, mostly disagree or completely disagree with it. [SHOW CARD]

e. Religion is a matter of personal faith and should be kept separate from government policy.

	NORTH	AMERI		LATIN	AMERI	CA						
	United				Argen-			Guate-	Hon-			Vene-
	States	Canada			<u>tina</u>	<u>Bolivia</u>	Brazil	<u>mala</u>	<u>duras</u>	Mexico	Peru	<u>zuela</u>
Completely Agree	55	71			52	30	66	59	53	51	52	58
Mostly Agree	25	19			33	46	25	23	37	39	28	26
Mostly Disagree	10	6			8	13	6	11	8	7	11	11
Completely Disagree	8	3			3	5	3	5	1	2	3	4
Don't know/Refused	<u>2</u>	<u>1</u>			<u>4</u>	<u>6</u>	<u>1</u>	<u>2</u>	1	1	<u>6</u>	1
	100	100			100	100	101	100	100	100	100	100
	WEST E	UROPE					EAST E	UROPE	2			
	Great			Germany	y	•	Bul-	Czech			Slovak	
	Britain	France	<u>Italy</u>	Total	FRG	GDR	garia	Repub.	Poland	Russia	Repub.	<u>Ukraine</u>
Completely Agree	70	73	67	68	67	69	50	75	65	55	72	63
Mostly Agree	24	20	23	23	23	24	34	20	27	37	19	27
Mostly Disagree	3	4	8	4	5	2	4	2	5	5	5	5
Completely Disagree	2	3	1	4	4	4	2	2	1	1	4	2
Don't know/Refused	<u>1</u>	<u>0</u>	<u>1</u>	<u>1</u>	<u>1</u>	<u>1</u>	10	<u>1</u>	<u>2</u>	<u>2</u>	<u>0</u>	<u>2</u>
	100	100	100	100	100	100	100	100	100	100	100	99
	AFRICA	\										
	Angola		Ivory					South	Tan-			
	(Luanda)	Ghana	Coast	Kenya	<u>Mali</u>	Nigeria	Senegal	Africa	zania	<u>Uganda</u>		
Completely Agree	34	53	84	60	71	61	68	59	60	62		
Mostly Agree	42	31	10	21	17	25	12	20	23	19		
Mostly Disagree	14	8	4	8	6	7	13	7	7	7		
Completely Disagree	4	6	2	11	5	6	7	13	8	11		
Don't know/Refused	<u>5</u>	<u>3</u>	0	0	0	<u>1</u>	0	<u>1</u>	2	1		
	99	101	100	100	99	100	100	100	100	100		
	ASIA											
	Bangla-			Indo-		Phili-	South	Viet-	1			
	desh	China	<u>India</u>	nesia	Japan	ppines	Korea	nam				
Completely Agree	53	N/A	64	42	67	47	42	N/A				
Mostly Agree	18		15	31	21	39	47					
Mostly Disagree	12		1	20	6	11	8					
Completely Disagree	10		3	8	4	2	1					
Don't know/Refused	<u>7</u>		16	<u>0</u>	<u>2</u>	<u>1</u>	<u>2</u>					
	100		99	101	100	100	100					
	MIDDI	E EAST	AND C	ONFLIC'	TARE							
	Egypt		Leb-	Paki-	_ / / /	Uzbek-						



Note: Data based on national samples except: Angola, Bolivia, Brazil, China, Egypt, Guatemala, Honduras, India, Indonesia, Ivory Coast, Mali, Pakistan, Senegal, Venezuela and Vietnam (predominantly urban). See Methodological Appendix for details.



Q.37 Here is a list of statements. For each one, please tell me whether you completely agree, mostly agree, mostly disagree or completely disagree with it. [SHOW CARD]

f. Our people are not perfect, but our culture is superior to others

<u>20</u>

<u>5</u>

	NORTH	I AMERI	CA		LATIN	AMERI	CA					
	United			•)	Argen-			Guate-	Hon-			Vene-
	States	Canada			<u>tina</u>	Bolivia	Brazil	mala	duras	Mexico	Peru	zuela
Completely Agree	23	16			17	33	26	29	29	37	32	33
Mostly Agree	37	33			29	44	35	39	46	49	39	34
Mostly Disagree	23	33			24	14	22	19	17	8	18	21
Completely Disagree	13	16			20	4	10	8	5	2	4	11
Don't know/Refused	<u>4</u>	<u>2</u>			10	<u>5</u>	<u>7</u>	<u>5</u>	<u>3</u>	<u>4</u>	<u>7</u>	<u>1</u>
	100	100			100	100	100	100	100	100	100	100
	WEST I	EUROPE	ļ				EAST I	EUROPE	E			
	Great			German	y		Bul-	Czech			Slovak	
	Britain	France	<u>Italy</u>	Total	FRG	GDR	garia	Repub.	Poland	Russia	Repub.	<u>Ukraine</u>
Completely Agree	9	10	14	8	7	13	27	17	19	23	12	17
Mostly Agree	28	23	41	32	33	27	47	35	36	37	39	34
Mostly Disagree	32	32	25	32	33	29	11	31	29	25	35	30
Completely Disagree	26	34	15	26	25	28	2	14	6	6	12	14
Don't know/Refused	<u>5</u>	1	<u>5</u>	<u>3</u>	<u>2</u>	<u>3</u>	<u>13</u>	<u>3</u>	<u>10</u>	<u>9</u>	<u>2</u>	<u>5</u>
	100	100	100	101	100	100	100	100	100	100	100	100
	AFRICA	A										
	Angola		Ivory					South	Tan-		1	
	(Luanda)	Ghana	Coast	Kenya	Mali	Nigeria	Senegal	Africa	zania	<u>Uganda</u>		
Completely Agree	17	33	28	31	49	38	40	46	41	40		
Mostly Agree	31	37	32	25	31	36	36	26	36	32		
Mostly Disagree	30	17	21	25	12	16	13	12	9	14		
Completely Disagree	12	8	19	16	5	6	7	12	4	9		
Don't know/Refused	<u>10</u>	<u>5</u>	0	<u>3</u>	<u>3</u>	<u>4</u>	<u>3</u>	<u>3</u>	9	<u>5</u>		
	100	100	100	100	100	100	99	99	99	100		
	ASIA											
	Bangla-			Indo-		Phili-	South	Viet-	-			
	desh	China	<u>India</u>	nesia	Japan	ppines	Korea	nam				
Completely Agree	63	21	74	48	29	36	33	N/A				
Mostly Agree	14	45	11	42	44	47	57					
Mostly Disagree	4	22	2	8	22	12	7					
Completely Disagree	2	7	1	1	3	2	1					
Don't know/Refused	<u>18</u>	<u>5</u>	12	1	<u>2</u>	3	2					
	101	100	100	100	100	100	100					
	MIDDL	E EAST	AND C	ONFLIC	T ARE	A						
	Egypt		Leb-	Paki-		Uzbek-						
	(Cairo)	Jordan	anon	stan	Turkey			Note: D	ata basec	d on natio	nal samp	oles except:
Completely Agree	45	12	36	50	57	47		Angola,	Bolivia,	Brazil, C	hina, Eg	ypt,
1 ,	22	2.2	2.5		2.7	2.0				1 Ť	, ,	

Guatemala, Honduras, India, Indonesia,

Venezuela and Vietnam (predominantly

urban). See Methodological Appendix for

Ivory Coast, Mali, Pakistan, Senegal,

details.



Mostly Agree

Mostly Disagree

Completely Disagree

Don't know/Refused

Q.37 Here is a list of statements. For each one, please tell me whether you completely agree, mostly agree, mostly disagree or completely disagree with it. [SHOW CARD]

Our way of life needs to be protected against foreign influence

	NORTH	I AMERI	CA		LATIN	AMERI	CA					
	United			_	Argen-			Guate-	Hon-			Vene-
	States	Canada			tina	Bolivia	Brazil	mala	duras	Mexico	Peru	zuela
Completely Agree	30	20			28	32	33	36	32	43	24	34
Mostly Agree	34	36			34	45	36	38	46	33	28	33
Mostly Disagree	24	32			21	15	15	15	13	13	26	21
Completely Disagree	8	11			10	3	10	6	5	8	12	10
Don't know/Refused	<u>4</u>	<u>2</u>			<u>7</u>	<u>5</u>	<u>7</u>	<u>6</u>	4	<u>3</u>	10	2
	100	101			100	100	101	101	100	100	100	100
	WEST 1	EUROPE					EAST I	EUROPE	7.			
	Great	BUNGIL		German	V	•	Bul-	Czech			Slovak	
	Britain	France	<u>Italy</u>	Total	FRG	GDR	garia	Repub.	Poland	Russia	Repub.	Ukraine
Completely Agree	20	24	28	17	16	22	23	31	21	35	28	31
Mostly Agree	31	29	40	34	33	34	46	36	41	43	37	33
Mostly Disagree	30	27	22	27	29	21	16	24	25	15	26	25
Completely Disagree	16	19	7	21	21	21	7	8	5	4	7	9
Don't know/Refused	<u>3</u>	1	3	1	1	<u>2</u>	9	1	8	<u>3</u>	1	<u>2</u>
	100	100	100	100	100	100	101	100	100	100	99	100
	AEDIC											
	AFRICA		Ivory					South	Tan-			
	Angola (Luanda)		Coast	Kenya	Mali	Nigeria	Senegal		zania	<u>Uganda</u>		
Completely Agree	19	49	48	54	52	46	47	58	46	55		
Mostly Agree	37	35	31	32	31	32	39	23	32	32		
Mostly Disagree	24	10	12	8	8	16	10	8	8	8		
Completely Disagree	13	2	9	6	4	3	3	7	7	4		
Don't know/Refused	<u>7</u>	<u>4</u>	<u>0</u>	0	<u>5</u>	<u>3</u>	<u>1</u>	<u>3</u>	<u>7</u>	1		
Boil t know/terused	100	100	100	100	100	100	100	<u>9</u>	100	100		
	AGTA											
	ASIA			T. 1.		DL :1:	G	T 7' . 4	-			
	Bangla-		India	Indo-	Ionon	Phili-	South	Viet-				
Commission Assess	<u>desh</u>	China 27	India	nesia	<u>Japan</u>	ppines	Korea	nam				
Completely Agree	62	27	61	49	20	39	30	N/A				
Mostly Agree	15	37 23	15 1	38	43 30	42	52 14					
Mostly Disagree	6 2	23 8	3	8 4	5 5	14 3	2					
Completely Disagree												
Don't know/Refused	<u>16</u> 101	<u>5</u> 100	20 100	1 100	<u>2</u> 100	<u>3</u> 101	<u>2</u> 100					
							100					
		E EAST			T AREA							
	Egypt		Leb-	Paki-		Uzbek-		N . 5			1	1 .
		<u>Jordan</u>	anon	<u>stan</u>	Turkey							les except:
Completely Agree	53	22	44	52	69	48				Brazil, C		
Mostly Agree	32	35	31	19	20	29				duras, Ind		
Mostly Disagree	8	29	13	4	4	16		-		li, Pakista	_	
Completely Disagree	3	14	7	2	3	4				/ietnam (p		-
Don't know/Refused	<u>4</u>	<u>0</u>	<u>5</u>	<u>23</u>	4	<u>3</u>		-	See Met	hodologic	cal Appe	ndix for
	100	100	100	100	100	100		details.				



Q.37 Here is a list of statements. For each one, please tell me whether you completely agree, mostly agree, mostly disagree or completely disagree with it. [SHOW CARD]

h. There are parts of neighboring countries that really belong to (survey country)

	NORTH	I AMERI	CA		LATIN	AMERI	CA					
	United			_	Argen-			Guate-	Hon-			Vene-
	States	Canada			<u>tina</u>	<u>Bolivia</u>	<u>Brazil</u>	<u>mala</u>	duras	Mexico	Peru	zuela
Completely Agree	9	5			20	43	15	55	41	29	44	46
Mostly Agree	23	14			32	40	25	30	39	42	34	26
Mostly Disagree	29	29			15	8	18	7	8	12	10	13
Completely Disagree	23	33			16	2	18	3	3	4	5	12
Don't know/Refused	<u>16</u>	<u>20</u>			<u>17</u>	<u>6</u>	24	<u>4</u>	<u>9</u>	<u>13</u>	<u>7</u>	<u>3</u>
	100	101			100	99	100	99	100	100	100	100
	WEST I	EUROPE			_		EAST E	UROPE	E			
	Great			German			Bul-	Czech			Slovak	
	Britain	<u>France</u>	<u>Italy</u>	<u>Total</u>	FRG	<u>GDR</u>	garia	Repub.	Poland	Russia	Repub.	<u>Ukraine</u>
Completely Agree	10	5	13	9	8	11	25	10	19	26	11	10
Mostly Agree	28	20	29	24	25	19	29	24	40	37	31	15
Mostly Disagree	29	30	25	23	23	23	13	35	19	14	33	26
Completely Disagree	26	41	17	39	39	41	6	23	8	4	18	36
Don't know/Refused	<u>7</u>	<u>4</u>	<u>17</u>	<u>5</u>	<u>5</u>	<u>6</u>	<u>26</u>	<u>9</u>	<u>14</u>	<u>19</u>	<u>6</u>	<u>13</u>
	100	100	101	100	100	100	99	101	100	100	99	100
	AFRICA	4										
	Angola		Ivory					South	Tan-			
	(Luanda)	<u>Ghana</u>	Coast	Kenya	Mali	Nigeria	Senegal	Africa	zania	<u>Uganda</u>		
Completely Agree	5	15	16	13	36	38	31	42	15	26		
Mostly Agree	12	17	18	6	21	29	26	24	15	18		
Mostly Disagree	13	16	22	17	10	8	18	9	10	8		
Completely Disagree	6	20	39	40	6	6	10	11	20	20		
Don't know/Refused	<u>64</u>	<u>33</u>	4	<u>24</u>	27	19	<u>15</u>	<u>15</u>	<u>40</u>	28		
	100	101	99	100	100	100	100	101	100	100		
	ASIA											
	Bangla-			Indo-		Phili-	South	Viet-				
	desh	China	<u>India</u>	nesia	<u>Japan</u>	ppines	Korea	nam				
Completely Agree	54	N/A	60	10	23	36	22	N/A				
Mostly Agree	14		13	36	27	43	41					
Mostly Disagree	7		3	33	26	13	20					
Completely Disagree	5		5	16	14	2	2					
Don't know/Refused	<u>21</u>		<u>19</u>	<u>5</u>	<u>11</u>	<u>6</u>	<u>14</u>					
	101		100	100	101	100	99					
	MIDDL	E EAST	AND C	<u>ONFL</u> IC	T ARE							
	Egypt		Leb-	Paki-		Uzbek-	•					
	(Cairo)	<u>Jordan</u>	anon	stan	Turkey	<u>istan</u>		Note: D	ata basec	d on natio	nal samp	les except:
Completely Agree	17	17	39	51	40	22				Brazil, C	, ,	ypt,
3.6 (1.4	1.0	2.2	2.2	1.0				C	. 1 . TT	1 T	C. T. 1.	• .



Mostly Agree

Mostly Disagree

Completely Disagree

Don't know/Refused

T-61

22

16

16

<u>24</u>

100

details.

23

9

14

<u>14</u>

16

3

1

<u>29</u>

Guatemala, Honduras, India, Indonesia,

Venezuela and Vietnam (predominantly

urban). See Methodological Appendix for

Ivory Coast, Mali, Pakistan, Senegal,

32

33

18

0

100

18

15

25

<u>25</u>

32

12

10

7

100

Q.37 Here is a list of statements. For each one, please tell me whether you completely agree, mostly agree, mostly disagree or completely disagree with it. [SHOW CARD]

We should restrict and control entry of people into our country more than we do now

<u>33</u>

	NORTH AMERICA LATIN AMERICA											
	United			•	Argen-			Guate-	Hon-			Vene-
	States	Canada			tina	Bolivia	Brazil	mala	duras	Mexico	Peru	zuela
Completely Agree	46	33			38	38	27	52	42	31	30	55
Mostly Agree	35	36			36	41	36	31	45	45	39	30
Mostly Disagree	12	21			10	11	16	10	5	17	17	11
Completely Disagree	4	9			11	3	13	3	3	3	4	4
Don't know/Refused	<u>2</u>	<u>2</u>			<u>5</u>	<u>7</u>	<u>8</u>	<u>4</u>	<u>5</u>	<u>4</u>	10	<u>0</u>
	99	101			100	100	100	100	100	100	100	100
	WEST I	EUROPE					EAST I	EUROPE	E			
	Great			German	- .V		Bul-	Czech			Slovak	
	Britain	France	Italy	Total	FRG	GDR	garia	Repub.	Poland	Russia	Repub.	Ukraine
Completely Agree	47	40	48	29	27	37	15	49	16	34	36	29
Mostly Agree	33	35	32	38	38	37	33	34	44	38	38	33
Mostly Disagree	12	14	12	19	20	14	20	13	25	15	19	19
Completely Disagree	5	10	5	12	13	9	12	5	5	4	6	16
Don't know/Refused	<u>3</u>	<u>1</u>	<u>3</u>	<u>2</u>	<u>2</u>	<u>3</u>	<u>20</u>	0	10	9	<u>1</u>	<u>3</u>
	100	100	100	100	100	100	100	101	100	100	100	100
	AFRICA	4										
	Angola	-	Ivory					South	Tan-		1	
	(Luanda)	Ghana	Coast	Kenya	Mali	Nigeria	Senegal		zania	Uganda		
Completely Agree	36	45	76	49	57	42	43	67	37	35		
Mostly Agree	42	35	17	30	33	31	34	20	27	30		
Mostly Disagree	9	10	4	11	5	13	17	4	17	15		
Completely Disagree	4	5	3	7	4	12	6	7	10	15		
Don't know/Refused	9	<u>5</u>	0	4	1	3	0	2	9	<u>5</u>		
	100	100	100	101	100	101	100	100	100	100		
	ASIA											
	Bangla-			Indo-		Phili-	South	Viet-	•			
	desh	China	India	nesia	Japan	ppines	Korea	nam				
Completely Agree	33	N/A	56	33	20	41	7	N/A				
Mostly Agree	19	14/11	14	47	23	42	30	1,171				
Mostly Disagree	6		3	16	40	12	46					
Completely Disagree	6		5	3	13	2	11					
Don't know/Refused	36		22	1	4	3	6					
	100		100	100	100	100	100					
	MIDDI	E EAST .	AND C	ONFLIC	T AREA							
	Egypt		Leb-	Paki-		Uzbek-						
	(Cairo)	<u>Jordan</u>	anon	stan	Turkey	istan						les except:
Completely Agree	35	20	45	33	56	41		Angola,	Bolivia,	Brazil, C	hina, Eg	ypt,
Mostly Agree	29	28	38	21	23	27		Guatem	ala, Hon	duras, Inc	lia, Indoi	nesia,
3.6 d D:				_	_					. D 1		1



Mostly Disagree

Completely Disagree

Don't know/Refused

<u>5</u>

Ivory Coast, Mali, Pakistan, Senegal,

details.

Venezuela and Vietnam (predominantly

urban). See Methodological Appendix for

Q.38 What kind of marriage do you think is the more satisfying way of life, number 1 or number 2? [SHOW CARD]

	NORTH	AMERI	CA		LATIN	AMERI	CA					
	United			-	Argen-		-	Guate-	Hon-			Vene-
	States	Canada			tina	Bolivia	Brazil	mala	duras	Mexico	Peru	zuela
One where the husband provides for the												
family and the wife takes care of the	37	26			35	18	21	36	30	32	13	17
house and children												
One where the husband and wife both												
have jobs and both take care of the	58	66			63	81	78	64	69	68	86	83
house and children												
Don't know/Refused	<u>5</u>	<u>8</u>			<u>2</u>	<u>1</u>	<u>1</u>	0	<u>1</u>	<u>0</u>	<u>1</u>	<u>0</u>
	100	100			100	100	100	100	100	100	100	100
		EUROPE				,		EUROPE	2			
	Great			German			Bul-	Czech			Slovak	
	<u>Britain</u>	France	<u>Italy</u>	<u>Total</u>	FRG	<u>GDR</u>	garia	Repub.	Poland	Russia	Repub.	<u>Ukraine</u>
One where the husband provides for the						_						
family and the wife takes care of the	23	13	24	18	20	7	23	28	39	42	25	36
house and children												
One where the husband and wife both	71	0.6	7.4	0.0	77	0.2	7.4	70	60	5.0	7.4	64
have jobs and both take care of the	71	86	74	80	77	93	74	70	60	56	74	64
house and children		1	2	2	2	0	2	2	1	2	1	0
Don't know/Refused	<u>6</u> 100	1 100	<u>2</u> 100	<u>2</u>	<u>3</u> 100	<u>0</u>	<u>2</u> 99	<u>3</u> 101	<u>1</u> 100	<u>2</u>	$\frac{1}{100}$	<u>0</u> 100
	100	100	100	100	100	100	99	101	100	100	100	100
	AFRICA											
	Angola		Ivory					South	Tan-			
	(Luanda)	Ghana	Coast	Kenya	Mali	Nigeria	Senegal			Uganda		
One where the husband provides for the												
family and the wife takes care of the	12	14	11	20	36	19	17	20	25	20		
house and children												
One where the husband and wife both												
have jobs and both take care of the	87	84	89	78	63	80	83	80	72	79		
house and children												
Don't know/Refused	<u>1</u>	2	0	2	1	<u>1</u>	0	0	<u>3</u>	<u>1</u>		
	100	100	100	100	100	100	100	100	100	100		
	ASIA			Indo-		Phili-	South	Viet-				
	Bangla- desh	China	India		Ionon							
One where the husband provides for the		Cillia	muia	nesia	<u>Japan</u>	ppines	Korea	<u>nam</u>				
family and the wife takes care of the	45	12	36	46	32	37	34	8				
house and children	43	12	30	40	32	31	34	0				
One where the husband and wife both												
have jobs and both take care of the	55	87	63	54	66	62	65	91				
house and children	55	07	05	51	00	02	0.5	71				
Don't know/Refused	<u>0</u>	1	1	<u>0</u>	<u>2</u>	<u>0</u>	<u>1</u>	1				
Don't mio Witterapea	100	100	100	100	100	<u>9</u> 9	100	100				
	MIDDL	E EAST	AND C		T AREA		-					
	Egypt		Leb-	Paki-		Uzbek-						
	(Cairo)	<u>Jordan</u>	anon	stan	Turkey	<u>istan</u>						les except:
One where the husband provides for the										Brazil, C		
family and the wife takes care of the	66	62	35	63	29	42				duras, Ind		
house and children								-		i, Pakista	_	
One where the husband and wife both										ietnam (p		-
have jobs and both take care of the	34	37	64	34	69	58			See Metl	hodologic	al Appe	ndix for
house and children	_	_		_	_	_		details.				
Don't know/Refused	0	0	1	3	2	0						
	100	99	100	100	100	100						



Q.39 Which one of these comes closest to your opinion, number 1 or number 2? [SHOW CARD]

_	NORTH	AMERI	CA		LATIN	AMERI	CA					
	United			_	Argen-	- · · ·		Guate-	Hon-		_	Vene-
	States	Canada			<u>tina</u>	<u>Bolivia</u>	<u>Brazil</u>	<u>mala</u>	<u>duras</u>	Mexico	<u>Peru</u>	<u>zuela</u>
#1 – it is not necessary to believe in God to be moral and have good values	40	68			47	27	20	15	14	38	29	37
#2 – it is necessary to believe in God to be moral and have good values	58	30			52	72	80	85	86	61	70	63
Don't know/Refused	<u>2</u>	<u>3</u>			1	<u>1</u>	<u>0</u>	<u>1</u>	0	<u>1</u>	<u>1</u>	<u>0</u>
	100	101			100	100	100	101	100	100	100	100
	WEST F	UROPE					EAST F	UROPE	2			
•	Great			Germany			Bul-	Czech	•		Slovak	
	Britain	France	<u>Italy</u>	Total	FRG	<u>GDR</u>	garia	Repub.	Poland	Russia	Repub.	<u>Ukraine</u>
#1 – it is not necessary to believe in God to be moral and have good values	73	86	70	66	63	79	59	85	60	72	53	37
#2 – it is necessary to believe in God to be moral and have good values	25	13	27	33	36	20	33	13	38	26	46	61
Don't know/Refused	<u>2</u>	<u>1</u>	<u>3</u>	<u>1</u>	<u>1</u>	<u>1</u>	<u>8</u>	<u>2</u>	<u>2</u>	<u>2</u>	<u>1</u>	<u>2</u>
	100	100	100	100	100	100	100	100	100	100	100	100
	AFRICA	\										
	Angola (Luanda)	Ghana	Ivory Coast	Kenya	Mali	Nigeria	Senegal	South Africa	Tan- zania	<u>Uganda</u>		
#1 – it is not necessary to believe in God to be moral and have good values	29	17	28	8	28	15	7	18	15	16		
#2 – it is necessary to believe in God to be moral and have good values	69	81	72	92	71	85	93	81	83	84		
Don't know/Refused	1	<u>2</u>	<u>0</u>	<u>0</u>	1	<u>0</u>	<u>0</u>	1	<u>2</u>	<u>0</u>		
	99	100	100	100	100	100	100	100	100	100		
	ASIA											
•	Bangla-			Indo-		Phili-	South	Viet-				
	desh	China	<u>India</u>	nesia	Japan	ppines	Korea	nam				
#1 – it is not necessary to believe in God to be moral and have good values	13	N/A	11	1	66	8	40	N/A				
#2 – it is necessary to believe in God to be moral and have good values	86		88	99	29	92	56					
Don't know/Refused	1		1	<u>0</u>	<u>5</u>	<u>0</u>	<u>4</u>					
	100		100	100	100	100	100					
	MIDDL	E EAST .	AND C	ONFLIC	ΓAREA	Λ.						
•	Egypt		Leb-	Paki-		Uzbek-	ı					
	(Cairo)	<u>Jordan</u>	anon	stan	Turkey	istan						
#1 – it is not necessary to believe in God to be moral and have good values	N/A	N/A	N/A	7	15	25		Angola,	Bolivia,	on nation Brazil, C luras, Ind	hina, Egy	
#2 – it is necessary to believe in God to be moral and have good values				89	84	74		Ivory Co Venezue	oast, Mal ela and V	i, Pakista ietnam (p	n, Senega predomin	al, antly
Don't know/Refused				<u>4</u> 100	100	1 100		urban). details.	See Met	nodologic	al Apper	ndix for



Q.40 And which one of these comes closer to your opinion, number 1 or number 2? [SHOW CARD]

	NORTH	AMERI	CA		LATIN	AMERI	CA					
	United				Argen-			Guate-	Hon-			Vene-
	<u>States</u>	<u>Canada</u>			<u>tina</u>	Bolivia	<u>Brazil</u>	<u>mala</u>	<u>duras</u>	Mexico	<u>Peru</u>	<u>zuela</u>
#1 – Homosexuality is a way of life that should be accepted by society	51	69			66	55	54	44	41	54	45	46
#2 – Homosexuality is a way of life that should not be accepted by society	42	26			26	40	42	50	55	39	49	51
Don't know/Refused	<u>6</u>	<u>5</u>			<u>8</u>	<u>5</u>	<u>4</u>	<u>7</u>	<u>4</u>	<u>7</u>	<u>6</u>	<u>3</u>
	99	100			100	100	100	101	100	100	100	100
	WEST E	UROPE					EAST F	EUROPE	C			
	Great			Germany	Į		Bul-	Czech			Slovak	
	<u>Britain</u>	<u>France</u>	<u>Italy</u>	Total	FRG	<u>GDR</u>	garia	Repub.	Poland	Russia	Repub.	<u>Ukraine</u>
#1 – Homosexuality is a way of life that should be accepted by society	74	77	72	83	83	83	37	83	40	22	68	17
#2 – Homosexuality is a way of life that should not be accepted by society	22	21	20	15	15	14	36	16	48	60	30	77
Don't know/Refused	<u>3</u> 99	<u>2</u> 100	<u>8</u> 100	<u>2</u> 100	<u>2</u> 100	<u>3</u> 100	<u>27</u> 100	100	12 100	18 100	<u>2</u> 100	<u>6</u> 100
	AFRICA											
	Angola	_	Ivory					South	Tan-			
	(Luanda)	<u>Ghana</u>	Coast	Kenya	<u>Mali</u>	<u>Nigeria</u>	Senegal	Africa	<u>zania</u>	<u>Uganda</u>		
#1 – Homosexuality is a way of life that should be accepted by society	30	4	15	1	3	4	2	33	N/A	4		
#2 – Homosexuality is a way of life that should not be accepted by society	62	93	84	99	96	95	98	63		95		
Don't know/Refused	<u>8</u>	<u>2</u>	<u>0</u>	<u>0</u>	1	<u>1</u>	<u>0</u>	<u>4</u>		<u>1</u>		
	100	99	99	100	100	100	100	100		100		
	ASIA											
	Bangla-			Indo-		Phili-	South	Viet-				
	desh	China	<u>India</u>	nesia	<u>Japan</u>	ppines	Korea	nam				
#1 – Homosexuality is a way of life that should be accepted by society	7	N/A	7	5	54	64	25	13				
#2 – Homosexuality is a way of life that should not be accepted by society	87		63	93	34	33	69	84				
Don't know/Refused	<u>6</u>		<u>30</u>	<u>2</u>	<u>11</u>	<u>3</u>	<u>6</u>	<u>3</u>				
	100		100	100	99	100	100	100				
	MIDDL	E EAST			T AREA							
	Egypt (Cairo)	Jordan	Leb-	Paki-	Turkey	Uzbek-						
#1 – Homosexuality is a way of life that should be accepted by society	N/A	12	<u>anon</u> 21	stan 9	22	istan 10				l on nation Brazil, C		les except:
#2 – Homosexuality is a way of life that		88	76	56	66	66		Guatema Ivory Co	ala, Hono oast, Mal	duras, Ind i, Pakista	ia, Indon n, Seneg	esia, al,
should not be accepted by society										ietnam (p		
Don't know/Refused		<u>0</u> 100	<u>3</u> 100	3 <u>5</u> 100	12 100	2 <u>4</u> 100		details.	see Met	hodologic	ai Appei	iuix ior

Note: Question not permitted in China, Egypt or Tanzania



Here is a list of things that you can and cannot do in some countries. How important is it to you to live in a country where (read from list below)? Is it very important, somewhat important, not too important or not important at all? [SHOW CARD]

you can openly say what you think and can criticize the (state or government)

	NORTH	I AMERI	CA		LATIN	AMERI	CA					
	United				Argen-			Guate-	Hon-			Vene-
	States	Canada			tina	Bolivia	Brazil	mala	duras	Mexico	Peru	zuela
Very important	78	N/A			75	51	71	78	75	62	67	71
Somewhat important	15				18	34	20	16	19	28	24	24
Not too important	3				3	8	6	3	4	8	5	4
Not important at all	3				2	2	2	2	2	1	2	1
Don't know/Refused	1				1	<u>5</u>	1	<u>1</u>	0	<u>1</u>	2	0
	100				99	100	100	100	100	100	100	100
	WEST I	EUROPE					EAST I	EUROPE	E			
	Great			Germany	y		Bul-	Czech			Slovak	,
	Britain	France	<u>Italy</u>	Total	FRG	<u>GDR</u>	garia	Repub.	Poland	Russia	Repub.	<u>Ukraine</u>
Very important	N/A	N/A	N/A	81	84	70	48	65	55	30	58	59
Somewhat important				16	14	23	38	24	35	46	26	29
Not too important				2	1	5	8	8	4	16	12	8
Not important at all				1	1	1	3	3	1	6	3	2
Don't know/Refused				0	0	1	4	<u>1</u>	<u>5</u>	<u>2</u>	1	1
				100	100	100	101	101	100	100	100	99
	AFRICA	1										
	Angola		Ivory					South	Tan-			
	(Luanda)	Ghana	Coast	Kenya	Mali	Nigeria	Senegal	Africa	zania	Uganda		
Very important	56	73	82	68	79	68	71	68	56	73		
Somewhat important	17	19	14	19	17	21	22	15	25	15		
Not too important	7	5	3	6	3	7	5	9	11	7		
Not important at all	9	1	0	7	0	4	1	6	5	5		
Don't know/Refused	11	<u>2</u>	0	0	0	0	1	<u>2</u>	4	1		
	100	100	99	100	99	100	100	100	101	101		
	ASIA											
	Bangla-			Indo-		Phili-	South	Viet-	•			
	desh	China	<u>India</u>	nesia	Japan	ppines	Korea	nam				
Very important	81	N/A	64	56	N/A	65	57	N/A				
Somewhat important	9		16	32		27	39					
Not too important	2		2	9		6	3					
Not important at all	0		4	1		1	0					
Don't know/Refused	8		13	<u>1</u>		1	0					
	100		99	99		100	99					
	MIDDL	E EAST	AND C	ONFLIC'	T ARE	4						
	Egypt		Leb-	Paki-		Uzbek-	1					
	(Cairo)	<u>Jordan</u>	anon	stan	Turkey			Note: D	ata basec	d on natio	nal samn	les except:
Very important	N/A	32	67	63	83	42				Brazil, C	-	-
Somewhat important	14/11	21	25	16	9	37				duras, Ind	, ,	
Not too important		29	7	2	2	13				li, Pakista		
Not important at all		17	1	2	2	7		-		ietnam (¡	_	
Don't know/Refused		17 1	0	17	4	<u>2</u>				hodologic		
Don't Know/Ketuseu		100	100	100	100	<u> </u>		1.4.11	Sec Ivici	nouologi	и пррс	101



100

100

100

100

101

details.

Q.41 Here is a list of things that you can and cannot do in some countries. How important is it to you to live in a country where (read from list below)? Is it very important, somewhat important, not too important or not important at all? [SHOW CARD]

honest elections are held regularly with a choice of at least two political parties

	NORTH	AMERI	CA	_	LATIN	AMERI	CA					
	United			_	Argen-			Guate-	Hon-			Vene-
	States	Canada			<u>tina</u>	Bolivia	<u>Brazil</u>	<u>mala</u>	duras	Mexico	<u>Peru</u>	<u>zuela</u>
Very important	84	N/A			78	49	69	72	64	67	65	64
Somewhat important	11				17	36	20	21	28	25	27	26
Not too important	1				3	9	7	4	7	5	4	6
Not important at all	2				1	1	2	*	1	2	1	4
Don't know/Refused	<u>1</u>				1	<u>5</u>	<u>2</u>	<u>3</u>	0	1	<u>3</u>	0
	99				100	100	100	100	100	100	100	100
	WFST I	EUROPE					FASTI	UROPI	7			
	Great	ZCROIL		German	- NV		Bul-	Czech			Slovak	
	Britain	France	Italy	Total	FRG	GDR	garia	Repub.	Poland	Russia	Repub.	Ukraine
Very important	N/A	N/A	N/A	79	83	65	51	71	56	37	73	64
Somewhat important	11/11	11/11	11/71	15	12	28	33	20	34	40	18	24
Not too important				3	3	28	6	6	3	16	7	9
Not important at all				2	2	4	4	3	1	5	1	3
Don't know/Refused				0	<u>0</u>	-	6					
Don't know/Refused				<u>0</u> 99	100	<u>1</u> 100	_	<u>1</u> 101	<u>5</u> 99	<u>3</u> 101	<u>0</u> 99	101
				99	100	100	100	101	99	101	99	101
	AFRICA	1									•	
	Angola		Ivory					South	Tan-			
	(Luanda)	<u>Ghana</u>	Coast	Kenya	<u>Mali</u>	<u>Nigeria</u>	Senegal	<u>Africa</u>	zania	<u>Uganda</u>		
Very important	53	58	84	85	82	75	87	67	62	79		
Somewhat important	18	27	12	12	15	17	11	20	24	13		
Not too important	9	10	3	2	2	7	1	6	8	5		
Not important at all	10	3	0	1	1	1	0	5	2	3		
Don't know/Refused	<u>10</u>	<u>2</u>	<u>0</u>	<u>0</u>	<u>0</u>	<u>0</u>	<u>1</u>	<u>2</u>	<u>3</u>	<u>0</u>		
	100	100	99	100	100	100	100	100	99	100		
	ASIA											
	Bangla-			Indo-		Phili-	South	Viet-	•			
	desh	China	<u>India</u>	nesia	Japan	ppines	Korea	nam				
Very important	71	N/A	64	40	N/A	77	43	N/A				
Somewhat important	16		13	37		20	47					
Not too important	4		3	16		2	7					
Not important at all	1		4	5		1	1					
Don't know/Refused	8		16	<u>2</u>		0	<u>2</u>					
	100		100	100		100	100					
	MIDDI	E EAST .	AND C	ONFLIC	T ARE							
	Egypt		Leb-	Paki-	/	Uzbek-						
	(Cairo)	Jordan	anon	stan	Turkey			Note: D	ata basec	d on natio	nal samn	les except:
Very important	N/A	28	71	46	75	42				Brazil, C	_	-
Somewhat important	14/11	37	23	25	15	35				duras, Inc		
Northe what important		27	23	23	13	10				uuras, mic		.1



Not too important

Not important at all

Don't know/Refused

23

11

 $\frac{1}{100}$

4

1

1

100

5

3

21

100

3

1

<u>6</u>

100

12

6

100

Ivory Coast, Mali, Pakistan, Senegal, Venezuela and Vietnam (predominantly

details.

urban). See Methodological Appendix for

Q.41 Here is a list of things that you can and cannot do in some countries. How important is it to you to live in a country where (read from list below)? Is it very important, somewhat important, not too important or not important at all? [SHOW CARD]

there is a judicial system that treats everyone in the same way

	NORTH	I AMERI	CA		LATIN	AMERI	CA						
	United			_	Argen-			Guate-	Hon-			Vene-	
	States	Canada			tina	Bolivia	Brazil	mala	duras	Mexico	Peru	zuela	
Very important	89	N/A			84	56	84	77	75	66	78	69	
Somewhat important	8				12	31	11	18	20	21	17	22	
Not too important	1				1	6	2	3	4	7	2	5	
Not important at all	1				1	1	1	1	*	4	1	3	
Don't know/Refused	1				1	6	2	1	1	<u>2</u>	2	0	
Bon vimowiterasca	100				99	100	100	100	100	100	100	99	
	WEST EUROPE EAST EUROPE												
	Great			German	v		Bul-	Czech			Slovak		
	Britain	France	<u>Italy</u>	Total	FRG	GDR	garia	Repub.	Poland	Russia	Repub.	Ukraine	
Very important	N/A	N/A	N/A	87	87	84	79	84	69	68	81	82	
Somewhat important				11	11	14	14	11	23	29	12	13	
Not too important				1	1	2	1	3	3	2	5	4	
Not important at all				1	1	*	1	1	1	0	1	1	
Don't know/Refused				0	0	0	<u>5</u>	1	<u>4</u>	<u>1</u>	<u>1</u>	1	
				100	100	100	100	100	100	100	100	101	
	AFRICA	4											
	Angola		Ivory					South	Tan-				
	(Luanda)	Ghana	Coast	Kenya	Mali	Nigeria	Senegal	Africa	zania	Uganda			
Very important	51	72	85	88	80	68	91	76	71	85			
Somewhat important	16	19	12	10	11	22	7	16	20	12			
Not too important	11	5	2	1	5	6	1	5	3	2			
Not important at all	13	1	1	1	2	2	0	2	2	1			
Don't know/Refused	<u>9</u>	<u>3</u>	0	0	<u>2</u>	1	1	<u>1</u>	<u>4</u>	0			
	100	100	100	100	100	99	100	100	100	100			
	ASIA												
	Bangla-			Indo-		Phili-	South	Viet-	-				
	desh	China	India	nesia	Japan	ppines	Korea	nam					
Very important	89	N/A	71	76	N/A	70	59	80					
Somewhat important	8		11	22		26	36	18					
Not too important	1		2	2		3	4	2					
Not important at all	1		3	*		1	*	0					
Don't know/Refused	<u>1</u>		13	0		1	1	<u>0</u>					
	100		100	100		101	100	100					
	MIDDL	E EAST	AND C	ONFLIC	T AREA	1							
	Egypt		Leb-	Paki-		Uzbek-	-						
	(Cairo)	<u>Jordan</u>	anon	stan	Turkey	istan		Note: D	ata basec	d on natio	nal samp	les except:	
Very important	N/A	33	81	62	88	69		Angola,	Bolivia,	Brazil, C	hina, Eg	ypt,	
Somewhat important		27	17	16	6	26		Guatem	ala, Hon	duras, Inc	lia, Indor	nesia,	
37		2.2		•		•		I C		C. D. I		.1	



33

7

0

100

1

0

1

100



Not too important

Not important at all

Don't know/Refused

3

3

<u>15</u>

1

0

2

1

100

details.

Ivory Coast, Mali, Pakistan, Senegal,

Venezuela and Vietnam (predominantly

urban). See Methodological Appendix for

Q.41 Here is a list of things that you can and cannot do in some countries. How important is it to you to live in a country where (read from list below)? Is it very important, somewhat important, not too important or not important at all? [SHOW CARD]

d. the military is under the control of civilian leaders

	NORTH	AMERI	arca												
	United	· · · · · · · · · · · · · · · · · · ·		-	Argen-	711111111		Guate-	Hon-			Vene-			
	States	Canada			tina	Bolivia	Brazil	mala	duras	Mexico	Peru	zuela			
Very important	45	N/A			48	27	41	52	48	41	38	40			
Somewhat important	27	1,711			21	43	24	24	27	39	36	31			
Not too important	7				12	19	17	12	13	9	15	17			
Not important at all	12				8	3	11	7	7	3	6	10			
Don't know/Refused	9				11	8	7	<u>5</u>	<u>5</u>	8	<u>6</u>	<u>2</u>			
	100				100	100	100	100	100	100	101	100			
	WEST I	EUROPE			EAST EUROPE										
	Great			Germany	7		Bul-	Czech			Slovak				
	Britain	France	<u>Italy</u>	Total	FRG	GDR	garia	Repub.	Poland	Russia	Repub.	<u>Ukraine</u>			
Very important	N/A	N/A	N/A	44	44	42	21	33	29	20	34	38			
Somewhat important				27	26	30	25	32	32	33	28	29			
Not too important				18	19	15	18	21	16	21	25	17			
Not important at all				8	8	8	8	11	7	13	10	8			
Don't know/Refused				<u>3</u>	<u>3</u>	<u>4</u>	<u> 26</u>	<u>4</u>	<u>16</u>	<u>14</u>	<u>3</u>	<u>8</u>			
				100	100	99	98	101	100	101	100	100			
	AFRICA	\													
	Angola		Ivory					South	Tan-		ı				
	(Luanda)	Ghana	Coast	Kenya	Mali	Nigeria	Senegal	Africa	zania	<u>Uganda</u>					
Very important	22	51	67	62	71	58	66	39	40	55					
Somewhat important	11	24	19	15	21	24	24	25	26	18					
Not too important	14	11	10	9	3	12	6	12	14	13					
Not important at all	37	8	4	7	3	5	3	16	9	12					
Don't know/Refused	<u>16</u>	<u>7</u>	0	<u>7</u>	<u>2</u>	<u>1</u>	<u>1</u>	8	<u>12</u>	<u>2</u>					
	100	101	100	100	100	100	100	100	101	100					
	ASIA														
	Bangla-			Indo-		Phili-	South	Viet-	•						
	desh	China	<u>India</u>	nesia	<u>Japan</u>	ppines	Korea	nam							
Very important	43	N/A	47	22	N/A	38	18	60							
Somewhat important	14		13	41		35	45	31							
Not too important	2		5	29		20	22	4							
Not important at all	5		8	4		4	5	1							
Don't know/Refused	<u>36</u>		27	<u>4</u>		<u>2</u>	10	<u>4</u>							
	100		100	100		99	100	100							
	MIDDL	E EAST	AND C	ONFLIC'	T AREA	<u> </u>									
	Egypt		Leb-	Paki-		Uzbek-	•								
	(Cairo)	<u>Jordan</u>	anon	stan	Turkey	istan		Note: Da	ata basec	l on natio	nal samp	les except:			
Very important	N/A	22	22	32	59	47		Angola,	Bolivia,	Brazil, C	hina, Eg	ypt,			
Somewhat important		24	21	20	12	31		_		duras, Inc	_				
Not too important		20	26	O	0	10		Ivory Co	oost Mol	i Dolaicto	n Sanaa	ol.			



Not too important

Not important at all

Don't know/Refused

9 9

11

10

6

Ivory Coast, Mali, Pakistan, Senegal,

details.

Venezuela and Vietnam (predominantly

urban). See Methodological Appendix for

29

24

0

26

21

<u>9</u> 99 8

8

<u>32</u>

Here is a list of things that you can and cannot do in some countries. How important is it to you to live in a country where (read from list below)? Is it very important, somewhat important, not too important or not important at all? [SHOW CARD]

the media can report the news without (state or government) censorship

	NORTH	AMERI	CA		LATIN	AMERI	CA					
	United			-	Argen-			Guate-	Hon-			Vene-
	States	Canada			tina	Bolivia	Brazil	mala	duras	Mexico	Peru	<u>zuela</u>
Very important	67	N/A			72	49	59	78	65	62	69	68
Somewhat important	22				20	36	26	16	28	30	20	24
Not too important	4				3	8	8	4	4	6	6	4
Not important at all	4				2	1	4	1	1	1	1	3
Don't know/Refused	<u>3</u>				<u>3</u>	5	<u>3</u>	<u>2</u>	2	<u>1</u>	<u>4</u>	1
	100				100	99	100	101	100	100	100	100
	WEST I	EUROPE					EAST I	UROPI	E			
	Great			German	V		Bul-	Czech			Slovak	
	Britain	France	Italy	Total	FRG	GDR	garia	Repub.	Poland	Russia	Repub.	Ukraine
Very important	N/A	N/A	N/A	62	65	51	56	71	50	31	66	64
Somewhat important				25	24	29	29	19	37	44	20	25
Not too important				8	6	14	5	7	7	14	9	7
Not important at all				4	4	5	1	2	1	6	4	2
Don't know/Refused				1	<u>1</u>	1	<u>9</u>	<u>1</u>	<u>6</u>	<u>5</u>	1	<u>2</u>
				100	100	100	100	100	101	100	100	100
	AFRICA											
	Angola		Ivory					South	Tan-			
	(Luanda)	Ghana	Coast	Kenya	Mali	Nigeria	Senegal		zania	Uganda		
Very important	51	65	61	74	68	69	53	59	42	66		
Somewhat important	22	24	24	15	20	20	28	20	24	18		
Not too important	12	6	11	7	8	5	12	10	17	7		
Not important at all	5	1	4	4	2	5	6	9	8	7		
Don't know/Refused	10	4	0	0	<u>2</u>	1	1	2	9	<u>2</u>		
Bon (mio Witterdood	100	100	100	100	100	100	100	100	100	100		
	ASIA											
	Bangla-			Indo-		Phili-	South	Viet-	•			
	desh	China	India	nesia	Japan	ppines	Korea	nam				
Very important	64	N/A	41	40	N/A	47	48	N/A				
Somewhat important	17		14	43		34	40					
Not too important	2		9	12		13	9					
Not important at all	0		8	4		4	1					
Don't know/Refused	<u>17</u>		28	<u>1</u>		<u>2</u>	<u>2</u>					
	100		100	100		100	100					
	MIDDL	E EAST	AND C	ONFLIC	T AREA	A						
	Egypt		Leb-	Paki-		Uzbek-	•					
	(Cairo)	<u>Jordan</u>	anon	stan	Turkey	istan		Note: D	ata basec	l on natio	nal samp	les except:
Very important	N/A	35	57	38	68	44		Angola,	Bolivia,	Brazil, C	hina, Eg	ypt,
Somewhat important		28	29	21	16	36		Guatem	ala, Hon	duras, Ind	lia, Indor	nesia,
Not too important		24	9	7	6	11				i, Pakista		
Not important at all		12	4	5	3	5		-		ietnam (¡		
Dan't Imayy/Dafusad		1	1	20	7	4				hodologi		



Don't know/Refused

T-70

100

3 7

100

<u>28</u> 99

1

100

1

100

details.

urban). See Methodological Appendix for

Q.41 Here is a list of things that you can and cannot do in some countries. How important is it to you to live in a country where (read from list below)? Is it very important, somewhat important, not too important or not important at all? [SHOW CARD]

f. you can practice your religion freely

Very important		NORTH	AMERI	CA	_	LATIN	AMERI	CA					
Very important		United			_	Argen-			Guate-	Hon-			Vene-
Somewhat important Commentation Commentation		States	Canada			<u>tina</u>	Bolivia	Brazil	<u>mala</u>	duras	Mexico	Peru	zuela
Not to important at all	Very important	93	N/A			78	50	78	85	76	73	71	71
Not important at all 0	Somewhat important	6				18	36	16	12	21	23	22	26
Pon't know/Refused Q 100	Not too important	1				2	8	4	1	3	3	4	3
Note	Not important at all	0				1	1	1	0	*	1	1	1
Part	Don't know/Refused	<u>0</u>				<u>1</u>	<u>5</u>	<u>1</u>	<u>1</u>	<u>0</u>	<u>0</u>	<u>2</u>	<u>0</u>
Very important N/A N/A N/A S8 G3 42 49 49 62 35 60 55		100				100	100	100	99	100	100		101
Part		WEST I	EUROPE					EAST I	EUROPE	C			
Name					German	- IV						Slovak	
Very important N/A N/A N/A S8 63 42 49 49 62 35 60 55			France	Italy			GDR			Poland	Russia		Ukraine
Somewhat important Not ion important Not important at all Not ion important to important to important to important to important to important at all Not important to importa	Very important												
Not too important Not important at all Not important at all South Individual at all South Individual		1 1/1 1	1,711	11/11									
Not important at all Don't know/Refused													
Non't know/Refused Landa										-			
Not too important at all AFRICA Fundamental AFRICA Angola Coast Kenya Mali Nigeria Senegal Africa Zania Uganda Uganda Coast Kenya Mali Nigeria Senegal Africa Zania Uganda Coast Coast Kenya Mali Nigeria Senegal Africa Zania Uganda Coast Coast Coast Kenya Mali Nigeria Senegal Africa Zania Uganda Coast Coa													
Not too important Parish	2 on vinio witeruseu					_				_			
Not too important China India					100	100	100	101	100	100	100	101	100
Clauanda Ghana Coast Kenya Mali Nigeria Senegal Africa zania Uganda			1									ı	
Very important 57 71 90 86 87 85 97 85 80 88 Somewhat important 22 20 8 7 10 12 1 11 14 8 Not important 9 4 2 3 2 2 1 1 2 2 Not important at all 4 4 0 4 1 0 1 2 2 2 Don't know/Refused 9 2 0 0 0 0 0 1 2 2 0 ASIA Bangla- desh China logic India nesia logic Japan pines Korea nam Name Name<		Angola		Ivory						Tan-			
Somewhat important 22 20 8 7 10 12 1 11 14 8		(Luanda)	<u>Ghana</u>	Coast	<u>Kenya</u>	<u>Mali</u>	<u>Nigeria</u>	Senegal	<u>Africa</u>	zania	<u>Uganda</u>		
Not too important 9 4 2 3 2 2 1 1 1 2 2 2 Not important at all 4 4 4 0 4 1 0 1 2 2 2 2 Don't know/Refused 9 2 0 0 0 0 0 0 1 2 0 0 101 101 100 100 100 99 100 100 100 100 ASIA		57	71			87		97	85	80	88		
Not important at all	Somewhat important	22	20	8	7	10	12	1	11	14	8		
Don't know/Refused 9 2 0 0 0 0 0 0 1 2 0 0 1 0	Not too important	9	4	2	3	2	2	1	1	2	2		
ASIA Bangla- Indo- Indo- Phili- South Viet- Normal Normal	Not important at all	4		0	4	1	0	1		2			
ASIA Bangla- Indo- Phili- South Viet-	Don't know/Refused	9	<u>2</u>	0	0	0	0	0	<u>1</u>	<u>2</u>	<u>0</u>		
Bangla- Indo- Phili- South Viet- desh China India nesia Japan ppines Korea nam Very important 93 N/A 81 88 N/A 65 58 53 Somewhat important 6 8 11 26 34 31 Not too important 1 0 1 5 7 14 Not important at all 0 1 * 2 1 2 Don't know/Refused 0 10 0 2 0 1 100 100 100 100 100 101		101	101	100	100	100	99	100	100	100	100		
Bangla- Indo- Phili- South Viet- desh China India nesia Japan ppines Korea nam Very important 93 N/A 81 88 N/A 65 58 53 Somewhat important 6 8 11 26 34 31 Not too important 1 0 1 5 7 14 Not important at all 0 1 * 2 1 2 Don't know/Refused 0 10 0 2 0 1 100 100 100 100 100 101		ASIA											
Very important 93 N/A 81 88 N/A 65 58 53 Somewhat important 6 8 11 26 34 31 Not too important 1 0 1 5 7 14 Not important at all 0 1 * 2 1 2 Don't know/Refused 0 10 10 100 100 100 101		Bangla-			Indo-		Phili-	South	Viet-	-			
Very important 93 N/A 81 88 N/A 65 58 53 Somewhat important 6 8 11 26 34 31 Not too important 1 0 1 5 7 14 Not important at all 0 1 * 2 1 2 Don't know/Refused 0 10 0 2 0 1 100 100 100 100 100 101		-	China	<u>India</u>	nesia	<u>Japan</u>	ppines	Korea	nam				
Somewhat important 6 8 11 26 34 31 Not too important 1 0 1 5 7 14 Not important at all 0 1 * 2 1 2 Don't know/Refused 0 10 0 2 0 1 100 100 100 100 100 101	Very important	93	N/A	81	88	N/A	65	58	53				
Not important at all 0 1 * 2 1 2 Don't know/Refused 0 100 100 100 100 101		6		8	11		26	34	31				
Don't know/Refused $\frac{0}{100}$ $\frac{10}{100}$ $\frac{0}{100}$ $\frac{2}{100}$ $\frac{0}{100}$ $\frac{1}{100}$		1		0	1		5	7	14				
Don't know/Refused $0 \ 100 \ 100 \ 100 \ 100 \ 100 \ 100 \ 100$	-	0		1	*		2	1	2				
100 100 100 100 101		0		10	0		2	0					
MIDDLE EAST AND CONFLICT AREA								_					
		MIDDI.	E EAST	AND C	ONFLIC	CT AREA							
Egypt Leb- Paki- Uzbek-													
(Cairo) Jordan anon stan <u>Turkey istan</u> Note: Data based on national samples except:			Jordan	anon	stan	Turkey	istan		Note: D	ata basec	d on natio	nal samp	les except:
Very important N/A 40 85 73 84 69 Angola, Bolivia, Brazil, China, Egypt,	Very important					-						_	-
Somewhat important 29 13 12 9 25 Guatemala, Honduras, India, Indonesia,													



Not too important

Not important at all

Don't know/Refused

T-71

Ivory Coast, Mali, Pakistan, Senegal,

details.


Venezuela and Vietnam (predominantly

urban). See Methodological Appendix for

Q.41 Here is a list of things that you can and cannot do in some countries. How important is it to you to live in a country where (read from list below)? Is it very important, somewhat important, not too important or not important at all? [SHOW CARD]

there is economic prosperity

	NORTH	I AMERI	CA		LATIN	AMERI	CA					
	United				Argen-			Guate-	Hon-			Vene-
	States	Canada			tina	Bolivia	Brazil	mala	duras	Mexico	Peru	zuela
Very important	76	N/A			85	61	86	88	86	71	80	78
Somewhat important	19				11	27	10	9	13	22	15	16
Not too important	1				1	5	2	1	1	5	1	3
Not important at all	1				1	1	1	1	0	1	1	2
Don't know/Refused	<u>2</u>				<u>1</u>	6	<u>1</u>	1	0	<u>1</u>	<u>3</u>	<u>0</u>
	99				99	100	100	100	100	100	100	99
	WEST I	EUROPE EAST EUROPE										
	Great			Germany	y		Bul-	Czech			Slovak	
	<u>Britain</u>	France	<u>Italy</u>	Total	FRG	GDR	garia	Repub.	Poland	Russia	Repub.	<u>Ukraine</u>
Very important	N/A	N/A	N/A	49	48	51	89	72	69	79	77	87
Somewhat important				41	43	35	7	24	22	19	17	9
Not too important				8	7	9	0	3	4	1	4	2
Not important at all				2	1	4	0	1	2	0	1	*
Don't know/Refused				0	<u>1</u>	1	<u>4</u>	<u>0</u>	<u>3</u>	1	0	<u>2</u>
				100	100	100	100	100	100	100	99	100
	AFRICA	1										
	Angola		Ivory					South	Tan-			
	(Luanda)	Ghana	Coast	Kenya	Mali	Nigeria	Senegal	Africa	zania	<u>Uganda</u>		
Very important	58	76	89	95	77	78	90	79	75	89		
Somewhat important	20	18	9	4	15	16	9	15	17	9		
Not too important	6	3	1	0	2	4	1	3	3	1		
Not important at all	5	1	1	1	4	2	0	2	1	0		
Don't know/Refused	<u>11</u>	<u>2</u>	0	<u>0</u>	2	<u>1</u>	<u>0</u>	1	<u>4</u>	0		
	100	100	100	100	100	101	100	100	100	99		
	ASIA											
	Bangla-			Indo-		Phili-	South	Viet-	_			
	<u>desh</u>	<u>China</u>	<u>India</u>	nesia	<u>Japan</u>	ppines	Korea	nam				
Very important	82	N/A	55	92	N/A	75	55	84				
Somewhat important	6		15	7		22	39	15				
Not too important	5		8	1		1	4	0				
Not important at all	2		3	0		*	1	0				
Don't know/Refused	<u>5</u>		<u>19</u>	<u>0</u>		<u>1</u>	1	<u>0</u>				
	100		100	100		99	100	99				
	MIDDL	E EAST	AND C	ONFLIC	T AREA	<u> </u>						
	Egypt		Leb-	Paki-		Uzbek-						
	(Cairo)	<u>Jordan</u>	anon	stan	Turkey	istan					_	les except:
Very important	N/A	37	83	65	88	88		_		Brazil, C	_	
Somewhat important		30	13	12	6	10		Guatem	ala, Hon	duras, Inc	lia, Indor	nesia,





Not too important

Not important at all

Don't know/Refused

T-72

Q.41 Here is a list of things that you can and cannot do in some countries. How important is it to you to live in a country where (read from list below)? Is it very important, somewhat important, not too important or not important at all? [SHOW CARD]

SUMMARY TABLE -- PERCENT "VERY IMPORTANT"

	NORTH AMERICA					LATIN AMERICA							
		United			_	Argen-			Guate-	Hon-			Vene-
		<u>States</u>	Canada			<u>tina</u>	<u>Bolivia</u>		<u>mala</u>	<u>duras</u>	Mexico	Peru	<u>zuela</u>
a.	you can openly say what you think and can criticize the government	78	N/A			75	51	71	78	75	62	67	71
b.	honest elections are held regularly with a choice of at least two political parties	84	N/A			78	49	69	72	64	67	65	64
c.	there is a judicial system that treats everyone the same	89	N/A			84	56	84	77	75	66	78	69
d.	the military is under the control of civilian leaders	45	N/A			48	27	41	52	48	41	38	40
e.	the media can report the news without government censorship	67	N/A			72	49	59	78	65	62	69	68
f.	you can practice your religion freely	93	N/A			78	50	78	85	76	73	71	71
g.	there is economic prosperity	76	N/A			85	61	86	88	86	71	80	78
		WEST I	EUROPE					EAST I	EUROPE	;			
	•	Great			Germany	y	•	Bul-	Czech			Slovak	
		<u>Britain</u>	France	<u>Italy</u>	Total	FRG	<u>GDR</u>	garia	Repub.	Poland	Russia	Repub.	<u>Ukraine</u>
a.	you can openly say what you think and can criticize the government	N/A	N/A	N/A	81	84	70	48	65	55	30	58	59
b.	honest elections are held regularly with a choice of at least two political parties	N/A	N/A	N/A	79	83	65	51	71	56	37	73	64

		Britain	France	<u>Italy</u>	Total	FRG	GDR	garia	Repub.	Poland	Russia	Repub.	<u>Ukraine</u>
a.	you can openly say what you think and can criticize the government	N/A	N/A	N/A	81	84	70	48	65	55	30	58	59
b.	honest elections are held regularly with a choice of at least two political parties	N/A	N/A	N/A	79	83	65	51	71	56	37	73	64
c.	there is a judicial system that treats everyone the same	N/A	N/A	N/A	87	87	84	79	84	69	68	81	82
d.	the military is under the control of civilian leaders	N/A	N/A	N/A	44	44	42	21	33	29	20	34	38
e.	the media can report the news without government censorship	N/A	N/A	N/A	62	65	51	56	71	50	31	66	64
f.	you can practice your religion freely	N/A	N/A	N/A	58	63	42	49	49	62	35	60	55
g.	there is economic prosperity	N/A	N/A	N/A	49	48	51	89	72	69	79	77	87

CONTINUED ON NEXT PAGE ...



Q.41 SUMMARY TABLE CONTINUED -- PERCENT "VERY IMPORTANT"

	AFRICA										
		Angola		Ivory					South	Tan-	
		(Luanda)		Coast	Kenya	<u>Mali</u>	_	Senegal	Africa	zania	<u>Uganda</u>
a.	you can openly say what you think and can criticize the government	56	73	82	68	79	68	71	68	56	73
b.	honest elections are held regularly with a choice of at least two political parties	53	58	84	85	82	75	87	67	62	79
c.	there is a judicial system that treats everyone the same	51	72	85	88	80	68	91	76	71	85
d.	the military is under the control of civilian leaders	22	51	67	62	71	58	66	39	40	55
e.	the media can report the news without government censorship	51	65	61	74	68	69	53	59	42	66
f.	you can practice your religion freely	57	71	90	86	87	85	97	85	80	88
g.	there is economic prosperity	58	76	89	95	77	78	90	79	75	89
		ASIA									
	•	Bangla-			Indo-		Phili-	South	Viet-		
		desh	China	India	nesia	Japan	ppines	Korea	nam		
a.	you can openly say what you think and can criticize the government	81	N/A	64	56	N/A	65	57	N/A		
b.	honest elections are held regularly with a choice of at least two political parties	71	N/A	64	40	N/A	77	43	N/A		
c.	there is a judicial system that treats everyone the same	89	N/A	71	76	N/A	70	59	80		
d.	the military is under the control of civilian leaders	43	N/A	47	22	N/A	38	18	60		
e.	the media can report the news without government censorship	64	N/A	41	40	N/A	47	48	N/A		
f.	you can practice your religion freely	93	N/A	81	88	N/A	65	58	53		
g.	there is economic prosperity	82	N/A	55	92	N/A	75	55	84		
		MIDDI	E EAST	A NID C	ONEL 1						
		Egypt	E EASI	Leb-	Paki-	_I AKE	A Uzbek-	-			
		(Cairo)	<u>Jordan</u>	anon	stan	Turkey					
a.	you can openly say what you think and can criticize the government	N/A	32	67	63	83	42				
b.	honest elections are held regularly with a choice of at least two political parties	N/A	28	71	46	75	42				
c.	there is a judicial system that treats everyone the same	N/A	33	81	62	88	69	Note: Da	nta based	on natio	onal samples ex
d.	the military is under the control of civilian leaders	N/A	22	22	32	59	47	Angola,	Bolivia,	Brazil, (China, Egypt, dia, Indonesia,
e.	the media can report the news without government censorship	N/A	35	57	38	68	44	Ivory Coast, Mali, Pakistan, Senegal, Venezuela and Vietnam (predominantly urban). See Methodological Appendix f			
f.	you can practice your religion freely	N/A	40	85	73	84	69	urban). details.	See Meth	10dolog	icai Appendix fo



there is economic prosperity

88

88

83

N/A 37

Q.42 Here is the same list. Does (read from list below) describe our country very well, somewhat well, not too well or not well at all? [SHOW CARD]

a. you can openly say what you think and can criticize the (state or government)

	NORTH AM	IERICA	_	LATIN	AMERI	CA					
	United		_	Argen-			Guate-	Hon-	_		Vene-
	States Car	<u>nada</u>		<u>tina</u>	<u>Bolivia</u>	Brazil	<u>mala</u>	duras	Mexico	Peru	zuela
Very well	50 N	/A		27	20	30	17	49	39	24	41
Somewhat well	39			35	43	34	30	33	33	33	33
Not too well	6			20	23	24	35	14	21	22	21
Not well at all	3			14	11	11	13	4	6	16	5
Don't know/Refused	<u>2</u>			<u>3</u>	<u>3</u>	1	<u>4</u>	0	1	<u>5</u>	0
	100			99	100	100	99	100	100	100	100
	WEST EUR	OPE				EAST I	EUROPI	C			
	Great	012	German	- V		Bul-	Czech			Slovak	
		nce Italy	Total	FRG	GDR	garia		Poland	Russia	Repub.	Ukraine
Very well		/A N/A	51	55	34	27	32	25	20	22	33
Somewhat well	17/11 17/	711 11/21	37	34	46	51	46	54	53	44	39
Not too well			9	8	14	13	17	14	15	27	18
Not well at all			2	2	5	3	5	2	5	6	8
Don't know/Refused			<u>1</u>	<u>1</u>	<u>1</u>	<u>7</u>	<u>1</u>	<u>4</u>	<u>7</u>	<u>1</u>	<u>2</u>
Bon t know/redused			100	100	100	101	101	<u>-</u> 99	100	100	100
	AFRICA										
	Angola	Ivory					South	Tan-		•	
	(Luanda) Gh		Kenya	Mali	Nigeria	Senegal	Africa	zania	Uganda		
Very well	40 4	9 55	8	40	27	39	44	28	43		
Somewhat well		5 25	25	47	29	41	22	32	32		
Not too well	12 1	3 16	33	11	26	16	16	26	18		
Not well at all		1 3	33	1	18	3	15	9	5		
Don't know/Refused	<u>14</u> 2	<u>0</u>	1	1	0	1	<u>3</u>	<u>5</u>	<u>2</u>		
		00 99	100	100	100	100	100	100	100		
	ASIA										
	Bangla-		Indo-		Phili-	South	Viet-	•			
	Č	ina India	nesia	Japan	ppines	Korea	nam				
Very well		/A 57	24	N/A	33	13	N/A				
Somewhat well	31	21	43		45	56					
Not too well	23	5	27		17	27					
Not well at all	23	5	5		4	3					
Don't know/Refused	4	<u>12</u>	1		<u>2</u>	1					
Bon t know/redused	100	100	$\frac{1}{100}$		101	100					
	MIDDLE EA	AST AND C	ONFLIC	T ARE	4						
	Egypt	Leb-	Paki-	- 1111111	Uzbek-						
	(Cairo) Jor		stan	Turkey			Note: D	ata based	l on natio	nal samr	les except
Very well		4 14	44	23	15				Brazil, C	-	
, .,	11/11 2		1.7		10			,	, C	,	J 1" "?

	Egypt		Leb-	Paki-		Uzbek-					
	(Cairo)	Jordan	anon	stan	Turkey	istan					
Very well	N/A	24	14	44	23	15					
Somewhat well		20	28	21	11	31					
Not too well		16	33	8	16	32					
Not well at all		38	24	10	44	18					
Don't know/Refused		<u>2</u>	<u>1</u>	<u>17</u>	<u>6</u>	<u>4</u>					
		100	100	100	100	100					

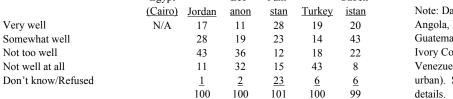
Note: Data based on national samples except: Angola, Bolivia, Brazil, China, Egypt, Guatemala, Honduras, India, Indonesia, Ivory Coast, Mali, Pakistan, Senegal, Venezuela and Vietnam (predominantly urban). See Methodological Appendix for details.



Q.42 Here is the same list. Does (read from list below) describe our country very well, somewhat well, not too well or not well at all? [SHOW CARD]

b. honest elections are held regularly with a choice of at least two political parties

	NORTH	AMERI	CA		LATIN	AMERI	CA					
	United			_	Argen-			Guate-	Hon-			Vene-
	States	Canada			tina	Bolivia	Brazil	mala	duras	Mexico	Peru	zuela
Very well	49	N/A			9	20	16	21	39	32	21	21
Somewhat well	37				16	33	35	39	33	24	38	34
Not too well	8				34	29	25	24	19	22	26	25
Not well at all	4				36	14	20	12	8	20	10	19
Don't know/Refused	<u>2</u>				<u>5</u>	<u>4</u>	<u>4</u>	<u>4</u>	<u>1</u>	<u>2</u>	<u>5</u>	<u>1</u>
	100				100	100	100	100	100	100	100	100
	WEST E	UROPE					EAST I	EUROPE	E			
	Great			German	y		Bul-	Czech			Slovak	
	Britain	France	<u>Italy</u>	Total	FRG	GDR	garia	Repub.	Poland	Russia	Repub.	<u>Ukraine</u>
Very well	N/A	N/A	N/A	59	62	48	21	58	26	15	42	21
Somewhat well				33	31	37	55	30	47	42	33	32
Not too well				5	4	10	15	8	15	22	16	27
Not well at all				2	2	4	2	3	3	12	6	17
Don't know/Refused				1	<u>1</u>	1	<u>8</u>	<u>1</u>	<u>9</u>	9	<u>3</u>	<u>3</u>
				100	100	100	101	100	100	100	100	100
	AFRICA											
	Angola		Ivory					South	Tan-			
	(Luanda)	<u>Ghana</u>	Coast	<u>Kenya</u>	<u>Mali</u>	Nigeria	Senegal	<u>Africa</u>	<u>zania</u>	<u>Uganda</u>		
Very well	38	40	43	12	29	23	37	42	29	24		
Somewhat well	19	40	32	29	39	25	42	32	39	27		
Not too well	14	13	18	26	25	30	15	13	22	26		
Not well at all	12	4	7	32	6	22	5	10	7	21		
Don't know/Refused	<u>17</u>	<u>2</u>	<u>0</u>	1	<u>1</u>	<u>0</u>	<u>1</u>	<u>3</u>	<u>3</u>	<u>1</u>		
	100	99	100	100	100	100	100	100	100	99		
	ASIA								_,			
	Bangla-			Indo-		Phili-	South	Viet-	=			
	desh	China	<u>India</u>	nesia	<u>Japan</u>	ppines	Korea	nam				
Very well	17	N/A	38	10	N/A	39	11	N/A				
Somewhat well	44		17	39		35	60					
Not too well	16		10	41		19	24					
Not well at all	20		18	8		7	3					
Don't know/Refused	<u>3</u>		<u>17</u>	<u>2</u>		1	<u>2</u>					
	100		100	100		101	100					
	MIDDLE	E EAST	AND C	ONFLIC	T ARE	4	_					
	Egypt		Leb-	Paki-		Uzbek-						
	(Cairo)	<u>Jordan</u>	anon	<u>stan</u>	Turkey	<u>istan</u>		Note: D	ata basec	l on natio	nal samp	les excep
Very well	N/A	17	11	28	19	20		Angola,	Bolivia,	Brazil, C	hina, Eg	ypt,
Samawhat wall		20	10	22	1.4	12		Guatam	ala Hone	durac Inc	lia Indor	acia



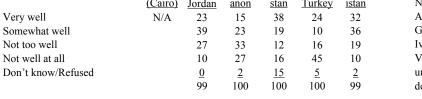
Note: Data based on national samples except: Angola, Bolivia, Brazil, China, Egypt, Guatemala, Honduras, India, Indonesia, Ivory Coast, Mali, Pakistan, Senegal, Venezuela and Vietnam (predominantly urban). See Methodological Appendix for



Q.42 Here is the same list. Does (read from list below) describe our country very well, somewhat well, not too well or not well at all? [SHOW CARD]

c. there is a judicial system that treats everyone in the same way

y y	Nopen	ANTEDI	· C .	•	Y 4 (DYX)	AMEDI	· C .					
	United	AMERI	CA	-		AMERI	CA	Guate-	Hon-			Vene-
		Canada			Argen-	Bolivia	Drogil			Marrian	Domi	
Very well	States 27	Canada N/A			<u>tina</u> 5	17	Brazil 10	<u>mala</u> 12	duras 38	Mexico 27	<u>Peru</u> 19	<u>zuela</u> 20
Somewhat well	46	IN/A			6	27	14	21	22	20	16	20
Not too well	40 17				19	30	25	31	24	20	29	28
Not well at all	8				66	22	47	29	15	28	31	31
Don't know/Refused	<u>2</u>				<u>4</u>	4	3	<u>5</u>	13 1	<u>3</u>	<u>5</u>	<u>1</u>
Doll t know/Keluseu	100				100	100	<u>3</u> 99	98	100	<u>3</u> 100	100	100
	100				100	100))	70	100	100	100	100
	WEST E	EUROPE					EAST E	EUROPE	C			
	Great			German			Bul-	Czech			Slovak	
	<u>Britain</u>	<u>France</u>	<u>Italy</u>	<u>Total</u>	FRG	<u>GDR</u>	garia	Repub.	Poland	Russia	Repub.	<u>Ukraine</u>
Very well	N/A	N/A	N/A	39	40	34	5	5	14	20	5	23
Somewhat well				41	42	38	9	24	21	19	13	20
Not too well				16	15	21	36	46	37	25	51	33
Not well at all				3	2	4	40	23	22	28	29	20
Don't know/Refused				<u>1</u>	1	<u>2</u>	10	<u>1</u>	<u>6</u>	8	<u>2</u>	<u>5</u>
				100	100	99	100	99	100	100	100	101
	AFRICA	1										
	Angola		Ivory					South	Tan-			
	(Luanda)	Ghana	Coast	Kenya	Mali	Nigeria	Senegal	Africa	zania	<u>Uganda</u>		
Very well	26	25	35	13	21	17	27	35	28	25		
Somewhat well	19	31	25	22	16	23	31	24	27	38		
Not too well	18	30	28	29	33	30	30	20	29	22		
Not well at all	25	9	12	35	29	29	10	18	11	13		
Don't know/Refused	12	<u>5</u>	<u>0</u>	<u>1</u>	<u>1</u>	<u>1</u>	<u>2</u>	<u>3</u>	<u>5</u>	<u>2</u>		
	100	100	100	100	100	100	100	100	100	100		
	ASIA											
	Bangla-			Indo-		Phili-	South	Viet-				
	desh	China	<u>India</u>	nesia	<u>Japan</u>	ppines	Korea	nam				
Very well	6	N/A	45	23	N/A	25	9	50				
Somewhat well	17		18	16		42	39	33				
Not too well	25		12	33		26	42	15				
Not well at all	47		10	27		6	8	1				
Don't know/Refused	4		<u>15</u>	0		<u>2</u>	<u>2</u>	<u>1</u>				
	99		100	99		101	100	100				
	MIDDL	E EAST .	AND C	ONFLIC	T AREA	4						
	Egypt		Leb-	Paki-		Uzbek-						
	(Cairo)	Jordan	anon	stan	Turkey			Note: D	ata basec	l on natio	nal samp	les except:
Very well	N/A	23	15	38	24	32				Brazil, C	_	_
G 1 . 11		20	22	10	1.0	2.6		_	.1. TT		. T. 1.	



Note: Data based on national samples except: Angola, Bolivia, Brazil, China, Egypt, Guatemala, Honduras, India, Indonesia, Ivory Coast, Mali, Pakistan, Senegal, Venezuela and Vietnam (predominantly urban). See Methodological Appendix for details.



Here is the same list. Does (read from list below) describe our country very well, somewhat well, not too well or not well at all? Q.42 [SHOW CARD]

d. the military is under the control of civilian leaders

	United			-	Argen-			Guate-	Hon-			Vene-
	States	Canada			tina	Bolivia	Brazil	mala	duras	Mexico	Peru	zuela
Very well	28	N/A			8	10	11	12	28	30	9	14
Somewhat well	39	11/11			18	35	18	21	31	35	29	25
Not too well	12				23	32	26	34	23	17	32	38
Not well at all	10				26	14	32	23	13	8	17	20
Don't know/Refused	<u>11</u>				<u>25</u>	8	13	9	<u>5</u>	<u>10</u>	12	3
2011 (11110 W/110143044	100				100	<u>9</u> 9	100	99	100	100	99	100
	WEST I	EUROPE					EAST E	UROPE	E			
	Great			Germany	y		Bul-	Czech			Slovak	
	<u>Britain</u>	France	<u>Italy</u>	Total	FRG	GDR	garia	Repub.	Poland	Russia	Repub.	<u>Ukrain</u>
Very well	N/A	N/A	N/A	32	32	31	8	16	12	12	14	13
Somewhat well				42	42	39	35	40	41	30	44	32
Not too well				14	14	14	19	27	17	28	26	21
Not well at all				5	5	7	5	7	5	11	8	19
Don't know/Refused				<u>7</u>	<u>7</u>	<u>9</u>	<u>34</u>	<u>9</u>	<u>25</u>	<u>19</u>	<u>8</u>	<u>15</u>
				100	100	100	101	99	100	100	100	100
	AFRICA	1										
	Angola		Ivory					South	Tan-			
	(Luanda)	<u>Ghana</u>	Coast	<u>Kenya</u>	<u>Mali</u>	<u>Nigeria</u>	Senegal	<u>Africa</u>	<u>zania</u>	<u>Uganda</u>		
Very well	14	34	50	21	38	27	59	25	30	17		
Somewhat well	12	35	30	30	50	34	33	26	28	19		
Not too well	15	14	12	16	7	26	4	16	17	25		
Not well at all	41	7	7	22	2	12	1	19	8	33		
Don't know/Refused	<u>18</u>	10	<u>0</u>	<u>11</u>	<u>3</u>	1	<u>3</u>	<u>14</u>	<u>17</u>	<u>6</u>		
	100	100	99	100	100	100	100	100	100	100		
	ASIA								_			
	Bangla-			Indo-		Phili-	South	Viet-				
	<u>desh</u>	China	<u>India</u>	nesia	<u>Japan</u>	ppines	Korea	nam				
Very well	21	N/A	45	9	N/A	15	5	42				
Somewhat well	21		15	57		38	36	40				
Not too well	9		4	26		34	37	12				
Not well at all	6		5	5		8	10	1				
Don't know/Refused	<u>43</u>		<u>30</u>	<u>3</u>		<u>5</u>	<u>12</u>	<u>5</u>				
	100		99	100		100	100	100				
	MIDDL	E EAST	AND C	ONFLIC	T AREA	A						
	Egypt		Leb-	Paki-		Uzbek-						

	THE BEE BIRT IN (B COTTE BOT INCE)											
	Egypt		Leb-	Paki-		Uzbek-						
	(Cairo)	<u>Jordan</u>	anon	stan	Turkey	<u>istan</u>						
Very well	N/A	11	6	19	22	36						
Somewhat well		18	23	23	16	42						
Not too well		42	33	12	12	7						
Not well at all		29	23	14	39	3						
Don't know/Refused		<u>1</u>	<u>15</u>	<u>32</u>	<u>11</u>	<u>12</u>						
		101	100	100	100	100						

Note: Data based on national samples except: Angola, Bolivia, Brazil, China, Egypt, Guatemala, Honduras, India, Indonesia, Ivory Coast, Mali, Pakistan, Senegal, Venezuela and Vietnam (predominantly urban). See Methodological Appendix for details.



T-78

Q.42 Here is the same list. Does (read from list below) describe our country very well, somewhat well, not too well or not well at all? [SHOW CARD]

e. the media can report the news without (state or government) censorship

	NORTH	I AMERI	[CA		I.ATIN	AMERI	CA					
	United	111111111111		-	Argen-	IIIIIIII		Guate-	Hon-			Vene-
	States	Canada			tina	Bolivia	Brazil	mala	duras	Mexico	Peru	zuela
Very well	41	N/A			16	27	24	20	44	34	22	36
Somewhat well	43				37	43	38	40	37	36	35	29
Not too well	7				23	17	20	24	9	18	25	24
Not well at all	5				15	8	14	12	8	9	12	10
Don't know/Refused	<u>4</u>				9	<u>5</u>	<u>4</u>	3	2	<u>3</u>	6	1
	100				100	100	100	99	100	100	100	100
	WEST I	EUROPE	ļ				EAST E	EUROPE	E			
	Great			German	y		Bul-	Czech			Slovak	
	Britain	France	<u>Italy</u>	Total	FRG	<u>GDR</u>	garia	Repub.	Poland	Russia	Repub.	Ukraine
Very well	N/A	N/A	N/A	42	45	31	17	28	20	14	19	27
Somewhat well				41	38	48	41	47	47	44	49	40
Not too well				10	9	13	23	20	21	21	24	20
Not well at all				4	4	4	4	4	2	8	5	9
Don't know/Refused				<u>3</u>	<u>3</u>	<u>4</u>	<u>15</u>	<u>2</u>	10	<u>13</u>	<u>3</u>	<u>4</u>
				100	99	100	100	101	100	100	100	100
	AFRICA	\										
	Angola		Ivory					South	Tan-			
	(Luanda)	Ghana	Coast	Kenya	<u>Mali</u>	<u>Nigeria</u>	Senegal	Africa	<u>zania</u>	<u>Uganda</u>		
Very well	35	43	37	14	39	30	27	39	22	32		
Somewhat well	21	30	33	34	46	32	46	27	29	37		
Not too well	16	16	22	23	9	21	19	14	26	17		
Not well at all	13	3	8	26	3	15	6	14	11	7		
Don't know/Refused	<u>16</u>	<u>8</u>	<u>0</u>	<u>3</u>	<u>3</u>	<u>2</u>	<u>2</u>	<u>6</u>	<u>12</u>	<u>7</u>		
	101	100	100	100	100	100	100	100	100	100		
	ASIA								_			
	Bangla-			Indo-		Phili-	South	Viet-				
	<u>desh</u>	China	<u>India</u>	nesia	<u>Japan</u>	ppines	Korea	<u>nam</u>				
Very well	13	N/A	32	21	N/A	19	7	N/A				
Somewhat well	33		19	55		52	46					
Not too well	18		11	17		21	34					
Not well at all	13		8	5		5	9					
Don't know/Refused	<u>23</u>		<u>30</u>	<u>2</u>		<u>3</u>	<u>4</u>					
	100		100	100		100	100					
	MIDDL	E EAST			T ARE							
	Egypt		Leb-	Paki-		Uzbek-						
	(Cairo)	<u>Jordan</u>	anon	stan	Turkey	<u>istan</u>		Note: D	ata basec	l on natio	nal samp	les excep
Very well	N/A	22	13	26	19	16				Brazil, C		
Somewhat well		30	32	20	15	33		Guatem	ala. Hone	duras, Inc	lia. Indor	nesia.



Not too well

Not well at all

Don't know/Refused

23

24

 $\frac{1}{100}$

28

26

1

100

12

13

<u>29</u>

100

18

40

8

100

27

17

7

100

details.

Ivory Coast, Mali, Pakistan, Senegal,

Venezuela and Vietnam (predominantly

urban). See Methodological Appendix for

Q.42 Here is the same list. Does (read from list below) describe our country very well, somewhat well, not too well or not well at all? [SHOW CARD]

f. you can practice your religion freely

	NORTH	I AMERI	CA		LATIN	AMERI	CA					
	United			- ,	Argen-			Guate-	Hon-			Vene-
	States	Canada			tina	Bolivia	Brazil	mala	duras	Mexico	Peru	zuela
Very well	69	N/A			41	29	48	54	61	61	49	48
Somewhat well	26				44	46	37	33	29	31	37	37
Not too well	3				7	13	8	7	6	6	6	11
Not well at all	1				5	8	6	4	4	1	3	3
Don't know/Refused	1				<u>3</u>	4	1	<u>2</u>	0	1	<u>5</u>	0
	100				100	100	100	100	100	100	100	99
	WEST I	EUROPE					EAST I	EUROPE	E			
	Great			Germany	y		Bul-	Czech			Slovak	
	Britain	France	<u>Italy</u>	Total	FRG	<u>GDR</u>	garia	Repub.	Poland	Russia	Repub.	<u>Ukraine</u>
Very well	N/A	N/A	N/A	48	53	31	42	58	39	35	57	50
Somewhat well				43	40	56	47	34	50	53	37	35
Not too well				6	5	9	2	6	7	5	5	6
Not well at all				1	1	2	1	1	1	1	2	4
Don't know/Refused				<u>1</u>	1	2	<u>10</u>	2	<u>3</u>	<u>6</u>	1	<u>5</u>
				99	100	100	102	101	100	100	102	100
	AFRICA	A										
	Angola		Ivory					South	Tan-		•	
	(Luanda)	Ghana	Coast	Kenya	Mali	<u>Nigeria</u>	Senegal	Africa	zania	<u>Uganda</u>		
Very well	52	57	80	59	77	54	89	75	75	74		
Somewhat well	26	31	15	32	20	20	10	18	18	20		
Not too well	8	6	4	6	2	13	1	4	4	4		
Not well at all	5	3	1	3	1	12	0	2	1	1		
Don't know/Refused	<u>9</u>	<u>2</u>	<u>0</u>	<u>0</u>	<u>0</u>	<u>1</u>	<u>0</u>	<u>1</u>	<u>2</u>	<u>1</u>		
	100	99	100	100	100	100	100	100	100	100		
	ASIA											
	Bangla-			Indo-		Phili-	South	Viet-				
	desh	China	<u>India</u>	nesia	Japan	ppines	Korea	<u>nam</u>				
Very well	55	N/A	78	68	N/A	51	47	52				
Somewhat well	22		12	30		41	46	41				
Not too well	16		1	1		5	5	5				
Not well at all	3		1	1		3	1	1				
Don't know/Refused	<u>4</u>		8	<u>0</u>		<u>1</u>	<u>1</u>	<u>1</u>				
	100		100	100		101	100	100				
	MIDDL	E EAST	AND C	ONFLIC	T AREA	1						
	Egypt		Leb-	Paki-		Uzbek-	•					
	(Cairo)	<u>Jordan</u>	anon	stan	Turkey	istan		Note: D	ata basec	l on natio	nal samp	les except:
Very well	N/A	N/A	N/A	63	29	57		Angola,	Bolivia,	Brazil, C	hina, Eg	ypt,
Somewhat well				19	16	35		Guatem	ala, Hon	duras, Inc	lia, Indor	nesia,
NT 4.4 11				•	1.0	4		T C		D.11.4	C	.1



Not too well

Not well at all

Don't know/Refused

2 4 12

13

35

6

Ivory Coast, Mali, Pakistan, Senegal,

details.

Venezuela and Vietnam (predominantly

urban). See Methodological Appendix for

Q.42 Here is the same list. Does (read from list below) describe our country very well, somewhat well, not too well or not well at all? [SHOW CARD]

there is economic prosperity

g.

	NORTH	AMERI	CA	_	LATIN	AMERI	CA					
	United			-	Argen-			Guate-	Hon-			Vene-
	States	Canada			tina	Bolivia	Brazil	mala	duras	Mexico	Peru	zuela
Very well	33	N/A			5	18	12	23	46	30	17	26
Somewhat well	46				5	25	14	16	21	25	17	12
Not too well	13				15	23	33	27	13	24	26	23
Not well at all	4				71	30	39	31	20	19	34	38
Don't know/Refused	<u>4</u>				<u>4</u>	<u>4</u>	<u>3</u>	<u>3</u>	<u>0</u>	<u>2</u>	<u>6</u>	<u>0</u>
	100				100	100	101	100	100	100	100	99
	WEST I	EUROPE					EAST E	UROPE	E			
	Great			Germany	y		Bul-	Czech			Slovak	,
	Britain	France	<u>Italy</u>	Total	FRG	<u>GDR</u>	garia	Repub.	Poland	Russia	Repub.	<u>Ukraine</u>
Very well	N/A	N/A	N/A	29	30	26	5	6	9	19	4	24
Somewhat well				51	53	42	7	49	14	20	18	13
Not too well				15	14	20	14	39	25	29	53	24
Not well at all				3	2	8	69	5	49	26	23	37
Don't know/Refused				<u>2</u>	<u>1</u>	<u>4</u>	<u>6</u>	1	<u>3</u>	<u>6</u>	<u>2</u>	<u>3</u>
				100	100	100	101	100	100	100	100	101
	AFRICA	\										
	Angola		Ivory					South	Tan-			
	(Luanda)	<u>Ghana</u>	Coast	Kenya	Mali	Nigeria	Senegal	<u>Africa</u>	zania	<u>Uganda</u>		
Very well	40	28	34	6	20	24	7	37	28	25		
Somewhat well	22	25	29	7	28	22	27	24	27	34		
Not too well	13	28	26	20	27	29	44	17	24	28		
Not well at all	11	16	11	67	22	24	21	20	16	12		
Don't know/Refused	<u>14</u>	<u>3</u>	0	1	<u>3</u>	1	<u>0</u>	<u>2</u>	<u>5</u>	<u>1</u>		
	100	100	100	101	100	100	99	100	100	100		
	ASIA											
	Bangla-			Indo-		Phili-	South	Viet-	•			
	1 1	O1 :	т 11		т.		17					

	ASIA							
	Bangla-			Indo-		Phili-	South	Viet-
	<u>desh</u>	China	<u>India</u>	nesia	<u>Japan</u>	ppines	Korea	<u>nam</u>
Very well	7	N/A	20	22	N/A	30	12	47
Somewhat well	7		17	11		39	53	39
Not too well	16		18	36		24	29	13
Not well at all	61		25	31		6	4	*
Don't know/Refused	<u>8</u>		<u>20</u>	<u>0</u>		<u>2</u>	<u>3</u>	<u>0</u>
	99		100	100		101	101	99

	Egypt		Leb-	Paki-		Uzbek-
	(Cairo)	<u>Jordan</u>	anon	stan	Turkey	<u>istan</u>
Very well	N/A	24	16	42	22	42
Somewhat well		30	9	14	6	34
Not too well		37	24	9	12	15
Not well at all		8	50	22	54	6
Don't know/Refused		<u>0</u>	<u>1</u>	<u>13</u>	<u>6</u>	<u>3</u>
		99	100	100	100	100



Q.42 Here is the same list. Does (read from list below) describe our country very well, somewhat well, not too well or not well at all? [SHOW CARD]

SUMMARY TABLE -- PERCENT "VERY WELL"

	NORTH AMERICA					LATIN AMERICA							
	•	United			_	Argen-			Guate-	Hon-			Vene-
		States	Canada			<u>tina</u>	<u>Bolivia</u>	<u>Brazil</u>	<u>mala</u>	duras	Mexico	Peru	<u>zuela</u>
a.	you can openly say what you think and can criticize the government	50	N/A			27	20	30	17	49	39	24	41
b.	honest elections are held regularly with a choice of at least two political parties	49	N/A			9	20	16	21	39	32	21	21
c.	there is a judicial system that treats everyone the same	27	N/A			5	17	10	12	38	27	19	20
d.	the military is under the control of civilian leaders	28	N/A			8	10	11	12	28	30	9	14
e.	the media can report the news without government censorship	41	N/A			16	27	24	20	44	34	22	36
f.	you can practice your religion freely	69	N/A			41	29	48	54	61	61	49	48
g.	there is economic prosperity	33	N/A			5	18	12	23	46	30	17	26
		WEST E	LIROPE					EAST F	LIROPE				
		WEST E	UROPE		German	V		EAST E	EUROPE Czech			Slovak	
			EUROPE France	<u>Italy</u>	German Total	y FRG	GDR	Bul-	Czech		Russia	Slovak Repub.	<u>Ukraine</u>
a.	you can openly say what you think and can criticize the government	Great		<u>Italy</u> N/A		,					Russia 20	Slovak Repub.	Ukraine 33
a. b.	you can openly say what you think and can criticize the	Great Britain	<u>France</u>		Total	FRG	GDR	Bul- garia	Czech Repub.	Poland		Repub.	
	you can openly say what you think and can criticize the government honest elections are held regularly with a choice of at	Great Britain N/A	France N/A	N/A	Total 51	<u>FRG</u> 55	<u>GDR</u> 34	Bul- garia 27	Czech Repub.	Poland 25	20	Repub. 22	33
b.	you can openly say what you think and can criticize the government honest elections are held regularly with a choice of at least two political parties there is a judicial system that	Great Britain N/A N/A	France N/A N/A	N/A	Total 51 59	FRG 55 62	GDR 34 48	Bulgaria 27 21	Czech Repub. 32 58	Poland 25 26	20	22 42	33 21
b. c.	you can openly say what you think and can criticize the government honest elections are held regularly with a choice of at least two political parties there is a judicial system that treats everyone the same the military is under the control	Great Britain N/A N/A N/A	France N/A N/A N/A	N/A N/A	Total 51 59 39	FRG 55 62 40	GDR 34 48 34	Bulgaria 27 21	Czech Repub. 32 58	Poland 25 26 14	20 15 20	22 42 5	332123
b. c. d.	you can openly say what you think and can criticize the government honest elections are held regularly with a choice of at least two political parties there is a judicial system that treats everyone the same the military is under the control of civilian leaders the media can report the news	Great Britain N/A N/A N/A N/A	France N/A N/A N/A N/A	N/A N/A N/A	Total 51 59 39 32	FRG 55 62 40 32	GDR 34 48 34 31	Bul- garia 27 21 5 8	Czech Repub. 32 58 5 16	Poland 25 26 14 12	20 15 20 12	Repub.2242514	33212313

CONTINUED ON NEXT PAGE....



Q.42 SUMMARY TABLE CONTINUED -- PERCENT "VERY WELL"

		AFRICA	4								
		Angola (Luanda)		Ivory Coast	Kenya	Mali	Nigeria	Senegal	South Africa	Tan- zania	Uganda
a.	you can openly say what you think and can criticize the government	40	49	55	8	40	27	39	44	28	43
b.	honest elections are held regularly with a choice of at least two political parties	38	40	43	12	29	23	37	42	29	24
c.	there is a judicial system that treats everyone the same	26	25	35	13	21	17	27	35	28	25
d.	the military is under the control of civilian leaders	14	34	50	21	38	27	59	25	30	17
e.	the media can report the news without government censorship	35	43	37	14	39	30	27	39	22	32
f.	you can practice your religion freely	52	57	80	59	77	54	89	75	75	74
g.	there is economic prosperity	40	28	34	6	20	24	7	37	28	25
		ASIA									
		Bangla-			Indo-		Phili-	South	Viet-		
		desh	<u>China</u>	<u>India</u>	nesia	<u>Japan</u>	ppines	<u>Korea</u>	<u>nam</u>		
a.	you can openly say what you think and can criticize the government	19	N/A	57	24	N/A	33	13	N/A		
b.	honest elections are held regularly with a choice of at least two political parties	17	N/A	38	10	N/A	39	11	N/A		
c.	there is a judicial system that treats everyone the same	6	N/A	45	23	N/A	25	9	50		
d.	the military is under the control of civilian leaders	21	N/A	45	9	N/A	15	5	42		
e.	the media can report the news without government censorship	13	N/A	32	21	N/A	19	7	N/A		
f.	you can practice your religion freely	55	N/A	78	68	N/A	51	47	52		
g.	there is economic prosperity	7	N/A	20	22	N/A	30	12	47		
		MIDDL	E EAST	AND C	ONFLIC	CT ARE	A				
		Egypt		Leb-	Paki-		Uzbek-				
a.	you can openly say what you think and	(Cairo)		anon	<u>stan</u>	Turkey					
	can criticize the government	N/A	24	14	44	23	15				
b.	honest elections are held regularly with a choice of at least two political parties	N/A	17	11	28	19	20				
c.	there is a judicial system that treats everyone the same	N/A	23	15	38	24	32		samples	except:	d on national Angola, Bolivi
d.	the military is under the control of civilian leaders	N/A	11	6	19	22	36		Hondura	s, India	gypt, Guatema , Indonesia, Ivo istan, Senegal,
e.	the media can report the news without government censorship	N/A	22	13	26	19	16		Venezue	la and V	
f.	you can practice your religion freely	N/A	N/A	N/A	63	29	57		-	-	Appendix for



there is economic prosperity

N/A 24 16 42 22 42

Q.43 Compared to ten years ago, is there now more or less of the following? [SHOW CARD]

a. freedom to say what you think

	EAST E	UROPE				
	Bul-	Czech			Slovak	
	garia	Repub.	Poland	Russia	Repub.	<u>Ukraine</u>
More	69	75	82	74	77	87
Less	3	13	7	6	15	6
No change (VOL.)	23	12	5	16	6	5
Don't know/Refused	<u>6</u>	1	<u>5</u>	<u>4</u>	<u>1</u>	<u>2</u>
	101	101	99	100	99	100

b. freedom to join any political organization you want

	EAST E	UROPE				
	Bul-	Czech			Slovak	
	garia	Repub.	Poland	Russia	Repub.	<u>Ukraine</u>
More	66	86	78	77	89	88
Less	1	4	6	4	5	4
No change (VOL.)	23	7	10	13	5	4
Don't know/Refused	<u>11</u>	<u>3</u>	<u>5</u>	<u>6</u>	1	<u>4</u>
	101	100	99	100	100	100

d. freedom to choose who to vote for without feeling pressured

	EAST E	UROPE				
	Bul-	Czech			Slovak	
	garia	Repub.	Poland	Russia	Repub.	<u>Ukraine</u>
More	65	82	75	51	83	60
Less	2	7	8	18	9	28
No change (VOL.)	25	10	12	24	7	10
Don't know/Refused	<u>8</u>	<u>1</u>	<u>5</u>	<u>6</u>	<u>1</u>	<u>2</u>
	100	100	100	99	100	100

e. safety from crime and violence

	EAST E	UROPE				
	Bul-	Czech			Slovak	
	garia	Repub.	Poland	Russia	Repub.	<u>Ukraine</u>
More	6	34	17	16	24	33
Less	67	60	73	65	71	60
No change (VOL.)	21	5	6	17	4	5
Don't know/Refused	<u>6</u>	2	4	<u>2</u>	<u>1</u>	2
	100	101	100	100	100	100

Note: Asked only in 6 Eastern European nations.



Q.44 Overall, do you strongly approve, somewhat approve, somewhat disapprove or strongly disapprove of the political changes that have taken place [in the last five years everywhere but Eastern Europe; here since 1991 in Russia, Uzbekistan and Ukraine; here since 1989 in Bulgaria, the Czech Republic, Poland and the Slovak Republic]?

	LATIN A	LATIN AMERICA			EAST 1	EUROPE				
			Vene-	'	Bul-	Czech			Slovak	
	Mexico	<u>Peru</u>	<u>zuela</u>		garia	Repub.	Poland	Russia	Repub.	<u>Ukraine</u>
	Last 5	Last 5	Last 5		Since	Since	Since	Since	Since	Since
	years	years	years		1989	1989	1989	1991	1989	1991
Strongly approve	16	5	17		10	38	17	6	23	11
Somewhat approve	46	35	30		39	45	45	41	46	39
Somewhat disapprove	21	26	21		23	11	22	31	20	25
Strongly disapprove	12	28	31		25	4	8	14	9	24
Don't know/Refused	<u>5</u>	<u>6</u>	1		<u>3</u>	<u>2</u>	9	8	<u>2</u>	<u>1</u>
	100	100	100		100	100	101	100	100	100

	AFRICA	4	ASIA	MIDDI	E EAST	AND C	ONFLIC	CT AREA
			South		Leb-	Paki-		Uzbek-
	<u>Kenya</u>	Nigeria	<u>Korea</u>	<u>Jordan</u>	anon	stan	Turkey	<u>istan</u>
	Last 5	Last 5	Last 5	Last 5	Last 5	Last 5	Last 5	Since
	years	years	years	years	years	years	years	1991
Strongly approve	28	39	2	5	4	13	7	55
Somewhat approve	42	39	35	33	18	34	15	30
Somewhat disapprove	19	13	47	49	35	10	10	10
Strongly disapprove	8	6	9	13	36	12	62	4
Don't know/Refused	<u>3</u>	<u>2</u>	<u>7</u>	<u>0</u>	<u>8</u>	<u>31</u>	<u>6</u>	<u>1</u>
	100	99	100	100	101	100	100	100

Q.45 Some people in our country feel that democracy is a Western way of doing things that would not work here – others think that democracy is not just for the West and can work well here. Which comes closer to your opinion?

	AFRICA	١						ASI	A	
		Ivory				Tan-				
	<u>Ghana</u>	Coast	Mali	Nigeria	Senegal	zania	<u>Uganda</u>	de	sh	nesia
Western way	16	11	21	17	9	15	14	1.	2	25
Can work here	76	89	76	79	88	64	81	5	7	64
Don't know/Refused	<u>7</u>	0	<u>2</u>	<u>4</u>	<u>4</u>	21	<u>5</u>	3	1	<u>11</u>
	99	100	99	100	101	100	100	10	00	100

	MIDDL	MIDDLE EAST AND CONFLICT AREA									
	Egypt		Leb-	Paki-		Uzbek-					
	(Cairo)	Jordan	anon	stan	Turkey	istan					
Western way	N/A	34	23	15	43	14					
Can work here		63	75	44	43	81					
Don't know/Refused		<u>3</u>	<u>2</u>	41	14	<u>5</u>					
		100	100	100	100	100					

Note: Data based on national samples except: Angola, Bolivia, Brazil, China, Egypt, Guatemala, Honduras, India, Indonesia, Ivory Coast, Mali, Pakistan, Senegal, Venezuela and Vietnam (predominantly urban). See Methodological Appendix for



Q.46 If you had to choose between a good democracy or a strong economy, which would you say is more important?

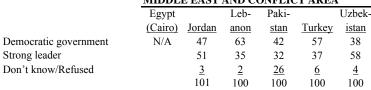
	United				Argen-			Guate-	Hon-			Vene
	States	Canada			tina	Bolivia	Brazil	mala	duras	Mexico	Peru	zuela
A good democracy	61	N/A			54	43	44	55	41	54	65	68
A strong economy	33				38	53	51	39	54	40	30	31
Don't know/Refused	<u>6</u>				<u>8</u>	<u>4</u>	<u>5</u>	<u>5</u>	<u>5</u>	6	<u>5</u>	1
	100				100	100	100	99	100	100	100	100
	EAST E						ı					
	Bul-	Czech			Slovak							
	garia	Repub.	Poland	Russia	-	<u>Ukraine</u>						
A good democracy	16	59	21	11	39	16						
A strong economy	74	38	67	81	59	81						
Don't know/Refused	<u>10</u>	<u>4</u>	<u>12</u>	<u>8</u>	<u>3</u>	<u>3</u>						
	100	101	100	100	101	100						
	AFRICA	\										
	Angola		Ivory					South	Tan-			
	(Luanda)	Ghana	Coast	Kenya	Mali	<u>Nigeria</u>	Senegal	Africa	<u>zania</u>	<u>Uganda</u>		
A good democracy	53	60	77	49	42	63	50	41	49	52		
A strong economy	44	37	23	47	56	36	48	57	43	44		
Don't know/Refused	<u>3</u>	<u>3</u>	<u>0</u>	<u>4</u>	1	1	<u>2</u>	<u>2</u>	8	<u>4</u>		
	100	100	100	100	99	100	100	100	100	100		
	ASIA											
	Bangla-			Indo-		Phili-	South	Viet-				
	desh	China	India	nesia	Japan	ppines	Korea	nam				
A good democracy	73	N/A	56	30	N/A	55	47	66				
A strong economy	19		31	69		39	49	32				
Don't know/Refused	<u>8</u>		13	1		6	4	<u>1</u>				
	100		100	100		100	100	99				
	MIDDL	E EAST	& CON	FLICT A	AREA							
	Fount		I eh-	Paki-		Uzhek-		Note: Da	nta haseo	l on nation	al samn	les evo

	MIDDL	MIDDLE EAST & CONFLICT AREA											
	Egypt		Leb-	Paki-		Uzbek-							
	(Cairo)	Jordan	anon	stan	Turkey	istan							
A good democracy	N/A	41	48	36	49	37							
A strong economy		55	50	33	45	60							
Don't know/Refused		<u>4</u>	<u>2</u>	<u>31</u>	<u>6</u>	<u>3</u>							
		100	100	100	100	100							



Some feel that we should rely on a democratic form of government to solve our country's problems. Others feel that we should rely on a leader with a strong hand to solve our country's problems. Which comes closer to your opinion?

<u> </u>							•	•				
	NORTH	AMERI	[CA	i	LATIN	AMERI	CA					
	United				Argen-			Guate-	Hon-	·		Vene-
	<u>States</u>	Canada			tina	<u>Bolivia</u>	Brazil	<u>mala</u>	<u>duras</u>	Mexico	Peru	<u>zuela</u>
Democratic government	63	N/A			54	57	43	55	45	72	55	79
Strong leader	33				40	40	51	39	53	23	40	20
Don't know/Refused	<u>4</u>				<u>6</u>	<u>3</u>	<u>6</u>	<u>6</u>	<u>2</u>	<u>5</u>	<u>5</u>	<u>1</u>
	100				100	100	100	100	100	100	100	100
	EAST E	I ID () DE										
	Bul-	Czech			Slovak							
	garia		Poland	Russia		Ukraine						
Democratic government	41	91	41	21	86	31						
Strong leader	44	7	44	70	12	67						
Don't know/Refused	15	<u>2</u>	<u>15</u>	<u>9</u>	<u>2</u>	<u>2</u>						
Don't know/keruseu	100	100	100	100	100	100						
	100	100	100	100	100	100						
	AFRICA											
	Angola		Ivory					South	Tan-			
	(Luanda)	Ghana	Coast	Kenya	Mali	Nigeria	Senegal	Africa	zania	Uganda		
Democratic government	54	69	84	77	50	57	90	49	70	58		
Strong leader	42	27	15	22	47	42	9	50	22	38		
Don't know/Refused	<u>4</u>	<u>4</u>	<u>1</u>	<u>1</u>	<u>3</u>	<u>1</u>	1	<u>2</u>	8	<u>4</u>		
	100	100	100	100	100	100	100	101	100	100		
	ASIA											
	Bangla-			Indo-		Phili-	South	Viet-				
	<u>desh</u>	China	<u>India</u>	nesia	Japan	ppines	Korea	<u>nam</u>				
Democratic government	70	N/A	54	65	N/A	41	61	N/A				
Strong leader	24		34	32		55	36					
Don't know/Refused	<u>6</u>		<u>12</u>	<u>3</u>		<u>4</u>	<u>3</u>					
	100		100	100		100	100					
	MIDDI	г баст	AND C	ONEL LO	T ADE							
	MIDDL	L EASI	Leb-	Paki-	1 AKEA	Uzbek-		Note: De	ata basa	d on nation	al camp	les except:
	Egypt (Cairo)	Iordon			Turker					Brazil, Cl	_	_
Dama aratia gavarament	(Cairo) N/A	Jordan 47	anon 63	stan 42	Turkey 57	istan 38		-		duras, Ind		-
Democratic government	IN/A	4/	0.5	42	37	58				duras, ind		15111,



Ivory Coast, Mali, Pakistan, Senegal, Venezuela and Vietnam (predominantly urban). See Methodological Appendix for details.



Q.48 In the past year, how often, if ever, have you had to do a favor, give a gift or pay a bribe to a government official in order to get services or a document that the government is supposed to provide? Very often, somewhat often, not too often, not at all. [SHOW CARD]

	LATIN	AMERIO	CA									
	Argen-			Guate-	Hond-			Vene-				
	<u>tina</u>	Bolivia	Brazil	mala	uras	Mexico	Peru	zuela				
Very often	3	6	4	6	5	8	7	15				
Somewhat often	3	17	4	9	8	16	17	21				
Not too often	4	15	8	13	13	16	12	14				
Not at all	36	28	76	65	55	38	30	11				
Never (VOL.)	53	30	7	7	18	21	31	38				
Don't know/Refused	1	<u>4</u>	1	1	1	<u>1</u>	<u>3</u>	1				
	100	100	100	101	100	100	100	100				
	EAST EUROPE Pul Graph Slavel											
	Bul-	Czech			Slovak							
	garia		Poland			<u>Ukraine</u>						
Very often	3	2	1	4	5	4						
Somewhat often	3	2	6	9	10	11						
Not too often	14	5	17	20	12	26						
Not at all	69	23	66	55	33	48						
Never (VOL.)	10	69	6	10	40	10						
Don't know/Refused	<u>2</u>	<u>1</u>	<u>4</u>	<u>2</u>	<u>1</u>	0						
	101	102	100	100	101	99						
	AFRICA	4										
	Angola		Ivory					South	Tan-			
	(Luanda)	Ghana	Coast	Kenya	Mali	Nigeria	Senegal	Africa	zania	Uganda		
Very often	24	7	10	20	12	32	5	10	9	11		
Somewhat often	18	12	12	20	18	21	11	8	14	14		
Not too often	10	16	13	25	14	15	14	4	19	15		
Not at all	12	42	45	23	41	27	37	49	43	42		
Never (VOL.)	30	17	20	10	13	4	33	27	13	18		
Don't know/Refused	<u>6</u>	<u>5</u>	<u>0</u>	<u>1</u>	<u>1</u>	<u>1</u>	0	<u>0</u>	<u>3</u>	<u>1</u>		
	100	99	100	99	99	100	100	98	101	101		
	ASIA											
	Bangla-			Indo-		Phili-	South	Viet-				
	desh	China	India	nesia	Japan	ppines	Korea					
Very often	20	N/A	<u>11101a</u> 8	2	N/A	<u>ppines</u>	3	<u>nam</u> N/A				
Somewhat often	24	11/11		5	11/71	11	10	1 N / /A				
Not too often	13		11 6	23		16	9					
Not at all	13 17		6 19	23 29		30	9 64					
	21		19 49	29 39			12					
Never (VOL.)						36						
Don't know/Refused	<u>5</u> 100		<u>6</u> 99	<u>1</u> 99		<u>3</u> 101	<u>2</u> 100					
	100		99	99		101	100					
		T T 4 C/F	13TD G	AND TO								

	MIDDLE EAST AND CONFLICT AREA											
	Egypt		Leb-	Paki-		Uzbek-						
	(Cairo)	<u>Jordan</u>	anon	stan	Turkey	<u>istan</u>						
Very often	N/A	10	8	8	5	4						
Somewhat often		14	12	5	8	10						
Not too often		16	19	3	11	22						
Not at all		40	33	16	29	34						
Never (VOL.)		19	23	63	41	27						
Don't know/Refused		<u>1</u>	<u>5</u>	<u>5</u>	<u>6</u>	<u>4</u>						
		100	100	100	100	101						



NOTE: QUESTIONS 49-55 ASKED OF MUSLIM RESPONDENTS ONLY

Q.49 Turning to another subject, in your opinion, are there any serious threats to Islam today?

	MIDDL	E EAST	AND C			ASIA			
	Egypt		Leb-	Paki-		Uzbek-	_	Bangla-	Indo-
	(Cairo)	Jordan	anon	stan	Turkey	istan		desh	nesia
Yes	N/A	81	74	28	35	41		44	33
No		17	24	61	59	56		43	64
Don't know/Refused		1	2	<u>11</u>	<u>6</u>	<u>4</u>		<u>13</u>	<u>3</u>
		99	100	100	100	101		100	100
	AFRICA	L		_					
		Ivory				Tan-		_	
	Ghana	Coast	Mali	Nigeria	Senegal	zania	<u>Uganda</u>		
Yes	35	68	40	21	58	30	57		
No	59	32	53	56	40	65	31		
Don't know/Refused	<u>6</u>	<u>0</u>	<u>7</u>	<u>23</u>	<u>2</u>	<u>5</u>	<u>13</u>		
	100	100	100	100	100	100	101		

Q.50 What poses the greatest threat to Islam today? (Interviewer instruction: Probe for up to three answers.)

Note: Contact the Pew Research Center for country by country results



Q.51 How much of a role do you think Islam plays in the political life of our country – a very large role, a fairly large role, a fairly small role, or a very small role? [SHOW CARD]

	MIDDL	E EAST	AND CO	ONFLIC	<u> </u>	_	ASIA		
	Egypt		Leb-	Paki-		Uzbek-	-	Bangla-	Indo-
	(Cairo)	Jordan	anon	stan	Turkey	<u>istan</u>		desh	nesia
Very large role	N/A	25	33	35	21	24		22	39
Fairly large role		25	38	21	25	31		34	47
Fairly small role		27	15	11	19	25		15	10
Very small role		22	8	16	24	17		13	2
Don't know/Refused		<u>0</u>	<u>6</u>	<u>17</u>	<u>11</u>	<u>4</u>		16	<u>2</u>
		99	100	100	100	101		100	100

AFRICA Tan-Ivory Ghana Coast Mali Nigeria Senegal zania Uganda Very large role Fairly large role Fairly small role Very small role Don't know/Refused <u>27</u>

NOTE: ASKED OF MUSLIM RESPONDENTS ONLY

Q.52 And how much of a role do you think Islam SHOULD play in the political life of our country – a very large role, a fairly small role, or a very small role? [SHOW CARD]

	MIDDL	E EAST	AND CO	\	ASIA			
	Egypt		Leb-	Paki-		Uzbek-	Bangla-	Indo-
	(Cairo)	<u>Jordan</u>	anon	stan	Turkey	istan	desh	nesia
Very large role	N/A	46	23	75	20	16	42	47
Fairly large role		27	26	11	21	25	32	35
Fairly small role		10	21	1	15	32	8	13
Very small role		15	19	2	30	21	13	4
Don't know/Refused		<u>2</u>	<u>11</u>	<u>10</u>	14	<u>6</u>	<u>4</u>	<u>2</u>
		100	100	99	100	100	99	101

	AFRICA	1							
	'	Ivory			Tan-				
	<u>Ghana</u>	Coast	Mali	Nigeria	Senegal	zania	Uganda		
Very large role	26	37	52	41	31	9	38		
Fairly large role	26	17	18	20	11	8	28		
Fairly small role	22	12	7	12	13	16	13		
Very small role	12	34	22	21	43	39	12		
Don't know/Refused	<u>15</u>	<u>0</u>	1	<u>6</u>	<u>1</u>	<u>27</u>	<u>9</u>		
	101	100	100	100	99	99	100		



Q.53 Here is a list of several statements about the role of religion here and elsewhere. For each statement, please tell me whether you completely agree, mostly agree, mostly disagree, or completely disagree with the statement. [SHOW CARD]

Our schools should focus more on practical subjects and less on religious education

	MIDDL	Cairo) Jordan anon stan Turkey in N/A 18 23 16 45						ASIA	
	Egypt		Leb-	Paki-		Uzbek-		Bangla-	Indo-
	(Cairo)	<u>Jordan</u>	anon	stan	Turkey	<u>istan</u>		<u>desh</u>	nesia
Completely Agree	N/A	18	23	16	45	52		30	3
Mostly Agree		8	27	11	18	29		13	5
Mostly Disagree		30	30	16	13	12		26	26
Completely Disagree		39	18	52	19	6		25	66
Don't know/Refused		<u>4</u>	<u>3</u>	<u>5</u>	<u>5</u>	<u>1</u>		<u>7</u>	0
		99	101	100	100	100		101	100

	AFRICA	AFRICA								
		Ivory				Tan-				
	<u>Ghana</u>	Coast	Mali	Nigeria	Senegal	zania	<u>Uganda</u>			
Completely Agree	20	53	48	22	19	23	35			
Mostly Agree	38	21	23	14	17	22	23			
Mostly Disagree	17	17	17	33	41	18	14			
Completely Disagree	22	9	11	30	23	34	23			
Don't know/Refused	<u>3</u>	<u>0</u>	<u>1</u>	1	<u>0</u>	<u>3</u>	<u>4</u>			
	100	100	100	100	100	100	99			

NOTE: ASKED OF MUSLIM RESPONDENTS ONLY

Q.53 Here is a list of several statements about the role of religion here and elsewhere. For each statement, please tell me whether you completely agree, mostly agree, mostly disagree, or completely disagree with the statement. [SHOW CARD]

b. Women should have the right to decide if they wear a veil.

	MIDDL	E EAST	ASIA					
	Egypt		Leb-	Paki-		Uzbek-	Bang	la- Indo-
	(Cairo)	Jordan	anon	stan	Turkey	istan	desl	nesia
Completely Agree	N/A	19	68	33	80	71	45	30
Mostly Agree		42	22	19	11	13	15	56
Mostly Disagree		24	3	13	3	6	17	11
Completely Disagree		12	5	31	3	10	23	3
Don't know/Refused		<u>2</u>	<u>2</u>	<u>3</u>	<u>3</u>	1	<u>0</u>	<u>0</u>
		99	100	99	100	101	100	100

	AFRICA	1								
	'	Ivory					Tan-			
	<u>Ghana</u>	Coast	Mali	Nigeria	Senegal	zania	<u>Uganda</u>			
Completely Agree	14	58	52	30	47	36	34			
Mostly Agree	34	21	23	15	24	19	12			
Mostly Disagree	27	8	15	28	15	12	13			
Completely Disagree	25	12	9	25	13	31	35			
Don't know/Refused	<u>0</u>	0	1	<u>2</u>	<u>0</u>	2	<u>6</u>			
	100	99	100	100	99	100	100			



Q.53 Here is a list of several statements about the role of religion here and elsewhere. For each statement, please tell me whether you completely agree, mostly agree, mostly disagree, or completely disagree with the statement. [SHOW CARD]

c. There should be restrictions on men and women being employed in the same workplace.

	MIDDL	E EAST	AND C	ONFLIC	CT AREA	<u> </u>	ASIA		
	Egypt		Leb-	Paki-		Uzbek-	Bangla-	Indo-	
	(Cairo)	<u>Jordan</u>	anon	stan	Turkey	<u>istan</u>	desh	nesia	
Completely Agree	N/A	16	24	35	25	45	29	5	
Mostly Agree		43	19	23	12	28	15	24	
Mostly Disagree		35	30	15	14	11	27	49	
Completely Disagree		4	25	21	42	11	27	22	
Don't know/Refused		<u>2</u>	<u>2</u>	<u>6</u>	<u>6</u>	<u>5</u>	<u>2</u>	<u>0</u>	
		100	100	100	99	100	100	100	

	AFRICA	١							
		Ivory				Tan-			
	<u>Ghana</u>	Coast	Mali	Nigeria	Senegal	zania	<u>Uganda</u>		
Completely Agree	7	36	38	36	14	18	24		
Mostly Agree	37	20	22	20	16	16	19		
Mostly Disagree	25	17	26	27	38	16	18		
Completely Disagree	29	27	13	16	32	45	35		
Don't know/Refused	<u>2</u>	0	<u>1</u>	1	<u>0</u>	<u>5</u>	<u>4</u>		
	100	100	100	100	100	100	100		

NOTE: ASKED OF MUSLIM RESPONDENTS ONLY

Q.53 Here is a list of several statements about the role of religion here and elsewhere. For each statement, please tell me whether you completely agree, mostly agree, mostly disagree, or completely disagree with the statement. [SHOW CARD]

d. Women should be able to work outside the home.

	MIDDL	E EAST	\	AS	SIA				
	Egypt		Leb-	Paki-		Uzbek-	Ba	ıngla-	Indo-
	(Cairo)	<u>Jordan</u>	anon	stan	Turkey	istan	<u>d</u>	lesh	nesia
Completely Agree	N/A	14	66	33	66	70		48	22
Mostly Agree		43	25	27	19	24		21	59
Mostly Disagree		24	4	14	5	4		12	15
Completely Disagree		14	4	22	6	2		15	4
Don't know/Refused		<u>5</u>	<u>1</u>	<u>4</u>	<u>4</u>	<u>0</u>		<u>4</u>	0
		100	100	100	100	100	1	100	100

	AFRICA	L							
	<u> </u>	Ivory				Tan-			
	<u>Ghana</u>	Coast	Mali	Nigeria	Senegal	zania	<u>Uganda</u>		
Completely Agree	35	70	54	35	64	47	36		
Mostly Agree	43	20	25	39	28	31	28		
Mostly Disagree	16	5	13	15	4	8	8		
Completely Disagree	6	4	7	10	4	12	23		
Don't know/Refused	<u>0</u>	<u>0</u>	<u>2</u>	<u>1</u>	<u>0</u>	<u>2</u>	<u>4</u>		
	100	99	101	100	100	100	99		



Q.53 Here is a list of several statements about the role of religion here and elsewhere. For each statement, please tell me whether you completely agree, mostly agree, mostly disagree, or completely disagree with the statement. [SHOW CARD]

e. I feel more solidarity these days with Islamic people living around the world.

	MIDDL	E EAST	AND C	ONFLIC	CT AREA	<u> </u>	ASIA		
	Egypt		Leb-	Paki-		Uzbek-	Bangla-	Indo-	
	(Cairo)	<u>Jordan</u>	anon	stan	Turkey	istan	<u>desh</u>	nesia	
Completely Agree	N/A	47	44	44	26	35	47	29	
Mostly Agree		29	32	28	18	39	15	54	
Mostly Disagree		15	9	4	13	12	4	11	
Completely Disagree		9	8	3	26	4	6	1	
Don't know/Refused		<u>0</u>	<u>7</u>	<u>22</u>	<u>17</u>	<u>10</u>	<u>29</u>	<u>5</u>	
		100	100	101	100	100	101	100	

	AFRICA	<u> </u>					
		Ivory				Tan-	
	<u>Ghana</u>	Coast	Mali	Nigeria	Senegal	zania	<u>Uganda</u>
Completely Agree	34	51	61	40	56	32	39
Mostly Agree	44	37	30	42	33	38	30
Mostly Disagree	11	8	3	6	8	7	8
Completely Disagree	5	4	2	3	1	10	13
Don't know/Refused	<u>5</u>	0	<u>3</u>	10	<u>2</u>	13	<u>10</u>
	99	100	99	101	100	100	100

NOTE: ASKED OF MUSLIM RESPONDENTS ONLY

Q.53 Here is a list of several statements about the role of religion here and elsewhere. For each statement, please tell me whether you completely agree, mostly agree, mostly disagree, or completely disagree with the statement. [SHOW CARD]

f. Religious leaders should play a larger role in politics.

	MIDDL	E EAST	AND C	ONFLIC	T AREA	\		ASIA		
	Egypt		Leb-	Paki-		Uzbek-	•	Bangla-	Indo-	
	(Cairo)	<u>Jordan</u>	anon	stan	Turkey	istan		desh	nesia	
Completely Agree	N/A	44	50	32	23	16		50	17	
Mostly Agree		33	22	31	17	24		26	34	
Mostly Disagree		18	12	7	13	24		9	33	
Completely Disagree		5	11	10	37	28		5	15	
Don't know/Refused		<u>0</u>	<u>5</u>	<u>20</u>	<u>9</u>	8		<u>10</u>	<u>1</u>	
		100	100	100	99	100		100	100	

	AFRICA	\								
		Ivory					Tan-			
	Ghana	Coast	Mali	Nigeria	Senegal	zania	<u>Uganda</u>			
Completely Agree	18	42	46	57	22	19	30			
Mostly Agree	42	17	18	34	14	17	19			
Mostly Disagree	21	14	19	4	22	19	13			
Completely Disagree	15	26	14	4	42	34	28			
Don't know/Refused	<u>4</u>	<u>0</u>	<u>2</u>	1	0	<u>11</u>	<u>10</u>			
	100	99	99	100	100	100	100			



Q.53 Here is a list of several statements about the role of religion here and elsewhere. For each statement, please tell me whether you completely agree, mostly agree, mostly disagree, or completely disagree with the statement. [SHOW CARD]
SUMMARY TABLE -- PERCENT "COMPLETELY AGREE"

		MIDDL	E EAST	AND C	A	ASIA			
a.	Schools focus on practical subjects and less on religious education	Egypt (Cairo) N/A	Jordan 18	Leb- anon 23	Paki- stan 16	Turkey 45	Uzbek- <u>istan</u> 52	Bangla- desh 30	Indo- nesia 3
b.	Women have right to decide if they wear a veil.	N/A	19	68	33	80	71	45	30
c.	Restrictions on men and women being employed in the same workplace.	N/A	16	24	35	25	45	29	5
d.	Women able to work outside the home.	N/A	14	66	33	66	70	48	22
e.	I feel more solidarity these days with Islamic people living around the world.	N/A	47	44	44	26	35	47	29
f.	Religious leaders should play a larger role in politics.	N/A	44	50	32	23	16	50	17

		AFRICA						
			Ivory				Tan-	
		Ghana	Coast	Mali	Nigeria	Senegal	zania	<u>Uganda</u>
a.	Schools focus on practical subjects and less on religious educ	20	53	48	22	19	23	35
b.	Women have right to decide if they wear a veil.	14	58	52	30	47	36	34
c.	Restrictions on men and women being employed in the same workplace.	7	36	38	36	14	18	24
d.	Women able to work outside the home.	35	70	54	35	64	47	36
e.	I feel more solidarity these days with Islamic people living around the world.	34	51	61	40	56	32	39
f.	Religious leaders should play a larger role in politics.	18	42	46	57	22	19	30



Q.54 Some people believe Islam should tolerate diverse interpretations of its teachings. Others believe there is only one true interpretation of the teachings of Islam. Which of these two points of view are closer to your own?

	MIDDL	E EAST	1	ASIA					
	Egypt		Leb-	Paki-		Uzbek-		Bangla-	Indo-
	(Cairo)	<u>Jordan</u>	anon	<u>stan</u>	<u>Turkey</u>	<u>istan</u>		desh	nesia
Tolerate diverse interpretations of Islam	N/A	N/A	N/A	20	20	17		40	54
Only one true interpretation of Islam				43	67	67		52	44
Don't know/Refused				37 100	<u>11</u> 98	<u>16</u> 100		<u>8</u> 100	<u>2</u> 100

AFRICA Sene-Tan-Uga-Ivory <u>Ghana</u> Coast Mali Nigeria gal zania <u>nda</u> Tolerate diverse interpretations 33 48 23 17 29 22 of Islam Only one true interpretation of 61 53 51 75 53 82 71 Islam Don't know/Refused 100 100 100 100 100 100 100

NOTE: ASKED OF MUSLIM RESPONDENTS ONLY

Q.55 Some people think that suicide bombing and other forms of violence against civilian targets are justified in order to defend Islam from its enemies. Other people believe that, no matter what the reason, this kind of violence is never justified. Do you personally feel that this kind of violence is often justified to defend Islam, sometimes justified, rarely justified, or never justified? [SHOW CARD]

	MIDDL	E EAST	AND CO	ONFLIC	T AREA	<u> </u>	ASIA		
	Egypt		Leb-	Paki-		Uzbek-		Bangla-	Indo-
	(Cairo)	<u>Jordan</u>	anon	stan	Turkey	istan		<u>desh</u>	nesia
Often justified	N/A	15	48	19	4	1		18	5
Sometimes justified		28	25	14	9	6		26	22
Rarely justified		23	9	5	7	6		14	16
Never justified		26	12	38	64	78		23	54
Don't know/Refused		<u>8</u>	<u>6</u>	<u>23</u>	14	9		<u>19</u>	<u>3</u>
		100	100	99	98	100		100	100

	AFRICA	١					
		Ivory			Tan-		
	<u>Ghana</u>	Coast	Mali	<u>Nigeria</u>	Senegal	zania	<u>Uganda</u>
Often justified	5	25	9	21	13	4	7
Sometimes justified	25	31	23	26	15	14	22
Rarely justified	14	17	22	19	19	14	11
Never justified	43	27	35	26	50	56	52
Don't know/Refused	<u>12</u>	<u>0</u>	<u>11</u>	<u>8</u>	<u>3</u>	12	8
	99	100	100	100	100	100	100



Q.56 Now I'd like to ask some questions about how you have been getting most of your news. Where do you most often turn to get news about national and international issues—television, newspapers, radio, magazines, or the Internet?

	NORTH	I AMERI	CA		LATIN	AMERI	CA					
	United				Argen-			Guate-	Hon-			Vene-
	States	Canada			tina	Bolivia	Brazil	mala	duras	Mexico	Peru	zuela
Television	67	52			68	69	78	63	73	72	72	75
Newspapers	17	26			10	9	11	19	10	10	7	19
Radio	7	12			19	20	7	15	17	14	18	5
Magazines	1	1			*	1	1	*	*	0	0	*
Internet	6	8			1	1	2	1	*	2	2	1
Other (VOL.)	1	1			1	0	*	*	*	*	0	0
Don't know/Refused	<u>1</u>	<u>0</u>			<u>0</u>	0	1	<u>1</u>	<u>0</u>	<u>1</u>	<u>0</u>	<u>0</u>
Don't know/Keruseu	100	100			<u>0</u> 99	100	100	<u>1</u> 99	100	<u>1</u> 99	<u>0</u> 99	100
	100	100			"	100	100	,,	100))	,,,	100
	WEST I	EUROPE		Common	_		EAST E		E		Slovak	
		Г	Tr . 1	Germany		CDD	Bul-	Czech	D.11	D		T.II
Tale initia	Britain	France	<u>Italy</u>	<u>Total</u>	FRG	<u>GDR</u>	garia 00		Poland		Repub.	
Television	60	61	74	56	55	61	80	62	83	84	71	75
Newspapers	24	18	20	28	30	19	7	22	7	6	12	10
Radio	11	17	2	11	10	15	7	10	7	8	12	12
Magazines	*	1	*	1	1	2	0	1	1	*	2	*
Internet	3	2	1	3	3	3	1	5	1	*	4	1
Other (VOL.)	1	0	1	0	*	0	2	*	*	1	0	1
Don't know/Refused	<u>0</u>	<u>0</u>	<u>1</u>	<u>0</u>	1	<u>0</u>	<u>3</u>	<u>0</u>	<u>1</u>	<u>1</u>	<u>0</u>	<u>0</u>
	99	99	99	99	100	100	100	100	100	100	101	99
	AFRICA	1										
	Angola		Ivory					South	Tan-			
	(Luanda)	<u>Ghana</u>	Coast	<u>Kenya</u>	<u>Mali</u>	<u>Nigeria</u>	Senegal	<u>Africa</u>	<u>zania</u>	<u>Uganda</u>		
Television	50	22	58	17	37	46	32	54	13	2		
Newspapers	7	6	9	7	4	11	5	11	9	4		
Radio	24	69	30	73	55	40	62	28	74	88		
Magazines	1	0	1	0	0	1	0	1	0	0		
Internet	2	0	2	0	1	1	1	1	1	0		
Other (VOL.)	14	1	0	1	2	1	0	4	2	3		
Don't know/Refused	<u>2</u>	<u>2</u>	0	<u>1</u>	<u>1</u>	0	<u>0</u>	<u>1</u>	<u>1</u>	<u>2</u>		
	100	100	100	99	100	100	100	100	100	99		
	ASIA											
	Bangla-			Indo-		Phili-	South	Viet-	•			
	desh	China	India	nesia	Japan	ppines	Korea	nam				
Television	49	78	61	92	71	77	70	84				
Newspapers	25	15	14	5	24	6	17	12				
Radio	20	1	16	3	2	16	1	2				
Magazines	0	*	0	*	*	1	0	0				
Internet	0	4	0	*	3	*	12	1				
Other (VOL.)	2	*	7	0	0	1	*	0				
Don't know/Refused	<u>3</u>	1	<u>2</u>	0	0	0	0	1				
_ == == ===============================	<u>9</u>	<u>1</u> 99	100	100	100	101	100	100				
	MIDDI											
	Faynt	L EAST	AND C	ONFLIC'	1 AKEA	I Izbek-		Note: D	ata based	on natio	nal samn	les excent

	MIDDL	E EAST.	AND CO	ONFLIC	T AREA	l.
	Egypt		Leb-	Paki-		Uzbek-
	(Cairo)	<u>Jordan</u>	anon	stan	Turkey	<u>istan</u>
Television	80	72	88	51	93	86
Newspapers	9	10	6	12	4	8
Radio	8	12	3	16	2	3
Magazines	2	4	0	0	*	*
Internet	0	2	2	0	*	*
Other (VOL.)	1	0	0	8	1	2
Don't know/Refused	<u>0</u>	<u>0</u>	<u>1</u>	<u>13</u>	<u>0</u>	<u>0</u>
	100	100	100	100	100	99



Q.57 And what is your next most frequent source of news about national and international issues—television, newspapers, radio, magazines, or the Internet?

	NORTH	I AMERI	CA		LATIN	AMERI	CA					
	United			-	Argen-			Guate-	Hon-			Vene-
	States	Canada			tina	Bolivia	Brazil	mala	duras	Mexico	Peru	zuela
Television	23	30			23	25	14	24	17	19	18	20
Newspapers	44	39			28	29	37	41	35	23	40	51
Radio	16	17			35	37	38	28	41	32	37	23
Magazines	3	4			1	1	4	1	*	2	0	*
Internet	11	9			3	5	4	2	1	2	2	4
Other (VOL.)	1	1			3	*	1	1	*	1	1	1
Don't know/Refused	1	<u>1</u>			7	<u>2</u>	3	<u>3</u>	6	21	<u>2</u>	1
Don't know/Refused	99	101			100	<u>2</u> 99	101	100	100	$\frac{21}{100}$	100	100
	,,,	101			100	,,,	101	100	100	100	100	100
		EUROPE					EAST E		<u>C</u>		C1 1	
	Great		T. 1	Germany		CDD	Bul-	Czech	D 1 1	ъ.	Slovak	
m.1. : :	Britain	France	<u>Italy</u>	<u>Total</u>	FRG	<u>GDR</u>	garia		Poland			<u>Ukraine</u>
Television	26	22	20	30	30	30	11	29	13	10	24	18
Newspapers	44	40	45	45	44	50	43	40	38	45	37	54
Radio	19	21	15	15	15	16	31	20	37	33	27	20
Magazines	2	7	6	3	3	2	1	2	5	2	6	3
Internet	5	7	4	5	6	2	1	6	1	1	5	2
Other (VOL.)	1	1	1	0	1	*	5	1	1	4	1	2
Don't know/Refused	<u>2</u>	<u>12</u>	<u>9</u>	<u>1</u>	<u>1</u>	<u>0</u>	<u>8</u>	1	<u>4</u>	<u>4</u>	0	<u>1</u>
	99	110	100	99	100	100	100	99	99	99	100	100
	AFRICA	4										
	Angola		Ivory					South	Tan-			
	(Luanda)	Ghana	Coast	Kenya	Mali	Nigeria	Senegal	Africa	zania	<u>Uganda</u>		
Television	29	36	28	17	45	33	49	22	17	5		
Newspapers	16	12	29	43	15	19	12	37	45	46		
Radio	44	19	37	22	32	37	27	34	18	9		
Magazines	5	0	3	2	0	2	1	2	1	1		
Internet	2	1	3	1	1	1	1	1	1	0		
Other (VOL.)	2	7	0	5	1	7	1	2	12	16		
Don't know/Refused	<u>2</u>	25	0	10	<u>6</u>	<u>1</u>	9	<u>2</u>	<u>6</u>	23		
	100	100	100	100	100	100	100	100	100	100		
	ASIA											
	Bangla-			Indo-		Phili-	South	Viet-	•			
	desh	China	India	nesia	Japan	ppines	Korea	nam				
Television	52	16	12	5	26	17	25	12				
Newspapers	21	57	46	53	61	27	45	55				
Radio	15	10	15	36	5	49	6	14				
Magazines	0	10	0	1	3	2	2	14				
Internet	0	4	0	1	5	*	18	2				
					3 *							
Other (VOL.)	1	3	15	3		3	3	2				
Don't know/Refused	<u>10</u>	8	11	2	0	<u>2</u>	100	14				
	99	99	99	101	100	100	100	100				
	MIDDL	E EAST	AND C	ONFLIC	T ARE	<u> </u>		M	. 1		1	1

	MIDDL	E EAST	AND CO	ONFLIC	T AREA	<u> </u>
	Egypt		Leb-	Paki-		Uzbek-
	(Cairo)	<u>Jordan</u>	anon	stan	Turkey	istan
Television	16	15	8	15	5	9
Newspapers	40	22	37	35	65	50
Radio	27	43	26	23	16	23
Magazines	1	6	4	1	0	1
Internet	4	6	6	1	1	1
Other (VOL.)	0	2	2	6	3	6
Don't know/Refused	12	<u>6</u>	16	19	<u>8</u>	10
	100	100	99	100	98	100



Q.58 Do you use a computer at your workplace, at school, at home, or anywhere else on at least an occasional basis?

	NORTH	AMERI	CA		LATIN	AMERI	CA					
	United			_	Argen-			Guate-	Hon-			Vene-
	States	Canada			<u>tina</u>	Bolivia	Brazil	<u>mala</u>	duras	Mexico	<u>Peru</u>	<u>zuela</u>
Yes	74	75			30	31	22	38	23	30	26	50
No	26	25			70	69	77	61	76	69	74	50
Don't know/Refused	<u>0</u>	<u>0</u>			0	<u>0</u>	<u>1</u>	<u>1</u>	<u>1</u>	0	0	<u>0</u>
	100	100			100	100	100	100	100	99	100	100
	WEST I	EUROPE					EAST E	UROPE	E			
	Great			German	y		Bul-	Czech			Slovak	
	Britain	France	<u>Italy</u>	Total	FRG	<u>GDR</u>	garia	Repub.	Poland	Russia	Repub.	<u>Ukraine</u>
Yes	59	60	34	63	64	58	19	59	33	19	52	22
No	41	40	66	37	36	42	81	41	67	81	48	78
Don't know/Refused	<u>0</u>	<u>0</u>	<u>0</u>	<u>0</u>	<u>0</u>	<u>0</u>	<u>0</u>	<u>0</u>	<u>0</u>	<u>0</u>	<u>0</u>	<u>0</u>
	100	100	100	100	100	100	100	100	100	100	100	100
	AFRICA	Λ	Ī					G : 41	T			
	Angola	CI	Ivory	17	3.6.11	. .	G 1	South	Tan-			
V 7	(Luanda)		Coast	Kenya	<u>Mali</u>		Senegal	Africa	<u>zania</u>	<u>Uganda</u>		
Yes No	19	12	37	13	13	24	29	21	5	5		
No Don't know/Refused	77	87	63	85	86	73	71	79	93	94		
Don t know/Refused	$\frac{4}{100}$	$\frac{1}{100}$	$\frac{0}{100}$	<u>2</u> 100	1 100	$\frac{3}{100}$	<u>0</u> 100	<u>0</u> 100	$\frac{2}{100}$	$\frac{1}{100}$		
	100	100	100	100	100	100	100	100	100	100		
	ASIA											
	Bangla-			Indo-		Phili-	South	Viet-	-			
	desh	China	India	nesia	Japan	ppines	Korea	nam				
Yes	8	35	6	12	51	12	73	23				
No	92	65	93	88	49	88	27	77				
Don't know/Refused	0	<u>0</u>	1	0	0	0	0	<u>0</u>				
	100	100	100	100	100	100	100	100				
	MIDDI	EEAST	AND	ONELIC	TADE							

	MIDDL	E EAST	AND C	ONFLIC	T AREA	١		
	Egypt		Leb-	Paki-		Uzbek-		
	(Cairo)	<u>Jordan</u>	anon	stan	Turkey	<u>istan</u>		
Yes	30	30	50	7	23	16		
No	70	69	50	90	77	84		
Don't know/Refused	<u>0</u>	<u>0</u>	<u>0</u>	<u>3</u>	<u>0</u>	0		
	100	99	100	100	100	100		



Q.59 Do you ever go online to access the Internet or World Wide Web or to send and receive email?

	NORTH	AMEDI	(CA		I ATIN	AMERI	CA					
	United	AMEN	CA		Argen-	AMERI	CA	Guate-	Hon-			Vene-
	States	Canada			tina	Bolivia	Brazil	mala	duras	Mexico	Peru	zuela
Yes	64	68			21	22	17	25	16	24	19	39
No	9	7			9	9	5	13	7	6	5	11
Does not use a computer	<u>27</u>	<u>25</u>			<u>70</u>	<u>69</u>	<u>78</u>	<u>62</u>	77	<u>70</u>	<u>74</u>	<u>50</u>
Boes not use a compater	$\frac{27}{100}$	100			100	100	100	100	100	100	98	100
	100	100			100	100	100	100	100	100	70	100
	WEST I	EUROPE	;				EAST E	UROPE	2			
	Great			Germany	V		Bul-	Czech			Slovak	
	Britain	France	Italy	Total	FRG	GDR	garia	Repub.	Poland	Russia	Repub.	Ukraine
Yes	47	41	28	47	49	38	13	48	20	7	33	11
No	13	18	6	16	15	20	6	11	13	11	19	10
Does not use a computer	41	40	66	<u>37</u>	36	42	81	41	67	82	48	<u>78</u>
1	101	99	100	100	100	100	100	100	100	100	100	99
	AFRICA	١										
	Angola		Ivory					South	Tan-			
	(Luanda)	Ghana	Coast	Kenya	Mali	Nigeria	Senegal	Africa	zania	Uganda		
Yes	7	11	24	8	6	18	20	10	4	3		
No	12	1	12	4	5	5	9	11	1	2		
Does not use a computer	81	88	63	88	87	<u>77</u>	71	<u>79</u>	<u>95</u>	<u>95</u>		
•	100	100	99	100	98	100	100	100	100	100		
	ASIA											
	Bangla-			Indo-		Phili-	South	Viet-	•			
	desh	China	India	nesia	Japan	ppines	Korea	nam				
Yes	1	24	3	5	41	8	67	15				
No	6	11	3	7	10	4	6	8				
Does not use a computer	<u>92</u>	<u>65</u>	94	88	49	88	27	77				
1	99	100	100	100	100	100	100	100				

	Egypt		Leb-	Paki-		Uzbek-
	(Cairo)	<u>Jordan</u>	anon	stan	Turkey	<u>istan</u>
Yes	24	24	36	4	18	4
No	6	6	14	3	5	12
Does not use a computer	<u>70</u>	<u>70</u>	<u>50</u>	93	<u>77</u>	84
	100	100	100	100	100	100



Q.60 Do you...? a. own a computer

о ш о о р ш о о												
	NORTH	I AMERI	CA		LATIN	AMERI	CA					
	United			_	Argen-			Guate-	Hon-			Vene-
	States	Canada			<u>tina</u>	Bolivia	Brazil	mala	duras	Mexico	Peru	zuela
Yes	70	69			27	18	18	27	16	66	10	39
No	30	31			72	82	82	73	84	33	90	59
Don't know/Refused	<u>0</u>	<u>0</u>			<u>0</u>	<u>0</u>	<u>0</u>	<u>0</u>	<u>0</u>	<u>1</u>	<u>0</u>	<u>1</u>
	100	100			99	100	100	100	100	100	100	99
							T					
	Great	EUROPE		German	-		EAST I	Czech	<u>s</u>		Slovak	
	Britain	Erongo	Italy	Total	FRG	GDR			Dolond	Russia		Lileroine
Yes	<u>55</u>	France 52	Italy 38	60	61	52	garia 9	Repub. 54	Poland 28		Repub.	<u>Ukraine</u> 11
No	33 45	48	62	40	39	32 48	9 91	34 46	28 69	7 92	60	89
Don't know/Refused	<u>0</u>	<u>0</u>	<u>0</u>	<u>0</u>	<u>0</u>	<u>0</u>	<u>0</u>	<u>0</u>	<u>2</u>	<u>1</u>	<u>0</u>	<u>0</u>
Don't know/Keruseu	100	100	100	100	100	100	100	100	<u>2</u> 99	$\frac{1}{100}$	100	100
	100	100	100	100	100	100	100	100	,,,	100	100	100
	AFRICA	A										
	Angola		Ivory					South	Tan-			
	(Luanda)	Ghana	Coast	Kenya	Mali	Nigeria	Senegal	Africa	zania	Uganda		
Yes	6	1	6	1	2	5	3	10	2	1		
No	94	97	94	99	97	94	96	90	97	93		
Don't know/Refused	<u>0</u>	1	0	0	<u>1</u>	<u>1</u>	<u>1</u>	<u>0</u>	1	<u>6</u>		
	100	99	100	100	100	100	100	100	100	100		
	ACTA											
	ASIA			Indo-		Phili-	South	Viet-	-			
	Bangla-	China	India		Japan		Korea					
Yes	desh 2	28	1	nesia 4	<u>5apan</u> 61	ppines 7	86	<u>nam</u> 13				
No	98	72	98	96	39	93	80 14	87				
Don't know/Refused	<u>0</u>		1	<u>0</u>	<u>0</u>	<u>0</u>	0	<u>0</u>				
Don't know/Keiused	100	<u>0</u> 100	$\frac{1}{100}$	100	100	100	100	100				
	100	100	100	100	100	100	100	100				
	MIDDL	E EAST	AND C	ONFLIC	CT AREA	A						
	Egypt		Leb-	Paki-		Uzbek-	•	Note: D	ata basec	l on natio	nal samp	les except:
	(Cairo)	<u>Jordan</u>	anon	stan	Turkey					Brazil, C		
**		~ -						<i>a</i> ,	1 11	1 T	1° 7 1	



Note: Data based on national samples except Angola, Bolivia, Brazil, China, Egypt, Guatemala, Honduras, India, Indonesia, Ivory Coast, Mali, Pakistan, Senegal, Venezuela and Vietnam (predominantly urban). See Methodological Appendix for details.



Q.60 Do you...? b. own a cell phone

	NORTH	I AMERI	[CA		I.ATIN	AMERI	CA					
	United	TIME	1071	•	Argen-	THITLE	C/1	Guate-	Hon-			Vene-
	States	Canada			tina	Bolivia	Brazil	mala	duras	Mexico	Peru	zuela
Yes	61	48			28	33	36	47	24	37	19	52
No	39	52			72	67	64	53	76	63	81	48
Don't know/Refused	0	<u>0</u>			0	0	<u>0</u>	0	0	<u>0</u>	<u>0</u>	<u>0</u>
Don't know/Refused	100	100			100	100	100	100	100	100	100	100
	100	100			100	100	100	100	100	100	100	100
	WEST I	EUROPE	;				EAST E	UROPE	2			
	Great			Germany	y		Bul-	Czech			Slovak	
	Britain	France	Italy	Total	FRG	GDR	garia	Repub.	Poland	Russia	Repub.	Ukraine
Yes	76	66	79	71	71	70	22	74	40	8	59	10
No	24	64	21	29	29	30	77	26	58	91	41	90
Don't know/Refused	0	0	0	0	0	0	1	0	<u>2</u>	1	0	0
	100	130	100	100	100	100	100	100	100	100	100	100
Yes No Don't know/Refused	AFRICA Angola (Luanda) 10 89 1 100	Ghana 8 91 1 100	Ivory <u>Coast</u> 34 66 <u>0</u> 100	Kenya 9 91 0 100	Mali 7 93 <u>0</u> 100	Nigeria 11 88 1 100	Senegal 24 76 0 100	South <u>Africa</u> 33 67 0 100	Tan- <u>zania</u> 10 90 <u>0</u> 100	Uganda 10 89 <u>1</u> 100		
Yes No Don't know/Refused	ASIA Bangla- desh 10 90 0 100	<u>China</u> 50 50 0 100	India 2 97 1 100	Indo- nesia 8 92 0 100	Japan 73 27 <u>0</u> 100	Phili- ppines 28 72 0 100	South <u>Korea</u> 93 7 <u>0</u> 100	Viet- <u>nam</u> 11 88 <u>1</u> 100				

	MIDDL	E EASI.	AND CO	JNFLIC	I AKEA	<u> </u>
	Egypt		Leb-	Paki-		Uzbek-
	(Cairo)	<u>Jordan</u>	anon	stan	Turkey	istan
Yes	37	35	62	5	49	2
No	63	65	38	94	50	97
Don't know/Refused	<u>0</u>	<u>0</u>	<u>0</u>	<u>1</u>	<u>1</u>	<u>0</u>
	100	100	100	100	100	99

Note: Data based on national samples except: Angola, Bolivia, Brazil, China, Egypt, Guatemala, Honduras, India, Indonesia, Ivory Coast, Mali, Pakistan, Senegal, Venezuela and Vietnam (predominantly urban). See Methodological Appendix for details.



Q.60 Do you...?

watch an international news channel such as (give example specific to country)

Note: Please contact the Pew Research Center for country specific wording

NORTH MERICA LATIN MERICA States Canada States States	nela 50 40 0 00 00 raine 17
States Canada	nela 50 40 0 00 00 raine 17
Yes 80 80 20 21 58 61 87 37 27 71 82 40	60 40 0 00 00 raine 17
No 20 21 58 61 87 37 27 71 82 40	140 00 000 raine 17 33
Don't know/Refused 0 0 101 100 101 100	0 00 raine 17 33
Mest europe 100 101 100 10	raine 17
Mest Europe Great Germany Bul- Czech Poland Russia Repub Ukrai	raine 17
Great France Italy Total FRG GDR garia Repub Poland Russia Repub Ukrai	17 33
Yes Britain France Italy Total FRG GDR garia Repub. Poland Russia Repub. Ukrai Yes 38 17 16 49 51 43 29 35 24 6 38 17 No 62 83 84 51 49 57 70 65 73 93 62 83 Don't know/Refused 0 0 0 0 0 0 100 100 100 100 100 100 2 1 0 2 1 0 0 0 0 0 0 100 100 100 100 100 100 99 100	17 33
Britain France Italy Total FRG GDR garia Repub. Poland Russia Repub. Ukrai Yes 38 17 16 49 51 43 29 35 24 6 38 17 No 62 83 84 51 49 57 70 65 73 93 62 83 84 51 49 57 70 65 73 93 62 83 84 51 49 57 70 65 73 93 62 83 84 51 100 1	17 33
Yes 38 17 16 49 51 43 29 35 24 6 38 17 No 62 83 84 51 49 57 70 65 73 93 62 83 Don't know/Refused 0 0 0 0 0 0 1 0 2 1 0 0 0 0 1 0 2 1 0 <td>33</td>	33
Don't know/Refused \[\begin{array}{c ccccccccccccccccccccccccccccccccccc	
AFRICA	0
AFRICA	
Angola (Luanda)Ivory GhanaSouth Coast CoastKenya MaliMigeria 37Senegal SenegalAfrica AfricaZania ZaniaUgandaYes16354631403755103015	00
Angola (Luanda)Ivory GhanaSouth Coast CoastKenya MaliMigeria 37Senegal SenegalAfrica AfricaZania ZaniaUgandaYes16354631403755103015	
Yes Coast Kenya Mali Nigeria Senegal Africa zania Uganda 40 37 55 10 30 15	
Yes 16 35 46 31 40 37 55 10 30 15	
No 80 63 54 66 60 61 44 88 67 84	
Don't know/Refused $\frac{4}{2}$ $\frac{2}{2}$ $\frac{0}{2}$ $\frac{2}{2}$ $\frac{1}{2}$ $\frac{1}{2}$ $\frac{3}{2}$ $\frac{1}{2}$	
100 100 100 99 100 100 100 99 100 100	
ASIA	
Bangla- Indo- Phili- South Viet-	
<u>desh China India nesia Japan ppines Korea nam</u>	
Yes 12 8 9 5 26 30 34 11	
No 86 90 89 95 74 70 65 88	
Don't know/Refused $\underline{1}$ $\underline{2}$ $\underline{2}$ $\underline{0}$ $\underline{0}$ $\underline{0}$ $\underline{1}$ $\underline{1}$	
99 100 100 100 100 100 100 100	
MIDDLE FAST AND CONFLICT AREA	

	MIDDL	E EAST	AND CO	ONFLIC	T AREA	<u> </u>
	Egypt		Leb-	Paki-		Uzbek-
	(Cairo)	<u>Jordan</u>	anon	stan	Turkey	<u>istan</u>
Yes	53	37	46	17	28	9
No	47	62	53	82	71	91
Don't know/Refused	<u>0</u>	<u>1</u>	<u>0</u>	1	<u>1</u>	0
	100	100	99	100	100	100

Note: Data based on national samples except: Angola, Bolivia, Brazil, China, Egypt, Guatemala, Honduras, India, Indonesia, Ivory Coast, Mali, Pakistan, Senegal, Venezuela and Vietnam (predominantly urban). See Methodological Appendix for details.



Q.60 Do you...? SUMMARY "YES"

		NORTH	(AMER)	ICA		LATIN	AMERI	ICA					
		United			_	Argen-			Guate-	Hon-			Vene-
		States	Canada			tina	Bolivia	<u>Brazil</u>	<u>mala</u>	duras	Mexico	Peru	zuela
a.	own a computer	70	69			27	18	18	27	16	66	10	39
b.	own a cell phone	61	48			28	33	36	47	24	37	19	52
c.	watch an international news channel such as (make specific to country)	80	80			41	38	12	63	73	27	18	60
		WEST I	EUROPE	2				EAST I	EUROPE	E			
		Great		-	German	y		Bul-	Czech	_		Slovak	
		<u>Britain</u>	France	<u>Italy</u>	Total	FRG	<u>GDR</u>	garia	Repub.	Poland	Russia	Repub.	<u>Ukraine</u>
a.	own a computer	55	52	38	60	61	52	9	54	28	7	40	11
b.	own a cell phone	76	66	79	71	71	70	22	74	40	8	59	10
c.	watch an international news channel such as (make specific to country)	38	17	16	49	51	43	29	35	24	6	38	17
		AFRICA	\										
		Angola		Ivory					South	Tan-			
		(Luanda)	Ghana	Coast	Kenya	Mali	Nigeria	Senegal	Africa	zania	Uganda		
a.	own a computer	6	1	6	1	2	5	3	10	2	1		
b.	own a cell phone	10	8	34	9	7	11	24	33	10	10		
c.	watch an international news channel such as (make specific to country)	16	35	46	31	40	37	55	10	30	15		
		ASIA											
		Bangla-			Indo-		Phili-	South	Viet-	•			
		desh	China	<u>India</u>	<u>nesia</u>	<u>Japan</u>	ppines	Korea	nam				
a.	own a computer	2	28	1	4	61	7	86	13				
b.	own a cell phone	10	50	2	8	73	28	93	11				
c.	watch an international news channel such as (make specific to country)	12	8	9	5	26	30	34	11				
		MIDDL	E EAST	AND C	ONFLIC	T ARE	4						
		Egypt	-~-	Leb-	Paki-		Uzbek-	-	Note: D	ata based	l on natio	nal samn	les except:
		(Cairo)	<u>Jordan</u>	anon	stan	Turkey	<u>istan</u>				Brazil, C		
a.	own a computer	28	31	49	6	14	2				duras, Ind		
b.	own a cell phone	37	35	62	5	49	2				i, Pakista		
c.	watch an international news channel such as (make specific to country)	53	37	46	17	28	9				ietnam (¡ hodologio		-





The Pew Research Center for the People and the Press Pew Global Attitudes Project

For each statement please tell me whether you completely agree, mostly agree, mostly disagree or completely disagree. "People should be willing to pay higher prices in order to protect the environment."

	United	Great			German	y	
	States	Britain	France	<u>Italy</u>	<u>Total</u>	FRG	<u>GDR</u>
Completely Agree	30	23	26	20	23	22	24
Mostly Agree	40	37	32	33	36	36	40
Mostly Disagree	17	24	22	19	25	25	23
Completely Disagree	11	14	18	24	9	9	7
Don't know/Refused	<u>2</u>	<u>2</u>	<u>2</u>	<u>4</u>	<u>7</u>	<u>8</u>	<u>6</u>
	100	100	100	100	100	100	100

Please tell me whether you completely agree, mostly agree, mostly disagree or completely disagree with the Q.17 following statements. [SHOW CARD]

d. Protecting the environment should be given priority, even if it causes slower economic growth and some loss of jobs

	United	Great			German	у	
	States	Britain	<u>France</u>	<u>Italy</u>	<u>Total</u>	FRG	<u>GDR</u>
Completely Agree	25	36	25	40	34	34	32
Mostly Agree	44	45	41	42	44	47	36
Mostly Disagree	18	14	21	11	15	13	22
Completely Disagree	8	3	12	2	6	6	8
Don't know/Refused	<u>4</u>	<u>2</u>	<u>1</u>	<u>4</u>	<u>1</u>	<u>0</u>	<u>2</u>
	99	100	100	99	100	100	100



Q.17 Please tell me whether you completely agree, mostly agree, mostly disagree or completely disagree with the following statements. [SHOW CARD]

b. Success in life is pretty much determined by forces outside our control

	Fra			Gerr			Great 1	Britain	Ita	aly
	<u>1991</u>	<u>2002</u>		<u>1991</u>	<u>2002</u>		<u>1991</u>	<u>2002</u>	<u>1991</u>	<u>2002</u>
Completely Agree	23	19		12	23		16	14	15	17
Mostly Agree	34	35		47	45		35	34	49	49
Mostly Disagree	23	30		29	24		30	31	18	25
Completely Disagree	13	14		4	7		12	17	13	6
Don't know/Refused	7	2		8	<u>1</u>		<u>7</u>	<u>3</u>	<u>5</u>	3
	100	100		100	100		100	99	100	100
	Bulg	garia		Pol	and		Rus	ssia	Ukr	aine
	1991	2002		<u> 1991</u>	2002		1991	2002	1991	2002
Completely Agree	41	12		24	20		18	16	20	27
Mostly Agree	32	40		42	43		41	36	45	35
Mostly Disagree	12	22		22	21		20	27	22	22
Completely Disagree	3	6		4	8		8	9	3	13
Don't know/Refused	<u>12</u>	<u>20</u>		<u>8</u>	<u>9</u>		<u>13</u>	<u>12</u>	<u>10</u>	<u>4</u>
	100	100		100	101		100	100	100	101
	Czech	Repub.		Slovak	Repub.		Fmr W.	Germ.	Fmr E.	Germ.
	1991	Repub. 2002		Slovak 1991	Repub. 2002		Fmr W.	Germ. 2002	Fmr E.	Germ. 2002
Completely Agree										
Completely Agree Mostly Agree	<u>1991</u>	2002		<u>1991</u>	2002		1991	2002	1991	2002
1 2 0	1991 12	2002 10		<u>1991</u> 14	2002 10		1991 13	2002 20	<u>1991</u> 11	<u>2002</u> 32
Mostly Agree	1991 12 40	2002 10 37		1991 14 45	2002 10 39		1991 13 48	2002 20 47	1991 11 41	2002 32 35
Mostly Agree Mostly Disagree	1991 12 40 27	2002 10 37 37 11		1991 14 45 19 7	2002 10 39 35 13		1991 13 48 29 4	2002 20 47 25 7	1991 11 41 29	2002 32 35 22
Mostly Agree Mostly Disagree Completely Disagree	1991 12 40 27 11	2002 10 37 37		1991 14 45 19	2002 10 39 35		1991 13 48 29	2002 20 47 25	1991 11 41 29 4	2002 32 35 22 11
Mostly Agree Mostly Disagree Completely Disagree	1991 12 40 27 11 10	2002 10 37 37 11 4	United	1991 14 45 19 7 15 100	2002 10 39 35 13 3		1991 13 48 29 4 6	2002 20 47 25 7 1	1991 11 41 29 4 15	2002 32 35 22 11 *
Mostly Agree Mostly Disagree Completely Disagree	1991 12 40 27 11 10 100	2002 10 37 37 11 4 99		1991 14 45 19 7 15	2002 10 39 35 13 3 100	2002	1991 13 48 29 4 6	2002 20 47 25 7 1	1991 11 41 29 4 15	2002 32 35 22 11 *
Mostly Agree Mostly Disagree Completely Disagree Don't know/Refused	1991 12 40 27 11 10	2002 10 37 37 11 4	United 1994 14	1991 14 45 19 7 15 100	2002 10 39 35 13 3	<u>2002</u> 9	1991 13 48 29 4 6	2002 20 47 25 7 1	1991 11 41 29 4 15	2002 32 35 22 11 *
Mostly Agree Mostly Disagree Completely Disagree Don't know/Refused Completely Agree	1991 12 40 27 11 10 100	2002 10 37 37 11 4 99	<u>1994</u>	1991 14 45 19 7 15 100 States	2002 10 39 35 13 3 100		1991 13 48 29 4 6	2002 20 47 25 7 1	1991 11 41 29 4 15	2002 32 35 22 11 *
Mostly Agree Mostly Disagree Completely Disagree Don't know/Refused	1991 12 40 27 11 10 100	2002 10 37 37 11 4 99	1994 14	1991 14 45 19 7 15 100 States 1997 10	2002 10 39 35 13 3 100	9	1991 13 48 29 4 6	2002 20 47 25 7 1	1991 11 41 29 4 15	2002 32 35 22 11 *
Mostly Agree Mostly Disagree Completely Disagree Don't know/Refused Completely Agree Mostly Agree	1991 12 40 27 11 10 100	2002 10 37 37 11 4 99	1994 14 25	1991 14 45 19 7 15 100 States 1997 10 23	2002 10 39 35 13 3 100	9 23	1991 13 48 29 4 6	2002 20 47 25 7 1	1991 11 41 29 4 15	2002 32 35 22 11 *
Mostly Agree Mostly Disagree Completely Disagree Don't know/Refused Completely Agree Mostly Agree Mostly Disagree	1991 12 40 27 11 10 100 1988 13 28 37 19	2002 10 37 37 11 4 99 1990 11 29 39 18	1994 14 25 33 26	1991 14 45 19 7 15 100 States 1997 10 23 37 28	2002 10 39 35 13 3 100 1999 11 21 38 29	9 23 39 26	1991 13 48 29 4 6	2002 20 47 25 7 1	1991 11 41 29 4 15	2002 32 35 22 11 *
Mostly Agree Mostly Disagree Completely Disagree Don't know/Refused Completely Agree Mostly Agree Mostly Disagree Completely Disagree	1991 12 40 27 11 10 100	2002 10 37 37 11 4 99	1994 14 25 33	1991 14 45 19 7 15 100 States 1997 10 23 37	2002 10 39 35 13 3 100	9 23 39	1991 13 48 29 4 6	2002 20 47 25 7 1	1991 11 41 29 4 15	2002 32 35 22 11 *

SUMMARY TABLE: PERCENT "COMPLETELY AGREE"

(For United State	s, 1990	Figures :	are substituted)
	1991	<u>2002</u>	<u>Change</u>
Germany	12	23	11
Ukraine	20	27	7
Italy	15	17	2
Russia	18	16	-2
United States	11	9	-2
Great Britain	16	14	-2
Czech Republic	12	10	-2
France	23	19	-4
Poland	24	20	-4
Slovak Republic	14	10	-4
Bulgaria	41	12	-29



Q.34 Turning to another subject, what's more important in (survey country) society-- that everyone be free to pursue their life's goals without interference from the (state or government) OR that the (state or government) play an active role in society so as to guarantee that nobody is in need.

	France	Germany	Great Britain	Italy
	<u>1991</u> <u>2002</u>	<u>1991</u> <u>2002</u>	<u>1991</u> <u>2002</u>	<u>1991</u> <u>2002</u>
Free to pursue goals	44 36	46 39	33 33	34 24
Government guarantee nobody in need	51 62	47 57	59 62	64 71
Don't know/Refused	<u>5</u> <u>2</u>	<u>7</u> <u>3</u>	<u>8</u> <u>5</u>	<u>2</u> <u>5</u>
	100 100	100 99	100 100	100 100
	Bulgaria	Poland	Russia	Ukraine
	<u>1991</u> <u>2002</u>	<u>1991</u> <u>2002</u>	<u>1991 2002</u>	<u>1991</u> <u>2002</u>
Free to pursue goals	31 29	23 31	53 22	54 24
Government guarantee nobody in need	60 67	73 64	33 74	37 76
Don't know/Refused	<u>9</u> <u>5</u>	<u>4</u> <u>4</u>	<u>14</u> <u>4</u>	<u>9</u> *
	100 101	100 99	100 100	100 100
	Czech Repub.	Slovak Repub.	Fmr W. Germ.	Fmr E. Germ.
	<u>1991</u> <u>2002</u>	<u>1991</u> <u>2002</u>	<u>1991</u> <u>2002</u>	<u>1991</u> <u>2002</u>
Free to pursue goals	52 40	42 27	52 44	26 22
Government guarantee nobody in need	35 58	51 70	41 52	67 77
Don't know/Refused	<u>13</u> <u>3</u>	<u>7</u> <u>2</u>	<u>7</u> <u>4</u>	<u>7</u> <u>1</u>
	100 101	100 99	100 100	100 100
	United States			
Free to pursue goals	1991 2002 52 58			
Government guarantee nobody in need	36 34			
Don't know/Refused	12 0			
	$\frac{12}{100}$ $\frac{8}{100}$			

SUMMARY TABLE: PERCENT "FREE TO PURSUE GOALS"

	<u> 1991</u>	<u>2002</u>	<u>Change</u>
Poland	23	31	8
United States	52	58	6
Great Britain	33	33	O
Bulgaria	31	29	-2
Germany	46	39	-7
France	44	36	-8
Italy	34	24	-10
Czech Republic	52	40	-12
Slovak Republic	42	27	-15
Ukraine	54	24	-30
Russia	53	22	-31



Q.35 Here is a list of groups, organizations and institutions. For each, please tell me what kind of influence the group is having on the way things are going in (survey country). Is the influence of (read name of organization) very good, somewhat good, somewhat bad or very bad in (survey country)?

e. the trade unions

	Germany		Fmr W.	Germ.	Fmr E. Germ.			
	<u>1991</u>	2002	1991	2002	1991	2002		
Very good	11	13	10	14	13	12		
Somewhat good	41	52	37	52	55	54		
Somewhat bad	21	29	24	30	10	23		
Very bad	6	4	7	3	3	5		
Don't know/Refused	<u>21</u>	<u>2</u>	<u>22</u>	<u>1</u>	<u>19</u>	<u>6</u>		
	100	100	100	100	100	100		

	Bulg	garia	Pol	oland			
	1991	2002	<u>1991</u>	<u>2002</u>			
Very good	8	4	2	3			
Somewhat good	45	34	31	37			
Somewhat bad	14	19	20	27			
Very bad	2	9	8	13			
Don't know/Refused	<u>31</u>	<u>34</u>	<u>39</u>	<u>20</u>			
	100	100	100	100			

	Czech	Czech Repub.			Slovak Repub.			
	1991	2002		<u>1991</u>	2002			
Very good	1	7		3	4			
Somewhat good	23	55		39	47			
Somewhat bad	14	24		4	35			
Very bad	10	5		2	9			
Don't know/Refused	<u>53</u>	<u>9</u>		<u>52</u>	<u>4</u>			
	101	100		100	99			

Q.35 Here is a list of groups, organizations and institutions. For each, please tell me what kind of influence the group is having on the way things are going in (survey country). Is the influence of (read name of organization) very good, somewhat good, somewhat bad or very bad in (survey country)?

i. large companies from other countries

	Bulg	Bulgaria		Poland		Czech Repub.			Slovak Repub.		
	1991	2002		1991	2002	1991	2002		1991	2002	
Very good	13	11		7	4	10	5		4	11	
Somewhat good	39	44		39	39	35	55		23	60	
Somewhat bad	12	18		12	34	4	28		11	23	
Very bad	3	3		4	9	4	5		2	2	
Don't know/Refused	<u>33</u>	<u>24</u>		<u>38</u>	<u>14</u>	<u>47</u>	<u>7</u>		<u>59</u>	<u>4</u>	
	100	100		100	100	100	100		99	100	



- Q.35 Here is a list of groups, organizations and institutions. For each, please tell me what kind of influence the group is having on the way things are going in (survey country). Is the influence of (read name of organization) very good, somewhat good, somewhat bad or very bad in (survey country)?
- i. relevant ethnic group (specific to each country)

1991 Respondents asked "I'd like you to rate some different groups of people in Bulgaria according to how you feel about them. For each group, please tell me whether your opinion is very favorable, mostly favorable, mostly unfavorable or very unfavorable?"

	Bulgaria Bulg. Muslims		Pol	and	Ukı	_	Germany		
			Gern	Germans		Russians			rks
	<u> 1991</u>	2002	<u>1991</u>	<u>2002</u>	<u>1991</u>	<u>2002</u>		<u> 1991</u>	<u>2002</u>
Very good	14	4	2	2	23	16		3	3
Somewhat good	48	38	37	31	67	45		32	44
Somewhat bad	17	14	35	28	7	20		32	35
Very bad	4	2	10	5	*	7		14	6
Don't know/Refused	<u>17</u>	<u>42</u>	<u>16</u>	<u>33</u>	<u>3</u>	<u>12</u>		19	<u>12</u>
	100	100	100	99	100	100		100	100

	Fra	nce	SUMMARY TABLE: PERCENT "VERY GOOD"						
	North A	fricans							
	<u> 1991</u>	<u>2002</u>		<u> 1991</u>	2002	Change			
Very good	7	4	Bulgaria	14	4	-10			
Somewhat good	42	39	Poland	2	2	0			
Somewhat bad	30	39	Ukraine	23	16	-7			
Very bad	12	12	Germany	3	3	0			
Don't know/Refused	<u>9</u>	<u>6</u>	France	7	4	-3			
	100	100							

Q.36 Some say that most people who don't succeed in life fail because of society's failures. Others say that most people who don't succeed do so because of their own individual failures. Which comes closer to your point of view?

	Ru	ssia	U	Ukraine			
	1991	2002	1991	2002			
Society's failures	39	38	48	48			
Individual failures	45	52	36	50			
Don't know/Refused	<u>16</u>	<u>10</u>	<u>16</u>	<u>2</u>			
	100	100	100	100			



Q.37 Here is a list of statements. For each one, please tell me whether you completely agree, mostly agree, mostly disagree or completely disagree with it. [SHOW CARD]

a. The (state or government) controls too much of our daily lives.

Mostly Disagree

Completely Disagree

	Fra	France		Gerr	Germany		Great Britain			Italy		
	1991	2002		1991	2002		1991	2002		1991	2002	
Completely Agree	35	26		8	20		18	21		19	15	
Mostly Agree	34	29		30	40		26	33		35	49	
Mostly Disagree	22	30		43	31		41	35		26	27	
Completely Disagree	6	13		11	8		11	8		15	7	
Don't know/Refused	<u>3</u>	<u>1</u>		<u>8</u>	<u>1</u>		<u>4</u>	<u>3</u>		<u>5</u>	<u>3</u>	
	100	99		100	100		100	100		100	101	
	Bulg	Bulgaria		Poland			Russia			Ukraine		
	<u> 1991</u>	<u>2002</u>		<u> 1991</u>	<u>2002</u>		<u> 1991</u>	<u>2002</u>		<u> 1991</u>	<u>2002</u>	
Completely Agree	24	10		8	8		22	8		14	21	
Mostly Agree	22	26		16	20		27	26		35	32	

Don't know/Refused	17 100	11 100	<u>12</u> 100	<u>8</u> 100	<u>11</u> 100	<u>6</u> 100		<u>14</u> 100	100
	Czech	Repub.	Slovak	Repub.	Fmr W	. Germ.	F	mr E	. Germ.
	1991	2002	<u>1991</u>	2002	1991	2002	1	991	2002
Completely Agree	12	12	13	10	9	20		5	18
Mostly Agree	31	30	33	35	31	40		25	45
Mostly Disagree	43	46	42	45	41	32		50	27
Completely Disagree	8	11	4	9	11	7		9	9
Don't know/Refused	<u>6</u>	<u>1</u>	<u>8</u>	*	<u>8</u>	<u>1</u>		<u>11</u>	<u>2</u>
	100	100	100	99	100	100		100	101

		United States							
	1987	1991	1997	1999	2002				
Completely Agree	18	32	29	30	26				
Mostly Agree	40	31	35	30	34				
Mostly Disagree	32	28	29	32	31				
Completely Disagree	5	7	6	6	7				
Don't know/Refused	<u>5</u>	<u>2</u>	<u>1</u>	<u>2</u>	<u>2</u>				
	100	100	100	100	100				

SUMMARY TABLE: PERCENT "COMPLETELY AGREE"

	<u>1991</u>	<u>2002</u>	<u>Change</u>
Germany	8	20	12
Ukraine	14	21	7
Great Britain	18	21	3
Poland	8	8	0
Czech Republic	12	12	0
Slovak Republic	13	10	-3
Italy	19	15	-4
United States	32	26	-6
France	35	26	-9
Russia	22	9	-13
Bulgaria	24	10	-14



Q.37 Here is a list of statements. For each one, please tell me whether you completely agree, mostly disagree or completely disagree with it. [SHOW CARD]

France

 $\frac{1}{100}$

100

100

100

b. It is the responsibility of the (state or government) to take care of very poor people who can't take care of themselves.

	<u>1991</u> <u>2002</u>	<u>1991</u> <u>2002</u>	<u>1991</u> <u>2002</u>	<u>1991</u> <u>2002</u>
Completely Agree	62 50	50 45	62 59	66 48
Mostly Agree	26 37	39 45	30 36	28 41
Mostly Disagree	8 8	6 8	4 5	4 7
Completely Disagree	2 5	1 1	1 1	1 2
Don't know/Refused	<u>4</u> <u>0</u>	<u>4</u> *	<u>3</u> <u>1</u>	<u>1</u> <u>2</u>
	102 100	100 99	100 102	100 100
	Bulgaria	Poland	Russia	Ukraine
	<u>1991</u> <u>2002</u>	<u>1991 2002</u>	<u>1991 2002</u>	<u>1991 2002</u>
Completely Agree	81 67	56 59	70 70	69 57
Mostly Agree	13 30	35 35	23 25	27 25
Mostly Disagree	2 2	6 4	4 3	2 7
Completely Disagree	* 1	1 1	1 1	1 10
Don't know/Refused	<u>4</u> <u>1</u>	<u>2</u> <u>2</u>	<u>2</u> <u>1</u>	<u>1</u> *
	100 101	100 101	100 100	100 99
	Czech Repub.	Slovak Repub.	Fmr W. Germ.	Fmr E. Germ.
	<u>1991</u> <u>2002</u>	<u>1991 2002</u>	<u>1991 2002</u>	<u>1991</u> <u>2002</u>
Completely Agree	67 57	62 51	45 43	64 51
Mostly Agree	26 35	33 40	42 47	30 39
Mostly Disagree	5 7	4 7	7 8	2 8
Completely Disagree	1 1	1 2	2 1	* 2
Don't know/Refused	<u>1</u> *	<u>*</u>	<u>4</u> <u>1</u>	<u>4</u> *

Germany

Great Britain

 $\frac{1}{100}$

Italy

100

	United	States	
	1990	2002	_
Completely Agree	23	29	NOTE: US trend wording "those who can't take care of themselves".
Mostly Agree	44	44	
Mostly Disagree	23	19	
Completely Disagree	6	6	
Don't know/Refused	4	2	

* 100

SUMMARY TABLE: PERCENT "COMPLETELY AGREE"

(For United States, 1990 Figures are substituted)

<u> 1991</u>	<u>2002</u>	<u>Change</u>
23	29	6
56	59	3
70	69	-1
62	59	-3
50	45	-5
67	57	-10
62	51	-11
62	50	-12
69	57	-12
81	67	-14
66	48	-18
	23 56 70 62 50 67 62 62 69 81	23 29 56 59 70 69 62 59 50 45 67 57 62 51 62 50 69 57 81 67



T-111

Q.37 Here is a list of statements. For each one, please tell me whether you completely agree, mostly disagree or completely disagree with it. [SHOW CARD]

c. When something is run by the (state or government), it is usually inefficient and wasteful.

	Fra	ince	G	ermany	many Great Britain			Italy	
	1991	2002	1991	<u>2002</u>	<u>1991</u>	2002		<u>1991</u>	2002
Completely Agree	25	32	10	18	23	25		40	36
Mostly Agree	33	38	31	47	34	41		34	46
Mostly Disagree	28	23	40	25	31	24		17	16
Completely Disagree	7	6	7	6	7	7		6	1
Don't know/Refused	<u>7</u>	<u>1</u>	<u>12</u>	<u>3</u>	<u>5</u>	<u>3</u>		<u>3</u>	<u>2</u>
	100	100	100	99	100	100		100	101

	Bulg	Bulgaria		Poland			<u> </u>			Ukraine		
	1991	2002	_	<u> 1991</u>	2002		<u>1991</u>	2002		<u>1991</u>	2002	
Completely Agree	21	16		42	16		25	15		16	21	
Mostly Agree	23	29		35	45		38	42		48	43	
Mostly Disagree	28	31		12	24		25	32		28	32	
Completely Disagree	13	11		2	6		5	3		2	3	
Don't know/Refused	<u>15</u>	<u>13</u>		<u>9</u>	<u>9</u>		<u>7</u>	<u>8</u>		<u>6</u>	<u>1</u>	
	100	100		100	100		100	100		100	100	

	Czech	Repub.	Slovak	Repub.	Fmr W	. Germ.	<u>F</u>	mr E	. Germ.
	<u>1991</u>	2002	1991	2002	<u>1991</u>	2002	1	1991	2002
Completely Agree	13	21	8	16	11	19		3	18
Mostly Agree	34	35	22	42	34	47		21	50
Mostly Disagree	33	34	46	33	37	26		52	19
Completely Disagree	10	8	12	7	7	5		6	9
Don't know/Refused	<u>10</u>	<u>2</u>	<u>12</u>	<u>2</u>	<u>11</u>	<u>3</u>		18	<u>4</u>
	100	100	100	100	100	100		100	100

		United States					
	1989	<u> 1991</u>	1997	1999	2002		
Completely Agree	26	32	27	23	21		
Mostly Agree	39	36	37	36	42		
Mostly Disagree	26	23	27	31	29		
Completely Disagree	5	7	7	7	6		
Don't know/Refused	<u>4</u>	<u>2</u>	<u>2</u>	<u>3</u>	<u>2</u>		
	100	100	100	100	100		

SUMMARY TABLE: PERCENT "COMPLETELY AGREE"

	<u> 1991</u>	<u>2002</u>	<u>Change</u>
Germany	10	18	8
Czech Republic	13	21	8
Slovak Republic	8	16	8
France	25	32	7
Ukraine	16	21	5
Great Britain	23	25	2
Italy	40	36	-4
Bulgaria	21	16	-5
Russia	25	16	-9
United States	32	21	-11
Poland	42	16	-26



Q.37 Here is a list of statements. For each one, please tell me whether you completely agree, mostly agree, mostly disagree or completely disagree with it. [SHOW CARD]

d. Generally, the (state or government) is run for the benefit of all the people.

	France		Gerr	Germany		Great Britain		Italy		
	<u>1991</u>	2002	1991	2002	<u>1991</u>	2002	19	991	2002	
Completely Agree	13	7	6	36	9	16		2	41	
Mostly Agree	35	33	35	50	43	50	1	10	47	
Mostly Disagree	33	43	39	11	30	24	3	34	9	
Completely Disagree	17	17	10	2	17	9	4	52	2	
Don't know/Refused	<u>2</u>	<u>0</u>	<u>10</u>	<u>1</u>	<u>1</u>	<u>1</u>		<u>2</u>	<u>2</u>	
	100	100	100	100	100	100	1	00	101	

	Bulg	<u>Bulgaria</u>		Poland		Russia		Ukraine	
	1991	2002		1991	2002	<u>1991</u>	2002	1991	2002
Completely Agree	19	14		4	48	6	8	4	8
Mostly Agree	34	23		27	40	20	42	18	24
Mostly Disagree	28	34		43	8	39	37	47	36
Completely Disagree	12	24		12	1	27	7	25	31
Don't know/Refused	<u>7</u>	<u>4</u>		<u>14</u>	<u>3</u>	<u>8</u>	<u>6</u>	<u>6</u>	<u>1</u>
	100	99		100	100	100	100	100	100

	Czech	Repub.	Slovak	Repub.	Fmr W	. Germ.	Fmr 1	E. Germ.
	<u>1991</u>	2002	1991	2002	1991	2002	1991	2002
Completely Agree	28	19	33	24	7	36	5	36
Mostly Agree	33	37	38	30	34	51	39	46
Mostly Disagree	28	33	23	32	40	10	36	14
Completely Disagree	9	9	3	12	10	2	7	3
Don't know/Refused	<u>2</u>	<u>2</u>	<u>3</u>	<u>1</u>	<u>9</u>	<u>1</u>	<u>13</u>	<u>1</u>
	100	100	100	99	100	100	100	100

	Ur	United States				
	1991	1992	2002			
Completely Agree	11	10	17			
Mostly Agree	37	42	48			
Mostly Disagree	34	35	25			
Completely Disagree	16	10	9			
Don't know/Refused	<u>2</u>	<u>3</u>	<u>2</u>			
	100	100	101			

SUMMARY TABLE: PERCENT "COMPLETELY AGREE"

	<u> 1991</u>	<u>2002</u>	<u>Change</u>
Poland	4	48	44
Italy	2	41	39
Germany	6	36	30
Great Britain	13	7	-6
United States	11	17	6
Ukraine	4	8	4
Russia	6	8	2
Bulgaria	19	14	-5
France	13	7	-6
Slovak Republic	33	25	-8
Czech Republic	28	19	-9



Q.37 Here is a list of statements. For each one, please tell me whether you completely agree, mostly disagree or completely disagree with it. [SHOW CARD]

h. There are parts of neighboring countries that really belong to (survey country)

<u>23</u> 100

Don't know/Refused

<u>9</u> 101

	France	Germany	Great Britain	Italy
	<u>1991</u> <u>2002</u>	<u>1991</u> <u>2002</u>	<u>1991</u> <u>2002</u>	<u>1991</u> <u>2002</u>
Completely Agree	3 5	14 9	4 10	9 13
Mostly Agree	9 20	25 24	16 28	20 29
Mostly Disagree	18 30	27 23	29 29	17 25
Completely Disagree	47 41	24 39	34 26	32 17
Don't know/Refused	<u>23</u> <u>4</u>	<u>10</u> <u>5</u>	<u>17</u> <u>7</u>	<u>22</u> <u>17</u>
	100 100	100 100	100 100	100 101
	Bulgaria	Poland	Russia	Ukraine
	<u>1991</u> <u>2002</u>	<u>1991</u> <u>2002</u>	<u>1991</u> <u>2002</u>	<u>1991</u> <u>2002</u>
Completely Agree	33 25	27 19	10 26	8 10
Mostly Agree	19 29	33 40	12 37	16 15
Mostly Disagree	15 13	15 19	22 14	21 26
Completely Disagree	8 6	7 8	26 4	23 36
Don't know/Refused	<u>25</u> <u>26</u>	<u>18</u> <u>14</u>	<u>30</u> <u>19</u>	<u>32</u> <u>13</u>
	100 99	100 100	100 100	100 100
	Czech Repub.	Slovak Repub.	Fmr W. Germ.	Fmr E. Germ.
	<u>1991</u> <u>2002</u>	<u>1991</u> <u>2002</u>	<u>1991</u> <u>2002</u>	<u>1991</u> <u>2002</u>
Completely Agree	20 10	15 11	16 8	7 11
Mostly Agree	21 24	19 31	27 25	18 19
Mostly Disagree	20 35	15 33	25 23	34 23
Completely Disagree	16 23	19 18	22 39	31 41

SUMMARY TABLE: PERCENT "COMPLETELY AGREE"

6

99

10

100

5

100

10

100

6

100

	<u>1991</u>	2002	Change
Russia	10	26	16
Great Britain	4	10	6
Italy	9	13	4
France	3	5	2
Ukraine	8	10	2
Slovak Republic	15	11	-4
Germany	14	9	-5
Bulgaria	33	25	-8
Poland	27	19	-8
Czech Republic	20	10	-10

<u>32</u> 100



Q.37a Here is a list of statements. For each one, please tell me whether you completely agree, mostly disagree or completely disagree with it. [SHOW CARD]

i. We should restrict and control entry of people into our country more than we do now

	France	Germany	Great Britain	Italy
	<u>1991</u> <u>2002</u>	<u>1991</u> <u>2002</u>	<u>1991</u> <u>2002</u>	<u>1991</u> <u>2002</u>
Completely Agree	61 40	31 29	51 47	48 48
Mostly Agree	25 35	39 38	28 33	36 32
Mostly Disagree	6 14	15 19	14 12	5 12
Completely Disagree	5 10	8 12	3 5	4 5
Don't know/Refused	<u>3</u> <u>1</u>	<u>7</u> <u>2</u>	<u>4</u> <u>3</u>	<u>7</u> <u>3</u>
	$1\overline{00}$ $1\overline{00}$	$1\overline{00}$ $1\overline{00}$	100 100	100 100
	Bulgaria	Poland	Russia	Ukraine
	<u>1991 2002</u>	<u>1991 2002</u>	<u>1991 2002</u>	<u>1991 2002</u>
Completely Agree	20 15	26 16	20 34	11 29
Mostly Agree	18 33	32 44	25 38	20 33
Mostly Disagree	26 20	23 25	18 15	23 19
Completely Disagree	21 12	10 5	16 4	18 16
Don't know/Refused	<u>15</u> <u>20</u>	<u>9</u> <u>10</u>	<u>21</u> 9	<u>28</u> <u>3</u>
Don't into Witterasca	100 100	100 100	100 100	100 100
	Czech Repub.	Slovak Repub.	Fmr W. Germ.	Fmr E. Germ.
	1991 2002	1991 2002	1991 2002	1991 2002
Completely Agree	31 49	40 36	34 <u>27</u>	$\frac{1991}{21}$ $\frac{2002}{37}$
Mostly Agree	32 34	28 38	36 38	49 37
Mostly Disagree	19 13	15 19	16 20	16 14
· -	19 13	7 6	8 13	6 9
Completely Disagree Don't know/Refused		, .		
Don't know/kerused	<u>8</u> <u>*</u> 100 101	$\frac{10}{100}$ $\frac{1}{100}$	$\frac{6}{100}$ $\frac{2}{100}$	$\frac{8}{100}$ $\frac{3}{100}$
	100 101	100 100	100 100	100 100

SUMMARY TABLE: PERCENT "COMPLETELY AGREE"

	<u> 1991</u>	2002	Change
Ukraine	11	29	18
Russia	20	34	14
Italy	48	48	0
Germany	31	29	-2
Great Britain	51	47	-4
Slovak Republic	40	36	-4
Bulgaria	20	15	-5
Poland	26	16	-10
Czech Republic	31	49	-18
France	61	40	-21



Q.44 Overall, do you strongly approve, somewhat approve, somewhat disapprove or strongly disapprove of the changes that have taken place [in the last five years everywhere except the EE; since 1991 in Russia, Uzbekistan and Ukraine; here since 1989 in eastern Europe].

Note: 1991 Survey asked "Overall, do you strongly approve, approve, disappprove or strongly disapprove of the political and economic changes that have taken place in (survey country) over the past year or so?

	Bulg	garia	Pol	and	Ru	ssia	 Ukraine		
	1991	2002	1991	2002	<u>1991</u>	2002	 1991	2002	
Strongly approve	7	10	10	17	2	6	2	11	
Somewhat approve	53	39	54	45	28	41	33	39	
Somewhat disapprove	28	23	16	22	41	31	46	25	
Strongly disapprove	4	25	6	8	14	14	11	24	
Don't know/Refused	<u>8</u>	<u>3</u>	<u>14</u>	<u>9</u>	<u>14</u>	<u>8</u>	<u>8</u>	<u>1</u>	
	100	100	100	101	99	100	100	100	

	Czech	Repub.	Slovak	Repub.
	<u>1991</u>	2002	<u>1991</u>	2002
Strongly approve	23	38	10	23
Somewhat approve	51	45	38	46
Somewhat disapprove	16	11	31	20
Strongly disapprove	5	4	12	9
Don't know/Refused	<u>5</u>	<u>2</u>	<u>9</u>	<u>2</u>
	100	100	100	100

Q.47 Some feel that we should rely on a democratic form of government to solve our country's problems. Others feel that we should rely on a leader with a strong hand to solve our country's problems. Which comes closer to your opinion?

	Rus	ssia	Ukra	aine	_Uni	ted States
	1991	2002	1991	2002	200	2 1991
Democratic form of government	51	21	57	31	63	64
Strong leader	39	70	30	67	33	27
Don't know/Refused	<u>10</u>	<u>9</u>	<u>13</u>	<u>2</u>	<u>4</u>	<u>9</u>
	100	100	100	100	100	100



T-116

Q.38 What kind of marriage do you think is the more satisfying way of life, one where the husband provides for the family and the wife takes care of the house and children, or one where the husband and wife both have jobs and both take care of the house and children?

		nce		many		Britain		Italy		
One where the husband	<u>1991</u>	<u>2002</u>	<u>1991</u>	<u>2002</u>	<u>1991</u>	<u>2002</u>		<u>1991</u>	<u>2002</u>	
provides for the family and the wife takes care of the house and children?	30	13	36	18	28	23		34	24	
One where the husband and wife both have jobs and together take care of the house and children	64	86	59	80	64	71		62	74	
Don't know/Refused	<u>6</u>	<u>1</u>	<u>5</u>	<u>2</u>	<u>8</u>	<u>6</u>		<u>4</u>	<u>2</u>	
	100	100	100	100	100	100		100	100	
	Bulg	garia	Po	land	Ru	ssia		Ukr	aine	
•	1991	2002	<u>1991</u>	2002	<u>1991</u>	2002	_	1991	2002	
One where the husband provides for the family and the wife takes care of the house and children? One where the husband and wife both have jobs and together take care of the house and children	40	23	56	39	48	42		53	36	
	54	74	41	60	46	56		44	64	
Don't know/Refused	<u>6</u>	<u>2</u>	<u>3</u>	<u>1</u>	<u>6</u>	<u>2</u>		<u>3</u>	0	
	100	99	$1\overline{00}$	100	100	100		100	100	
	Czech	Repub.	Fmr W	. Germ.	Fmr E	. Germ.		United	States	
•	<u>1991</u>	2002	1991	2002	<u>1991</u>	2002	_	1991	2002	
One where the husband provides for the family and the wife takes care of the house and children? One where the husband and wife both have jobs and together take care of the house and children	54	28	41	20	18	7		37	37	
	41	70	54	77	76	93		57	58	
Don't know/Refused	<u>5</u> 100	<u>3</u> 101	<u>5</u> 100	<u>3</u> 100	<u>6</u> 100	<u>0</u> 100		<u>6</u> 100	<u>5</u> 100	

SUMMARY TABLE: PERCENT "Husband and wife both have jobs and both take care of the house and children."

	<u> 1991</u>	<u>2002</u>	<u>Change</u>
Czech Republic	41	70	29
France	64	86	22
Germany	59	80	21
Bulgaria	54	74	20
Ukraine	44	64	20
Poland	41	59	18
Italy	62	74	12
Russia	46	58	12
Great Britain	64	71	7
United States	57	58	1



Q.6a I'm going to read you some statements. Please tell me if you completely agree, mostly agree, mostly disagree, or completely disagree with each of these statements. "I don't have much in common with people of ethnic groups and races."**

	Fra	nce		Germany			Great Britain			Russia		
	1991	2002	19	991	2002	•	1991	2002		1991	2002	
Completely Agree	14	14		8	6		16	8		4	16	
Mostly Agree	20	18	2	26	25		29	25		7	10	
Mostly Disagree	29	26	۷	15	30		32	35		25	23	
Completely Disagree	32	40	1	6	35		18	29		57	49	
Don't know/Refused	<u>5</u>	<u>2</u>		<u>5</u>	<u>4</u>		<u>5</u>	<u>3</u>		<u>7</u>	<u>2</u>	
	100	100	1	00	100		100	100		100	100	

	United	States
	<u>1991</u>	2002
Completely Agree	5	6
Mostly Agree	19	16
Mostly Disagree	50	36
Completely Disagree	22	38
Don't know/Refused	<u>4</u>	<u>4</u>
	100	100

^{**}Note: 2002 numbers based on November, 2002 6-Nation survey. See page T-123 for details.

Q.6b The best way to ensure peace is through military strength.**

	Fra	France		Germany		Britain	1	Russia
	1991	2002	1991	2002	<u>1991</u>	2002	199	<u>1</u> <u>2002</u>
Completely Agree	17	30	5	8	15	8	9	49
Mostly Agree	26	35	24	32	26	27	14	29
Mostly Disagree	22	16	34	29	24	37	29	12
Completely Disagree	31	18	26	30	30	25	37	10
Don't know/Refused	<u>4</u>	<u>1</u>	<u>11</u>	<u>1</u>	<u>5</u>	<u>3</u>	<u>11</u>	*
	100	100	100	100	100	100	100	100

	United	States
	1991	2002
Completely Agree	17	20
Mostly Agree	35	38
Mostly Disagree	31	23
Completely Disagree	13	15
Don't know/Refused	<u>4</u>	<u>4</u>
	100	100

^{**}Note: 2002 numbers based on November, 2002 6-Nation survey. See page T-123 for details.



TRENDS ON QUESTIONS ABOUT ISLAM

The Pew Research Center for the People and the Press Pew Global Attitudes Project

1999 Survey trends provided by the Office of Research, U.S. Department of State

Q.49 In your opinion, are there any serious threats to Islam today?

	Pak	Pakistan		Turkey		Uzbekistan			Nigeria			Indonesia		
	1999	2002	1999	2002		1999	2002		1999	2002		1999	2002	
Yes	30	28	33	35		23	41		20	21		26	33	
No	43	61	56	59		57	56		80	56		62	64	
Don't know/Refused	<u>27</u>	<u>11</u>	<u>11</u>	<u>6</u>		<u>20</u>	<u>4</u>		<u>0</u>	<u>23</u>		<u>12</u>	<u>3</u>	
	100	100	100	100		100	101		100	100		100	100	

Q.51 How much of a role do you think Islam plays in the political life of our country-- a very large role, a fairly small role or a very small role?

1999 Pakistan trend uses same wording. 1999 trend question in Turkey, Uzbekistan, Nigeria and Indonesia is:

[&]quot;How much of a role do you think Islam plays in our society?"

	Pak	istan	Tur	key	Uzbe	Uzbekistan		eria	Ind	onesia
	1999	2002	1999	2002	1999	2002	1999	2002	1999	2002
Very large role	27	35	55	21	32	24	50	35	60	39
Fairly large role	18	21	32	25	46	31	22	27	29	47
Fairly small role	16	11	6	19	12	25	9	12	6	10
Very small role	22	16	2	24	4	17	9	17	1	2
Don't know/Refused	<u>18</u>	<u>17</u>	<u>6</u>	<u>11</u>	<u>7</u>	<u>4</u>	<u>10</u>	<u>9</u>	<u>4</u>	<u>2</u>
	101	100	101	100	101	101	100	100	100	100

Q.52 And how much of a role do you think Islam SHOULD have in the political life of our country-- a very large role, a fairly large role, a fairly small role, or a very small role?

1999 Pakistan and Turkey trends use same wording. 1999 trend question in Uzbekistan, Nigeria and Indonesia is:

[&]quot;How much of a role do you think Islam SHOULD play in our society?"

	Pak	istan	Tur	key	Uzbekistan		Nigeria			Indonesia			
	1999	2002	1999	2002	1999	2002	_	<u> 1999</u>	2002	-	1999	<u>2002</u>	
Very large role	77	75	55	20	52	16		66	41		74	47	
Fairly large role	9	11	32	21	29	25		18	20		19	35	
Fairly small role	2	1	6	15	12	32		5	12		3	13	
Very small role	1	2	2	30	6	21		4	21		*	4	
Don't know/Refused	<u>11</u>	<u>10</u>	<u>6</u>	<u>14</u>	<u>1</u>	<u>6</u>		<u>7</u>	<u>6</u>		<u>4</u>	<u>2</u>	
	100	99	101	100	100	100		100	100		100	101	

Q.53a Our schools should focus more on practical subjects and less on religious education.

	Paki	istan		Turkey		Uzbekistan		Nigeria			Indonesia		
	1999	2002	199	99 20	02	1999	2002	1999	2002		1999	2002	
Completely agree	6	16	1	7 4	5	38	52	28	22		10	3	
Mostly agree	9	11	13	3 1	8	24	29	15	14		11	5	
Mostly disagree	19	16	20) 1	2	11	12	17	33		34	26	
Completely disagree	45	52	39) 1	8	7	6	36	30		43	66	
Don't know/Refused	<u>21</u>	<u>5</u>	6		5	<u>20</u>	<u>1</u>	<u>4</u>	<u>1</u>		<u>2</u>	0	
	100	100	10	0 9	8	100	100	100	100		100	100	



TRENDS ON QUESTIONS ABOUT ISLAM

1999 Survey trends provided by the Office of Research, U.S. Department of State

Q. 53c There should be restrictions on men and women being employed in the same workplace.

	Paki	istan	Tur	Turkey		Uzbekistan			Nigeria			Indonesia	
	1999	2002	1999	2002	-	<u> 1999</u>	2002	_	<u> 1999</u>	2002	-	<u> 1999</u>	2002
Completely agree	29	35	19	25		6	45		37	36		13	5
Mostly agree	19	23	11	12		6	28		23	20		27	24
Mostly disagree	17	15	16	15		18	11		16	27		38	49
Completely disagree	16	21	50	42		58	11		18	16		19	22
Don't know/Refused	<u>18</u>	<u>6</u>	<u>4</u>	<u>6</u>		<u>11</u>	<u>5</u>		<u>5</u>	<u>1</u>		<u>3</u>	<u>0</u>
	99	100	100	100		99	100		99	100		100	100

Q.54 Some people believe Islam should tolerate diverse interpretations of its teachings. Others believe there is only one true interpretation of Islam. Which comes closer to your view?

	Paki	stan	 Turkey		Uzbekistan		Nigeria			Indonesia		
	1999	2002	 1999	2002	1999	2002	1999	2002		1999	2002	
Tolerate diverse interpretations	18	20	44	20	23	17	N/A	23		44	54	
Only one true interpretation	43	43	43	68	42	67		75		47	44	
Don't know/Refused	<u>39</u> 100	<u>37</u> 100	13 100	<u>11</u> 99	<u>36</u> 101	<u>16</u> 100		<u>2</u> 100		<u>9</u> 100	<u>2</u> 100	

Q.53f Religious leaders should play a larger role in politics.

	Pak	istan	Tur	Turkey		Uzbekistan		eria	Indonesia		
	1999	2002	1999	2002	1999	2002	1999	2002	1999	2002	
Completely agree	37	32	22	23	10	16	47	57	22	17	
Mostly agree	23	31	12	17	13	24	25	34	32	34	
Mostly disagree	6	7	16	13	20	25	11	4	32	33	
Completely disagree	7	10	42	37	29	28	13	4	7	15	
Don't know/Refused	<u>25</u>	<u>20</u>	<u>8</u>	<u>10</u>	<u>27</u>	<u>7</u>	<u>4</u>	<u>1</u>	<u>7</u>	<u>1</u>	
	98	100	100	100	99	100	100	100	100	100	

Q.55 Some people think that the bombing of civilian targets and similar forms of violence is justified in order to defend Islam from its enemies...Do you feel that this kind of violence is justified, sometimes justified, rarely justified or never justified?

	Pak	istan		Turkey		Uzbekistan		_	Nigeria			Indonesia		
	1999	2002	199	9 2002		1999	2002	_	1999	2002	•	1999	2002	
Often justified	7	19	N/A	A 4		1	1		13	21		14	5	
Sometimes justified	8	14		9		4	6		18	26		26	22	
Rarely justified	11	5		7		12	6		9	19		8	16	
Never justified	48	38		64		69	78		25	26		41	54	
Don't know/Refused	<u>27</u>	<u>23</u>		<u>14</u>		<u>15</u>	<u>9</u>		<u>35</u>	<u>8</u>		<u>11</u>	<u>3</u>	
	101	99		98		101	100		100	100		100	100	



TRENDS ON QUESTIONS ABOUT ISLAM

1999 Survey trends provided by the Office of Research, U.S. Department of State

Q.84 How often, if at all, do you pray: Hardly ever, only during religious holidays, only on Fridays and religious holidays, more than once a week, every day at least once, or every day five times?

	Paki	istan Turkey		key	Uzbekistan		Nigeria		Indonesia	
	1999	2002	1999	2002	1999	2002	1999	2002	1999	2002
Every day five times	40	46	33	32	13	13	84	89	76	74
Every day at least once	22	22	7	7	6	11	9	5	14	17
More than once a week	6	5	4	7	1	2	3	0	5	2
Fridays and relig. holidays	8	2	21	12	2	4	2	0	2	2
Only on Fridays	N/A	11	N/A	8	N/A	2	N/A	1	N/A	1
Only during relig. holidays	2	3	16	8	8	18	1	2	2	3
Hardly ever	17	11	18	25	10	50	2	2	1	1
Don't know/Refused	<u>5</u>	<u>0</u>	<u>1</u>	<u>2</u>	<u>1</u>	<u>0</u>	<u>0</u>	<u>0</u>	<u>0</u>	<u>0</u>
	100	100	100	101	41	100	101	99	100	100

Q45 Some people in our country feel that democracy is a Western way of doing things that would not work here – others think that democracy is not just for the West and can work well here. Which comes closer to your opinion?

In 1999 asked: Some people say that democracy cannot exist in a country where the laws are based on the Shari'ah. Others disagree and say that democracy and a system of laws based on Shari'ah can exist together. Which of these views is closest to your own?

	Pak	istan	Tur	Turkey		Uzbekistan		Nigeria		Indonesia	
	1999	2002	1999	2002		1999	2002	1999	2002	1999	2002
Western way	13	15	59	43		26	14	24	17	22	25
Can work here	39	44	30	43		39	81	52	79	67	64
Don't know/Refused	<u>49</u>	<u>41</u>	<u>11</u>	<u>14</u>		<u>34</u>	<u>5</u>	<u>24</u>	<u>4</u>	<u>12</u>	<u>11</u>
	101	100	100	100		99	100	100	100	101	100

Q.83 How important is religion in your life-- very important, somewhat important, not too important, or not at all important?

	Pak	istan	Tur	Turkey		Uzbekistan		eria	Indo	Indonesia		
	1999	2002	1999	2002	1999	2002	1999	2002	1999	2002		
Very important	86	91	64	70	24	35	96	92	98	95		
Somewhat important	8	8	24	23	47	46	3	5	2	5		
Not too important	1	0	6	5	19	15	0	1	0	0		
Not at all important	*	0	5	1	7	3	0	1	0	0		
Don't know/Refused	<u>4</u>	<u>1</u>	<u>1</u>	<u>1</u>	<u>2</u>	0	0	0	<u>0</u>	0		
	99	100	100	100	99	99	99	99	100	100		





Pew Research Center for the People & the Press Pew Global Attitudes Project: 6 Nation Survey - FINAL TOPLINE -

United States -- January 22 - 29, 2003 (N=1,000) ± United States − November 4 - 10, 2002 (N=1,000) Ó

Britain – November 2 - 10, 2002 (N=1,000)

France – November 4 - 7, 2002 (N=1,007)

Germany – November 4 - 10, 2002 (N=1,022)

Russia – November 4 - 6, 2002 (N=1,000)

Turkey – November 4 - 10, 2002 (N=1,027)

NOTE: Data based on national samples except Russia (predominantly urban). See page T-126 for details.

Q1 Let's start by thinking about the growing ties between the economies of (Survey Country) and other countries. Do you think the trend toward a global economy is a good thing or a bad thing for our country?

	<u>U.S.±</u>	<u>Britain</u>	<u>France</u>	Germany	<u>Russia</u>	Turkey
Good thing	42	59	55	51	58	55
Bad thing	38	29	39	38	17	28
Don't know/Refused	<u>21</u>	<u>12</u>	<u>6</u>	<u>11</u>	<u>25</u>	<u>17</u>
	101	100	100	100	100	100

Q2 How do you think a global economy will affect the financial situation of you and your family in the future? Do you think it will definitely help, probably help, probably hurt, or definitely hurt your future financial situation?

	$U.S.\pm$	Britain	France	Germany	Russia	<u>Turkey</u>
Definitely help	4	5	5	4	10	28
Probably help	36	50	39	40	32	27
Probably hurt	29	24	41	33	21	16
Definitely hurt	11	7	8	12	6	10
Don't know/Refused	<u>20</u>	<u>14</u>	<u>7</u>	<u>11</u>	<u>31</u>	<u> 19</u>
	100	100	101	100	100	100



GLOBAL ATTITUDES: 6-NATION SURVEY

Do not ask in Turkey

Now turning to different topic, if the (Survey Country) government and other leading countries cannot agree on policies to protect the global environment, which should have the final say on (Survey Country) global environmental policies, the (Survey Country) government, or should the final say rest with an international organization such as the UN?

	$U.S.\pm$	Britain	France	Germany	Russia
(Survey Country) government	54	43	65	28	43
International organization such as the UN	37	54	33	67	45
Don't know/Refused	<u>9</u>	<u>3</u>	<u>2</u>	<u>5</u>	<u>12</u>
	100	100	99	100	100

Do not ask in Turkey

Q4 In your opinion, should the International Criminal Court be allowed to try (Survey Country) soldiers accused of war crimes if the (Survey Country) government refuses to try them, or not?

	$U.S.\pm$	Britain	France	Germany	Russia
Yes, International Criminal Court	37	52	71	65	33
should try soldiers					
No, International Criminal Court	50	41	26	30	57
should not try soldiers					
Don't know/Refused	<u>12</u>	<u>7</u>	<u>3</u>	<u>5</u>	<u>10</u>
	99	100	100	100	100

Do not ask in U.S. Russia or Turkey

Q5 Do you think it's a good or a bad thing that people (insert) come to live and work in this country? (Rotate)

		<u>Britain</u>	<u>France</u>	<u>Germany</u>
a	from the Middle East and North Africa			-
	Good thing	53	44	33
	Bad thing	40	53	59
	Don't know/Refused	<u>7</u>	<u>3</u>	<u>8</u>
		$1\overline{0}0$	$1\overline{0}0$	$1\overline{0}0$
b	from other countries within the			
	European Union			
	Good thing	63	64	54
	Bad thing	33	34	39
	Don't know/Refused	<u>4</u>	<u>2</u>	<u>7</u>
		100	100	100
c	from east European countries			
	Good thing	53	47	39
	Bad thing	41	50	53
	Don't know/Refused	<u>6</u>	<u>3</u>	<u>8</u>
		100	100	$1\overline{00}$



GLOBAL ATTITUDES: 6-NATION SURVEY

Ask all

Q6 I'm going to read you some statements. Please tell me if you completely agree, mostly agree, mostly disagree, or completely disagree with each of these statements. (Rotate)

		Completely <u>agree</u>	Mostly agree		Completely <u>disagree</u>	Don't <u>know</u>
a	I don't have much in common with people of other ethnic groups and races.					
	United States Ó	6	16	36	38	4=100
	1991	5	19	50	22	4=100
	Great Britain	8	25	35	29	3=100
	1991	16	29	32	18	5=100
	France 1991	14 14	18 20	26 29	40 32	2=100 5=100
	Germany	6	25	30	35	4=100
	1991	8	26	45	16	5=100
	Russia	16	10	23	49	2=100
	1991	4	7	25	57	7=100
	Turkey	22	12	12	49	5=100
b	The best way to ensure peace is through					
	military strength. United States Ó	20	38	23	15	4=100
	1991	20 17	38 35	31	13	4=100 4=100
	Great Britain	8	27	37	25	3=100
	1991	15	26	24	30	5=100
	France	30	35	16	18	1=100
	1991	17	26	22	31	4=100
	Germany	8	32	29	30	1=100
	1991	5	24	34	26	11=100
	Russia 1991	49 9	29 14	12 29	10 37	*=100 11=100
	Turkey	20	11	11	52	6=100

In 1991 U.S. respondents were asked: "I don't have much in common with people of other races."



GLOBAL ATTITUDES: 6-NATION SURVEY

	Q6 CONTINUED	Completely	Mostly	Mostly	Completely	Don't
		<u>agree</u>	<u>agree</u>	<u>disagree</u>	<u>disagree</u>	<u>know</u>
c	It is sometimes necessary to use military					
	force to deal with threats to world peace.					
	United States Ó	46	37	9	5	3=100
	Great Britain	28	53	12	6	1=100
	1991	41	43	8	6	2=100
	France	35	34	17	13	1=100
	1991	39	38	11	9	3=100
	Germany	17	47	22	13	1=100
	1991	15	37	23	16	9=100
	Russia	52	32	6	6	4=100
	1991	22	39	13	14	12=100
	Turkey	32	24	12	25	7=100
Ask in	u United States only					
d	It's necessary for the future of our country to be active in world affairs.					
	United States Ó	51	35	6	5	3=100
	1991	39	50	6	1	4=100
	1//1	5,	20	•		. 100

ABOUT THE NOVEMBER 6-NATION SURVEY

Results for the six-nation survey are based on telephone interviews conducted under the direction of Princeton Survey Research Associates among a nationwide, representative sample of adults, 18 years of age and older, in France, Germany, Britain and the U.S. In Russia, telephone interviews were conducted with adults in 10 cities: Moscow, St. Petersburg, Voronezh, Ekaterinburg, Kazan, Krasnodar, Nizhnii Novgorod, Novosibirsk, Samara and Khabarovsk. In Turkey face-to-face interviews were conducted with a nationwide, representative sample of adults 18 years of age and older. The fieldwork was conduced by IFOP in France, Emnid in Germany, NOP in Britain, Romir in Russia, TNS PIAR in Turkey, and Princeton Data Source in the U.S. For results based on the total sample in each of the six countries, one can say with 95% confidence that the error attributable to sampling and other random effects is plus or minus 3 percentage points.

In addition to sampling error, one should bear in mind that question wording and practical difficulties in conducting surveys can introduce error bias into the findings of opinion polls.

In 1991, the item was worded: "It is sometimes necessary to use military force to maintain order in the world." In 1991, U.S. respondents were asked: "It's best..."



The Pew Research Center for the People and the Press Pew Global Attitudes Project: Wave 2 Update Survey (2003) 21 Publics Surveyed - FINAL TOPLINE -

United States – April 30 - May 4, 2003 (N=1,201) Canada – April 29 - May 4, 2003 (N=500) Brazil – April 30 - May 8, 2003 (N=1,000) Great Britain – April 29 - May 3, 2003 (N=499) France – April 29 - 30, 2003 (N=504) Germany – May 3 - 8, 2003 (N=500) Italy – May 5 - 9, 2003 (N=500) Spain – May 8 - 10, 2003 (N=503) Russia – April 28 - May 4, 2003 (N=501) Turkey – May 2 - 8, 2003 (N=1,000) South Korea – May 3 - 6, 2003 (N=525) Indonesia – May 1 - 10, 2003 (N=1,011) Australia – April 28 - May 4, 2003 (N=501) Nigeria – May 1 - 11, 2003 (N=1,000) Pakistan – May 6 - 10, 2003 (N=999) Lebanon – May 6 - 13, 2003 (N=1,000) Jordan – May 5 - 15, 2003 (N=1,000) Morocco – May 5 - 10, 2003 (N=1,001) Kuwait – May 3 - 8, 2003 (N=500) Israel – May 1 - 9, 2003 (N=903) Palestinian Authority – May 1 - 9, 2003 (N=800)

Don't know/

NOTE: Data based on national samples except: Brazil, Indonesia, Morocco, Nigeria and Pakistan (predominantly or exclusively urban). See page T-161 for details.

Q.1 Now thinking about our country, overall, are you satisfied or dissatisfied with the way things are going in our country today?

	a .: a .	- · · · · · ·	Don t know/
	<u>Satisfied</u>	Dissatisfied	Refused
Canada	60	35	5=100
Summer, 2002	56	42	2=100
Brazil	22	77	1=100
Summer, 2002	11	88	1=100
Great Britain	46	49	5=100
March, 2003	30	63	7=100
Summer, 2002	32	64	4=100
France	44	56	*=100
March, 2003	31	67	2=100
Summer, 2002	32	67	1 = 100
Germany	25	73	2=100
March, 2003	18	<i>79</i>	3=100
Summer, 2002	31	66	2=99
Italy	29	67	3=99
March, 2003	20	74	7=101
Summer, 2002	24	70	6=100
Spain	45	52	3=100
March, 2003	41	47	12=100
Russia	28	64	9=101
March, 2003	35	58	7=100
Summer, 2002	20	71	9=100
Turkey	19	79	2=100
March, 2003	18	81	2=101
Summer, 2002	4	93	3=100
South Korea	20	73	7=100
Summer, 2002	14	81	<i>5</i> = <i>100</i>
Indonesia	15	85	1=101
Summer, 2002	7	92	1=100



			Don't know/
	<u>Satisfied</u>	Dissatisfied	Refused
Australia	69	28	3=100
Nigeria	19	80	*=99
Summer, 2002	11	88	1 = 100
Pakistan	29	67	4=100
Summer, 2002	49	39	13=101
Lebanon	15	84	1=100
Summer, 2002	7	92	1=100
Jordan	42	56	2=100
Summer, 2002	21	78	1 = 100
Kuwait	84	12	4=100
Morocco	34	62	4=100
Israel	27	71	3=101
Palestinian Authority	6	92	1=99

Q.2 Thinking about the United Nations, what kind of influence is the UN having on the way things are going in (survey country). Is the influence of the UN very good, somewhat good, somewhat bad or very bad in (survey country)?

Very Somewhat Somewhat Very Don't know

(Survey Country):					
	Very	Somewhat	Somewhat	Very	Don't know
	good	good	<u>bad</u>	<u>bad</u>	<u>Refused</u>
United States	5	38	27	19	11=100
Summer, 2002	18	54	13	6	9=100
Canada	11	54	13	8	14=100
Summer, 2002	28	53	10	3	6=100
Brazil	3	30	39	12	16=100
Summer, 2002	4	41	30	4	21=100
Great Britain	4	37	36	10	13=100
Summer, 2002	20	58	11	4	8=101
France	3	44	38	13	2=100
Summer, 2002	13	62	16	5	<i>4</i> = <i>100</i>
Germany	3	43	38	7	9=100
Summer, 2002	17	62	16	2	4=101
Italy	4	40	32	7	16=99
Summer, 2002	16	50	19	5	11=101
Spain	8	36	26	15	15=100
Russia	5	33	23	10	29=100
Summer, 2002	5	40	15	6	<i>34=100</i>
Turkey	3	23	22	38	14=100
Summer, 2002	15	28	16	18	22=99
South Korea	7	52	26	4	12=101
Summer, 2002	8	55	18	3	16=100
Indonesia	6	49	31	8	6=100
Summer, 2002	12	50	18	4	15=99
Australia	3	47	28	9	13=100
Nigeria	21	42	17	14	6=100
Summer, 2002	38	45	6	3	8=100
Pakistan	4	26	25	23	22=100
Summer, 2002	10	16	10	11	53=100
Lebanon	6	35	36	19	3=99
Summer, 2002	16	33	22	19	11=101
Jordan	6	21	46	23	4=100
Summer, 2002	19	24	31	24	2=100



	Very	Somewhat	Somewhat	Very	Don't know
	good	good	<u>bad</u>	<u>bad</u>	Refused
Kuwait	32	42	8	9	8=99
Morocco	14	35	19	21	11=100
Israel	6	18	38	25	13=100
Palestinian Authority	1	17	30	48	4=100

Q.3 Did the international dispute about the war in Iraq show that the United Nations still plays an important role in dealing with international conflicts or does it show that the United Nations is not so important any more?¹

Still	Not so	No difference	Don't know/
<u>important</u>	<u>important</u>	[VOL.]	Refused
	60	1	5=100
54	32	1	13=100
43	50	2	5=100
24	61	3	12=100
38	57	3	2=100
54	35	1	11=101
37	61	*	2=100
55	42	1	2 = 100
46	53	*	1=100
73	24	*	3=100
44	52	2	2=100
52	39	2	8=101
35	55	4	6=100
41	40	3	16=100
16	58	9	16=99
29	57	3	11=100
23	44	17	15=99
23	47	12	19=101
23	71	2	4=100
41	52	2	4=99
39	57	2	2=100
47	42	7	4=100
17	60	4	19=100
28	62	6	4=100
12	65	18	6=101
47	46	3	4=100
33	56	2	8=99
22	72	3	3=100
ity 15	65	14	6=100
	important 34 54 43 24 38 54 37 55 46 73 44 52 35 41 16 29 23 23 23 41 39 47 17 28 12 47 33 22	important important 34 60 54 32 43 50 24 61 38 57 54 35 37 61 55 42 46 53 73 24 44 52 52 39 35 55 41 40 16 58 29 57 23 44 23 47 23 47 41 52 39 57 47 42 17 60 28 62 12 65 47 46 33 56 22 72	important important [VOL.] 34 60 1 54 32 1 43 50 2 24 61 3 38 57 3 54 35 1 37 61 * 55 42 1 46 53 * 73 24 * 44 52 2 52 39 2 35 44 40 3 16 58 9 29 57 3 23 44 17 23 47 12 23 47 12 23 71 2 41 52 2 39 57 2 47 42 7 17 60 4 28 62 6 12 65

¹In March, 2003 the question was worded: "Does the current controversy over what to do about Iraq show that the United Nations still plays an important role in dealing with international conflicts or does it show that the United Nations is not so important any more?"



Q.4 All in all, how do you feel about the world becoming more connected through greater economic trade and faster communication— do you think it is a very good thing, somewhat good, somewhat bad or a very bad thing for our country?²

	Very	Somewhat	Somewhat	Very	Don't know
	good	<u>good</u>	<u>bad</u>	<u>bad</u>	Refused
United States	30	49	10	6	5=100
Summer, 2002	36	52	7	2	3=100
Canada	35 <i>43</i>	47	11 5	4	4=101
Summer, 2002		49		2	1=100
Brazil Summer, 2002	21 18	55	14	5 1	5=100 8=99
,	34	61	11		
Great Britain Summer, 2002	34 47	49 45	10 4	3 2	4=100 3=101
France	24	59	13	3	1=100
Summer, 2002	2 4 36	58	4	3 1	1=100 1=100
Germany	20	58	16	2	3=99
Summer, 2002	37	55	7	*	1=100
Italy	33	48	13	4	3=100
Summer, 2002	25	60	8	1	6=100
Spain	41	45	8	2	3=99
Russia	43	42	6	2	7=100
Summer, 2002	29	60	2	<u>-</u> 1	8=100
Turkey	36	36	9	11	8=100
Summer, 2002	50	30	6	5	9=100
South Korea	18	62	13	2	5=100
Summer, 2002	23	69	5	1	2=100
Indonesia	16	53	20	8	4=100
Summer, 2002	32	58	7	1	2 = 100
Australia	30	54	12	2	2=100
Nigeria	63	27	4	3	2=99
Summer, 2002	68	26	2	1	3=100
Pakistan	60	23	5	2	10=100
Summer, 2002	34	28	4	2	32=100
Lebanon	27	48	15	8	1=99
Summer, 2002	32	51	11	3	2=99
Jordan	26	37	28	7	3=101
Summer, 2002	22	35	32	10	1=100
Kuwait	60	27	5	5	2=100
Morocco	28	35	14	15	7=99
Israel	27	47	13	6	7=100
Palestinian Authority	7	41	25	19	8=100

² Different question contexts in 2002 versus 2003 make trend comparison ill advised.



T-130

On another subject,

Q.5 Some people in our country feel that democracy is a Western way of doing things that would not work here—others think that democracy is not just for the West and can work well here. Which comes closer to your opinion?

	Western way	Can work here	Don't know/ Refused
Turkey	37	50	14=101
Summer, 2002	43	43	14=100
Indonesia	53	41	6=100
Summer, 2002	25	64	11=100
Nigeria	21	75	3=99
Summer, 2002	17	79	<i>4</i> = <i>100</i>
Lebanon	27	71	2=100
Summer, 2002	23	75	2 = 100
Jordan	25	69	7=101
Summer, 2002	34	63	3=100
Pakistan	28	57	15=100
Summer, 2002	15	44	41=100
Kuwait	16	83	1=100
Morocco	27	64	9=100
Palestinian Author	ity 37	54	10=101

Q.6 In your opinion, are there any serious threats to Islam today?

BASED ON MUSLIM RESPONDENTS ONLY:

DIEDED OITHICEDED	TEDE OI	DELITE OF LET		
			Don't know/	
	<u>Yes</u>	<u>No</u>	Refused	<u>(N)</u>
Turkey	50	42	9=101	(N=978)
Summer, 2002	35	59	6=100	
Indonesia	59	39	2=100	(N=921)
Summer, 2002	33	64	3=100	
Nigeria	48	48	4=100	(N=522)
Summer, 2002	21	56	23=100	
Lebanon	73	23	4=100	(N=589)
Summer, 2002	74	24	2=100	
Jordan	97	3	*=100	(N=974)
Summer, 2002	81	17	1=99	
Pakistan	64	33	3=100	(N=969)
Summer, 2002	28	61	11=100	
Kuwait	63	34	3=100	(N=480)
Morocco	79	17	4=100	(N=1,001)
Palestinian Authority	91	8	1=100	(N=776)



Q.7 Please tell me whether you completely agree, mostly agree, mostly disagree or completely disagree with the statement... I feel more solidarity these days with Islamic people living around the world.

BASED ON MUSLIM RESPONDENTS ONLY:

	Completely	Somewhat	Somewhat	Completely	Don't know	V
	<u>agree</u>	<u>agree</u>	disagree	<u>disagree</u>	Refused	<u>(N)</u>
Turkey	15	27	17	36	5=100	(N=978)
Summer, 2002	26	18	13	26	17=100	
Indonesia	25	55	14	4	2=100	(N=921)
Summer, 2002	29	54	11	1	5=100	
Nigeria	56	21	11	9	3=100	(N=522)
Summer, 2002	40	42	6	3	10=100	
Lebanon	38	32	18	7	6=101	(N=589)
Summer, 2002	44	32	9	8	7=100	
Jordan	46	32	15	6	1=100	(N=974)
Summer, 2002	47	29	15	9	0 = 100	
Pakistan	53	21	10	10	5=99	(N=969)
Summer, 2002	44	28	4	3	22=101	
Kuwait	48	16	11	23	3=101	(N=480)
Morocco	34	33	13	18	2=100	(N=1,001)
Palestinian Authori	ity 28	30	20	21	1=100	(N=776)

Q.8 Please tell me if you have a very favorable, somewhat favorable, somewhat unfavorable or very unfavorable opinion of the United States.

	Very	Somewhat	Somewhat	Very	Don't know/
	<u>favorable</u>	<u>favorable</u>	<u>unfavorable</u>	<u>unfavorable</u>	Refused
U.S. $(Canada)^3$	25	40	16	8	11=100
Summer, 2002	48	35	3	1	13=100
U.S. (Britain)	49	33	6	4	8=100
February, 2002	48	42	5	2	3=100
U.S. (France)	8	21	24	36	11=100
February, 2002	23	56	13	3	5=100
U.S. (Germany)	8	36	26	15	15=100
February, 2002	22	61	8	3	6=100
Canada	24	39	21	13	3=100
Summer, 2002	24	48	19	8	3=102
Brazil	5	29	47	14	5=100
Summer, 2002	7	45	26	6	16=100
Great Britain	18	52	14	12	5=101
March, 2003	14	34	24	16	11=99
Summer, 2002	27	48	12	4	9=100
France	9	34	38	19	*=100
March, 2003	6	25	45	22	2=100
Summer, 2002	9	54	26	8	2=99

³ U.S. respondents were asked about Canada, Great Britain, France and Germany. In February, 2002, Gallup asked Americans: "I'd like your overall opinion of some foreign countries. First, is your overall opinion of (Great Britain/France/Germany) very favorable, mostly favorable, mostly unfavorable, or very unfavorable?"



	Very favorable	Somewhat favorable	Somewhat unfavorable	Very unfavorable	Don't know/ Refused
Germany	6	39	42	12	1=100
March, 2003	4	21	41	30	4=100
Summer, 2002	9	52	31	4	4=100
Italy	13	47	27	11	2=100
March, 2003	8	26	33	26	8=101
Summer, 2002	13	57	18	5	7=100
Spain	8	30	29	27	6=100
March, 2003	3	11	35	39	12=100
Russia	11	25	32	23	9=100
March, 2003	4	24	43	25	<i>4</i> = <i>100</i>
Summer, 2002	8	53	27	6	6=100
Turkey	2	13	15	68	3=101
March, 2003	3	9	17	67	5=101
Summer, 2002	6	24	13	42	15=100
South Korea	3	43	39	11	4=100
Summer, 2002	4	49	37	7	3=100
Indonesia	2	13	35	48	1=99
Summer, 2002	5	56	27	9	3=100
Australia	16	44	27	11	3=101
Nigeria	31	30	15	21	2=99
Summer, 2002	41	36	6	5	12=100
Pakistan	3	10	10	71	6=100
Summer, 2002	2	8	11	58	20=99
Lebanon	8	19	23	48	2=100
Summer, 2002	8	27	21	38	6=100
Jordan	*	1	16	83	0=100
Summer, 2002	6	19	18	57	*=100
Kuwait	30	33	16	16	5=100
Morocco	13	14	13	53	7=100
Israel	32	47	12	8	1=100
Palestinian Authorit	ty *	*	13	85	2=100

Q.8b Please tell me if you have a very favorable, somewhat favorable, somewhat unfavorable or very unfavorable opinion of Americans.

	Very	Somewhat	Somewhat	Very	Don't know/
	<u>favorable</u>	<u>favorable</u>	<u>unfavorable</u>	unfavorable	Refused
Canada	34	43	16	5	4=100
Summer, 2002	21	57	13	6	4=101
Brazil	4	39	40	10	7=100
Summer, 2002	6	48	24	5	17=100
Great Britain	27	53	10	5	5=100
Summer, 2002	25	58	8	3	8=102
France	13	45	29	13	*=100
Summer, 2002	10	61	21	5	3=100
Germany	15	52	22	7	4=100
Summer, 2002	12	58	20	3	7=100



	Very	Somewhat	Somewhat	Very	Don't know/
	<u>favorable</u>	<u>favorable</u>	<u>unfavorable</u>	<u>unfavorable</u>	Refused
Italy	19	58	13	5	5=100
Summer, 2002	13	61	15	4	7=100
Spain	11	36	25	16	13=101
Russia	17	48	18	7	10=100
Summer, 2002	9	58	21	3	9=100
Turkey	5	27	17	43	8=100
Summer, 2002	5	26	12	38	19=100
South Korea	4	70	17	3	7=101
Summer, 2002	4	57	30	5	<i>4</i> = <i>100</i>
Indonesia	6	50	31	11	2=100
Summer, 2002	5	60	25	7	3=100
Australia	19	55	17	2	6=99
Nigeria	32	35	12	17	3=99
Summer, 2002	42	32	9	4	12=99
Pakistan	8	30	11	40	11=100
Summer, 2002	3	14	12	50	21=100
Lebanon	21	41	21	16	1=100
Summer, 2002	14	33	22	24	7=100
Jordan	3	15	36	46	*=100
Summer, 2002	21	32	17	29	1=100
Kuwait	39	32	9	9	10=99
Morocco	29	25	10	28	9=101
Israel	30	49	12	5	4=100
Palestinian Authorit	ty *	6	24	68	2=100

[IF UNFAVORABLE OPINION OF U.S. IN Q.8 ASK:]

Q.9 Why do you have an unfavorable view of the U.S.? Is it mostly because of President George W. Bush or is it more a general problem with America?⁴

	Mostly <u>Bush</u>	America in general	Both [VOL.]	Don't know/ <u>Refused (N)</u>
Canada	60	32	6	2=100 (N=175)
Brazil	56	36	6	2=100 (N=608)
Great Britain	59	31	8	3=100 (N=153)
March, 2003	56	31	11	2=100
France	74	21	4	*=99 (N=301)
March, 2003	76	15	7	1=99
Germany	74	22	3	1=100 (N=266)
March, 2003	68	30	1	*=99
Italy	67	24	9	0=100 (N=190)
March, 2003	52	36	7	5=100
Spain	50	37	12	2=101 (N=281)
March, 2003	53	33	10	5=101

⁴ In March 2003 the question was worded: "Why is it that American policy is having a negative effect on our country? Is it mostly because of President George W. Bush or is it more a general problem with America?" Results were based on respondents who said American foreign policy is having a negative effect on their country.



T-134

	Mostly	America	Both	Don't know/
	Bush	in general	[VOL.]	Refused (N)
Russia	43	32	15	10=100 (N=281)
March, 2003	29	48	17	6=100
Turkey	52	33	12	3=100 (N=829)
March, 2003	35	48	12	6=101
South Korea	20	72	7	1=100 (N=262)
Indonesia	69	20	7	4=100 (N=798)
Australia	53	40	6	1=100 (N=190)
Nigeria	60	22	18	*=100 (N=366)
Pakistan	62	31	2	5=100 (N=808)
Lebanon	51	32	16	1=100 (N=710)
Jordan	42	28	30	*=100 (N=988)
Kuwait	44	42	8	6=100 (N=159)
Morocco	66	14	18	2=100 (N=660)
Israel	37	42	15	6=100 (N=304)
Palestinian Authority	31	32	36	1=100 (N=784)

Q.10 In making international policy decisions, to what extent do you think the United States takes into account the interests of countries like (survey country) – a great deal, a fair amount, not too much or not at all?

	A great	A fair	Not	Not	Don't know/
_	deal	<u>amount</u>	too much	much at all	Refused
United States ⁵	28	45	19	6	2=100
Summer, 2002	31	44	17	3	5=100
Canada	5	23	42	28	2=100
Summer, 2002	7	18	47	26	2=100
Brazil	13	20	23	39	5=100
Summer, 2002	13	24	27	28	8=100
Great Britain	7	37	39	16	1=100
Summer, 2002	11	33	37	15	3=99
France	1	13	44	41	*=99
Summer, 2002	4	17	50	26	2=99
Germany	3	29	42	24	2=100
Summer, 2002	9	44	35	10	2=100
Italy	6	30	41	21	2=100
Summer, 2002	6	30	41	17	5=99
Spain	7	15	40	34	4=100
Russia	7	15	38	33	7=100
Summer, 2002	3	18	45	25	9=100
Turkey	3	6	28	58	5=100
Summer, 2002	5	11	27	47	10=100
South Korea	5	17	57	19	2=100
Summer, 2002	5	18	54	19	4=100

 $^{^{5}}$ U.S. respondents were asked "takes into account the interests of other countries around the world."



T-135

	A great	A fair	Not	Not	Don't know/
	<u>deal</u>	<u>amount</u>	too much	much at all	Refused
Indonesia	5	20	53	17	5=100
Summer, 2002	12	29	39	10	10=100
Australia	8	25	45	21	1=100
Nigeria	29	28	23	16	3=99
Summer, 2002	49	27	11	6	8=101
Pakistan	4	19	22	40	15=100
Summer, 2002	5	18	9	27	41=100
Lebanon	5	13	36	45	1=100
Summer, 2002	4	16	27	50	3=100
Jordan	3	16	44	36	1=100
Summer, 2002	7	21	35	36	1=100
Kuwait	27	34	20	15	4=100
Morocco	13	18	17	46	6=100
Israel	25	48	20	5	1=99
Palestinian Authority	1	5	31	61	2=100

Q.11 Which of the following phrases comes closer to your view? It's good that American ideas and customs are spreading here, OR it's bad that American ideas and customs are spreading here.

Canada	<u>Good</u> 40	<u>Bad</u> 50	Don't know/ Refused 11=101
Summer, 2002	40 37	54	8=99
Brazil	24	72	4=100
Summer, 2002	30	62	8=100
Great Britain Summer, 2002	33 39	56 50	11=100 11=100
<i>'</i>			
France Summer, 2002	27 25	72 71	1=100 4=100
Germany	24	70	7=101
Summer, 2002	28	67	6=101
Italy	43	45	12=100
Summer, 2002	29	58	12=99
Spain	18	76	7=101
Russia	20	65	15=100
Summer, 2002	16	68	15=99
Turkey	9	86	5=100
Summer, 2002	11	78	11=100
South Korea	42	45	13=100
Summer, 2002	30	62	8=100
Indonesia	11	83	6=100
Summer, 2002	20	73	7=100
Australia	28	64	8=100
Nigeria Summer, 2002	61 <i>64</i>	35 31	4=100 6=101



			Don't know/
	Good	Bad	Refused
Pakistan	4	93	3=100
Summer, 2002	2	81	17=100
Lebanon	31	65	4=100
Summer, 2002	26	67	7=100
Jordan	5	93	2=100
Summer, 2002	13	82	5=100
Kuwait	13	79	8=100
Morocco	16	80	4=100
Israel	48	43	10=101
Palestinian Authority	4	94	2=100

Q.12 And which of these comes closer to your view? I like American ideas about democracy, OR I dislike American ideas about democracy.

	Like American democracy	Dislike American democracy	Don't know/ Refused
Canada	59	33	8=100
Summer, 2002	50	40	10 = 100
Brazil	27	65	7=99
Summer, 2002	35	51	15=101
Great Britain	45	45	10=100
Summer, 2002	43	42	15=100
France	33	65	2=100
Summer, 2002	42	53	5=100
Germany	39	55	6=100
Summer, 2002	47	45	<i>7</i> =99
Italy	59	33	8=100
Summer, 2002	45	37	18=100
Spain	30	61	9=100
Russia	31	41	28=100
Summer, 2002	28	46	26=100
Turkey	22	71	7=100
Summer, 2002	33	50	17=100
South Korea	59	31	10=100
Summer, 2002	58	37	5=100
Indonesia	26	65	9=100
Summer, 2002	52	40	8=100
Australia	56	36	8=100
Nigeria	76	20	4=100
Summer, 2002	86	8	5=99
Pakistan	17	73	10=100
Summer, 2002	9	60	31=100
Lebanon	46	50	4=100
Summer, 2002	49	45	7=101
Jordan	38	60	2=100
Summer, 2002	29	69	2=100



	Like American	Dislike American	Don't know/
	democracy	democracy	Refused
Kuwait	53	39	7=99
Morocco	43	48	9=100
Israel	68	25	7=100
Palestinian Author	rity 13	83	3=99

Q.13 Which of the following phrases comes closer to your view? I like American ways of doing business, OR I dislike American ways of doing business.

		Dislike American	Don't know/
~ .	<u>business</u>	<u>business</u>	Refused
Canada	37	52	11=100
Summer, 2002	34	56	11=101
Brazil	34	59	7=100
Summer, 2002	34	51	15=100
Great Britain	37	44	19=100
Summer, 2002	37	44	18=99
France	23	74	3=100
Summer, 2002	23	73	4=100
Germany	34	57	10=101
Summer, 2002	32	58	10=100
Italy	45	43	12=100
Summer, 2002	39	43	18=100
Spain	30	54	16=100
Russia	34	35	31=100
Summer, 2002	41	30	29=100
Turkey	19	75	6=100
Summer, 2002	27	59	14=100
South Korea	57	31	12=100
Summer, 2002	59	32	10=101
Indonesia	56	35	9=100
Summer, 2002	54	38	<i>7</i> = <i>99</i>
Australia	27	62	11=100
Nigeria	77	18	5=100
Summer, 2002	85	7	8=100
Pakistan	29	53	18=100
Summer, 2002	14	53	33=100
Lebanon	69	28	3=100
Summer, 2002	65	28	7=100
Jordan	56	43	1=100
Summer, 2002	44	52	<i>4</i> = <i>100</i>
Kuwait	75	19	6=100
Morocco	64	30	6=100
Israel	62	21	16=99
Palestinian Author	rity 34	59	7=100



Q.14 Which of the following phrases comes closer to your view – I like American music, movies and television, OR I dislike American music, movies and television.

Canada 76 18 6=100 Summer, 2002 77 17 6=100 Brazil 67 32 1=100	
Summer, 2002 77 17 6=100	
2, 2	
0/ 32 $1=100$	
Summer, 2002 69 29 2=100	
Great Britain 62 30 8=100 Summer, 2002 76 19 5=100	
2	
France 65 34 1=100 Summer, 2002 66 32 3=101	
Germany 67 29 4=100 Summer, 2002 66 29 5=100	
Italy 69 28 3=100	
Summer, 2002 63 29 9=101	
Spain 73 24 2=99	
Russia 40 47 12=99	
Summer, 2002 42 50 9=101	
Turkey 44 53 3=100	
Summer, 2002 44 46 10=100	
South Korea 49 39 12=100	
Summer, 2002 53 38 9=100	
Indonesia 58 40 2=100	
Summer, 2002 59 40 1=100	
Australia 66 28 7=99	
Nigeria 70 27 3=100	
Summer, 2002 76 19 5=100	
Pakistan 10 88 2=100	
Summer, 2002 4 79 17=100	
Lebanon 66 33 1=100	
Summer, 2002 65 34 1=100	
Jordan 42 57 1=100	
Summer, 2002 30 67 3=100	
Kuwait 42 52 5=99	
Morocco 57 41 1=99	
Israel 62 32 6=100	
Palestinian Authority 21 77 2=100	



Q.15 Which of the following phrases comes closer to your view? I admire the United States for its technological and scientific advances, OR I do not admire the United States for its technological and scientific advances.

	Admire U.S.	Do not admire	Don't know/
Canada	technology 83	U.S. technology	Refused
Canada Summer, 2002	83 76	1 4 19	3=100 6=101
Brazil	7 7	21	2=100
Summer, 2002	7 <i>1</i> 78	17	4=99
Great Britain	78	17	5=100
Summer, 2002	77	17	6=100
France	64	35	1=100
Summer, 2002	65	33	2=100
Germany	72	25	3=100
Summer, 2002	64	34	3=101
Italy	87	10	3=100
Summer, 2002	<i>7</i> 9	12	8=99
Spain	73	24	3=100
Russia	40	44	16=100
Summer, 2002	41	44	15=100
Turkey	67	29	4=100
Summer, 2002	67	24	9=100
South Korea	86	11	3=100
Summer, 2002	81	16	3=100
Indonesia	81	16	3=100
Summer, 2002	92	7	1=100
Australia	79	16	5=100
Nigeria	90	9	1=100
Summer, 2002	93	5	2=100
Pakistan	72	21	7=100
<i>Summer</i> , 2002	42	22	36=100
Lebanon	86	13	1=100
Summer, 2002	84	13	2=99
Jordan	64 59	36 39	*= 100 2=100
Summer, 2002		5 5	
Kuwait	94 95		1=100
Morocco	85	14	2=101
Israel	76	22	3=101
Palestinian Author	ity 62	32	6=100



Q.16 Which of the following phrases comes closer to your view? I favor the US-led efforts to fight terrorism, OR I oppose the US-led efforts to fight terrorism.

	Favor war on terrorism	Oppose war on terrorism	Don't know/ Refused
Canada	68	26	6=100
Summer, 2002	68	27	6=101
Brazil	42	53	5=100
Summer, 2002	57	35	<i>7</i> =99
Great Britain	63	30	7=100
Summer, 2002	69	23	8=100
France	60	39	1=100
Summer, 2002	75	23	3=101
Germany	60	35	5=100
Summer, 2002	70	25	5=100
Italy	70	27	3=100
Summer, 2002	67	22	12=101
Spain	63	32	5=100
Russia	51	28	21=100
Summer, 2002	73	16	11=100
Turkey	22	71	7=100
Summer, 2002	30	58	12=100
South Korea	24	71	5=100
Summer, 2002	24	72	4 = 100
Indonesia	23	72	5=100
Summer, 2002	31	64	5=100
Australia	68	28	4=100
Nigeria	60	36	4=100
Summer, 2002	75	20	<i>5</i> = <i>100</i>
Pakistan	16	74	10=100
Summer, 2002	20	45	35=100
Lebanon	30	67	3=100
Summer, 2002	38	56	6=100
Jordan	2	97	1=100
Summer, 2002	13	85	2=100
Kuwait	56	35	9=100
Morocco	9	84	7=100
Israel	85	13	2=100
Palestinian Author	ity 2	94	4=100



Q.17 What's your opinion: Is the U.S. too religious a country or not religious enough?

	Too	Not religious	About right	Don't know/
United States	religious 19	<u>enough</u> 62	<u>[VOL.]</u> 11	<u>Refused</u> 8=100
Canada	25	39	11	25=100
Brazil	15	73	3	9=100
Great Britain	33	35	11	21=100
France	65	22	7	6=100
Germany	36	42	3	20=101
Italy	14	50	24	11=99
Spain	18	45	8	29=100
Russia	25	41	17	17=100
Turkey	19	55	13	12=99
South Korea	25	61	8	5=99
Indonesia	7	81	10	2=100
Australia	35	32	11	22=100
Nigeria	23	64	6	7=100
Pakistan	11	72	6	11=100
Lebanon	11	72	8	10=101
Jordan	2	81	15	2=100
Kuwait	7	73	6	15=101
Morocco	31	52	3	14=100
Israel	13	46	28	13=100
Palestinian Authority	2	79	3	17=101

Q.18 Some people have considered not buying American products to protest U.S. policies. Have you seriously considered not buying American products or haven't you given it serious thought?

	Have	Have not	Don't know/
	considered	considered	Refused
United States ⁶	24	73	3=100
Canada	12	87	2=101
Brazil	14	84	2=100
Great Britain	6	94	*=100
France	13	86	*=99
Germany	12	87	1=100
Italy	10	90	*=100
Spain	15	84	*=99
Russia	15	75	10=100
Turkey	43	54	3=100
South Korea	29	70	1=100
Indonesia	24	72	4=100
Australia	15	85	1=101

 $^{^6}$ U.S. respondents were asked "...French or German products."



-

	Have	Have not	Don't know/
	considered	considered	Refused
Nigeria	16	79	5=100
Pakistan	41	53	6=100
Lebanon	32	68	*=100
Jordan	48	51	1=100
Kuwait	25	74	2=101
Morocco	19	79	1=99
Israel	5	94	1=100
Palestinian Authority	50	45	5=100

[IF YES, SERIOUSLY CONSIDERED ASK:]
Q.19 Have you actually stopped buying American Have you actually stopped buying American products, or haven't you actually stopped buying American products?

products:	7.7	TT .	D 2/1 /
	Have	Have not	Don't know/
TI24 - J C4-4-7	stopped buying	stopped buying	Refused
United States ⁷	14	8	2=24
Canada	4	7	0=11
Brazil	8	6	*=14
Great Britain	4	2	0=6
France	8	6	0=13
Germany	6	5	*=11
Italy	5	4	0=9
Spain	12	3	*=15
Russia	8	6	1=15
Turkey	32	11	*=43
South Korea	22	7	*=29
Indonesia	13	9	2=24
Australia	6	8	*=14
Nigeria	5	11	1=17
Pakistan	29	11	1=41
Lebanon	21	11	0=32
Jordan	36	11	*=47
Kuwait	18	6	*=24
Morocco	17	2	*=19
Israel	2	2	*=4
Palestinian Authority	37	12	1=50

 $^{^7\,\}mathrm{U.S.}$ respondents were asked "...French or German products."



Q.20 How much of a danger is the current government in (Insert) and world peace? A great danger, moderate danger, small danger, or no danger at all?

a. Syria to stability in the Middle East

		A great danger	Moderate <u>danger</u>	Small <u>danger</u>	No danger at all	Don't know/ Refused
	United States	22	44	18	6	10=100
	Canada	18	40	17	6	19=100
	Brazil	20	24	12	21	23=100
	Great Britain	12	41	20	13	13=99
	France	8	34	41	12	5=100
	Germany	18	38	27	8	9=100
	Italy	13	35	25	14	13=100
	Spain	8	25	26	14	27=100
	Russia	5	8	16	34	37=100
	Turkey	11	17	19	33	20=100
	South Korea	9	41	26	11	13=100
	Indonesia	13	18	25	31	14=100
	Australia	13	42	22	9	14=100
	Nigeria	17	22	19	27	15=100
	Pakistan	5	8	9	44	34=100
	Lebanon	8	8	21	55	8=100
	Jordan	1	3	15	76	4=99
	Kuwait	17	17	7	49	10=100
	Morocco	20	12	9	43	16=100
	Israel	38	26	15	18	3=100
	Palestinian Authority	14	9	10	60	7=100
b.	North Korea to stability	in Asia				
	United States	38	39	11	5	7=100
	Nov., 2002	21	44	15	4	16=100
	Canada	33	37	11	4	15=100
	Brazil	25	20	11	18	25=99
	Great Britain	31	40	13	6	10=100
	Nov., 2002	13	45	18	6	18=100
	France	18	38	29	9	6=100
	Nov., 2002	10	29	40	11	10=100
	Germany Nov., 2002	37 16	40 41	1 4 24	3 5	6=100 14=100
	Italy	21	31	23	8	16=99
	Spain	16	32	22	8	22=100
	Russia	6	12	16	30	36=100
	Nov., 2002	7	18	20	26	29=100
	Turkey	7	14	15	30	34=100
	Nov., 2002	9	14	13	31	33=100



		A great	Moderate	Small	No	Don't know/
	South Korea	danger 28	<u>danger</u> 41	<u>danger</u> 21	danger at all 6	<u>Refused</u> 4=100
	Indonesia	14	25	29	20	11=99
	Australia	39	40	12	3	6=100
	Austrana Nigeria	18	18	21	3 25	0=100 17=99
	Pakistan	4	8	11	38	39=100
			20		36 29	
	Lebanon	12		20		18=99
	Jordan	15	23	24	20	19=101
	Kuwait	27	21	9	19	24=100
	Morocco	21	13	12	32	23=101
	Israel	32	27	14	10	17=100
	Palestinian Authority	14	18	16	35	17=100
c.	Iran to stability in the M	Iiddle East				
	United States	26	45	16	5	8=100
	Nov., 2002	33	41	10	3	13=100
	Canada	20	41	18	8	14=101
	Brazil	21	23	12	21	23=100
	Great Britain	11	43	24	10	12=100
	Nov., 2002	24	44	14	8	10=100
	France	11	37	39	9	4=100
	Nov., 2002	17	37	32	9	5=100
	Germany	18	47	22	6	8=101
	Nov., 2002	24	40	23	4	9=100
	Italy	17	35	22	14	11=99
	Spain	11	31	27	11	20=100
	Russia	8	9	15	35	33=100
	Nov., 2002	12	20	18	20	30=100
	Turkey	11	17	16	34	22=100
	Nov., 2002	14	20	14	32	20=100
	South Korea	11	34	29	13	13=100
	Indonesia	9	18	27	36	10=100
	Australia	17	45	19	8	11=100
	Nigeria	24	17	20	27	13=101
	Pakistan	3	6	6	51	34=100
	Lebanon	12	17	21	39	11=100
	Jordan	6	10	36	30	18=100
	Kuwait	19	22	8	38	14=101
	Morocco	17	10	8	44	21=100
	Israel	54	21	8	11	5=99
	Palestinian Authority	12	13	14	50	11=100
	•					



Q.21 Do you think that using military force against countries that may seriously threaten our country, but have not attacked us, can often be justified, sometimes be justified, rarely be justified, or never be justified?

	Often	Sometimes	Rarely	Never	Don't know/
United States	justified 22	<u>justified</u> 44	justified 17	justified 13	<u>Refused</u> 3=99
Canada	10	41	29	16	4=100
Brazil	8	17	21	43	11=100
Great Britain	15	50	20	13	2=100
France	7	35	26	30	2=100
Germany	7	24	31	35	3=100
Italy	8	30	19	40	3=100
Spain	9	19	18	51	3=100
Russia	11	16	21	42	11=101
Turkey	27	19	11	37	6=100
South Korea	10	32	30	25	3=100
Indonesia	9	21	36	29	5=100
Australia	12	41	30	15	2=100
Nigeria	20	26	18	31	5=100
Pakistan	44	26	11	12	7=100
Lebanon	12	21	26	37	5=101
Jordan	1	5	28	65	*=99
Kuwait	27	18	9	43	4=101
Morocco	8	16	19	42	15=100
Israel	35	31	13	18	3=100
Palestinian Authority	4	10	21	57	10=102

[ASKED IN GREAT BRITAIN, SPAIN, AUSTRALIA AND THE U.S.]

Q.22a On the subject of Iraq, did (survey country) make the right decision or the wrong decision to use military force against Iraq?

			Don't know/
	Right decision	Wrong decision	Refused
United States	74	20	6=100
Great Britain	61	34	5=100
Spain	31	62	7=100
Australia	59	37	4=100

[ASKED IN KUWAIT AND TURKEY]

Q.22b On the subject of Iraq, did (survey country) make the right decision or the wrong decision to allow the U.S. and its allies to use bases for military action in Iraq?

			Don't know/
	Right decision	Wrong decision	Refused
Turkey	31	63	7=101
Kuwait	83	9	8=100



[ASKED IN GERMANY, FRANCE, CANADA, ITALY, SOUTH KOREA, INDONESIA, NIGERIA, RUSSIA, BRAZIL, MOROCCO, LEBANON, JORDAN, PAKISTAN, AND ISRAEL]

Q.22c On the subject of Iraq, did (survey country) make the right decision or the wrong decision to not use military force against Iraq?

			Don't know/
	Right decision	Wrong decision	Refused
Canada	65	31	4=100
Brazil	96	3	1=100
France	83	16	1=100
Germany	80	19	1=100
Italy	83	13	4=100
Russia	89	7	4=100
South Korea	74	22	4=100
Indonesia	78	19	3=100
Nigeria	84	12	3=99
Pakistan	73	21	6=100
Lebanon	86	9	5=100
Jordan	95	4	1=100
Morocco	88	7	5=100
Israel	92	6	2=100

[NOT ASKED IN US, GREAT BRITAIN, OR AUSTRALIA]

Q.23 Were you happy that the Iraqi military put up so little resistance to the U.S. and its allies, or were you disappointed about that?

			Don't know/
	<u>Happy</u>	<u>Disappointed</u>	Refused
Canada	79	10	11=100
Brazil	40	50	10=100
France	59	30	11=100
Germany	81	11	8=100
Italy	83	11	6=100
Spain	68	17	15=100
Russia	24	45	31=100
Turkey	13	82	6=101
South Korea	26	58	16=100
Indonesia	15	82	3=100
Nigeria	54	38	8=100
Pakistan	12	74	14=100
Lebanon	11	82	8=101
Jordan	8	91	1=100
Kuwait	61	29	10=100
Morocco	3	93	4=100
Israel	77	17	6=100
Palestinian Authority	16	81	3=100



Q.24 Did the U.S. and its allies try very hard to avoid civilian casualties in Iraq or didn't they try hard enough?

	Tried <u>very hard</u>	Didn't try hard enough	Don't know/ Refused
United States	82	14	4=100
Canada	62	30	8=100
Brazil	16	79	5=100
Great Britain	64	32	4=100
France	25	74	1=100
Germany	41	52	7=100
Italy	50	44	6=100
Spain	25	67	8=100
Russia	14	72	14=100
Turkey	9	88	3=100
South Korea	22	74	4=100
Indonesia	11	83	6=100
Australia	61	34	5=100
Nigeria	49	43	8=100
Pakistan	9	81	10=100
Lebanon	23	74	3=100
Jordan	3	97	*=100
Kuwait	59	35	6=100
Morocco	4	91	4=99
Israel	69	26	5=100
Palestinian Authority	1	95	4=100

Q.25 And do you think the people of Iraq will be better off or worse off in the long run than they were, now that Saddam Hussein has been removed from power by the U.S. and its allies?⁸

			Don't know/
	Better off	Worse off	Refused
United States	87	6	7=100
March, 2003	79	8	13=100
Canada	81	9	10=100
Brazil	50	37	13=100
Great Britain	85	7	8=100
March, 2003	76	8	16=100
France	76	21	3=100
March, 2003	73	14	13=100
Germany	76	15	9=100
March, 2003	71	15	14=100
Italy	76	11	13=100
March, 2003	61	18	20=99
Spain	70	14	16=100
March, 2003	46	21	33=100

⁸ In March 2003 the question was worded: "If Iraq is disarmed and Saddam Hussein is removed from power by the U.S. and its allies, do you think the people of Iraq will be better off or worse off than they are now?"



-

			Don't know/
	Better off	Worse off	Refused
Russia	27	25	48=100
March, 2003	20	40	40 = 100
Turkey	37	45	18=100
March, 2003	33	52	15=100
South Korea	65	24	11=100
Indonesia	17	67	16=100
Australia	85	6	9=100
Nigeria	62	25	13=100
Pakistan	17	60	23=100
Lebanon	50	37	13=100
Jordan	19	80	1=100
Kuwait	80	10	10=100
Morocco	24	53	23=100
Israel	78	10	12=100
Palestinian Authorit	y 4	85	11=100

Q.26 Now that Saddam Hussein has been removed from power by the U.S. and its allies, do you think the Middle East region will become much more democratic, somewhat more democratic, or will there be no change in the region?

	Much more	Somewhat more	No	Don't know/
	<u>democratic</u>	democratic	<u>change</u>	Refused
United States	14	55	27	4=100
Canada	11	50	33	6=100
Brazil	26	33	30	11=100
Great Britain	16	44	37	4=101
France	5	42	52	1=100
Germany	8	59	31	2=100
Italy	9	51	34	6=100
Spain	14	48	30	8=100
Russia	9	28	42	22=101
Turkey	11	38	39	13=101
South Korea	5	62	26	7=100
Indonesia	6	26	55	13=100
Australia	10	51	35	4=100
Nigeria	37	29	25	9=100
Pakistan	8	19	45	28=100
Lebanon	18	25	50	6=99
Jordan	6	31	59	4=100
Kuwait	50	21	22	7=100
Morocco	12	29	31	28=100
Israel	25	29	42	4=100
Palestinian Authori	ty 2	11	75	12=100



Q.27 In rebuilding Iraq, how good a job are the U.S. and its allies doing in taking into account the needs and interests of the Iraqi people? Is the coalition doing an excellent job, a good job, only a fair job, or a poor job in taking into consideration the interests and needs of the Iraqi people?

					Don't know/
	Excellent		<u>Fair</u>	<u>Poor</u>	<u>Refused</u>
United States	18	41	26	6	9=100
Canada	6	35	34	12	12=99
Brazil	6	25	35	19	15=100
Great Britain	8	33	36	14	9=100
France	4	41	41	13	2=101
Germany	2	21	55	15	7=100
Italy	5	31	36	16	12=100
Spain	4	22	40	24	10=100
Russia	2	8	39	39	12=100
Turkey	3	20	27	36	15=101
South Korea	1	9	44	40	6=100
Indonesia	2	10	25	58	5=100
Australia	6	34	39	14	9=102
Nigeria	24	35	23	11	7=100
Pakistan	4	10	17	43	26=100
Lebanon	7	18	37	33	6=101
Jordan	2	15	25	55	3=100
Kuwait	26	27	26	14	8=101
Morocco	3	8	20	47	22=100
Israel	10	19	43	17	11=100
Palestinian Authorit	y 1	6	20	67	6=100

Q.28 Do you think U.S. policies in the Middle East make the region more stable or less stable?

	More	Less	No difference	Don't know/
	<u>stable</u>	<u>stable</u>	[VOL.]	Refused
U.S.	66	24	2	8=100
Canada	48	39	2	11=100
Brazil	35	39	11	15=100
Great Britain	43	45	3	8=99
France	46	49	4	1=100
Germany	44	46	2	8=100
Italy	47	34	10	9=100
Spain	29	49	8	14=100
Russia	16	39	21	25=101
Turkey	15	61	5	19=100
South Korea	39	47	5	8=99
Indonesia	7	74	9	10=100



	More	Less	No difference	Don't know/
	<u>stable</u>	<u>stable</u>	[VOL.]	Refused
Australia	47	44	3	6=100
Nigeria	44	37	11	8=100
Pakistan	14	43	12	31=100
Lebanon	25	56	13	6=100
Jordan	4	91	4	1=100
Kuwait	48	40	5	7=100
Morocco	10	63	9	18=100
Israel	70	20	7	3=100
Palestinian Authority	3	85	10	2=100

Q.29 What's your opinion of U.S. policies in the Middle East – would you say they are fair, or do they favor Israel too much, or do they favor the Palestinians too much?

		Favor	Favor	Don't know/
	<u>Fair</u>	<u>Israel</u>	<u>Palestinians</u>	Refused
United States	47	27	8	18=100
Canada	33	37	4	26=100
Brazil	19	23	14	44=100
Great Britain	29	48	3	20=100
France	28	56	7	9=100
Germany	17	56	6	21=100
Italy	31	42	5	22=100
Spain	13	52	5	30=100
Russia	10	29	7	53=99
Turkey	5	67	5	23=100
South Korea	15	52	6	27=100
Indonesia	6	76	4	14=100
Australia	35	38	4	22=99
Nigeria	39	52	1	8=100
Pakistan	7	64	7	22=100
Lebanon	5	90	1	4=100
Jordan	1	99	*	*=100
Kuwait	14	77	1	8=100
Morocco	1	94	2	3=100
Israel	38	47	11	5=101
Palestinian Authority	*	96	2	2=100



Q.30 Which statement comes closest to your opinion? A way can be found for the state of Israel to exist so that the rights and needs of the Palestinian people are taken care of, OR The rights and needs of the Palestinian people cannot be taken care of as long as the state of Israel exists.

		A way	Don't know/
	Can coexist	cannot be found	Refused
United States	67	15	18=100
Canada	65	14	21=100
Brazil	48	24	28=100
Great Britain	71	18	11=100
France	74	23	2=99
Germany	76	17	7=100
Italy	65	21	15=101
Spain	53	32	15=100
Russia	37	22	41=100
Turkey	33	49	18=100
South Korea	47	35	18=100
Indonesia	28	58	14=100
Australia	65	20	15=100
Nigeria	63	26	12=101
Pakistan	23	57	20=100
Lebanon	28	65	7=100
Jordan	14	85	1=100
Kuwait	23	72	6=101
Morocco	5	90	5=100
Israel	67	29	5=101
Palestinian Authority	17	80	3=100

Q.31 Do you think the partnership between the U.S. and Western Europe should remain as close as it has been or do you think that Western Europe should take a more independent approach to security and diplomatic affairs than it has in the past?

	Remain	More	Don't know/
	as close	<u>independent</u>	Refused
United States ⁹	53	39	8=100
February, 2003	62	29	9=100
Canada ¹⁰	54	43	3=100
Great Britain	51	45	4=100
March, 2003	40	48	12=100
April, 2002	48	47	5=100
France	23	76	1=100
March, 2003	30	67	4=101
April, 2002	33	60	7=100

security and diplomatic affairs than it has in the past?"

10 Canadian respondents asked "Do you think the partnership between the U.S. and Canada should remain as close as it has been, or do you think that Canada should take a more independent approach to security and diplomatic affairs than it has in the past?"



⁹ U.S. respondents were asked "...or do you think that the U.S. should take a more independent approach to

	Remain	More	Don't know/
	as close	independent	Refused
Germany	42	57	1=100
March, 2003	46	52	3=101
April, 2002	44	51	5=100
Italy	37	61	2=100
March, 2003	30	63	7=100
April, 2002	36	59	5=100
Spain	28	62	10=100
March, 2003	24	60	16=100
Russia	17	60	23=100
March, 2003	17	72	11=100
Turkey	16	62	22=100
March, 2003	17	62	21=100

Q.32 Now I'm going to read a list of political leaders. For each, tell me how much confidence you have in each leader to do the right thing regarding world affairs—a lot of confidence, some confidence, not too much confidence, or no confidence at all? [Items a and e not asked in Turkey, Indonesia, Pakistan, Lebanon, Jordan, Morocco, Kuwait or the Palestinian Authority. Items h and I not asked in the United States. All items in U.S. asked of half sample (Number of cases noted in parentheses).]

a. Russian President Vladim	A lot of confidence ir Putin	Some confidence	Not too much confidence	No confidence	Don't know/ Refused	
United States	2	38	28	19	13=100	(N=602)
Canada	6	48	21	13	13=101	,
Brazil	4	18	14	35	29=100	
Great Britain	10	43	23	13	10=99	
August, 2001	1	25	35	22	17=100	
France	5	43	27	25	1=101	
August, 2001	2	12	39	38	9=100	
Germany	24	51	18	6	1=100	
August, 2001	4	37	31	24	4=100	
Italy	6	39	35	12	9=101	
August, 2001	2	21	36	13	28=100	
Spain	5	26	24	33	13=101	
Russia	28	48	19	3	1=99	
Turkey	N/A					
South Korea	3	34	39	8	16=100	
Indonesia	N/A					
Australia	5	48	25	12	11=101	
Nigeria	11	27	29	12	21=100	

¹¹ In 2001 response categories were "A great deal, a fair amount, not too much or none at all."



T-153

		A lot of confidence	Some confidence	Not too much confidence	No confidence	Don't know/ Refused	
	Pakistan	N/A	connactice	connuciee	confidence	retused	
	Lebanon	N/A					
	Jordan	N/A					
	Kuwait	N/A					
	Morocco	N/A					
	Israel	10	27	27	28	8=100	
	Palestinian Authori						
b. Frenc	ch President Jacques C						
	United States	3	23	28	33	13=100	(N=599)
	Canada	12	39	21	17	11=100	
	Brazil	7	24	14	30	24=99	
	Great Britain	6	24	27	39	4=100	
	France	21	54	14	10	*=99	
	August, 2001	16	50	23	9	2=100	
	Germany	34	50	11	3	1=99	
	Italy	7	39	35	16	3=100	
	Spain	12	39	19	22	8=100	
	Russia	4	38	23	7	28=100	
	Turkey	2	9	13	55	20=99	
	South Korea	6	41	31	6	16=100	
	Indonesia	4	32	34	12	18=100	
	Australia	6	42	26	22	5=101	
	Nigeria	18	27	27	13	15=100	
	Pakistan	4	18	6	29	43=100	
	Lebanon	43	38	11	8	1=101	
	Jordan	18	43	24	14	1=100	
	Kuwait	16	40	7	24	13=100	
	Morocco	44	21	6	21	8=100	
	Israel	6	12	23	55	4=100	
	Palestinian Authori	ty 6	26	16	48	4=100	
c. U.S.	President George W. I	Bush					
	United States	49	29	11	9	2=100	(N=599)
	Canada	23	36	18	21	2=100	
	Brazil	4	9	13	67	7=100	
	Great Britain	16	35	25	22	1=99	
	August, 2001	4	26	36	28	6=100	
	France	3	17	28	51	*=99	
	August, 2001	2	18	43	32	5=100	
	Germany	8	25	28	38	1=100	
	August, 2001	3	48	27	19	3=100	
	Italy August, 2001	12 3	31 <i>30</i>	32 43	24 16	1=100 8=100	



	A lot of confidence	Some confidence	Not too much confidence	No confidence	Don't know/ Refused	
Spain	9	17	15	<u>56</u>	4=101	
Russia	1	7	27	54	11=100	
Turkey	1	7	8	80	4=100	
South Korea	12	24	34	27	3=100	
Indonesia	2	6	27	63	2=100	
Australia	17	42	20	21	*=100	
Nigeria	31	19	15	32	3=100	
Pakistan	1	4	3	81	11=100	
Lebanon	4	13	20	62	1=100	
Jordan	*	1	3	96	0=100	
Kuwait	28	34	5	27	7=100	
Morocco	1	1	3	87	7=99	
Israel	51	32	5	10	2=100	
Palestinian Author	ity *	1	7	90	1=99	
d. British Prime Minister Tor	y Blair					
United States	51	32	4	5	8=100	(N=602)
Canada	30	45	11	7	7=100	
Brazil	5	13	14	49	19=100	
Great Britain	28	43	15	13	1=100	
August, 2001	14	46	23	16	1 = 100	
France	3	37	33	26	*=99	
Germany	10	44	30	14	2=100	
Italy	13	44	30	11	2=100	
Spain	11	32	18	33	6=100	
Russia	1	16	21	30	33=101	
Turkey	1	8	8	73	9=99	
South Korea	11	30	30	15	14=100	
Indonesia	1	10	35	45	8=99	
Australia	28	52	14	5	1=100	
Nigeria	26	24	20	25	5=100	
Pakistan	1	5	3	70	21=100	
Lebanon	3	12	21	61	2=100	
Jordan	*	1	9	90	0=100	
Kuwait	23	35	5	28	8=99	
Morocco	*	2	4	85	9=100	
Israel	38	38	9	12	4=101	
Palestinian Author	ity 0	2	8	89	1=100	



		A lot of confidence	Some confidence	Not too much confidence	No confidence	Don't know/ Refused	
e. Germ	nan Chancellor Gerhai	rd Schroeder					
	United States	3	31	28	21	18=101	(N=602)
	Canada	6	42	15	10	27=100	(1, 002)
	Brazil	5	17	13	34	32=101	
	Great Britain	7	39	27	15	13=101	
	France	14	62	15	8	1=100	
	Germany	20	40	24	15	1=100	
	August, 2001	21	57	14	7	1=100	
	Italy	4	40	35	12	9=100	
	Spain	10	38	17	22	14=101	
	Russia	3	37	25	7	28=100	
	Turkey	N/A					
	South Korea	5	35	28	5	27=100	
	Indonesia	N/A					
	Australia	7	47	18	8	20=100	
	Nigeria	11	22	29	14	24=100	
	Pakistan	N/A					
	Lebanon	N/A					
	Jordan	N/A					
	Kuwait	N/A					
	Morocco	N/A					
	Israel	8	28	21	34	9=100	
	Palestinian Author	rity N/A					
f. Israe	eli Prime Minister Arie	el Sharon					
	United States	7	42	23	16	12=100	(N=599)
	Canada	5	35	21	21	18=100	
	Brazil	2	15	14	41	28=100	
	Great Britain	6	23	31	27	13=100	
	France	2	27	30	39	1=99	
	Germany	5	23	35	29	8=100	
	Italy	4	21	39	27	10=101	
	Spain	2	10	17	60	11=100	
	Russia	1	9	28	19	42=99	
	Turkey	1	2	7	76	14=100	
	South Korea	4	20	30	18	28=100	
	Indonesia	1	12	30	45	13=101	
	Australia	4	32	34	22	7=99	
	Nigeria	17	22	22	28	11=100	
	Pakistan	*	3	3	65	29=100	
	Lebanon	1	3	9	86	1=100	
	Jordan	*	*	2	98	0=100	



		A lot of confidence	Some confidence	Not too much confidence	No confidence	Don't know/ Refused	
	Morocco	*	*	2	91	7=100	
	Kuwait	1	2	1	91	5=100	
	Israel	38	30	13	15	4=100	
	Palestinian Authori		1	4	94	1=100	
g. Pales	tinian Leader Yasir Aı	rafat					
	United States	2	17	26	46	9=100	(N=599)
	Canada	2	16	26	45	11=100	
	Brazil	3	12	14	49	22=100	
	Great Britain	3	17	39	37	4=100	
	France	2	24	36	37	1=100	
	Germany	1	16	37	43	3=100	
	Italy	3	12	42	37	6=100	
	Spain	2	15	19	55	9=100	
	Russia	1	9	24	25	41=100	
	Turkey	9	23	15	37	16=100	
	South Korea	2	17	34	15	32=100	
	Indonesia	12	56	23	4	5=100	
	Australia	1	17	33	45	4=100	
	Nigeria	15	22	23	29	11=100	
	Pakistan	10	32	13	21	24=100	
	Lebanon	2	13	29	54	2=100	
	Jordan	3	21	37	38	2=101	
	Kuwait	6	22	6	59	8=101	
	Morocco	20	23	12	36	9=100	
	Israel	3	5	5	84	3=100	
	Palestinian Authori		39	13	16	2=100	
		·					
h. Saudi	i Crown Prince and Pr	ime Minister	Abdallah				
	United States	N/A					
	Canada	3	24	17	17	39=100	
	Brazil	2	9	13	42	34=100	
	Great Britain	3	30	18	15	34=100	
	France	2	29	28	29	12=100	
	Germany	4	29	25	15	27=100	
	Italy	1	14	22	18	46=101	
	Spain	2	13	15	39	31=100	
	Russia	1	6	13	14	66=100	
	Turkey	4	17	11	44	24=100	
	South Korea	1	15	31	16	37=100	
	Indonesia	16	50	21	3	10=100	
	Australia	1	26	24	15	34=100	
	Nigeria	18	21	24	24	13=100	
	-						



		A lot of	Some	Not too much	No	Don't know/	
	Pakistan	confidence 26	confidence 34	confidence 7	confidence 9	Refused 24=100	
	Lebanon	8	27	29	30	7=101	
	Jordan	o 10	32	36	30 21	7=101 2=101	
	Kuwait	59	32 25	30 1	5	2=101 11=101	
	Morocco	13	12	9	49	16=99	
	Israel	6	22	15	44	13=100	
	Palestinian Authoria		20	30	45	3=101	
	i alesulian Authorn	ty 5	20	30	43	3–101	
i. Osam	a bin Laden						
	United States	N/A					
	Canada	*	1	6	90	3=100	
	Brazil	2	2	4	83	8=99	
	Great Britain	1	3	3	91	2=100	
	France	0	2	3	95	*=100	
	Germany	0	1	1	95	2=99	
	Italy	0	0	2	96	2=100	
	Spain	1	1	3	91	4=100	
	Russia	*	3	5	71	21=100	
	Turkey	7	8	7	67	11=100	
	South Korea	2	8	20	61	8=99	
	Indonesia	19	39	26	10	7=100	
	Australia	0	1	2	95	1=99	
	Nigeria	19	9	12	50	10=100	
	Pakistan	24	21	7	20	28=100	
	Lebanon	4	10	18	64	4=100	
	Jordan	38	17	26	18	1=100	
	Kuwait	8	11	4	58	18=99	
	Morocco	37	12	7	29	15=100	
	Israel	4	3	3	86	4=100	
	Palestinian Authorit	ty 39	32	9	15	6=101	
j. U.N. S	Secretary-General Kof	i Annan					
	United States	9	36	17	16	21=99	(N=602)
	Canada	16	38	13	12	21=100	
	Brazil	7	25	12	34	22=100	
	Great Britain	26	46	10	8	9=99	
	France	18	47	17	15	3=100	
	Germany	43	31	13	5	8=100	
	Italy	22	47	17	8	6=100	
	Spain	23	36	13	16	12=100	
	Russia	3	23	30	14	30=100	
	Turkey	3	15	12	53	17=100	
	South Korea	7	40	27	9	18=101	



	A lot of	Some	Not too much	No	Don't know/
	confidence	confidence	confidence	confidence	Refused
Indonesia	8	31	42	12	7=100
Australia	20	48	14	9	9=100
Nigeria	25	27	25	16	6=99
Pakistan	3	14	11	39	32=99
Lebanon	7	31	26	34	2=100
Jordan	1	5	15	78	1=100
Kuwait	15	39	8	28	10=100
Morocco	4	6	7	69	14=100
Israel	11	28	17	41	3=100
Palestinian Authorit	y 1	6	27	62	4=100

[Not asked in Western Europe, Canada, Brazil, Israel, and South Korea.]

Q.33 How worried are you, if at all, that the U.S. could become a military threat to your country someday? Are you very worried, somewhat worried, not too worried, or not at all worried?

	Very	Somewhat	Not too	Not at all	Don't know/
	worried	worried	worried	worried	Refused
Russia	43	28	16	10	3=100
Turkey	35	36	11	16	2=100
Indonesia	36	38	19	7	1=101
Nigeria	54	18	14	13	1=100
Pakistan	47	25	9	14	5=100
Lebanon	26	32	25	16	1=100
Jordan	21	35	33	11	0=100
Kuwait	35	18	5	39	2=99
Morocco	24	22	13	39	2=100



Q.34 As you may know, people in several countries in Asia and Canada have recently died from a new disease known as Severe Acute Respiratory Syndrome, or SARS. How worried are you that you or someone in your family will be exposed to SARS—very worried, somewhat worried, not too worried or not worried at all? [Asked of half sample in United States.]

	Very worried	Somewhat worried	Not too worried	Not at all worried	Don't know/ Refused
United States	9	28	29	34	*=100 (N=602)
Canada	9	23	29	38	*=99
Brazil	59	21	12	8	*=100
Great Britain	12	24	30	34	*=100
France	14	38	27	20	0=99
Germany	23	23	28	27	*=101
Italy	32	29	23	15	*=99
Spain	43	28	15	13	*=99
Russia	59	24	11	4	2=100
Turkey	49	27	9	11	3=99
South Korea	15	26	39	20	*=100
Indonesia	50	30	14	4	2=100
Australia	14	26	32	28	*=100
Nigeria	82	8	4	5	1=100
Pakistan	34	25	10	20	11=100
Lebanon	41	34	15	11	*=101
Jordan	25	36	26	11	2=100
Kuwait	62	16	7	15	*=100
Morocco	47	22	7	23	11=100
Israel	18	20	21	40	1=100
Palestinian Authority	46	26	13	12	3=100



ABOUT THE APRIL-MAY 2003 GLOBAL ATTITUDES UPDATE SURVEY

Results for the survey of 20 countries and the Palestinian Authority are based on telephone and face-to-face interviews conducted under the direction of Princeton Survey Research Associates. Telephone interviews were conducted among a nationwide, representative sample of 1,201 adults, 18 years of age or older, in the United States, 501 in Australia, 499 in Great Britain, 500 in Canada, 504 in France, 500 in Germany, 500 in Italy, 525 in South Korea, and 503 in Spain. The fieldwork was conducted by TNS in Australia between April 28 and May 4, 2003, by NOP in Great Britain between April 29 and May 3, 2003, by Environics in Canada between April 29 and May 4, 2003, by IFOP in France between April 29-30, 2003, by TNS-Emnid in Germany between May 3-8, 2003, by Pragma in Italy between May 5-9, 2003, by Gallup in South Korea between May 3-6, 2003, by Demoscopia in Spain between May 8-10, 2003, and by Princeton Data Source in the U.S. between April 30- May 4,2003. In Kuwait, a 500 nationwide telephone survey was conducted among Kuwaitis and with the expatriate Arab population living in Kuwait with family members. The interviewing was conducted by Focus between May 3-8, 2003.

Face-to-face interviews were conducted among a nation-wide representative sample of 1,000 adults in Jordan, 1,000 in Lebanon, 501 in Russia, and 1,000 in Turkey. The fieldwork was conducted by MRO in Jordan between May 5-15, 2003, by MRO in Lebanon between May 6-13, by ROMIR in Russia between April 28 and May 4, and by TNS Piar in Turkey between May 2-8, 2003. PORI conducted 903 telephone and face-to-face interviews in Israel, including an Arab oversample, and 800 face-to-face interviews in the Palestinian Authority between May 1-9. In Brazil, 1,000 face-to-face interviews were conducted among a predominately urban sample by Research International between April 30 and May 8, 2003. In Indonesia, 1,011 face-to-face interviews were conducted among a predominately urban sample by TNS between May 1-10, 2003. In Morocco, 1,001 face-to-face interviews of adults 18-59 years of age were conducted in four major cities by Synovate Market Research between May 5-10, 2003. In Nigeria, 1,000 interviews were conducted in urban areas by Market Trends Research International between May 1-11, 2003. In Pakistan, 999 face-to-face urban interviews were conducted in ten major cities by ACNielsen between May 6-10, 2003.

For results based on the total sample in countries where the sample size is more than 900 (the U.S, Brazil, Indonesia, Israel, Jordan, Lebanon, Morocco, Nigeria, Pakistan and Turkey), one can say with 95% confidence that the error attributable to sampling and other random effects is plus or minus 3 percentage points. In the Palestinian Authority, where the sample size is 800, the margin of error is 3.5 percentage points. In countries where the sample size is approximately 500 (Australia, Great Britain, Canada, France, Germany, Italy, Kuwait, Russia, South Korea and Spain), the margin of error is 4 percentage points.

In addition to sampling error, one should bear in mind that question wording and practical difficulties in conducting surveys can introduce error or bias into the findings of opinion polls.

