

0

DISABILITY NEEDS OF **UKRAINIAN PEOPLE IN POLAND**

r-ATA Assessment in June 2021





Methodology

Desk Review / Interviews / Focus Groups / Assessments using

- 5-P's: People, Policy, Products, Provision, Personnel
- Assisted Technology Assessment Capacity (ATA-C) Tool
- Rapid Assistive Technology Assessment (r-ATA)

Desk Review & ATA-C: April 2020

Interviews: August 2020

Field Research: September 2020

r-ATA April – June 2021: 7,125 people from all regions of Ukraine

Limitations

- ATA-C Assessments, Interviews, Focus Groups reported mainly on mobility products
- ATA-C field research was only conducted in Kyiv and Kharkiv
- No first-hand accounts on assistive technology from professionals or users from rural areas

5-P Results

Policy

Only persons registered as disabled are eligible for Government funded assistive products

Products

Many are low quality

Limited options & availability for products other than mobility and self care

Provision

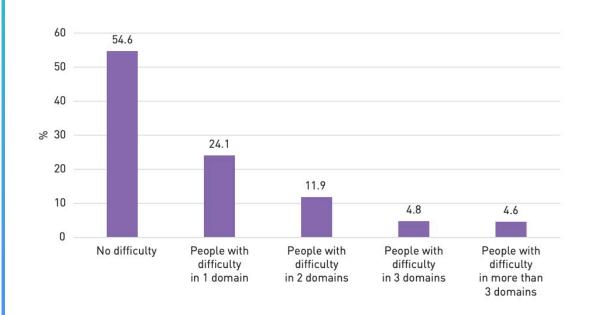
Assistive products are often provided without complete services

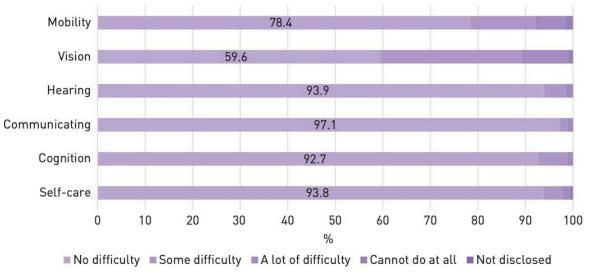
Personnel

Few assistive technology professionals trained to international standards

r-ATA Survey Results

• 45% reported some difficulty in 1-2 domains





Respondents per number of functional limitations

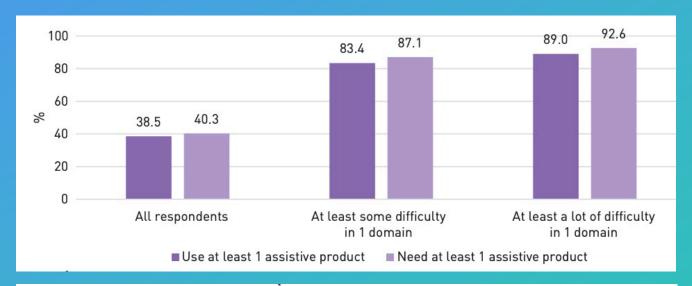
Distribution of according to functional domains

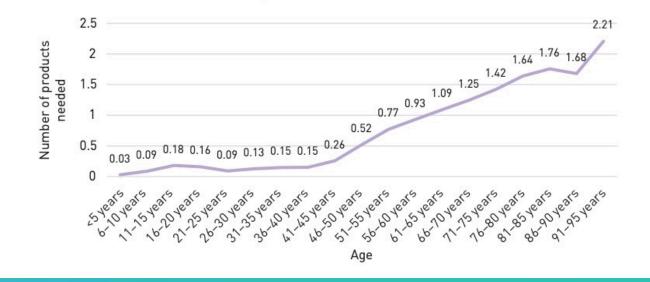




r-ATA Survey Results

Use & Needs





r-ATA Survey Results

• Use & Needs

USE an assistive product	Number of cases	NEED an assistive product*	Number of cases	% met need**
1. Spectacles	2419	1. Spectacles	2727	89
2. Canes/sticks, tripod, quadripod	369	2. Canes/sticks, tripod, quadripod	445	83
3. Incontinence products	60	3. Orthoses (spinal)	86	52
4. Magnifiers, optical	55	4. Incontinence products	79	76
5. Axillary/elbow crutches	53	5. Hearing aids (digital) and batteries	74	43
6. Orthoses (spinal)	45	6. Axillary/elbow crutches	70	76
7. Walking frames/walkers	34	7. Magnifiers, optical	67	82
8. Hearing aids (digital) and batteries	32	8. Walking frames/walkers	62	55
9. Orthoses (lower limb)	29	9. Orthoses (lower limb)	58	50
10. Chairs for shower/bath/toilet	24	10. Chairs for shower/bath/toilet	48	50
11. Manual wheelchairs, push-type	17	11. Smartphones/tablets/personal digital assistants	41	39
12. Therapeutic footwear	16	12. Therapeutic footwear	40	40

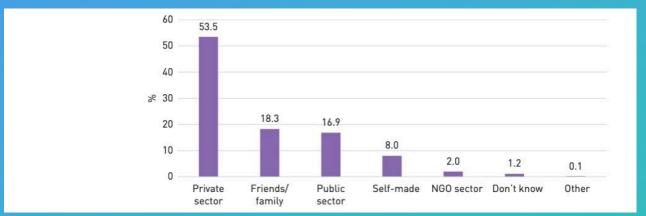




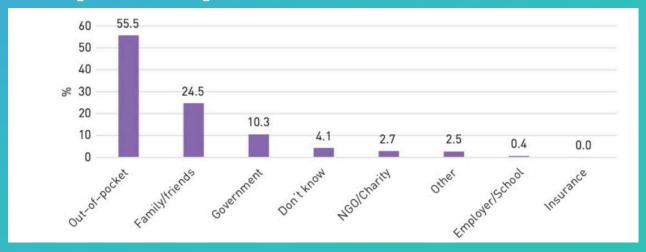
r-ATA Survey Results

Providers & Funding Sources

Providers excl. glasses



Funding source excl. glasses

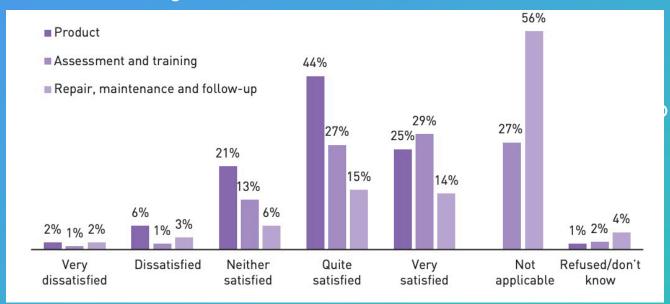


r-ATA Survey Results

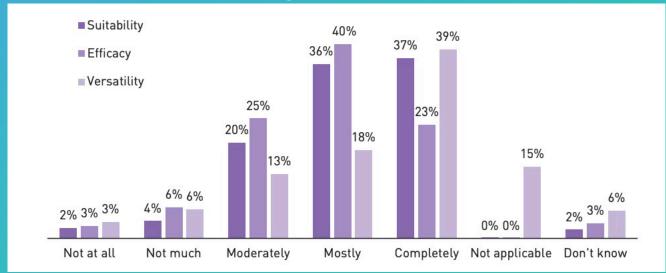
Consumer Satisfaction



Satisfaction excl. glasses & canes



Product Appropriateness excl. glasses & canes





- 45% reported at least some difficulty in one or more domains
 - (16% had a lot of difficulty or could not function at all in one or more domains)
- 47% of individuals who reported at least some limitation in functioning have limitations in two or more domains
- 40% need at least one assistive product (12% excl. spectacles)
- 38% use at least one assistive product (10% excl. spectacles)
- 80% of individuals using an assistive product other than spectacles paid out of pocket or received it from family or friends
- 8% have an unmet need for at least one assistive product (5% excl. spectacles)
- 61% of individuals with an unmet need for an assistive product other than spectacles identified cost as a barrier to accessing the product.



+

Resources



A Situation Assessment of Assisted Technology in Ukraine

https://apps.who.int/iris/bitstream/handle/10665/352416/9789289057790-eng.pdf

• Draft Guidance Note on Vulnerability Criteria

https://docs.google.com/document/d/1Dhy0uXibnatV5pdNz-uXo96DE3khf0HG/edit?usp=sharing&ouid=101449508108837858342&rtpof=true&sd=true

- Guidance Note on Disability and Emergency Risk Management for health https://www.who.int/publications/i/item/guidance-note-on-disability-and-emergency-risk-management-for-health
- Experiences of Persons with Disabilities in Health Emergencies and Humanitarian Crises

https://www.who.int/multi-media/details/experiences-of-persons-with-disabilities-in-health-emergencies-and-humanitarian-crises

 Communication tips to help facilitate interaction with older people and people with disabilities

Communication tips to help facilitate interaction with older people and people with disabilities | Поради по спілкуванню з людьми похилого віку та людьми з інвалідністю | HelpAge | 2016 | HumanitarianResponse

- Disability Data Disaggregation Joint Statement by the Disability Sector Disability Data Disaggregation Joint Statement by the Disability Sector | Спільна заява про необхідність Деталізації даних по інвалідності | HumanitarianResponse
- Toolkit on inclusion of refuges and migrants with disabilities https://www.edf-

feph.org/content/uploads/2021/04/edf toolkit on inclusion of refugees with disabilities final-version.pdf

Facts on Disability

 ${\color{blue} https://www.euro.who.int/en/health-topics/Life-stages/disability-and-rehabilitation/data-and-statistics/facts-on-disability}$

Facts on Disability and Health

https://www.who.int/en/news-room/fact-sheets/detail/disability-and-health

Addition Resources

https://www.un.org/development/desa/disabilities/refugees_migrants_with_disabilities.html