

OVERVIEW

IOM Pakistan collects data on the outflows of Afghan migrants at the Torkham and Chaman border crossing points to better understand the migration movements of Afghan migrants returning to Afghanistan from Pakistan.

Between 16 and 31 August 2023, 3,872 Afghan nationals spontaneously returned to Afghanistan, including 1,340 through the Torkham border point and 2,532 through the Chaman border point. Border authorities facilitated the return of 239 individuals due to the lack of legal documentation to remain in Pakistan. Information about these individuals is not included in the count. Although IOM identified 60,036 Afghan returnees (between 1 January - 31 August 2023) at two border crossings, this may not reflect the total number of Afghan returnees.

Moreover, for this study, only the head of household or representative of the family were interviewed. This means that the number of interviews conducted by the enumerators is lower than the number of returnees recorded by IOM. Between 16 and 31 August 2023, IOM interviewed 220 respondents.

HIGHLIGHTS

- Cross-border mobility between Pakistan and Afghanistan is characterized predominantly by populations speaking Pashto and Baloch languages who reside on both sides of the border.
- The worsening economic conditions in Pakistan is leading to higher levels of unemployment, rents and lower income levels.
 These, in turn, are increasingly compelling Afghans to return to Afghanistan where they believe they can access higher levels of humanitarian assistance.
- The top three challenges Afghan returnees anticipate facing in Afghanistan include: (i) finding income-generating opportunities, (ii) adapting to life in areas of return, and (iii) securing livelihoods.
- Throughout the reporting period, approximately six percent of returnees were classified as vulnerable individuals.¹
- The primary occupations reported by returnees are: unskilled labour (67%), skilled labour (25%), and involvement in various businesses (8%).
- The average cost of travel from Pakistan to Afghanistan, as reported, stood at PKR 56,477 (equivalent to USD 184 as of September 6, 2023) per family.

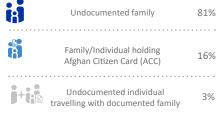
FFMALF

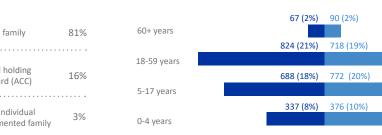
49%

2023) 60,036 UNDOCUMENTED AFGHAN RETURNEES AT TORKHAM AND CHAMAN (BETWEEN 1 JANUARY - 31 AUGUST 2023)

DISTRIBUTION OF RETURNEES BETWEEN 16 TO 31 AUGUST







PUSH FACTORS





PULL FACTORS

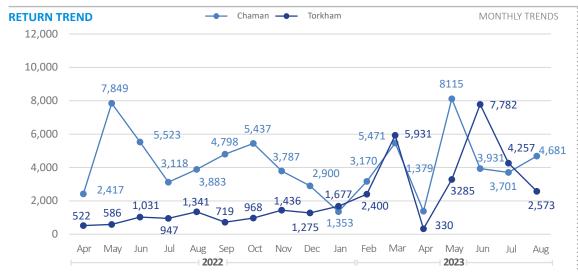
AGE AND GENDER



90	Availability of assistance	52%
ij	Family reunion	42%
•	Improvement in security situation	6%

MALE

51%





WEEKLY TRENDS (LAST FOUR WEEKS)

¹ Vulnerable persons include: persons with physical disability, those who need medical attention, pregnant women, elderly persons, unaccompanied minors, drug addicts, mentally ill persons and widowed persons.

FLOW MONITORING OF AFGHAN RETURNEES

DATA COLLECTION PERIOD: 16 - 31 AUGUST 2023



SETTLEMENT TYPE LEGEND



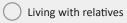
Spontaneous settlement



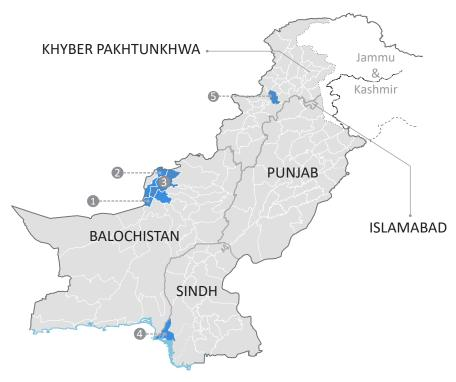


LEGENID

5. Peshawar...



DISTRICTS OF ORIGIN IN PAKISTAN OF RETURNEES

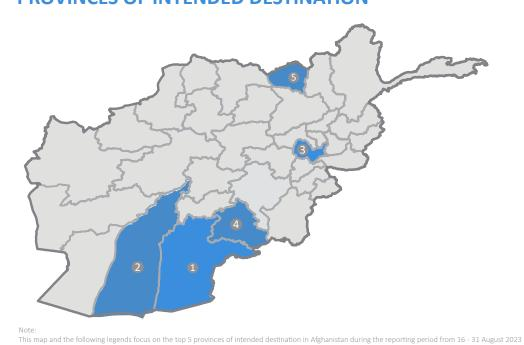


LEGEND	
—	International border
	Sea border
	Disputed border
• • • •	Line of control
	Province border
	District border
	Origin district of returnees
	District without returnees
ORIGIN DISTRICT	SETTLEMENT TYPE
1. Quetta35%	100%
2. Killa Abdullah24%	92% (8%)
3. Pishin 10%	70%
4. Karachi Central 6%	100%

This map and the following legends focus on the top 5 districts of origin in Pakistan during the reporting period from 16 - 31 August 2023

Dotted line represents approximately the line of control in Jammu and Kashmir agreed upon by India and Pakistan. The final status of Jammu and Kashmir has not yet been agreed upon by the parties. The designations employed and the presentation of material on this map do not imply the expression of any opinion whatsoever on the part of IOM or United Nations concerning the legal status of any country, territory, city or area or of its authorities, or concerning the delimitation of its frontiers or boundaries.

PROVINCES OF INTENDED DESTINATION





INTENDED PROVINCE SETTLEMENT TYPE

1. Kandahar56%	82% 11%
2. Helmand 8%	72% 11% (
3. Kabul 7%	56%
4. Zabul 5%	55% 36%

5. Kunduz...











The designations employed and the presentation of material throughout the report do not imply the expression of any opinion whatsoever on the part of IOM concerning the legal status of any country, territory, city or area, or of its



Immigration, Refugees and Citizenship Canada

es, or concerning its frontiers or boundaries









