

ANNUAL GUN LAW SCORECARD

Every year, the experts at Giffords Law
Center grade all 50 states on the strength
of their gun laws. And every year, we find an
undeniable correlation: states with strong
gun safety laws have fewer average gun
deaths than states with weak laws. Simply
put, gun laws are saving lives.

STATE FACTSHEETS

gunlawscorecard.org



ANNUAL GUN LAW SCORECARD ALABAMA

Every year, the experts at Giffords Law Center grade all 50 states on the strength of their gun laws. And every year, we find an undeniable correlation: states with strong gun safety laws have fewer average gun deaths than states with weak laws. Simply put, gun laws are saving lives.



STATE RANKINGS

The majority of states with weak gun laws have higher gun death rates than average. Here's how this state ranks:

36 GUN LAW STRENGTH OF 50 STATES

GUN DEATH RATE
OF 50 STATES

WAYS TO RAISE YOUR STATE'S GRADE

Alabama did not pass any significant gun laws in 2017. Gun safety advocates defeated bills that would allow concealed carry without a permit and guns on college and university campuses. One of the many ways Alabama could raise its failing grade is by requiring background checks on all gun purchasers.

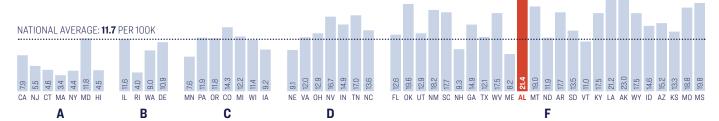
Learn more about Alabama's gun laws at lawcenter.giffords.org/AL

KEY GUN POLICY CHECKLIST

- BACKGROUND CHECKS
- CHILD ACCESS PREVENTION
- CONCEALED CARRY PERMITTING
- DOMESTIC VIOLENCE
- EXTREME RISK PROTECTION ORDER
- MILITARY-STYLE WEAPONRY
- ONO LAW PARTIAL LAW STRONG LAW
- Visit gunlawscorecard.org for more on these lifesaving polices.

STATES WITH WEAKER GUN LAWS HAVE HIGHER GUN DEATH RATES

Gun death rates per 100,000 people, in order of state gun law strength



Source: Gun death rate data from CDC WISQARS.



gunlawscorecard.org



ANNUAL GUN LAW SCORECARD ALASKA

Every year, the experts at Giffords Law Center grade all 50 states on the strength of their gun laws. And every year, we find an undeniable correlation: states with strong gun safety laws have fewer average gun deaths than states with weak laws. Simply put, gun laws are saving lives.



STATE RANKINGS

The majority of states with weak gun laws have higher gun death rates than average. Here's how this state ranks:

GUN LAW STRENGTH
OF 50 STATES

GUN DEATH RATE

OF 50 STATES

WAYS TO RAISE YOUR STATE'S GRADE

Alaska did not pass any significant gun laws in 2017. Despite its remote location, Alaska exports crime guns to other states at nearly twice the national average and has the highest gun death rate in the nation. Lawmakers could take steps to reduce these numbers and save lives by enacting gun safety laws including universal background checks and limits on bulk gun purchases.

Learn more about Alaska's gun laws at lawcenter.giffords.org/AK

KEY GUN POLICY CHECKLIST

- BACKGROUND CHECKS
- CHILD ACCESS PREVENTION
- CONCEALED CARRY PERMITTING
- DOMESTIC VIOLENCE
- EXTREME RISK PROTECTION ORDER
- MILITARY-STYLE WEAPONRY
- ONO LAW PARTIAL LAW STRONG LAW

Visit gunlawscorecard.org for more on these lifesaving polices.

STATES WITH WEAKER GUN LAWS HAVE HIGHER GUN DEATH RATES

Gun death rates per 100,000 people, in order of state gun law strength



Sources: Gun death rate data from CDC WISQARS: Crime gun export rates from ATF Firearms Trace Data



gunlaws corecard.org



ANNUAL GUN LAW SCORECARD ARIZONA

Every year, the experts at Giffords Law Center grade all 50 states on the strength of their gun laws. And every year, we find an undeniable correlation: states with strong gun safety laws have fewer average gun deaths than states with weak laws. Simply put, gun laws are saving lives.



STATE RANKINGS

The majority of states with weak gun laws have higher gun death rates than average. Here's how this state ranks:

47
GUN LAW STRENGTH
OF 50 STATES

GUN DEATH RATE 0F 50 STATES

WAYS TO RAISE YOUR STATE'S GRADE

Arizona enacted no notable gun laws in 2017, and in 2016 the state exported crime guns at a rate higher than 44 other states. Arizona could raise its F grade in a number of ways, including by requiring people to pass a background check and obtain a license in order to carry a hidden, loaded gun in public, banning large-capacity magazines, and requiring safe storage of guns.

Learn more about Arizona's gun laws at lawcenter.giffords.org/AZ

KEY GUN POLICY CHECKLIST

- BACKGROUND CHECKS
- CHILD ACCESS PREVENTION
- CONCEALED CARRY PERMITTING
- DOMESTIC VIOLENCE
- EXTREME RISK PROTECTION ORDER
- MILITARY-STYLE WEAPONRY
- ONO LAW PARTIAL LAW STRONG LAW

Visit gunlawscorecard.org for more on these lifesaving polices.

STATES WITH WEAKER GUN LAWS HAVE HIGHER GUN DEATH RATES

Gun death rates per 100,000 people, in order of state gun law strength



Sources: Gun death rate data from CDC WISQARS: Crime gun export rates from ATF Firearms Trace Data.



gunlaws corecard.org



ARKANSAS

Every year, the experts at Giffords Law Center grade all 50 states on the strength of their gun laws. And every year, we find an undeniable correlation: states with strong gun safety laws have fewer average gun deaths than states with weak laws. Simply put, gun laws are saving lives.



STATE RANKINGS

The majority of states with weak gun laws have higher gun death rates than average. Here's how this state ranks:

39

GUN LAW STRENGTH OF 50 STATES

9

GUN DEATH RATE OF 50 STATES

WAYS TO RAISE YOUR STATE'S GRADE

While gun safety advocates defeated a dangerous permitless carry bill in 2017, Arkansas still managed to weaken its already poor gun laws by forcing public universities to allow concealed, loaded guns on their premises. Ways to raise Arkansas's grade include enacting universal background checks, extreme risk protection order legislation, and laws to keep domestic abusers from accessing guns.

Learn more about Arkansas's gun laws at lawcenter.giffords.org/AR

KEY GUN POLICY CHECKLIST

\sim	
7	BACKGROUND CHECKS
	BACKGKUUND CHECKO

\sim						
()	CHII	DΔ	CCFS	S PRI	FVFN	JTION

	DOMESTIC VIOLENCE	E
--	-------------------	---

$\overline{}$				
() FXTRFN	ME RISK PR	OTECTION	ORDER

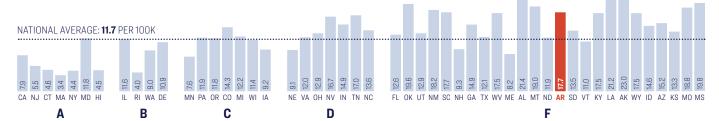
	_	`													
ı	(١	N	111	$IT\Lambda$	Dν	'-ST'	VΙ	Γ	۸/	ᄗ	ום	٦N	JD.	v
۱	١.	•	IV		IIA	п	OI	11		/ V	ı <i>P</i>	۱rι	יונ	N LV	

O NO LAW	PARTIAL LAW	•	STRONG LAW

Visit gunlawscorecard.org for more on these lifesaving polices.

STATES WITH WEAKER GUN LAWS HAVE HIGHER GUN DEATH RATES

Gun death rates per 100,000 people, in order of state gun law strength



Source: Gun death rate data from CDC WISQARS.



gunlawscorecard.org



ANNUAL GUN LAW SCORECARD CALIFORNIA

Every year, the experts at Giffords Law Center grade all 50 states on the strength of their gun laws. And every year, we find an undeniable correlation: states with strong gun safety laws have fewer average gun deaths than states with weak laws. Simply put, gun laws are saving lives.



STATE RANKINGS

The majority of states with weak gun laws have higher gun death rates than average. Here's how this state ranks:

GUN LAW STRENGTH

OF 50 STATES

GUN DEATH RATE
OF 50 STATES

WAYS TO RAISE YOUR STATE'S GRADE

California boasts the strongest gun laws in the nation and a correspondingly low gun death rate. The state further strengthened its gun laws in 2017 by prohibiting hate crime offenders from accessing guns and funding urban gun violence reduction programs. California should increase its investment in these lifesaving, community-based programs and pass laws that regulate the sale of dangerous DIY firearm assembly kits.

Learn more about California's gun laws at lawcenter.giffords.org/CA

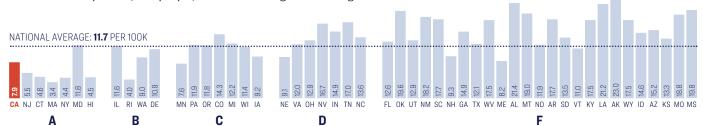
KEY GUN POLICY CHECKLIST

- BACKGROUND CHECKS
- CHILD ACCESS PREVENTION
- CONCEALED CARRY PERMITTING
- DOMESTIC VIOLENCE
- EXTREME RISK PROTECTION ORDER
- MILITARY-STYLE WEAPONRY
- ONO LAW PARTIAL LAW STRONG LAW

Visit gunlawscorecard.org for more on these lifesaving polices.

STATES WITH WEAKER GUN LAWS HAVE HIGHER GUN DEATH RATES

Gun death rates per 100,000 people, in order of state gun law strength



Source: Gun death rate data from CDC WISQARS.





ANNUAL GUN LAW SCORECARD COLORADO

Every year, the experts at Giffords Law Center grade all 50 states on the strength of their gun laws. And every year, we find an undeniable correlation: states with strong gun safety laws have fewer average gun deaths than states with weak laws. Simply put, gun laws are saving lives.



STATE RANKINGS

The majority of states with weak gun laws have higher gun death rates than average. Here's how this state ranks:

> 15 GUN LAW STRENGTH OF 50 STATES

> > GUN DEATH RATE
> > OF 50 STATES

WAYS TO RAISE YOUR STATE'S GRADE

Colorado did not pass any significant gun laws in 2017, maintaining its C grade after advocates helped defeat irresponsible bills that would have allowed guns in K–12 schools and concealed carry without a permit. Ways for Colorado to raise its grade include requiring gun dealers to obtain a state license and mandating reporting of lost or stolen firearms.

Learn more about Colorado's gun laws at lawcenter.giffords.org/CO

KEY GUN POLICY CHECKLIST

- BACKGROUND CHECKS
- CHILD ACCESS PREVENTION
- CONCEALED CARRY PERMITTING
- DOMESTIC VIOLENCE
- EXTREME RISK PROTECTION ORDER
- MILITARY-STYLE WEAPONRY
- ONO LAW PARTIAL LAW STRONG LAW
- Visit gunlawscorecard.org for more on these lifesaving polices.

STATES WITH WEAKER GUN LAWS HAVE HIGHER GUN DEATH RATES

Gun death rates per 100,000 people, in order of state gun law strength



Source: Gun death rate data from CDC WISQARS.





CONNECTICUT

Every year, the experts at Giffords Law Center grade all 50 states on the strength of their gun laws. And every year, we find an undeniable correlation: states with strong gun safety laws have fewer average gun deaths than states with weak laws. Simply put, gun laws are saving lives.



STATE RANKINGS

The majority of states with weak gun laws have higher gun death rates than average. Here's how this state ranks:

GUN LAW STRENGTH

OF 50 STATES

46
GUN DEATH RATE
OF 50 STATES

WAYS TO RAISE YOUR STATE'S GRADE

In 2017, Connecticut protected funding for Project Longevity, a lifesaving violence intervention program. The state, which overhauled its gun laws following the mass shooting at Sandy Hook, consistently has one of the lowest gun death rates in the nation. It could further raise its grade by requiring safe storage of guns and limiting bulk firearms purchases.

Learn more about Connecticut's gun laws at lawcenter.giffords.org/CT

KEY GUN POLICY CHECKLIST

- BACKGROUND CHECKS
- CHILD ACCESS PREVENTION
- CONCEALED CARRY PERMITTING
- DOMESTIC VIOLENCE
- EXTREME RISK PROTECTION ORDER
- MILITARY-STYLE WEAPONRY
- ONO LAW PARTIAL LAW STRONG LAW

Visit gunlawscorecard.org for more on these lifesaving polices.

STATES WITH WEAKER GUN LAWS HAVE HIGHER GUN DEATH RATES

Gun death rates per 100,000 people, in order of state gun law strength



Source: Gun death rate data from CDC WISQARS.





ANNUAL GUN LAW SCORECARD DELAWARE

Every year, the experts at Giffords Law Center grade all 50 states on the strength of their gun laws. And every year, we find an undeniable correlation: states with strong gun safety laws have fewer average gun deaths than states with weak laws. Simply put, gun laws are saving lives.



STATE RANKINGS

The majority of states with weak gun laws have higher gun death rates than average. Here's how this state ranks:

GUN LAW STRENGTH
OF 50 STATES

GUN DEATH RATE OF 50 STATES

WAYS TO RAISE YOUR STATE'S GRADE

Delaware did not pass any significant gun laws in 2017, maintaining its B grade, with both positive and negative firearm bills still pending. Delaware lawmakers could raise its grade and save lives from gun violence by passing the extreme risk protection order bill currently pending in the state's general assembly.

Learn more about Delaware's gun laws at lawcenter.giffords.org/DE

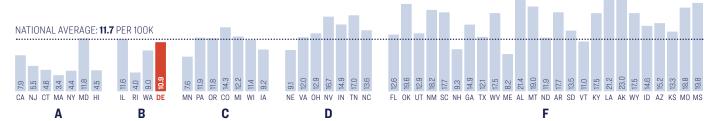
KEY GUN POLICY CHECKLIST

- BACKGROUND CHECKS
- CHILD ACCESS PREVENTION
- CONCEALED CARRY PERMITTING
- DOMESTIC VIOLENCE
- EXTREME RISK PROTECTION ORDER
- MILITARY-STYLE WEAPONRY
- ONO LAW PARTIAL LAW STRONG LAW

Visit gunlawscorecard.org for more on these lifesaving polices.

STATES WITH WEAKER GUN LAWS HAVE HIGHER GUN DEATH RATES

Gun death rates per 100,000 people, in order of state gun law strength



Source: Gun death rate data from CDC WISQARS.



gunlawscorecard.org



ANNUAL GUN LAW SCORECARD FLORIDA

Every year, the experts at Giffords Law Center grade all 50 states on the strength of their gun laws. And every year, we find an undeniable correlation: states with strong gun safety laws have fewer average gun deaths than states with weak laws. Simply put, gun laws are saving lives.



STATE RANKINGS

The majority of states with weak gun laws have higher gun death rates than average. Here's how this state ranks:

26 GUN LAW STRENGTH OF 50 STATES

> 26 GUN DEATH RATE OF 50 STATES

WAYS TO RAISE YOUR STATE'S GRADE

In 2017, Florida legislators amended the state's already dangerous Stand Your Ground law, making the policy even more extreme. The amendment was struck down as unconstitutional but is currently on appeal. To raise its grade and save lives, Florida could enact universal background checks, regulate firearm dealers, and repeal Stand Your Ground.

Learn more about Florida's gun laws at lawcenter.giffords.org/FL

KEY GUN POLICY CHECKLIST

- BACKGROUND CHECKS
- CHILD ACCESS PREVENTION
- CONCEALED CARRY PERMITTING
- DOMESTIC VIOLENCE
- EXTREME RISK PROTECTION ORDER
- MILITARY-STYLE WEAPONRY
- ONO LAW PARTIAL LAW STRONG LAW

Visit gunlawscorecard.org for more on these lifesaving polices.

STATES WITH WEAKER GUN LAWS HAVE HIGHER GUN DEATH RATES

Gun death rates per 100,000 people, in order of state gun law strength



Source: Gun death rate data from CDC WISQARS.





ANNUAL GUN LAW SCORECARD GEORGIA

Every year, the experts at Giffords Law Center grade all 50 states on the strength of their gun laws. And every year, we find an undeniable correlation: states with strong gun safety laws have fewer average gun deaths than states with weak laws. Simply put, gun laws are saving lives.



STATE RANKINGS

The majority of states with weak gun laws have higher gun death rates than average. Here's how this state ranks:

GUN LAW STRENGTH
OF 50 STATES

GUN DEATH RATE 0F 50 STATES

WAYS TO RAISE YOUR STATE'S GRADE

In 2017, Georgia enacted a dangerous law to allow individuals with concealed carry permits to bring guns onto college and university campuses. Thanks to efforts by gun safety advocates, a bill to allow concealed carry without a permit failed to advance in the legislature. One of the many ways Georgia could raise its F grade is by requiring background checks on private sales of guns.

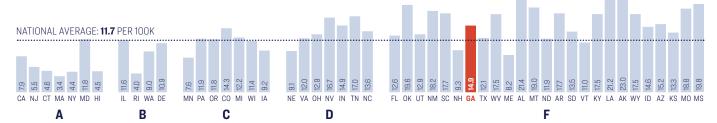
Learn more about Georgia's gun laws at lawcenter.giffords.org/GA

KEY GUN POLICY CHECKLIST

- BACKGROUND CHECKS
- CHILD ACCESS PREVENTION
- CONCEALED CARRY PERMITTING
- O DOMESTIC VIOLENCE
- EXTREME RISK PROTECTION ORDER
- MILITARY-STYLE WEAPONRY
- ONO LAW OPARTIAL LAW STRONG LAW
- Visit gunlawscorecard.org for more on these lifesaving polices.

STATES WITH WEAKER GUN LAWS HAVE HIGHER GUN DEATH RATES

Gun death rates per 100,000 people, in order of state gun law strength



Source: Gun death rate data from CDC WISQARS.



gunlawscorecard.org



ANNUAL GUN LAW SCORECARD HAWAII

Every year, the experts at Giffords Law Center grade all 50 states on the strength of their gun laws. And every year, we find an undeniable correlation: states with strong gun safety laws have fewer average gun deaths than states with weak laws. Simply put, gun laws are saving lives.



STATE RANKINGS

The majority of states with weak gun laws have higher gun death rates than average. Here's how this state ranks:

GUN LAW STRENGTH
OF 50 STATES

GUN DEATH RATE
OF 50 STATES

WAYS TO RAISE YOUR STATE'S GRADE

In 2017, Hawaii improved efforts to keep guns out of dangerous hands by enacting a law that makes it easier for law enforcement to investigate individuals who lie on background check forms when trying to buy a gun. The state has some of the strongest gun laws in the nation and enjoys one of the lowest gun death rates as a result.

Learn more about Hawaii's gun laws at lawcenter.giffords.org/HI

KEY GUN POLICY CHECKLIST

- BACKGROUND CHECKS
- CHILD ACCESS PREVENTION
- CONCEALED CARRY PERMITTING
- DOMESTIC VIOLENCE
- EXTREME RISK PROTECTION ORDER
- MILITARY-STYLE WEAPONRY
- ONO LAW PARTIAL LAW STRONG LAW

Visit gunlawscorecard.org for more on these lifesaving polices.

STATES WITH WEAKER GUN LAWS HAVE HIGHER GUN DEATH RATES

Gun death rates per 100,000 people, in order of state gun law strength



Source: Gun death rate data from CDC WISQARS.





ANNUAL GUN LAW SCORECARD IDAHO

Every year, the experts at Giffords Law Center grade all 50 states on the strength of their gun laws. And every year, we find an undeniable correlation: states with strong gun safety laws have fewer average gun deaths than states with weak laws. Simply put, gun laws are saving lives.



STATE RANKINGS

The majority of states with weak gun laws have higher gun death rates than average. Here's how this state ranks:

46
GUN LAW STRENGTH
OF 50 STATES

GUN DEATH RATE OF 50 STATES

WAYS TO RAISE YOUR STATE'S GRADE

Idaho did not pass significant gun safety legislation in 2017. Idaho exports twice as many crime guns as it imports, driving violence in other states. Ways lawmakers could raise Idaho's grade include enacting private-sale background checks, allowing local governments to pass gun laws, and reinstating concealed carry permits, which it eliminated in 2016.

Learn more about Idaho's gun laws at lawcenter.giffords.org/ID

KEY GUN POLICY CHECKLIST

\sim	
7	BACKGROUND CHECKS
	DACKGRUUND CHECKS

\sim						
()	CHII	DΔ	CCFS	S PRI	FVFN	JTION

	$\overline{}$	
1	,	CONCEALED CARRY PERMITTING
١		CONCEALED CARRY PERIVITITING

() DON	MESTIC	VIOL	ENCE
---	--	-------	---------------	------	------

EXTREME RISK PROTECTION ORDER

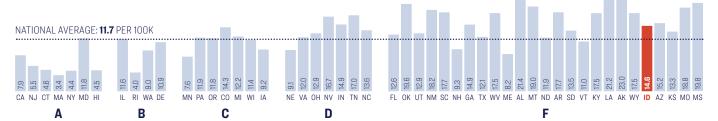
 ١.		1 1 1 7 /	וחו	/ OT	-\/	□ \ \ \ \	/ IT A	\neg	NRY
1	1/// 1	1 1 1 1	١ĸ١	/-× I	V I	⊢ \/\	$I \vdash I$	ווט	ᇄᇦᇬ

ONO LAW PARTIAL LAW STRONG LAW

Visit gunlawscorecard.org for more on these lifesaving polices.

STATES WITH WEAKER GUN LAWS HAVE HIGHER GUN DEATH RATES

Gun death rates per 100,000 people, in order of state gun law strength



Sources: Gun death rate data from CDC WISQARS: Crime gun export rates from ATF Firearms Trace Data



gunlaws corecard.org



ANNUAL GUN LAW SCORECARD

Every year, the experts at Giffords Law Center grade all 50 states on the strength of their gun laws. And every year, we find an undeniable correlation: states with strong gun safety laws have fewer average gun deaths than states with weak laws. Simply put, gun laws are saving lives.



STATE RANKINGS

The majority of states with weak gun laws have higher gun death rates than average. Here's how this state ranks:



GUN LAW STRENGTH OF 50 STATES

34

GUN DEATH RATE OF 50 STATES

WAYS TO RAISE YOUR STATE'S GRADE

Illinois did not enact any significant gun safety laws in 2017, maintaining its B+ with both positive and negative bills still pending. Gun violence in Illinois is driven in part by trafficking from neighboring states with weak gun laws, such as Indiana. Passing a gun dealer licensing law, a ban on large-capacity magazines, or an extreme risk protection order law would help Illinois raise its grade and save lives.

Learn more about Illinois's gun laws at lawcenter.giffords.org/IL

KEY GUN POLICY CHECKLIST

- **BACKGROUND CHECKS**
- CHILD ACCESS PREVENTION
- ONCEALED CARRY PERMITTING
- DOMESTIC VIOLENCE
- EXTREME RISK PROTECTION ORDER
- MILITARY-STYLE WEAPONRY
- NO LAW PARTIAL LAW STRONG LAW

Visit gunlawscorecard.org for more on these lifesaving polices.

STATES WITH WEAKER GUN LAWS HAVE HIGHER GUN DEATH RATES

Gun death rates per 100,000 people, in order of state gun law strength



Source: Gun death rate data from CDC WISQARS.



SEE HOW ALL 50 STATES' GUN LAWS RANK gunlawscorecard.org



ANNUAL GUN LAW SCORECARD INDIANA

Every year, the experts at Giffords Law Center grade all 50 states on the strength of their gun laws. And every year, we find an undeniable correlation: states with strong gun safety laws have fewer average gun deaths than states with weak laws. Simply put, gun laws are saving lives.



STATE RANKINGS

The majority of states with weak gun laws have higher gun death rates than average. Here's how this state ranks:

23 GUN LAW STRENGTH OF 50 STATES

GUN DEATH RATE
OF 50 STATES

WAYS TO RAISE YOUR STATE'S GRADE

In 2017, Indiana weakened its restrictions on armor-piercing bullets. However, bills to compel colleges to allow concealed carry on campus and to remove Indiana's CCW permitting requirement were defeated. To raise Indiana's grade, legislators could enact universal background checks and laws that keep domestic abusers from accessing guns.

Learn more about Indiana's gun laws at lawcenter.giffords.org/IN

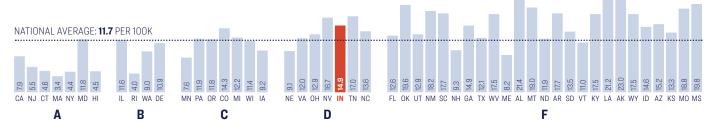
KEY GUN POLICY CHECKLIST

- BACKGROUND CHECKS
- CHILD ACCESS PREVENTION
- CONCEALED CARRY PERMITTING
- DOMESTIC VIOLENCE
- EXTREME RISK PROTECTION ORDER
- MILITARY-STYLE WEAPONRY
- ONO LAW PARTIAL LAW STRONG LAW

Visit gunlawscorecard.org for more on these lifesaving polices.

STATES WITH WEAKER GUN LAWS HAVE HIGHER GUN DEATH RATES

Gun death rates per 100,000 people, in order of state gun law strength



Source: Gun death rate data from CDC WISQARS.



gunlawscorecard.org



ANNUAL GUN LAW SCORECARD OWA

Every year, the experts at Giffords Law Center grade all 50 states on the strength of their gun laws. And every year, we find an undeniable correlation: states with strong gun safety laws have fewer average gun deaths than states with weak laws. Simply put, gun laws are saving lives.



STATE RANKINGS

The majority of states with weak gun laws have higher gun death rates than average. Here's how this state ranks:

18
GUN LAW STRENGTH
OF 50 STATES

39 GUN DEATH RATE OF 50 STATES

WAYS TO RAISE YOUR STATE'S GRADE

lowa's grade dropped to a C- after it enacted a deadly Stand Your Ground law, weakened handgun permit requirements, and allowed concealed carry in the state capitol. lowa could raise its grade by immediately repealing the dangerous gun laws passed in 2017, requiring background checks for all gun purchases, or passing an extreme risk protection order law.

Learn more about lowa's gun laws at lawcenter.giffords.org/IA

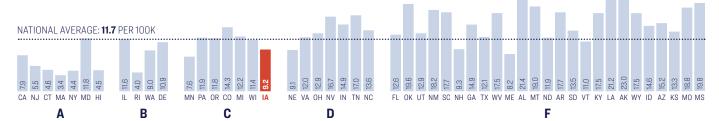
KEY GUN POLICY CHECKLIST

- BACKGROUND CHECKS
- CHILD ACCESS PREVENTION
- CONCEALED CARRY PERMITTING
- DOMESTIC VIOLENCE
- EXTREME RISK PROTECTION ORDER
- MILITARY-STYLE WEAPONRY
- ONO LAW PARTIAL LAW STRONG LAW

Visit gunlawscorecard.org for more on these lifesaving polices.

STATES WITH WEAKER GUN LAWS HAVE HIGHER GUN DEATH RATES

Gun death rates per 100,000 people, in order of state gun law strength



Source: Gun death rate data from CDC WISQARS.





ANNUAL GUN LAW SCORECARD KANSAS

Every year, the experts at Giffords Law Center grade all 50 states on the strength of their gun laws. And every year, we find an undeniable correlation: states with strong gun safety laws have fewer average gun deaths than states with weak laws. Simply put, gun laws are saving lives.



STATE RANKINGS

The majority of states with weak gun laws have higher gun death rates than average. Here's how this state ranks:

48
GUN LAW STRENGTH
OF 50 STATES

GUN DEATH RATE
OF 50 STATES

WAYS TO RAISE YOUR STATE'S GRADE

In 2017, a law went into effect that made Kansas the first state to force public universities to allow people who have never passed a background check or obtained any permit to carry concealed in campus buildings. Two ways Kansas could raise its grade include requiring private-sale background checks and acting to disarm domestic abusers.

Learn more about Kansas's gun laws at lawcenter.giffords.org/KS

KEY GUN POLICY CHECKLIST

\sim	
7	BACKGROUND CHECKS
	BACKGKUUND CHECKO

\sim						
()	CHII	D A	CCESS	PRF\	/FNT	INN

	$\overline{}$	
1	, ,	CONCEALED CARRY PERMITTING
١		CUNCEALED CARRY PERIVITITING

() DOI	MESTIC	VIOL	ENCE
---	-------	--------	------	------

$\overline{}$				
() FXTRFN	ME RISK PR	OTECTION	ORDER

ı	7	N/I	١IT٨	DV.	CT\	/ [\\/ E /	APONRY	
۱	-)	IVII	1 I I <i>P</i>	۱K Y :	ווה-	11 -	VVF	APUNKY	

_	_	_
() NO LAW (DADTIAL LAW	STDUNG I VIV

Visit gunlawscorecard.org for more on these lifesaving polices.

STATES WITH WEAKER GUN LAWS HAVE HIGHER GUN DEATH RATES

Gun death rates per 100,000 people, in order of state gun law strength



Source: Gun death rate data from CDC WISQARS.



gunlawscorecard.org



ANNUAL GUN LAW SCORECARD KENTUCKY

Every year, the experts at Giffords Law Center grade all 50 states on the strength of their gun laws. And every year, we find an undeniable correlation: states with strong gun safety laws have fewer average gun deaths than states with weak laws. Simply put, gun laws are saving lives.



STATE RANKINGS

The majority of states with weak gun laws have higher gun death rates than average. Here's how this state ranks:

> 42 GUN LAW STRENGTH OF 50 STATES

> > GUN DEATH RATE OF 50 STATES

WAYS TO RAISE YOUR STATE'S GRADE

Kentucky failed to enact significant gun safety laws in 2017, scoring an F yet again, and its weak laws have made it a leading exporter of crime guns to states with stronger laws. Two ways for Kentucky to raise its grade and save lives include requiring background checks on private gun sales and allowing local governments to regulate firearms.

Learn more about Kentucky's gun laws at lawcenter.giffords.org/KY

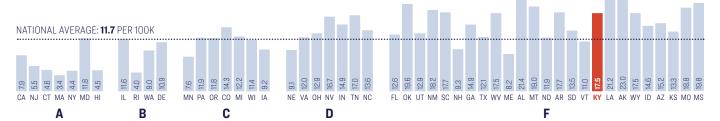
KEY GUN POLICY CHECKLIST

- () BACKGROUND CHECKS
- CHILD ACCESS PREVENTION
- CONCEALED CARRY PERMITTING
- DOMESTIC VIOLENCE
- EXTREME RISK PROTECTION ORDER
- MILITARY-STYLE WEAPONRY
- ONO LAW PARTIAL LAW STRONG LAW

Visit gunlawscorecard.org for more on these lifesaving polices.

STATES WITH WEAKER GUN LAWS HAVE HIGHER GUN DEATH RATES

Gun death rates per 100,000 people, in order of state gun law strength



Sources: Gun death rate data from CDC WISQARS: Crime gun export rates from ATF Firearms Trace Data



gunlaws corecard.org



ANNUAL GUN LAW SCORECARD LOUISIANA

Every year, the experts at Giffords Law Center grade all 50 states on the strength of their gun laws. And every year, we find an undeniable correlation: states with strong gun safety laws have fewer average gun deaths than states with weak laws. Simply put, gun laws are saving lives.



STATE RANKINGS

The majority of states with weak gun laws have higher gun death rates than average. Here's how this state ranks:

43
GUN LAW STRENGTH
OF 50 STATES

GUN DEATH RATE

OF 50 STATES

WAYS TO RAISE YOUR STATE'S GRADE

Louisiana's weak laws earned the state another F, although in 2017 the state extended its gun possession restrictions for domestic abusers to cover same-sex and dating partners. Requiring private sale background checks and allowing local governments to regulate firearms are just two of the many ways Louisiana could raise its grade and save lives.

Learn more about Louisiana's gun laws at lawcenter.giffords.org/LA

KEY GUN POLICY CHECKLIST

- BACKGROUND CHECKS
- CHILD ACCESS PREVENTION
- CONCEALED CARRY PERMITTING
- DOMESTIC VIOLENCE
- EXTREME RISK PROTECTION ORDER
- MILITARY-STYLE WEAPONRY
- ONO LAW PARTIAL LAW STRONG LAW

Visit gunlawscorecard.org for more on these lifesaving polices.

STATES WITH WEAKER GUN LAWS HAVE HIGHER GUN DEATH RATES

Gun death rates per 100,000 people, in order of state gun law strength



Source: Gun death rate data from CDC WISQARS.



gunlawscorecard.org



ANNUAL GUN LAW SCORECARD MAINE

Every year, the experts at Giffords Law Center grade all 50 states on the strength of their gun laws. And every year, we find an undeniable correlation: states with strong gun safety laws have fewer average gun deaths than states with weak laws. Simply put, gun laws are saving lives.



STATE RANKINGS

The majority of states with weak gun laws have higher gun death rates than average. Here's how this state ranks:

GUN LAW STRENGTH
OF 50 STATES

42 GUN DEATH RATE OF 50 STATES

WAYS TO RAISE YOUR STATE'S GRADE

Maine did not pass any significant gun safety laws in 2017, earning another F this year.

Maine could raise its grade by enacting universal background checks, requiring a permit to carry concealed weapons, or allowing local governments to regulate firearms.

Learn more about Maine's gun laws at lawcenter.giffords.org/ME

KEY GUN POLICY CHECKLIST

\sim	
7	BACKGROUND CHECKS
	DACKGRUUND CHECKS

\sim						
()	CHII	ח ۵	CCESS	: PRF\	/FNTI	ΛN

	$\overline{}$	
1	,	CONCEALED CARRY PERMITTING
١		CONCEALED CARRY PERIVITITING

DOMESTIC VIOLENCE

$\overline{}$				
() FXTRFN	ME RISK PR	OTECTION	ORDER

	MILITARY-STYLE WEAPONRY
· /	MILITARY OF THE WEAT ORNER

○NO LAW	PARTIAL LAW	STRONG LAW

Visit gunlawscorecard.org for more on these lifesaving polices.

STATES WITH WEAKER GUN LAWS HAVE HIGHER GUN DEATH RATES

Gun death rates per 100,000 people, in order of state gun law strength



Source: Gun death rate data from CDC WISQARS.



gunlawscorecard.org



ANNUAL GUN LAW SCORECARD MARYLAND

Every year, the experts at Giffords Law Center grade all 50 states on the strength of their gun laws. And every year, we find an undeniable correlation: states with strong gun safety laws have fewer average gun deaths than states with weak laws. Simply put, gun laws are saving lives.



STATE RANKINGS

The majority of states with weak gun laws have higher gun death rates than average. Here's how this state ranks:

GUN LAW STRENGTH
OF 50 STATES

GUN DEATH RATE OF 50 STATES

WAYS TO RAISE YOUR STATE'S GRADE

Maryland improved its already strong gun laws after enacting a bill addressing guns and domestic violence. Gun violence in the state is in part driven by trafficking from nearby states, notably Virginia and Georgia, which earned a D and an F respectively. Legislators could further strengthen Maryland's gun laws by closing loopholes in the state's background check law.

Learn more about Maryland's gun laws at lawcenter.giffords.org/MD

KEY GUN POLICY CHECKLIST

- BACKGROUND CHECKS
- CHILD ACCESS PREVENTION
- CONCEALED CARRY PERMITTING
- DOMESTIC VIOLENCE
- EXTREME RISK PROTECTION ORDER
- MILITARY-STYLE WEAPONRY
- ONO LAW PARTIAL LAW STRONG LAW

Visit gunlawscorecard.org for more on these lifesaving polices.

STATES WITH WEAKER GUN LAWS HAVE HIGHER GUN DEATH RATES

Gun death rates per 100,000 people, in order of state gun law strength



Source: Gun death rate data from CDC WISQARS.



gunlawscorecard.org



ANNUAL GUN LAW SCORECARD MASSACHUSETTS

Every year, the experts at Giffords Law Center grade all 50 states on the strength of their gun laws. And every year, we find an undeniable correlation: states with strong gun safety laws have fewer average gun deaths than states with weak laws. Simply put, gun laws are saving lives.



STATE RANKINGS

The majority of states with weak gun laws have higher gun death rates than average. Here's how this state ranks:

GUN LAW STRENGTH
OF 50 STATES

50 GUN DEATH RATE OF 50 STATES

WAYS TO RAISE YOUR STATE'S GRADE

In 2017, Massachusetts became the second state to ban bump stocks. The state has the lowest gun death rate in the country and, correspondingly, some of the strongest gun laws. State legislators should continue to strengthen its laws by enacting an extreme risk protection order law and providing more stable funding for urban violence reduction programs.

Learn more about Massachusetts's gun laws at lawcenter.giffords.org/MA

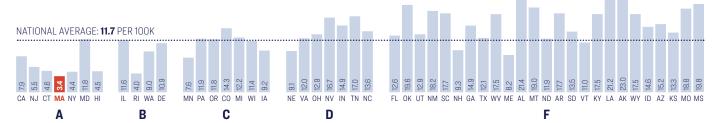
KEY GUN POLICY CHECKLIST

- BACKGROUND CHECKS
- CHILD ACCESS PREVENTION
- CONCEALED CARRY PERMITTING
- DOMESTIC VIOLENCE
- EXTREME RISK PROTECTION ORDER
- MILITARY-STYLE WEAPONRY
- ONO LAW PARTIAL LAW STRONG LAW

Visit gunlawscorecard.org for more on these lifesaving polices.

STATES WITH WEAKER GUN LAWS HAVE HIGHER GUN DEATH RATES

Gun death rates per 100,000 people, in order of state gun law strength



Source: Gun death rate data from CDC WISQARS.





ANNUAL GUN LAW SCORECARD MICHIGAN

Every year, the experts at Giffords Law Center grade all 50 states on the strength of their gun laws. And every year, we find an undeniable correlation: states with strong gun safety laws have fewer average gun deaths than states with weak laws. Simply put, gun laws are saving lives.



STATE RANKINGS

The majority of states with weak gun laws have higher gun death rates than average. Here's how this state ranks:

> 16 GUN LAW STRENGTH OF 50 STATES

> > GUN DEATH RATE
> > OF 50 STATES

WAYS TO RAISE YOUR STATE'S GRADE

Michigan did not enact any significant gun laws in 2017, although a dangerous bill is pending to allow concealed carry in schools and hospitals. To raise its grade and save lives from gun violence, Michigan should reject this deadly bill, require private sale background checks, and allow local governments to regulate firearms.

Learn more about Michigan's gun laws at lawcenter.giffords.org/MI

KEY GUN POLICY CHECKLIST

- BACKGROUND CHECKS
- CHILD ACCESS PREVENTION
- CONCEALED CARRY PERMITTING
- DOMESTIC VIOLENCE
- EXTREME RISK PROTECTION ORDER
- MILITARY-STYLE WEAPONRY
- ONO LAW PARTIAL LAW STRONG LAW
- Visit gunlawscorecard.org for more on these lifesaving polices.

STATES WITH WEAKER GUN LAWS HAVE HIGHER GUN DEATH RATES

Gun death rates per 100,000 people, in order of state gun law strength



Source: Gun death rate data from CDC WISQARS.



gunlawscorecard.org



ANNUAL GUN LAW SCORECARD MINNESOTA

Every year, the experts at Giffords Law Center grade all 50 states on the strength of their gun laws. And every year, we find an undeniable correlation: states with strong gun safety laws have fewer average gun deaths than states with weak laws. Simply put, gun laws are saving lives.



STATE RANKINGS

The majority of states with weak gun laws have higher gun death rates than average. Here's how this state ranks:

> 12 GUN LAW STRENGTH OF 50 STATES

> > GUN DEATH RATE
> > OF 50 STATES

WAYS TO RAISE YOUR STATE'S GRADE

Minnesota did not pass any significant gun laws in 2017, maintaining a C+ grade with positive and negative firearm bills still pending. Ways for Minnesota to raise its grade and save lives include requiring background checks on private sales, enacting an extreme risk protection order law, and requiring reporting of lost and stolen guns.

Learn more about Minnesota's gun laws at lawcenter.giffords.org/MN

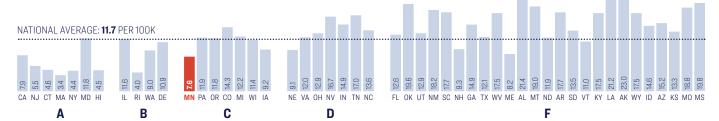
KEY GUN POLICY CHECKLIST

- BACKGROUND CHECKS
- CHILD ACCESS PREVENTION
- CONCEALED CARRY PERMITTING
- DOMESTIC VIOLENCE
- EXTREME RISK PROTECTION ORDER
- MILITARY-STYLE WEAPONRY
- ONO LAW PARTIAL LAW STRONG LAW

Visit gunlawscorecard.org for more on these lifesaving polices.

STATES WITH WEAKER GUN LAWS HAVE HIGHER GUN DEATH RATES

Gun death rates per 100,000 people, in order of state gun law strength



Source: Gun death rate data from CDC WISQARS.





ANNUAL GUN LAW SCORECARD MISSISSIPPI

Every year, the experts at Giffords Law Center grade all 50 states on the strength of their gun laws. And every year, we find an undeniable correlation: states with strong gun safety laws have fewer average gun deaths than states with weak laws. Simply put, gun laws are saving lives.



STATE RANKINGS

The majority of states with weak gun laws have higher gun death rates than average. Here's how this state ranks:

GUN LAW STRENGTH
OF 50 STATES

GUN DEATH RATE

OF 50 STATES

WAYS TO RAISE YOUR STATE'S GRADE

Not only did Mississippi earn an F again this year, it ranks 50th among the states, with the weakest gun laws in the nation. Not coincidentally, Mississippi is also the number one exporter of crime guns to other states and has the country's fourth-highest gun death rate. The quickest way for Mississippi to improve these numbers would be to require universal background checks.

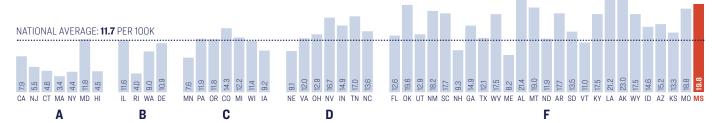
Learn more about Mississippi's gun laws at lawcenter.giffords.org/MS

KEY GUN POLICY CHECKLIST

- BACKGROUND CHECKS
- CHILD ACCESS PREVENTION
- CONCEALED CARRY PERMITTING
- O DOMESTIC VIOLENCE
- EXTREME RISK PROTECTION ORDER
- MILITARY-STYLE WEAPONRY
- ONO LAW PARTIAL LAW STRONG LAW
- Visit gunlawscorecard.org for more on these lifesaving polices.

STATES WITH WEAKER GUN LAWS HAVE HIGHER GUN DEATH RATES

Gun death rates per 100,000 people, in order of state gun law strength



Sources: Gun death rate data from CDC WISQARS: Crime gun export rates from ATF Firearms Trace Data



gunlawscorecard.org



ANNUAL GUN LAW SCORECARD MISSOURI

Every year, the experts at Giffords Law Center grade all 50 states on the strength of their gun laws. And every year, we find an undeniable correlation: states with strong gun safety laws have fewer average gun deaths than states with weak laws. Simply put, gun laws are saving lives.



STATE RANKINGS

The majority of states with weak gun laws have higher gun death rates than average. Here's how this state ranks:

48
GUN LAW STRENGTH
OF 50 STATES

GUN DEATH RATE
OF 50 STATES

WAYS TO RAISE YOUR STATE'S GRADE

Missouri's weak gun laws earned the state another F grade. The state has seen a nearly 25% increase in firearm deaths and injuries since it repealed a permit-to-purchase law in 2007. To reduce gun deaths and raise its grade, Missouri should enact universal background checks, an extreme risk protection order law, and other lifesaving gun policies.

Learn more about Missouri's gun laws at lawcenter.giffords.org/MO

KEY GUN POLICY CHECKLIST

- BACKGROUND CHECKS
- CHILD ACCESS PREVENTION
- CONCEALED CARRY PERMITTING
- DOMESTIC VIOLENCE
- EXTREME RISK PROTECTION ORDER
- MILITARY-STYLE WEAPONRY
- ONO LAW PARTIAL LAW STRONG LAW

Visit gunlawscorecard.org for more on these lifesaving polices.

STATES WITH WEAKER GUN LAWS HAVE HIGHER GUN DEATH RATES

Gun death rates per 100,000 people, in order of state gun law strength



Source: Gun death rate data from CDC WISQARS.



gunlawscorecard.org



ANNUAL GUN LAW SCORECARD MONTANA

Every year, the experts at Giffords Law Center grade all 50 states on the strength of their gun laws. And every year, we find an undeniable correlation: states with strong gun safety laws have fewer average gun deaths than states with weak laws. Simply put, gun laws are saving lives.



STATE RANKINGS

The majority of states with weak gun laws have higher gun death rates than average. Here's how this state ranks:

GUN LAW STRENGTH
OF 50 STATES

GUN DEATH RATE OF 50 STATES

WAYS TO RAISE YOUR STATE'S GRADE

Montana's governor vetoed two dangerous bills in 2017 that would have allowed guns into more public spaces. Legislators also defeated efforts to allow individuals to carry loaded guns in public without a background check or license. Laws that would improve the state's grade include universal background checks, safe storage requirements, and gun purchase waiting periods.

Learn more about Montana's gun laws at lawcenter.giffords.org/MT

KEY GUN POLICY CHECKLIST

$\overline{}$	
()	BACKGROUND CHECKS

\sim						
()	CHII	DΔ	CCFS	S PRI	FVFN	JTION

$\overline{}$				
() FXTRFN	ME RISK PR	OTECTION	ORDER

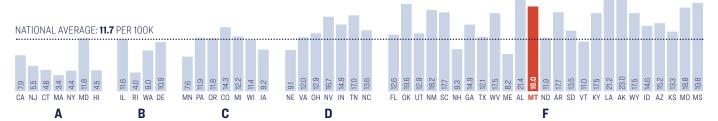
	$\overline{}$																							
- /	١ ١	ı	١/	11	IТ	٦Λ	ם	W		G.	т١	/ I	ΙF	٠,	٨	Е	Λ	ח	n	١N	л	ח	v	1
٠,	- 1		IV	и		н	ιп	. 1	-	n		ΙI	ΙГ	٠,	Vν	г	н	г	u	ш	v	п	T	

_	_	_
() NO LAW (DADTIAL LAW	STDUNG I VIV

Visit gunlawscorecard.org for more on these lifesaving polices.

STATES WITH WEAKER GUN LAWS HAVE HIGHER GUN DEATH RATES

Gun death rates per 100,000 people, in order of state gun law strength



Source: Gun death rate data from CDC WISQARS.



gunlawscorecard.org



ANNUAL GUN LAW SCORECARD NEBRASKA

Every year, the experts at Giffords Law Center grade all 50 states on the strength of their gun laws. And every year, we find an undeniable correlation: states with strong gun safety laws have fewer average gun deaths than states with weak laws. Simply put, gun laws are saving lives.



STATE RANKINGS

The majority of states with weak gun laws have higher gun death rates than average. Here's how this state ranks:

> 19 GUN LAW STRENGTH OF 50 STATES

> > 40 GUN DEATH RATE 0F 50 STATES

WAYS TO RAISE YOUR STATE'S GRADE

Nebraska expanded its list of people prohibited from buying guns to include those subject to a harassment protection order, but received a D again due to its lack of comprehensive gun safety laws. Ways to raise Nebraska's grade include requiring background checks on all gun sales, requiring gun dealers to obtain a state license, and passing an extreme risk protection order law.

Learn more about Nebraska's gun laws at lawcenter.giffords.org/NE

KEY GUN POLICY CHECKLIST

- BACKGROUND CHECKS
- CHILD ACCESS PREVENTION
- CONCEALED CARRY PERMITTING
- DOMESTIC VIOLENCE
- EXTREME RISK PROTECTION ORDER
- MILITARY-STYLE WEAPONRY
- ONO LAW PARTIAL LAW STRONG LAW

Visit gunlawscorecard.org for more on these lifesaving polices.

STATES WITH WEAKER GUN LAWS HAVE HIGHER GUN DEATH RATES

Gun death rates per 100,000 people, in order of state gun law strength



Source: Gun death rate data from CDC WISQARS.





ANNUAL GUN LAW SCORECARD NEVADA

Every year, the experts at Giffords Law Center grade all 50 states on the strength of their gun laws. And every year, we find an undeniable correlation: states with strong gun safety laws have fewer average gun deaths than states with weak laws. Simply put, gun laws are saving lives.



STATE RANKINGS

The majority of states with weak gun laws have higher gun death rates than average. Here's how this state ranks:

QUN LAW STRENGTH
OF 50 STATES

GUN DEATH RATE
OF 50 STATES

WAYS TO RAISE YOUR STATE'S GRADE

Nevada strengthened its laws in 2017 by prohibiting people convicted of domestic violence and stalking from buying a gun. However, its grade dropped from a C- to a D due to the state's failure to enforce a universal background checks law passed in a 2016 ballot measure. To raise its grade, Nevada should immediately implement this lifesaving policy.

Learn more about Nevada's gun laws at lawcenter.giffords.org/NV

KEY GUN POLICY CHECKLIST

- BACKGROUND CHECKS
- CHILD ACCESS PREVENTION
- CONCEALED CARRY PERMITTING
- DOMESTIC VIOLENCE
- EXTREME RISK PROTECTION ORDER
- MILITARY-STYLE WEAPONRY
- ONO LAW PARTIAL LAW STRONG LAW

Visit gunlawscorecard.org for more on these lifesaving polices.

STATES WITH WEAKER GUN LAWS HAVE HIGHER GUN DEATH RATES

Gun death rates per 100,000 people, in order of state gun law strength



Source: Gun death rate data from CDC WISQARS.





ANNUAL GUN LAW SCORECARD NEW HAMPSHIRE

Every year, the experts at Giffords Law Center grade all 50 states on the strength of their gun laws. And every year, we find an undeniable correlation: states with strong gun safety laws have fewer average gun deaths than states with weak laws. Simply put, gun laws are saving lives.



STATE RANKINGS

The majority of states with weak gun laws have higher gun death rates than average. Here's how this state ranks:

GUN LAW STRENGTH
OF 50 STATES

38 GUN DEATH RATE OF 50 STATES

WAYS TO RAISE YOUR STATE'S GRADE

New Hampshire's grade fell from a D to an F in 2017 after enacting a reckless law that allows people to carry hidden, loaded guns in public without any sort of permit or license. New Hampshire also doesn't require background checks in private sales, making it all the easier for dangerous individuals buy a gun and bring it to public places.

Learn more about New Hampshire's gun laws at lawcenter.giffords.org/NH

KEY GUN POLICY CHECKLIST

○ BACKGROUND CHECKS

CHILD ACCESS PREVENTION

CONCEALED CARRY PERMITTING

DOMESTIC VIOLENCE

EXTREME RISK PROTECTION ORDER

MILITARY-STYLE WEAPONRY

ONO LAW PARTIAL LAW STRONG LAW

Visit gunlawscorecard.org for more on these lifesaving polices.

STATES WITH WEAKER GUN LAWS HAVE HIGHER GUN DEATH RATES

Gun death rates per 100,000 people, in order of state gun law strength



Source: Gun death rate data from CDC WISQARS.



gunlawscorecard.org



ANNUAL GUN LAW SCORECARD NEW JERSEY

Every year, the experts at Giffords Law Center grade all 50 states on the strength of their gun laws. And every year, we find an undeniable correlation: states with strong gun safety laws have fewer average gun deaths than states with weak laws. Simply put, gun laws are saving lives.



STATE RANKINGS

The majority of states with weak gun laws have higher gun death rates than average. Here's how this state ranks:

GUN LAW STRENGTH
OF 50 STATES

45 GUN DEATH RATE OF 50 STATES

WAYS TO RAISE YOUR STATE'S GRADE

In 2017, New Jersey enacted a law that creates a process for convicted domestic abusers to relinquish their guns to law enforcement. New Jersey has some of the strongest gun laws in the country, a correspondingly low gun death rate, and exports crime guns at the lowest rate of all 50 states. It could further improve its laws by enacting extreme risk protection orders.

Learn more about New Jersey's gun laws at lawcenter.giffords.org/NJ

KEY GUN POLICY CHECKLIST

- BACKGROUND CHECKS
- CHILD ACCESS PREVENTION
- CONCEALED CARRY PERMITTING
- DOMESTIC VIOLENCE
- EXTREME RISK PROTECTION ORDER
- MILITARY-STYLE WEAPONRY
- ONO LAW PARTIAL LAW STRONG LAW

Visit gunlawscorecard.org for more on these lifesaving polices.

STATES WITH WEAKER GUN LAWS HAVE HIGHER GUN DEATH RATES

Gun death rates per 100,000 people, in order of state gun law strength



Sources: Gun death rate data from CDC WISQARS: Crime gun export rates from ATF Firearms Trace Data.





NEW MEXICO

Every year, the experts at Giffords Law Center grade all 50 states on the strength of their gun laws. And every year, we find an undeniable correlation: states with strong gun safety laws have fewer average gun deaths than states with weak laws. Simply put, gun laws are saving lives.



STATE RANKINGS

The majority of states with weak gun laws have higher gun death rates than average. Here's how this state ranks:

GUN LAW STRENGTH
OF 50 STATES

GUN DEATH RATE

OF 50 STATES

WAYS TO RAISE YOUR STATE'S GRADE

New Mexico failed to enact significant gun laws in 2017, and its governor vetoed bipartisan legislation to require domestic abusers subject to restraining orders to relinquish their firearms. Ways for the state to raise its grade include comprehensively restricting access to guns by domestic violence offenders and requiring background checks on all gun sales.

Learn more about New Mexico's gun laws at lawcenter.giffords.org/NM

KEY GUN POLICY CHECKLIST

\sim	
7	BACKGROUND CHECKS
	BACKGKUUND CHECKO

CHILD ACCESS PREVENTION

CONCEALED CARRY PERMITTING

O DOMESTIC VIOLENCE

EXTREME RISK PROTECTION ORDER

MILITARY-STYLE WEAPONRY

ONO LAW PARTIAL LAW STRONG LAW

Visit gunlawscorecard.org for more on these lifesaving polices.

STATES WITH WEAKER GUN LAWS HAVE HIGHER GUN DEATH RATES

Gun death rates per 100,000 people, in order of state gun law strength



Source: Gun death rate data from CDC WISQARS.



gunlawscorecard.org



ANNUAL GUN LAW SCORECARD NEW YORK

Every year, the experts at Giffords Law Center grade all 50 states on the strength of their gun laws. And every year, we find an undeniable correlation: states with strong gun safety laws have fewer average gun deaths than states with weak laws. Simply put, gun laws are saving lives.



STATE RANKINGS

The majority of states with weak gun laws have higher gun death rates than average. Here's how this state ranks:

GUN LAW STRENGTH
OF 50 STATES

48
GUN DEATH RATE
OF 50 STATES

WAYS TO RAISE YOUR STATE'S GRADE

New York did not enact any significant gun laws in 2017, but has strong gun laws and a correspondingly low gun death rate. New York currently requires individuals living with people prohibited from possessing firearms to safely store their guns, but the state could further strengthen its safe storage law by making it a crime to leave a firearm accessible to a minor.

Learn more about New York's gun laws at lawcenter.giffords.org/NY

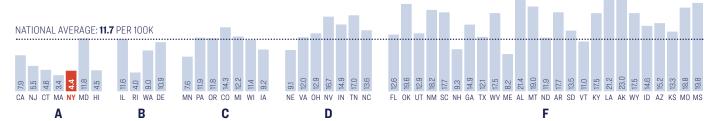
KEY GUN POLICY CHECKLIST

- BACKGROUND CHECKS
- CHILD ACCESS PREVENTION
- CONCEALED CARRY PERMITTING
- DOMESTIC VIOLENCE
- EXTREME RISK PROTECTION ORDER
- MILITARY-STYLE WEAPONRY
- ONO LAW PARTIAL LAW STRONG LAW

Visit gunlawscorecard.org for more on these lifesaving polices.

STATES WITH WEAKER GUN LAWS HAVE HIGHER GUN DEATH RATES

Gun death rates per 100,000 people, in order of state gun law strength



Source: Gun death rate data from CDC WISQARS.





ANNUAL GUN LAW SCORECARD NORTH CAROLINA

Every year, the experts at Giffords Law Center grade all 50 states on the strength of their gun laws. And every year, we find an undeniable correlation: states with strong gun safety laws have fewer average gun deaths than states with weak laws. Simply put, gun laws are saving lives.



STATE RANKINGS

The majority of states with weak gun laws have higher gun death rates than average. Here's how this state ranks:

> 25 GUN LAW STRENGTH OF 50 STATES

> > GUN DEATH RATE
> > OF 50 STATES

WAYS TO RAISE YOUR STATE'S GRADE

North Carolina was the site of multiple defensive victories by gun safety advocates in 2017, as campus carry and permitless carry bills failed to advance, as did efforts to repeal the state's background check requirement for handgun purchases. To raise the state's grade, legislators could expand the background check requirement to cover all gun sales, not just handguns.

Learn more about North Carolina's gun laws at lawcenter.giffords.org/NC

KEY GUN POLICY CHECKLIST

- BACKGROUND CHECKS
- CHILD ACCESS PREVENTION
- CONCEALED CARRY PERMITTING
- DOMESTIC VIOLENCE
- EXTREME RISK PROTECTION ORDER
- MILITARY-STYLE WEAPONRY
- ONO LAW PARTIAL LAW STRONG LAW

Visit gunlawscorecard.org for more on these lifesaving polices.

STATES WITH WEAKER GUN LAWS HAVE HIGHER GUN DEATH RATES

Gun death rates per 100,000 people, in order of state gun law strength



Source: Gun death rate data from CDC WISQARS.





ANNUAL GUN LAW SCORECARD NORTH DAKOTA

Every year, the experts at Giffords Law Center grade all 50 states on the strength of their gun laws. And every year, we find an undeniable correlation: states with strong gun safety laws have fewer average gun deaths than states with weak laws. Simply put, gun laws are saving lives.



STATE RANKINGS

The majority of states with weak gun laws have higher gun death rates than average. Here's how this state ranks:

GUN LAW STRENGTH
OF 50 STATES

30 GUN DEATH RATE OF 50 STATES

WAYS TO RAISE YOUR STATE'S GRADE

In 2017, North Dakota repealed its requirement that people obtain a license to carry concealed firearms in public, earning the state another F. Some of the many ways North Dakota could raise its grade include enacting universal background checks, preventing substance abusers from purchasing or possessing guns, and regulating ammunition sales.

Learn more about North Dakota's gun laws at lawcenter.giffords.org/ND

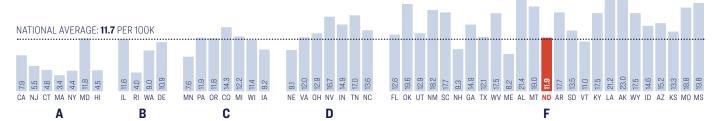
KEY GUN POLICY CHECKLIST

- BACKGROUND CHECKS
- CHILD ACCESS PREVENTION
- CONCEALED CARRY PERMITTING
- DOMESTIC VIOLENCE
 - EXTREME RISK PROTECTION ORDER
- MILITARY-STYLE WEAPONRY
- ONO LAW PARTIAL LAW STRONG LAW

Visit gunlawscorecard.org for more on these lifesaving polices.

STATES WITH WEAKER GUN LAWS HAVE HIGHER GUN DEATH RATES

Gun death rates per 100,000 people, in order of state gun law strength



Source: Gun death rate data from CDC WISQARS.



gunlawscorecard.org



ANNUAL GUN LAW SCORECARD OHIO

Every year, the experts at Giffords Law Center grade all 50 states on the strength of their gun laws. And every year, we find an undeniable correlation: states with strong gun safety laws have fewer average gun deaths than states with weak laws. Simply put, gun laws are saving lives.



STATE RANKINGS

The majority of states with weak gun laws have higher gun death rates than average. Here's how this state ranks:

QUN LAW STRENGTH
OF 50 STATES

25 GUN DEATH RATE OF 50 STATES

WAYS TO RAISE YOUR STATE'S GRADE

Ohio did not enact any significant gun laws in 2017. The state does not require firearms dealers to obtain a state license, limit the number of firearms that may be purchased at one time, impose a waiting period on firearm purchases, or regulate ammunition sales. Enacting any of these policies would raise Ohio's grade and save lives.

Learn more about Ohio's gun laws at lawcenter.giffords.org/OH

KEY GUN POLICY CHECKLIST

\sim	
7	BACKGROUND CHECKS
	DACKGRUUND CHECKS

\sim						
()	CHII	DΔ	CCFS	S PRI	FVFN	JTION

() DON	MESTIC	VIOL	ENCE
---	--	-------	---------------	------	------

			ON ORDER
FX RF // F	RISK P	'RITELLI	TIMITIRLIFR

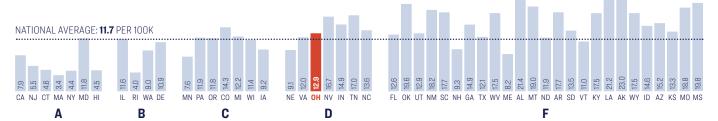
	$\overline{}$																							
- /	١ ١	ı	١/	11	IТ	٦Λ	ם	W		G.	т١	/ I	ΙF	٠,	٨	Е	Λ	ח	n	١N	л	ח	v	1
٠,	- 1		IV	и		н	ιп	. 1	-	n		ΙI	ΙГ	٠,	Vν	г	н	г	u	ш	v	п	T	

ONO LAW	PARTIAL LAW	STRONG LAW
---------	-------------	------------

Visit gunlawscorecard.org for more on these lifesaving polices.

STATES WITH WEAKER GUN LAWS HAVE HIGHER GUN DEATH RATES

Gun death rates per 100,000 people, in order of state gun law strength



Source: Gun death rate data from CDC WISQARS.



gunlawscorecard.org



ANNUAL GUN LAW SCORECARD OKLAHOMA

Every year, the experts at Giffords Law Center grade all 50 states on the strength of their gun laws. And every year, we find an undeniable correlation: states with strong gun safety laws have fewer average gun deaths than states with weak laws. Simply put, gun laws are saving lives.



STATE RANKINGS

The majority of states with weak gun laws have higher gun death rates than average. Here's how this state ranks:

QUN LAW STRENGTH
OF 50 STATES

GUN DEATH RATE OF 50 STATES

WAYS TO RAISE YOUR STATE'S GRADE

Oklahoma did not enact any significant gun laws in 2017. Bills allowing individuals to carry guns on college and university campuses and in public without a permit did not move forward thanks to concerted efforts by local gun safety advocates. Ways Oklahoma could improve its grade include enacting universal background checks, requiring gun dealers to obtain a state license, and banning large-capacity magazines.

Learn more about Oklahoma's gun laws at lawcenter.giffords.org/OK

KEY GUN POLICY CHECKLIST

○ BACKGROUND CHECKS

CHILD ACCESS PREVENTION

CONCEALED CARRY PERMITTING

O DOMESTIC VIOLENCE

EXTREME RISK PROTECTION ORDER

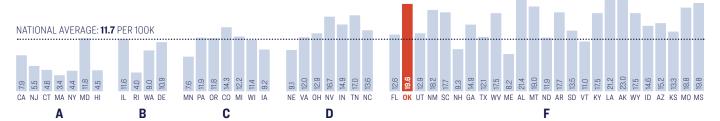
MILITARY-STYLE WEAPONRY

ONO LAW PARTIAL LAW STRONG LAW

Visit gunlawscorecard.org for more on these lifesaving polices.

STATES WITH WEAKER GUN LAWS HAVE HIGHER GUN DEATH RATES

Gun death rates per 100,000 people, in order of state gun law strength



Source: Gun death rate data from CDC WISQARS.



gunlawscorecard.org



ANNUAL GUN LAW SCORECARD OREGON

Every year, the experts at Giffords Law Center grade all 50 states on the strength of their gun laws. And every year, we find an undeniable correlation: states with strong gun safety laws have fewer average gun deaths than states with weak laws. Simply put, gun laws are saving lives.



STATE RANKINGS

The majority of states with weak gun laws have higher gun death rates than average. Here's how this state ranks:

> 14 GUN LAW STRENGTH OF 50 STATES

> > GUN DEATH RATE OF 50 STATES

WAYS TO RAISE YOUR STATE'S GRADE

In 2017, Oregon enacted an extreme risk protection order law that allows family members and law enforcement to temporarily prevent a dangerous person from accessing guns. It could further raise its grade and save lives by limiting bulk purchases of firearms, regulating ammunition purchases, and requiring safe storage of firearms in the home.

Learn more about Oregon's gun laws at lawcenter.giffords.org/OR

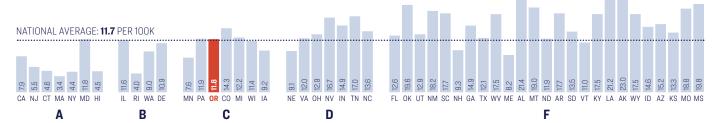
KEY GUN POLICY CHECKLIST

- BACKGROUND CHECKS
- CHILD ACCESS PREVENTION
- CONCEALED CARRY PERMITTING
- DOMESTIC VIOLENCE
- EXTREME RISK PROTECTION ORDER
- MILITARY-STYLE WEAPONRY
- ONO LAW PARTIAL LAW STRONG LAW

Visit gunlawscorecard.org for more on these lifesaving polices.

STATES WITH WEAKER GUN LAWS HAVE HIGHER GUN DEATH RATES

Gun death rates per 100,000 people, in order of state gun law strength



Source: Gun death rate data from CDC WISQARS.





ANNUAL GUN LAW SCORECARD PENNSYLVANIA

Every year, the experts at Giffords Law Center grade all 50 states on the strength of their gun laws. And every year, we find an undeniable correlation: states with strong gun safety laws have fewer average gun deaths than states with weak laws. Simply put, gun laws are saving lives.



STATE RANKINGS

The majority of states with weak gun laws have higher gun death rates than average. Here's how this state ranks:

GUN LAW STRENGTH
OF 50 STATES

GUN DEATH RATE OF 50 STATES

WAYS TO RAISE YOUR STATE'S GRADE

Pennsylvania did not enact significant gun laws in 2017, maintaining its C grade with positive and negative firearm bills still pending. Pennsylvania could raise its grade and save lives by requiring background checks on private sales of long guns, not just handguns, allowing local governments to regulate firearms, and requiring gun owners to report lost or stolen firearms.

Learn more about Pennsylvania's gun laws at lawcenter.giffords.org/PA

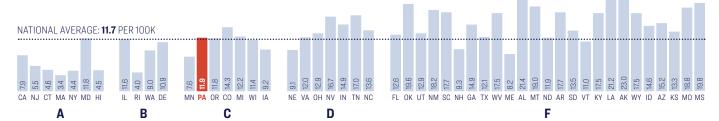
KEY GUN POLICY CHECKLIST

- BACKGROUND CHECKS
- CHILD ACCESS PREVENTION
- CONCEALED CARRY PERMITTING
- DOMESTIC VIOLENCE
- EXTREME RISK PROTECTION ORDER
- MILITARY-STYLE WEAPONRY
- ONO LAW PARTIAL LAW STRONG LAW

Visit gunlawscorecard.org for more on these lifesaving polices.

STATES WITH WEAKER GUN LAWS HAVE HIGHER GUN DEATH RATES

Gun death rates per 100,000 people, in order of state gun law strength



Source: Gun death rate data from CDC WISQARS.





RHODE ISLAND

Every year, the experts at Giffords Law Center grade all 50 states on the strength of their gun laws. And every year, we find an undeniable correlation: states with strong gun safety laws have fewer average gun deaths than states with weak laws. Simply put, gun laws are saving lives.



STATE RANKINGS

The majority of states with weak gun laws have higher gun death rates than average. Here's how this state ranks:

GUN LAW STRENGTH OF 50 STATES

> 49 GUN DEATH RATE 0F 50 STATES

WAYS TO RAISE YOUR STATE'S GRADE

In 2017, Rhode Island strengthened its laws to keep guns out of the hands of domestic abusers. To raise its grade from a B+, Rhode Island lawmakers should continue to pass new gun safety measures, including restrictions on the sale of military-style firearms, extreme risk protection order laws, and prohibitions on hate crime offenders accessing guns.

Learn more about Rhode Island's gun laws at lawcenter.giffords.org/RI

KEY GUN POLICY CHECKLIST

- BACKGROUND CHECKS
- CHILD ACCESS PREVENTION
- CONCEALED CARRY PERMITTING
- DOMESTIC VIOLENCE
- EXTREME RISK PROTECTION ORDER
- MILITARY-STYLE WEAPONRY
- ONO LAW PARTIAL LAW STRONG LAW

Visit gunlawscorecard.org for more on these lifesaving polices.

STATES WITH WEAKER GUN LAWS HAVE HIGHER GUN DEATH RATES

Gun death rates per 100,000 people, in order of state gun law strength



Source: Gun death rate data from CDC WISQARS.



gunlawscorecard.org



ANNUAL GUN LAW SCORECARD SOUTH CAROLINA

Every year, the experts at Giffords Law Center grade all 50 states on the strength of their gun laws. And every year, we find an undeniable correlation: states with strong gun safety laws have fewer average gun deaths than states with weak laws. Simply put, gun laws are saving lives.



STATE RANKINGS

The majority of states with weak gun laws have higher gun death rates than average. Here's how this state ranks:

> 29 GUN LAW STRENGTH OF 50 STATES

> > GUN DEATH RATE
> > OF 50 STATES

WAYS TO RAISE YOUR STATE'S GRADE

South Carolina did not enact any significant gun laws in 2017. Thanks to efforts by gun safety advocates, bills to allow individuals to carry guns in public without a permit or background check, as well as on college campuses, failed to advance. The quickest way for the state to raise its grade and save lives would be to enact universal background checks.

Learn more about South Carolina's gun laws at lawcenter.giffords.org/SC

KEY GUN POLICY CHECKLIST

\sim	
()	BACKGROUND CHECKS

\sim						
()	CHII	D	CCES	S PRF	VFNT	INN

() DOMESTIC VIOLENCI	E
---	---------------------	---

$\overline{}$				
() FXTRFN	ME RISK PR	OTECTION	ORDER

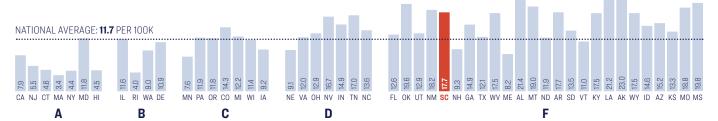
	_ \									
- 1	,	1 N / I	шт	۸D۱	/_QT	VIE	\\/	V DL	ìNR۱	/
٠,		, ivii	II I I <i>I</i>	46	1 - O I	TIF	VVF	APL	אווו	T

_	_	_
() NO LAW (DADTIAL LAW	STDUNG I VIV

Visit gunlawscorecard.org for more on these lifesaving polices.

STATES WITH WEAKER GUN LAWS HAVE HIGHER GUN DEATH RATES

Gun death rates per 100,000 people, in order of state gun law strength



Source: Gun death rate data from CDC WISQARS.



gunlawscorecard.org



SOUTH DAKOTA

Every year, the experts at Giffords Law Center grade all 50 states on the strength of their gun laws. And every year, we find an undeniable correlation: states with strong gun safety laws have fewer average gun deaths than states with weak laws. Simply put, gun laws are saving lives.



STATE RANKINGS

The majority of states with weak gun laws have higher gun death rates than average. Here's how this state ranks:

40 GUN LAW STRENGTH OF 50 STATES

QUN DEATH RATEOF 50 STATES

WAYS TO RAISE YOUR STATE'S GRADE

South Dakota has very few gun safety laws and did not make improvements in 2017. Ways South Dakota could raise its grade and save lives include enacting universal background checks, requiring the reporting of mental health records to the federal background checks database, regulating ammunition sales, and allowing local governments to pass gun laws.

Learn more about South Dakota's gun laws at lawcenter.giffords.org/SD

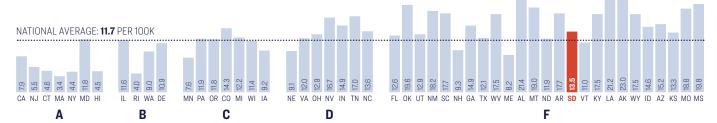
KEY GUN POLICY CHECKLIST

- BACKGROUND CHECKS
- CHILD ACCESS PREVENTION
- CONCEALED CARRY PERMITTING
- DOMESTIC VIOLENCE
- EXTREME RISK PROTECTION ORDER
- MILITARY-STYLE WEAPONRY
- ONO LAW PARTIAL LAW STRONG LAW

Visit gunlawscorecard.org for more on these lifesaving polices.

STATES WITH WEAKER GUN LAWS HAVE HIGHER GUN DEATH RATES

Gun death rates per 100,000 people, in order of state gun law strength



Source: Gun death rate data from CDC WISQARS.



gunlawscorecard.org



ANNUAL GUN LAW SCORECARD TENNESSEE

Every year, the experts at Giffords Law Center grade all 50 states on the strength of their gun laws. And every year, we find an undeniable correlation: states with strong gun safety laws have fewer average gun deaths than states with weak laws. Simply put, gun laws are saving lives.



STATE RANKINGS

The majority of states with weak gun laws have higher gun death rates than average. Here's how this state ranks:

24 GUN LAW STRENGTH OF 50 STATES

GUN DEATH RATE
OF 50 STATES

WAYS TO RAISE YOUR STATE'S GRADE

Tennessee created a procedure for domestic violence offenders to relinquish their firearms, raising the state's grade from an F to a D-. Ways for the state to make further improvements and continue to raise its grade include requiring background checks on private sales, requiring gun dealers to obtain a state license, and imposing a waiting period on gun purchases.

Learn more about Tennessee's gun laws at lawcenter.giffords.org/TN

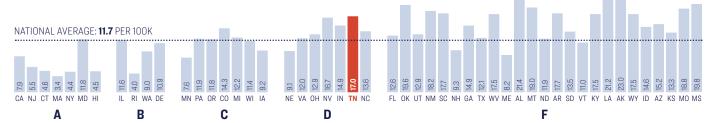
KEY GUN POLICY CHECKLIST

- BACKGROUND CHECKS
- CHILD ACCESS PREVENTION
- CONCEALED CARRY PERMITTING
- DOMESTIC VIOLENCE
- EXTREME RISK PROTECTION ORDER
- MILITARY-STYLE WEAPONRY
- ONO LAW PARTIAL LAW STRONG LAW

Visit gunlawscorecard.org for more on these lifesaving polices.

STATES WITH WEAKER GUN LAWS HAVE HIGHER GUN DEATH RATES

Gun death rates per 100,000 people, in order of state gun law strength



Source: Gun death rate data from CDC WISQARS.



gunlawscorecard.org



ANNUAL GUN LAW SCORECARD TEXAS

Every year, the experts at Giffords Law Center grade all 50 states on the strength of their gun laws. And every year, we find an undeniable correlation: states with strong gun safety laws have fewer average gun deaths than states with weak laws. Simply put, gun laws are saving lives.



STATE RANKINGS

The majority of states with weak gun laws have higher gun death rates than average. Here's how this state ranks:

32 GUN LAW STRENGTH OF 50 STATES

28
GUN DEATH RATE
OF 50 STATES

WAYS TO RAISE YOUR STATE'S GRADE

Texas repealed restrictions on silencers and removed school districts' authority to prohibit weapons out of vehicles in school parking lots. However, permitless carry and campus carry bills were defeated thanks to gun safety advocates. Ways for Texas to raise its grade include adopting universal background checks and repealing its dangerous campus carry law.

Learn more about Texas's gun laws at lawcenter.giffords.org/TX

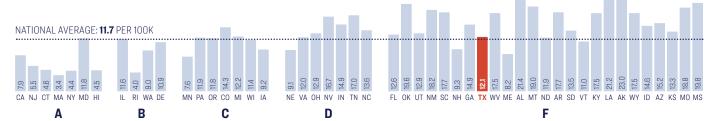
KEY GUN POLICY CHECKLIST

- BACKGROUND CHECKS
- CHILD ACCESS PREVENTION
- CONCEALED CARRY PERMITTING
- DOMESTIC VIOLENCE
- EXTREME RISK PROTECTION ORDER
- MILITARY-STYLE WEAPONRY
- ONO LAW PARTIAL LAW STRONG LAW

Visit gunlawscorecard.org for more on these lifesaving polices.

STATES WITH WEAKER GUN LAWS HAVE HIGHER GUN DEATH RATES

Gun death rates per 100,000 people, in order of state gun law strength



Source: Gun death rate data from CDC WISQARS.



gunlawscorecard.org



ANNUAL GUN LAW SCORECARD UTAH

Every year, the experts at Giffords Law Center grade all 50 states on the strength of their gun laws. And every year, we find an undeniable correlation: states with strong gun safety laws have fewer average gun deaths than states with weak laws. Simply put, gun laws are saving lives.



STATE RANKINGS

The majority of states with weak gun laws have higher gun death rates than average. Here's how this state ranks:

QUN LAW STRENGTH
OF 50 STATES

GUN DEATH RATE
OF 50 STATES

WAYS TO RAISE YOUR STATE'S GRADE

In 2017, Utah improved its gun laws by prohibiting firearm possession by domestic violence misdemeanants and by subjects of restraining orders. Utah could do even more to prevent domestic gun violence, and raise its grade, by creating a process for abusers to relinquish their guns to law enforcement when they become prohibited.

Learn more about Utah's gun laws at lawcenter.giffords.org/UT

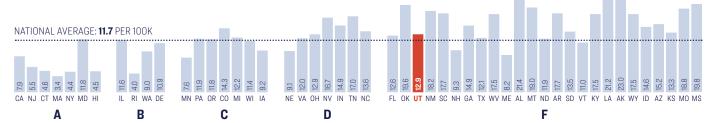
KEY GUN POLICY CHECKLIST

- BACKGROUND CHECKS
- CHILD ACCESS PREVENTION
- CONCEALED CARRY PERMITTING
- DOMESTIC VIOLENCE
- EXTREME RISK PROTECTION ORDER
- MILITARY-STYLE WEAPONRY
- ONO LAW PARTIAL LAW STRONG LAW

Visit gunlawscorecard.org for more on these lifesaving polices.

STATES WITH WEAKER GUN LAWS HAVE HIGHER GUN DEATH RATES

Gun death rates per 100,000 people, in order of state gun law strength



Source: Gun death rate data from CDC WISQARS.



gunlawscorecard.org



ANNUAL GUN LAW SCORECARD VERMONT

Every year, the experts at Giffords Law Center grade all 50 states on the strength of their gun laws. And every year, we find an undeniable correlation: states with strong gun safety laws have fewer average gun deaths than states with weak laws. Simply put, gun laws are saving lives.



STATE RANKINGS

The majority of states with weak gun laws have higher gun death rates than average. Here's how this state ranks:

GUN LAW STRENGTH
OF 50 STATES

36 GUN DEATH RATE OF 50 STATES

WAYS TO RAISE YOUR STATE'S GRADE

Vermont did not adopt any significant gun legislation in 2017. State lawmakers can raise Vermont's F grade by enacting universal background checks, passing an extreme risk protection order law, requiring a permit to carry guns in public, regulating firearm dealers, or restricting firearm access by domestic abusers.

Learn more about Vermont's gun laws at lawcenter.giffords.org/VT

KEY GUN POLICY CHECKLIST

\sim	
7	BACKGROUND CHECKS
	DACKGRUUND CHECKS

\sim						
()	CHII	D A	CCESS	PRF\	/FNT	INN

	$\overline{}$	
1	, ,	CONCEALED CARRY PERMITTING
١		CUNCEALED CARRY PERIVITITING

() DOMESTIC VIOLENCI	E
---	---------------------	---

1	$\overline{}$	EVEDENIE DIOW DDOTECTION ODDED
١) EXTREME RISK PROTECTION ORDER

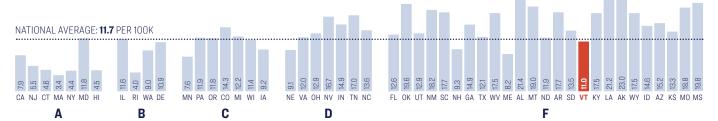
ı	7	N/I	IΙΤΛ	DV.	CT\	/ [\\/ E /	APONRY	
۱	-)	IVII	1 I I <i>P</i>	۱K Y :	ווה-	11 -	VVF	APUNKY	

ONDLAW	DADTIAL LAW	OTDONG LAN

Visit gunlawscorecard.org for more on these lifesaving polices.

STATES WITH WEAKER GUN LAWS HAVE HIGHER GUN DEATH RATES

Gun death rates per 100,000 people, in order of state gun law strength



Source: Gun death rate data from CDC WISQARS.



gunlawscorecard.org



ANNUAL GUN LAW SCORECARD VIRGINIA

Every year, the experts at Giffords Law Center grade all 50 states on the strength of their gun laws. And every year, we find an undeniable correlation: states with strong gun safety laws have fewer average gun deaths than states with weak laws. Simply put, gun laws are saving lives.



STATE RANKINGS

The majority of states with weak gun laws have higher gun death rates than average. Here's how this state ranks:

QUN LAW STRENGTH
OF 50 STATES

29GUN DEATH RATE
OF 50 STATES

WAYS TO RAISE YOUR STATE'S GRADE

Virginia did not enact any significant gun laws in 2017. However, irresponsible campus carry and permitless carry bills failed thanks to efforts by gun safety advocates. Ways for Virginia to raise its grade include enacting universal background checks, passing laws aimed at preventing gun trafficking, and funding urban gun violence reduction programs.

Learn more about Virginia's gun laws at lawcenter.giffords.org/VA

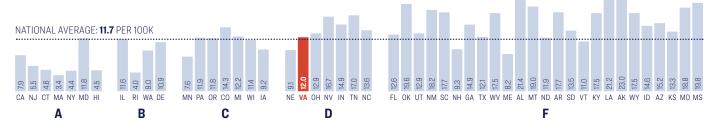
KEY GUN POLICY CHECKLIST

- BACKGROUND CHECKS
- CHILD ACCESS PREVENTION
- CONCEALED CARRY PERMITTING
- DOMESTIC VIOLENCE
- EXTREME RISK PROTECTION ORDER
- MILITARY-STYLE WEAPONRY
- ONO LAW PARTIAL LAW STRONG LAW

Visit gunlawscorecard.org for more on these lifesaving polices.

STATES WITH WEAKER GUN LAWS HAVE HIGHER GUN DEATH RATES

Gun death rates per 100,000 people, in order of state gun law strength



Source: Gun death rate data from CDC WISQARS.





WASHINGTON

Every year, the experts at Giffords Law Center grade all 50 states on the strength of their gun laws. And every year, we find an undeniable correlation: states with strong gun safety laws have fewer average gun deaths than states with weak laws. Simply put, gun laws are saving lives.



STATE RANKINGS

The majority of states with weak gun laws have higher gun death rates than average. Here's how this state ranks:

> 10 GUN LAW STRENGTH OF 50 STATES

> > GUN DEATH RATE
> > OF 50 STATES

WAYS TO RAISE YOUR STATE'S GRADE

In 2017, Washington passed a law to allow temporary transfers of guns without a background check to prevent suicide and made it easier for law enforcement to investigate those who lie on background check forms. To further raise its grade, it could regulate ammunition sales, limit bulk firearm purchases, and fund urban gun violence reduction programs.

Learn more about Washington's gun laws at lawcenter.giffords.org/WA

KEY GUN POLICY CHECKLIST

- BACKGROUND CHECKS
- CHILD ACCESS PREVENTION
- CONCEALED CARRY PERMITTING
- DOMESTIC VIOLENCE
- EXTREME RISK PROTECTION ORDER
- MILITARY-STYLE WEAPONRY
- ONO LAW PARTIAL LAW STRONG LAW

Visit gunlawscorecard.org for more on these lifesaving polices.

STATES WITH WEAKER GUN LAWS HAVE HIGHER GUN DEATH RATES

Gun death rates per 100,000 people, in order of state gun law strength



Source: Gun death rate data from CDC WISQARS.



gunlawscorecard.org



ANNUAL GUN LAW SCORECARD WEST VIRGINIA

Every year, the experts at Giffords Law Center grade all 50 states on the strength of their gun laws. And every year, we find an undeniable correlation: states with strong gun safety laws have fewer average gun deaths than states with weak laws. Simply put, gun laws are saving lives.



STATE RANKINGS

The majority of states with weak gun laws have higher gun death rates than average. Here's how this state ranks:

32 GUN LAW STRENGTH OF 50 STATES

> GUN DEATH RATE 0F 50 STATES

WAYS TO RAISE YOUR STATE'S GRADE

In 2017, West Virginia passed a law allowing concealed carry permitees to keep guns in cars parked on K–12 school property. Despite this, gun safety advocates helped defeat a bill that would have let guns on college and university campuses. Ways for the state to raise its grade include enacting private-sale background checks and gun purchase waiting periods.

Learn more about West Virginia's gun laws at lawcenter.giffords.org/WV

KEY GUN POLICY CHECKLIST

\sim	
7	BACKGROUND CHECKS
	DAUNUKUUNU UHEUNO

\sim						
()	CHII	D	ACCESS	S PRF	/FNT	INN

	$\overline{}$	
1	. ,	EXTREME RISK PROTECTION ORDER
ı		EXTREME RISK PRITELLITIN HRHER

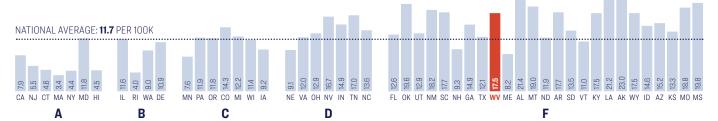
1	\sim		174.00				
ĺ) MIL	.HAR\	/-STY	ΙŀW	/ F A F	PONRY

ONO LAW	PARTIAL LAW	STRONG LAW

Visit gunlawscorecard.org for more on these lifesaving polices.

STATES WITH WEAKER GUN LAWS HAVE HIGHER GUN DEATH RATES

Gun death rates per 100,000 people, in order of state gun law strength



Source: Gun death rate data from CDC WISQARS.



gunlaws corecard.org



ANNUAL GUN LAW SCORECARD WISCONSIN

Every year, the experts at Giffords Law Center grade all 50 states on the strength of their gun laws. And every year, we find an undeniable correlation: states with strong gun safety laws have fewer average gun deaths than states with weak laws. Simply put, gun laws are saving lives.



STATE RANKINGS

The majority of states with weak gun laws have higher gun death rates than average. Here's how this state ranks:

GUN LAW STRENGTH
OF 50 STATES

35 GUN DEATH RATE OF 50 STATES

WAYS TO RAISE YOUR STATE'S GRADE

Wisconsin did not enact any significant gun laws in 2017. Two bills to eliminate the state's concealed carry license requirement are still pending. Ways Wisconsin could raise its grade include enacting universal background checks, strengthening the permitting system for carrying concealed weapons in public, and funding urban violence reduction programs.

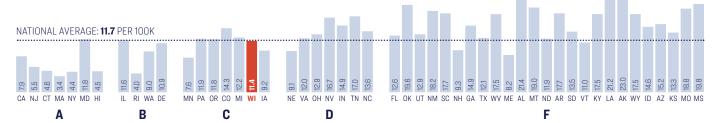
Learn more about Wisconsin's gun laws at lawcenter.giffords.org/WI

KEY GUN POLICY CHECKLIST

- BACKGROUND CHECKS
- CHILD ACCESS PREVENTION
- CONCEALED CARRY PERMITTING
- DOMESTIC VIOLENCE
- EXTREME RISK PROTECTION ORDER
- MILITARY-STYLE WEAPONRY
- ONO LAW PARTIAL LAW STRONG LAW
- Visit gunlawscorecard.org for more on these lifesaving polices.

STATES WITH WEAKER GUN LAWS HAVE HIGHER GUN DEATH RATES

Gun death rates per 100,000 people, in order of state gun law strength



Source: Gun death rate data from CDC WISQARS.



gunlawscorecard.org



ANNUAL GUN LAW SCORECARD WYOMING

Every year, the experts at Giffords Law Center grade all 50 states on the strength of their gun laws. And every year, we find an undeniable correlation: states with strong gun safety laws have fewer average gun deaths than states with weak laws. Simply put, gun laws are saving lives.



STATE RANKINGS

The majority of states with weak gun laws have higher gun death rates than average. Here's how this state ranks:

45
GUN LAW STRENGTH
OF 50 STATES

GUN DEATH RATE

OF 50 STATES

WAYS TO RAISE YOUR STATE'S GRADE

Wyoming enacted a law in 2017 that allows K–12 school employees with concealed carry permits to carry guns in buildings and on school grounds. Some of the ways Wyoming could raise its grade and save lives include imposing waiting periods on gun purchases, requiring safe storage of firearms, and enacting an extreme risk protection order law.

Learn more about Wyoming's gun laws at lawcenter.giffords.org/WY

KEY GUN POLICY CHECKLIST

\sim	
7	BACKGROUND CHECKS
	DACKGRUUND CHECKS

\sim				
()	CHII D	ACCESS	PRFVF	NTION

	$\overline{}$				
1	,	CONCEALED		DEDMIT	TIMO
١		, CONCEALED	LAVE	PERIVIII	HING

$(\ \)$) DOMESTIC VIOL	ENCE
-----------	-----------------	------

$\overline{}$				
() FXTRFN	ME RISK PR	OTECTION	ORDER

ı	\sim	`	N 4	ш	ITA	DV	OT	71	- v	UE /	ים ו	IDV
۱	l	,	IVI	ш	HA	ΚY	-91	ΥI	rν	v F <i>F</i>	109 <i>i</i>	VKY.

ONOLAW	DADTIAL LAW	STDONG LAW

Visit gunlawscorecard.org for more on these lifesaving polices.

STATES WITH WEAKER GUN LAWS HAVE HIGHER GUN DEATH RATES

Gun death rates per 100,000 people, in order of state gun law strength



Source: Gun death rate data from CDC WISQARS.



gunlawscorecard.org