TABLE OF CONTENTS

SECTIO	NI		
A.			1
В.		ification	
C.			
D.		es	
SECTIO	Morta	es for Selection of the Underlying Cause of Delity Tabulation	23
		tion of the originating antecedent cause	
	Rule 1. Repor	pleted sequence terminating in the condition tentered on the certificate	
		ported sequence terminating in the	
		dition first entered on the certificate	
		sequel	
		rect consequences of another condition	
		and examples	
		ons of surgery	
		f the selected cause	
		on Rules	
		enility and other ill-defined conditions	
		rivial conditions	
		inkage	
		1. One linkage on the record	40
	Situation	1 2. Two or more concurrent linkages	
	~	(conflict in linkage)	
		1 3. Further linkage	
		pecificity	
		in specificity	
		arly and late stages of disease	
	Rule F. So	*	
	B90	Sequela of tuberculosis	
	B91	Sequela of acute poliomyelitis	
	B92	Sequela of leprosy	
	B94.0	Sequela of trachoma.	
	B94.1	Sequela of viral encephalitis	52

Page

		B94.2	Sequela of viral hepatitis	53
		B94.8	Sequela of other specified infectious and	
			parasitic diseases	53
		B94.9	Sequela of unspecified infectious and	
			parasitic diseases	53
		E640-E64	49 Sequela of malnutrition and other nutritional	
			deficiencies	55
		E68	Sequela of hyperalimentation	
		G09	Sequela of inflammatory diseases of central	
			nervous system	56
		I690-I698	Sequela of cerebrovascular disease	57
		O97	Sequela of direct obstetric cause	58
		Y85-Y89	Sequela of external causes of morbidity	
			and mortality	58
SEC	TIO	_	Interpreting Entries in the Medical	
			tion	
	Α.		termination of the probability of sequence	
	В.	•	S	
	C.		d at the end of a diagnostic entity	
	D.	_	er reported with multiple conditions	
	Е.		ies	
	F.		sease	
	G.	_	4	
	Н.		nditions	
	I		lifying	
	J.		s classified to injuries as disease conditions	
	K.			78
			nspecified gastroenteritis and colitis of	70
		-	origin (A099)	
			eess (A180)	
			rthropathy (A521)	
			esis (A521)	
			itis (B161, B169, B171-B179)	
			and Infections NOS (B99)	
			pert Syndrome (C80)	
		_	(C940)	
		2 2	ia (D45)	
		10. Hemolytic A	Anemia (D589)	90

	11.	Sideroblastic Anemia (D643)	91
	12.	Hemorrhagic Purpura NOS (D693)	
	13.	Thrombocytopenia (D696)	
	14.	Hyperparathyroidism (E213)	92
	15.	Korsakov's Disease, Psychosis, or Syndrome (F106)	
	16.	Psychosis (any F29)	93
	17.	Mental Disorder (any F99)	
	18.	Parkinson's Disease (G20)	93
	19.	Cerebral Sclerosis (G379)	94
	20.	Myopathy (G729)	95
	21.	Paralysis (any G81, G82, or G83 excluding senile paralysis)	96
	22.	Varices NOS and Bleeding Varices NOS (I839)	96
	23.	Pneumoconiosis (J64)	
	24.	Alveolar Hemorrhage (diffused) (K088)	97
	25.	Diaphragmatic Hernia in K44	97
	26.	Laennec's Cirrhosis NOS (K703)	98
	27.	Biliary Cirrhosis NOS (K745)	98
	28.	Lupus Erythematosus (L930), Lupus (L930)	99
	29.	Gout (M109)	99
	30.	Kyphosis (M402)	100
	31.	Scoliosis (M419)	
	32.	Osteonecrosis (M879)	100
	33.	Cesarean Delivery for Inertia Uterus (O622), Hypotonic	
		Labor (O622), Hypotonic Uterus Dysfunction (O622),	
		Inadequate Uterus (O622), Uterine Inertia during	
		Labor (O622)	101
	34.	Brain Damage, Newborn (P112)	101
	35.	Intracranial Nontraumatic Hemorrhage of Fetus	
		and Newborn (P52)	
	36.	Hypoplasia or Dysplasia of Lung NOS (Q336)	
	37.	Fracture (any site) (T142)	
	38.	Starvation NOS (T730)	
	39.	Compartment Syndrome (T796)	
L.		t of duration on classification	
M.		et of "age of decedent" on classification	
N.		and Age Limitations	
O.	-	pretation of expressions indicating doubtful diagnoses	
P.	_	pretation of nonmedical connecting terms used in reporting	
Q.		tion of "due to" on the death certificate	
R.	Num	bering of causes reported in Part I	119

T. Querying cause of death		S.	Terms that	stop the sequence	. 120
A. Infrequent and Rare Causes of Death in the United States 123 B. Coding Specific Categories 123 A00-B99 Certain infectious and parasitic diseases 123 A15 Respiratory tuberculosis, bacteriologically or histologically confirmed 124 A16.0 Tuberculosis of lung, bacteriologically and histologically negative 124 A16.1 Tuberculosis of lung, bacteriological or histological examination not done 124 A16.2-9 Respiratory tuberculosis, not confirmed bacteriologically or histologically 124 A17 Tuberculosis of nervous system 124 A18 Tuberculosis of other organs 124 A22 Anthrax 124 A35 Other tetanus 125 A39.2 Acute meningococcemia 125 A39.3 Chronic meningococcemia 125 A39.4 Meningococcemia, unspecified 125 A40 Streptococcal septicemia 125 A41 Other septicemia 125 A49 Bacterial infection of unspecified site 126 A80.9 Acute poliomyelitis, unspecified 126 B16 Acute hepatitis B 126 B20-B24 Human immunodeficiency virus [HIV] disease 126 B20-B24 Human immunodeficiency virus [HIV] disease 126		T.		-	
A. Infrequent and Rare Causes of Death in the United States 123 B. Coding Specific Categories 123 A00-B99 Certain infectious and parasitic diseases 123 A15 Respiratory tuberculosis, bacteriologically or histologically confirmed 124 A16.0 Tuberculosis of lung, bacteriologically and histologically negative 124 A16.1 Tuberculosis of lung, bacteriological or histological examination not done 124 A16.2-9 Respiratory tuberculosis, not confirmed bacteriologically or histologically 124 A17 Tuberculosis of nervous system 124 A18 Tuberculosis of other organs 124 A22 Anthrax 124 A35 Other tetanus 125 A39.2 Acute meningococcemia 125 A39.3 Chronic meningococcemia 125 A39.4 Meningococcemia, unspecified 125 A40 Streptococcal septicemia 125 A41 Other septicemia 125 A49 Bacterial infection of unspecified site 126 A80.9 Acute poliomyelitis, unspecified 126 B16 Acute hepatitis B 126 B20-B24 Human immunodeficiency virus [HIV] disease 126 B20-B24 Human immunodeficiency virus [HIV] disease 126					
B. Coding Specific Categories	SEC	TIO		<u>e</u>	
A00-B99 Certain infectious and parasitic diseases 123 A15 Respiratory tuberculosis, bacteriologically or histologically confirmed 124 A16.0 Tuberculosis of lung, bacteriologically and histologically negative 124 A16.1 Tuberculosis of lung, bacteriological or histological examination not done 124 A16.29 Respiratory tuberculosis, not confirmed bacteriologically or histologically 124 A17 Tuberculosis of nervous system 124 A18 Tuberculosis of other organs 124 A22 Anthrax 124 A35. Other tetanus 125 A39.2 Acute meningococcemia 125 A39.3 Chronic meningococcemia 125 A39.4 Meningococcemia, unspecified 125 A40 Streptococcal septicemia 125 A41 Other septicemia 125 A49 Bacterial infection of unspecified site 126 A80.9 Acute poliomyelitis, unspecified 126 B16 Acute hepatitis B 126 B20-B24 Human immunod		-	_		
A15 Respiratory tuberculosis, bacteriologically or histologically confirmed		В.	U 1		
histologically confirmed			A00-B99	<u>-</u>	. 123
A16.0 Tuberculosis of lung, bacteriologically and histologically negative 124 A16.1 Tuberculosis of lung, bacteriological or histological examination not done 124 A16.2-9 Respiratory tuberculosis, not confirmed bacteriologically or histologically 124 A17 Tuberculosis of nervous system 124 A18 Tuberculosis of other organs 124 A22 Anthrax 124 A35 Other tetanus 125 A39.2 Acute meningococcemia 125 A39.3 Chronic meningococcemia 125 A40 Streptococcal septicemia 125 A41 Other septicemia 125 A44 Other septicemia 125 A49 Bacterial infection of unspecified site 126 A80.9 Acute poliomyelitis, unspecified site 126 B16 Acute hepatitis B 126 B20-B24 Human immunodeficiency virus [HIV] disease 126 B22.7 HIV disease with multiple diseases 127 B95-B97 Bacterial, viral and other infectious agents 127 B95-B97 Bacterial, viral and other infect			A15		. 124
A16.1 Tuberculosis of lung, bacteriological or histological examination not done			A16.0	Tuberculosis of lung, bacteriologically and	
A16.29 Respiratory tuberculosis, not confirmed bacteriologically or histologically 124 A17 Tuberculosis of nervous system 124 A18 Tuberculosis of other organs 124 A22 Anthrax 124 A35 Other tetanus 125 A39.2 Acute meningococcemia 125 A39.3 Chronic meningococcemia 125 A39.4 Meningococcemia, unspecified 125 A40 Streptococcal septicemia 125 A41 Other septicemia 125 A46 Erysipelas 125 A49 Bacterial infection of unspecified site 126 A80.9 Acute poliomyelitis, unspecified 126 B16 Acute hepatitis B 126 B17 Other acute viral hepatitis 126 B20-B24 Human immunodeficiency virus [HIV] disease 126 B22.7 HIV disease with multiple diseases classified elsewhere 127 B34 Viral infection of unspecified site 127 B95-B97 Bacterial, viral and other infectious agents 127 A.			A16.1	Tuberculosis of lung, bacteriological or histological	
bacteriologically or histologically 124 A17 Tuberculosis of nervous system 124 A18 Tuberculosis of other organs 124 A22 Anthrax 124 A35 Other tetanus 125 A39.2 Acute meningococcemia 125 A39.3 Chronic meningococcemia 125 A39.4 Meningococcemia, unspecified 125 A40 Streptococcal septicemia 125 A41 Other septicemia 125 A46 Erysipelas 125 A49 Bacterial infection of unspecified site 126 A80.9 Acute poliomyelitis, unspecified 126 B16 Acute hepatitis B 126 B17 Other acute viral hepatitis 126 B20-B24 Human immunodeficiency virus [HIV] disease 126 B22.7 HIV disease with multiple diseases 127 B34 Viral infection of unspecified site 127 B34 B34 Viral infection of unspecified site 127 B34 Neoplasms 127 A Malignant neoplasms 129 B Neoplasms stated to be secondary 133 C Malignant neoplasms with primary site indicated 133 C Malignant neoplasms with primary site indicated 133			A162-9		. 12 1
A17 Tuberculosis of nervous system 124 A18 Tuberculosis of other organs 124 A22 Anthrax 124 A35 Other tetanus 125 A39.2 Acute meningococcemia 125 A39.3 Chronic meningococcemia 125 A39.4 Meningococcemia, unspecified 125 A40 Streptococcal septicemia 125 A41 Other septicemia 125 A49 Bacterial infection of unspecified site 126 A80.9 Acute poliomyelitis, unspecified 126 B16 Acute hepatitis B 126 B17 Other acute viral hepatitis 126 B20-B24 Human immunodeficiency virus [HIV] disease 126 B22.7 HIV disease with multiple diseases 127 B34 Viral infection of unspecified site 127 B95-B97 Bacterial, viral and other infectious agents 127 C00-D48 Neoplasms 127 A Malignant neoplasms 129 B Neoplasms stated to be secondary 133 C <td></td> <td></td> <td>1110.2 .)</td> <td></td> <td>124</td>			1110.2 .)		124
A18 Tuberculosis of other organs 124 A22 Anthrax 124 A35 Other tetanus 125 A39.2 Acute meningococcemia 125 A39.3 Chronic meningococcemia 125 A40 Streptococcal septicemia 125 A40 Streptococcal septicemia 125 A41 Other septicemia 125 A46 Erysipelas 125 A49 Bacterial infection of unspecified site 126 A80.9 Acute poliomyelitis, unspecified 126 B16 Acute hepatitis B 126 B17 Other acute viral hepatitis 126 B20-B24 Human immunodeficiency virus [HIV] disease 126 B22.7 HIV disease with multiple diseases classified elsewhere 127 B34 Viral infection of unspecified site 127 B95-B97 Bacterial, viral and other infectious agents 127 C00-D48 Neoplasms 129 A Malignant neoplasms 129 B Neoplasms stated to be secondary 133			A17 -		
A22 Anthrax 124 A35 Other tetanus 125 A39.2 Acute meningococcemia 125 A39.3 Chronic meningococcemia, unspecified 125 A39.4 Meningococcemia, unspecified 125 A40 Streptococcal septicemia 125 A41 Other septicemia 125 A46 Erysipelas 125 A49 Bacterial infection of unspecified site 126 A80.9 Acute poliomyelitis, unspecified 126 B16 Acute hepatitis B 126 B17 Other acute viral hepatitis 126 B20-B24 Human immunodeficiency virus [HIV] disease 126 B22.7 HIV disease with multiple diseases 126 B34 Viral infection of unspecified site 127 B34 Viral infection of unspecified site 127 B95-B97 Bacterial, viral and other infectious agents 127 C00-D48 Neoplasms 129 A Malignant neoplasms 129 B Neoplasms stated to be secondary 133 C					
A35 Other tetanus				-	
A39.2 Acute meningococcemia 125 A39.3 Chronic meningococcemia 125 A39.4 Meningococcemia, unspecified 125 A40 Streptococcal septicemia 125 A41 Other septicemia 125 A46 Erysipelas 125 A49 Bacterial infection of unspecified site 126 A80.9 Acute poliomyelitis, unspecified 126 B16 Acute hepatitis B 126 B17 Other acute viral hepatitis 126 B20-B24 Human immunodeficiency virus [HIV] disease 126 B22.7 HIV disease with multiple diseases classified elsewhere 127 B34 Viral infection of unspecified site 127 B35-B97 Bacterial, viral and other infectious agents 127 C00-D48 Neoplasms 127 A. Malignant neoplasms 129 B. Neoplasms stated to be secondary 133 C. Malignant neoplasms with primary site indicated 133			-		
A39.3 Chronic meningococcemia 125 A39.4 Meningococcemia, unspecified 125 A40 Streptococcal septicemia 125 A41 Other septicemia 125 A46 Erysipelas 125 A49 Bacterial infection of unspecified site 126 A80.9 Acute poliomyelitis, unspecified 126 B16 Acute hepatitis B 126 B17 Other acute viral hepatitis 126 B20-B24 Human immunodeficiency virus [HIV] disease 126 B22.7 HIV disease with multiple diseases classified elsewhere 127 B34 Viral infection of unspecified site 127 B35-B97 Bacterial, viral and other infectious agents 127 C00-D48 Neoplasms 127 A. Malignant neoplasms 129 B. Neoplasms stated to be secondary 133 C. Malignant neoplasms with primary site indicated 133					
A39.4 Meningococcemia, unspecified 125 A40 Streptococcal septicemia 125 A41 Other septicemia 125 A46 Erysipelas 125 A49 Bacterial infection of unspecified site 126 A80.9 Acute poliomyelitis, unspecified 126 B16 Acute hepatitis B 126 B17 Other acute viral hepatitis 126 B20-B24 Human immunodeficiency virus [HIV] disease 126 B22.7 HIV disease with multiple diseases classified elsewhere 127 B34 Viral infection of unspecified site 127 B35-B97 Bacterial, viral and other infectious agents 127 C00-D48 Neoplasms 127 A. Malignant neoplasms 129 B. Neoplasms stated to be secondary 133 C. Malignant neoplasms with primary site indicated 133					
A40 Streptococcal septicemia					
A41 Other septicemia					
A46 Erysipelas				•	
A49 Bacterial infection of unspecified site 126 A80.9 Acute poliomyelitis, unspecified 126 B16 Acute hepatitis B. 126 B17 Other acute viral hepatitis 126 B20-B24 Human immunodeficiency virus [HIV] disease 126 B22.7 HIV disease with multiple diseases classified elsewhere 127 B34 Viral infection of unspecified site 127 B95-B97 Bacterial, viral and other infectious agents 127 C00-D48 Neoplasms 127 A. Malignant neoplasms 129 B. Neoplasms stated to be secondary 133 C. Malignant neoplasms with primary site indicated 133			-	•	
A80.9 Acute poliomyelitis, unspecified				• •	
B16 Acute hepatitis B				•	
B17 Other acute viral hepatitis 126 B20-B24 Human immunodeficiency virus [HIV] disease 126 B22.7 HIV disease with multiple diseases classified elsewhere 127 B34 Viral infection of unspecified site 127 B95-B97 Bacterial, viral and other infectious agents 127 C00-D48 Neoplasms 127 A. Malignant neoplasms 129 B. Neoplasms stated to be secondary 133 C. Malignant neoplasms with primary site indicated 133					
B20-B24 Human immunodeficiency virus [HIV] disease 126 B22.7 HIV disease with multiple diseases classified elsewhere 127 B34 Viral infection of unspecified site 127 B95-B97 Bacterial, viral and other infectious agents 127 C00-D48 Neoplasms 127 A. Malignant neoplasms 129 B. Neoplasms stated to be secondary 133 C. Malignant neoplasms with primary site indicated 133				•	
B22.7 HIV disease with multiple diseases classified elsewhere				•	
B34 Viral infection of unspecified site				HIV disease with multiple diseases	
B95-B97 Bacterial, viral and other infectious agents 127 C00-D48 Neoplasms 127 A. Malignant neoplasms 129 B. Neoplasms stated to be secondary 133 C. Malignant neoplasms with primary site indicated 133			R34		
C00-D48 Neoplasms 127 A. Malignant neoplasms 129 B. Neoplasms stated to be secondary 133 C. Malignant neoplasms with primary site indicated 133				-	
A. Malignant neoplasms					
B. Neoplasms stated to be secondary				-	
C. Malignant neoplasms with primary site indicated 133			-		
\mathcal{E} 1 1 \mathcal{I}					

E.	Multiple Sites	135
F.	Implication of malignancy	139
G.	Metastatic neoplasm	140
H.	Primary site unknown	152
I.	Sites with prefixes or imprecise definitions	153
J.	Doubtful diagnosis	153
K.	Malignant neoplasms of unspecified site with other	
	reported conditions	154
L.	Mass or lesion with malignant neoplasms	154
E10-E14	Diabetes mellitus	155
E40-E46, E63	9-E640, E64.9	157
E86	Volume depletion	157
E89	Postprocedural endocrine and metabolic	
	disorders, not elsewhere classified	157
F03-F09	Organic, including symptomatic, mental disorders	157
F10-F19	Mental and behavioral disorders due to	
	psychoactive substance use	157
F10	Mental and behavioral disorders due to use of	
	alcohol	157
F10.2	Dependence syndrome due to use of alcohol	158
F17	Mental and behavioral disorders due to use of	
	tobacco	158
F11.9, F12.9	Mental and behavioral disorders due to	
F13.9, F14.9	use of drugs	158
F15.9, F16.9		
F18.9, F19.9		
F70-F79	Mental retardation	159
G25.5	Other chorea	159
G40-G41	Epilepsy	159
G81	Hemiplegia	159
G82	Paraplegia and tetraplegia	159
G83	Other paralytic syndromes	159
G97	Postprocedural disorders of nervous system,	
	not elsewhere classified	159
H54	Visual impairment including blindness	
	(binocular or monocular)	160
H59	Postprocedural disorders of eye and adnexa,	
	not elsewhere classified	160
H90	Conductive and sensorineural hearing loss	160
H91	Other hearing loss	160

Postprocedural disorders of ear and mastoid process,	1.60
	160
	160
	166
1	166
•	
•	
(1))) 1	167
* *	
• •	
	168
· -	
Hypertension secondary to endocrine disorders	
Other secondary hypertension	168
Angina pectoris	
	168
Chronic ischemic heart disease	168
Acute myocardial infarction	169
Certain current complications following acute	
myocardial infarction	169
Coronary thrombosis not resulting in	
myocardial infarction	169
Old myocardial infarction	169
Pulmonary heart disease, unspecified	169
Atrioventricular and left bundle-branch block	169
Other conduction disorders	169
Cardiac arrest	169
Paroxysmal tachycardia	169
	169
Other cardiac arrhythmias	169
•	169
Complications and ill-defined descriptions of	
•	169
	170
	170
Heart failure, unspecified.	
	not elsewhere classified Acute and chronic rheumatic heart diseases Rheumatic fever with heart involvement Valvular diseases not indicated to be rheumatic Other mitral valve diseases Mitral valve diseases Mitral valve diseases Rheumatic diseases of endocardium, valve unspecified Rheumatic heart disease, unspecified Essential (primary) hypertension Hypertensive heart disease Hypertensive renal disease Hypertensive heart and renal disease Hypertension secondary to other renal disorders Hypertension secondary to endocrine disorders Other secondary hypertension Angina pectoris Other acute ischemic heart diseases Chronic ischemic heart disease Acute myocardial infarction Certain current complications following acute myocardial infarction Coronary thrombosis not resulting in myocardial infarction Old myocardial infarction Pulmonary heart disease, unspecified Atrioventricular and left bundle-branch block Other conduction disorders Cardiac arrest Paroxysmal tachycardia Atrial fibrillation and flutter Other cardiac arrhythmias Heart failure Complications and ill-defined descriptions of heart disease Heart failure Heart disease, unspecified

I51.9	Heart disease, unspecified	170
I60-I69	Cerebrovascular diseases	170
I65	Occlusion and stenosis of precerebral arteries,	
	not resulting in cerebral infarction	170
I66	Occlusion and stenosis of cerebral arteries,	
	not resulting in cerebral infarction	170
I67.2	Cerebral atherosclerosis	170
I70	Atherosclerosis	171
170.9	Generalized and unspecified atherosclerosis	171
I97	Postprocedural disorders of circulatory system, not elsewhere classified	172
J00	Acute nasopharyngitis [common cold]	
J06	Acute upper respiratory infections of multiple	1/2
300.	and unspecified sites	172
J18	Pneumonia, organism unspecified	
J20	Acute bronchitis	
J40	Bronchitis, not specified as acute or chronic	
J41	Simple and mucopurulent chronic bronchitis	
J42	Unspecified chronic bronchitis	
J43	Emphysema	
J44.8-J44.9	Other and unspecified chronic obstructive	
	pulmonary disease	173
J45	Asthma	
J46	Status asthmaticus	
J60-J64	Pneumoconiosis	173
J81	Pulmonary edema	173
J95	Postprocedural respiratory disorders,	
	not elsewhere classified	174
K72	Hepatic failure, not elsewhere classified	
K73	Chronic hepatitis, not elsewhere classified	174
K74.0	Hepatic fibrosis	174
K74.1	Hepatic sclerosis	174
K74.2	Hepatic fibrosis with hepatic sclerosis	174
K74.6	Other and unspecified cirrhosis of liver	174
K75.9	Inflammatory liver disease, unspecified	175
K76.0	Fatty (change) of liver, not elsewhere classified	175
K76.9	Liver disease, unspecified	175
K91	Postprocedural disorders of digestive system,	
	not elsewhere classified	176
M41	Scoliosis	176

M96	Postprocedural musculoskeletal disorders,	
	not elsewhere classified	176
N00	Acute nephritic syndrome	176
N18	Chronic renal failure	176
N19	Unspecified renal failure	
N26	Unspecified contracted kidney	176
N46	Male infertility	176
N97	Female infertility	176
N99	Postprocedural disorders of genitourinary system, not elsewhere classified	176
O00-O99	Pregnancy, childbirth and the puerperium	
O08	Complications following abortion and ectopic	
	and molar pregnancy	177
O30	Multiple gestation	178
O32	Maternal care for known or suspected	
	malpresentation of fetus	178
O33.9	Fetopelvic disproportion	178
O64	Obstructed labor due to malposition and malpresentation of fetus	178
O80.0-O80.9	Single spontaneous delivery	178
O80.0-O80.9	Method of delivery	
P07	Disorders related to short gestation and low birth	170
107	weight, not elsewhere classified	178
P08	Disorders related to long gestation and high	170
100.	birth weight	178
P70.3-P72.0	Transitory endocrine and metabolic disorders specific	
P72.2-P74.9	to fetus and newborn	179
P95	Fetal death of unspecified cause	179
R69	Unknown and unspecified causes of morbidity	
S00-T98	Injury, poisoning, and certain other consequences	
	of external causes	179
V01-Y89	Classification of external causes of morbidity	
	and mortality	179
	1. Successive external causes	179
	2. Slight injuries	180
	3. Accident information entered in space	
	outside Part I and Part II	180
	4. Accident due to disease condition	180
	5. Found injured on highway	181

	6. Complication of trauma for purposes of applying	
	Selection Rule 3	181
	7. Selecting external causes as the	
	underlying cause	181
	8. Use of the Index and Tabular List	181
V01-V99	Transportation accidents	182
	1. General instructions	182
	2. Use of the Index and tabular list	183
	3. Classifying accidents as traffic or nontraffic	185
	4. Status of victim	186
	5. Coding categories V01-V89	187
		189
	7. Occupant of special all-terrain or other motor	
	vehicle designed primarily for off-road use,	
	injured in transport accident (V86)	191
	8. Traffic accident of specified type but victim's	
	mode of transport unknown (V87)	
	Non-traffic accident of specified type but victim's	
	mode of transport unknown (V88)	192
	9. Water transport accidents (V90-V94)	193
	10. Air and space transport accidents (V95-V97)	194
		194
W18		195
W19	Unspecified fall	195
W75	Accidental suffocation and strangulation in bed	196
W78	Inhalation of gastric contents	
W79	Inhalation and ingestion of food	
	causing obstruction of respiratory tract	196
W80	Inhalation and ingestion of other object	
	causing obstruction of respiratory tract	196
X30-X39	Exposure to forces of nature	196
X40-X49	Accidental poisoning by and exposure to	
	noxious substances	197
	1. Poisoning by drugs	197
		200
X60-X84		200
X85-Y09		201
Y07	Other maltreatment syndromes	201
V10 V24	· · · · · · · · · · · · · · · · · · ·	203

	Y40-Y59	Drugs, medicaments and biological substances	
		causing adverse effects in therapeutic use	204
		1. Condition due to (named) drug or drug therapy	204
		2. Intoxication by drug	206
		3. Combined effects of two or more drugs	206
	Y60-Y83	Adverse effects and misadventures occurring as	
		a result of a surgical procedure	207
	Y84	Other medical procedures as the cause of abnormal	
		reaction of the patient, or of later complication,	
		without mention of misadventure at the time	
		of procedure	211
	Y60-Y69	Misadventures to patients during surgical and	
		medical care	211
	Y85-Y89	Sequela of external causes of morbidity	
		and mortality	212
Appendix	A Infrag	uent and Rare Cause-of-Death Edits for Underlying	
Аррения	-	Multiple Cause-of-Death Classification	215
Appendix	B Create	d Codes and Their Complimentary Valid	
• •		-10 Codes	219
Appendix	C Geogra	aphic Codes	221
Appendix	D Standa	ard Abbreviations and Symbols	222
Appendix		ymous Sites/Terms	
Appendix		l and Substitute Codes	
Appendix		for Special Purposes (U00-U99)	
		errorism classification (*U01-*U03)	
	2. Se	evere acute respiratory syndrome [SARS] (U04)	253
Appendix	H List of	Conditions that Causes Diabetes	254
INDEX			255
,		······································	

INSTRUCTIONS FOR CLASSIFYING THE UNDERLYING CAUSE OF DEATH, 2011

A. INTRODUCTION

This manual provides instructions to mortality medical coders and nosologists for coding the underlying cause of death from death certificates filed in the states. These mortality coding instructions are used by both the State vital statistics programs and the National Center for Health Statistics (NCHS), which is the Federal agency responsible for the compilation of U.S. statistics on causes of death. NCHS is part of the Centers for Disease Control and Prevention.

In coding causes of death, NCHS adheres to the World Health Organization Nomenclature Regulations specified in the most recent revision of the International Statistical Classification of Diseases and Related Health Problems (ICD). NCHS also uses the ICD international rules for selecting the underlying cause of death for primary mortality tabulation in accordance with the international rules.

Beginning with deaths occurring in 1999, the Tenth Revision of the ICD (ICD-10) is being used for coding and classifying causes of death. This revision of the Classification is published by the World Health Organization (WHO) and consists of three volumes. Volume 1 contains a list of three-character categories, the tabular list of inclusions and the four-character subcategories. The supplementary Z code appears in Volume 1 but is not used for classifying mortality data. Optional fifth characters are provided for certain categories and an optional independent four-character coding system is provided to classify histological varieties of neoplasms, prefixed by the letter M (for morphology) and followed by a fifth character indicating behavior. These optional codes are not used in NCHS. Volume 2 includes the international rules and notes for use in classifying and tabulating underlying cause-of-death data. Volume 3 is an alphabetical index containing a comprehensive list of terms for use in coding. Copies of these volumes may be purchased in hardcopy or on diskettes from the following address:

WHO Publications Center 49 Sheridan Avenue Albany, New York 12210 Tel. 518-436-9686 NCHS has prepared an updated version of Volume 1 and Volume 3 to be used for both underlying and multiple cause-of-death coding. The major purpose of the updated version is to provide a single published source of code assignments including terms not indexed in Volume 3 of ICD-10. NCHS has included all non-indexed terms encountered in the coding of deaths during 1979-1994, under the Ninth Revision of the International Classification of Diseases (ICD-9). Due to copyright considerations, the updated Volumes 1 and 3 may not be reproduced for distribution outside of NCHS and State vital statistics agencies. With the availability of the updated Volumes 1 and 3, NCHS will discontinue publishing the Part 2e manual, Non-indexed Terms, Standard Abbreviations, and State Geographic Codes as Used in Mortality Data Classification that was first published in 1983. The list of geographic codes (Appendix C), the list of abbreviations used in medical terminology (Appendix D), and the synonymous sites list (Appendix E) are included in this publication.

ICD-10 provides for the classification of certain diagnostic statements according to two different axes - etiology or underlying disease process and manifestation or complication. Thus, there are two codes for those diagnostic statements subject to dual classification. The etiology or underlying disease process codes are marked with a dagger (†), and the manifestation or complication codes are marked with an asterisk (*) following the codes in ICD-10. NCHS does not use the asterisk codes in mortality coding. For example, cytomegaloviral pneumonia has a code marked with a dagger (B25.0†) and a different code, marked with an asterisk (J17.1*). In this example, only the dagger code (B25.0) would be used.

Major Revisions from Previous Manuals

- 1. Corrections have been made to clarify instructions, spelling and format throughout the manual. These changes are not specifically noted.
- 2. Section I, D. Created Codes, deleted entire entry for code J841.
- 3. Section II, Rule 3 Direct Sequel, Assumed direct consequences of another condition, added paragraph regarding Pulmonary edema (J81) to instruction.
- 4. Section II, Rule 3 Direct Sequel, Assumed direct consequences of another condition, added paragraph to instruction regarding conditions assumed to be a direct consequence of diabetes mellitus.
- 5. Section II, Rule 3 Direct Sequel, Assumed direct consequences of another condition, revised paragraph regarding Dehydration.
- 6. Section II, Rule 3 Direct Sequel, Assumed direct consequences of another condition, a paragraph was added to instruction regarding Primary atelectasis and to instruction regarding Fetus and newborn affected by premature rupture of membranes.
- 7. Section II, Rule 3 Direct Sequel, Assumed direct consequences of another condition, an addition/correction was made to the instruction regarding Hemorrhage.
- 8. Section II, Rule 3 Direct Sequel, Assumed direct consequences of another condition, added new instruction regarding Mental Retardation.
- 9. Section II, Rule A, Senility and other ill-defined conditions, code I461 (Sudden cardiac death, so described) was added to list of ill-defined conditions.
- 10. Section II, Rule B, Trivial conditions, (B), added cross-reference to table H.
- 11. Section II, Rule C, Linkage, Situation 3 Further linkage, 3rd sentence of explanation, linkage was revised from LMC to LDC.
- 12. Section II, Rule F, Sequela, edited code span and title for O97 in list of sequela categories to read O97.- Death from sequela of obstetric cause.
- 13. Section II, Rule F, Sequela, I690-I698 Sequela of cerebrovascular disease, edited code spans to instruction (c) and (d) to include I600-I6400.

Section I - A. Introduction

- 14. Section II, Rule F, Sequela, edited code spans and title for O97 to read O970-O979 Sequela of obstetric cause.
- 15. Section III, Editing and Interpreting Entries, A., 2, d., replaced paragraph.
- 16. Section III, K, Intent of Certifier #3, edited explanation for example.
- 17. Section III, K, Intent of Certifier #5, Added B179 to span of codes in title. Also added to the table B179 under Viral Hepatitis and B189 under Chronic Viral Hepatitis.
- 18. Section III, K, Intent of Certifier #7, added new Intent of Certifier to #7 (Eaton-Lambert Syndrome) and re-numbered remaining entries accordingly.
- 19. Section III, K, Intent of Certifier #18, added additional titles with code to Parkinson's Disease. Added an additional instruction labeled (a) with new instruction and revised code in example. Pre-existing instruction re-labeled (b).
- 20. Section III, K, Intent of Certifier #19, additional categories I690-I698 were added to instruction (b).
- 21. Section III, K, Intent of Certifier #20, table added to instruction.
- 22. Section III, K, Intent of Certifier #37, revised instruction (a) and added table.
- 23. Section III, L, #10 Maternal conditions, revised codes and titles of O96 and O97 categories.
- 24. Section IV, H. Primary site unknown, Note added to bottom of page.
- 25. Section IV, Classification of Categories, added new instruction regarding E10-E14 when reported as originating antecedent cause.
- 26. Section IV, Classification of Categories, replaced information regarding F10-F19.
- 27. Section IV, Classification of Categories, in lists following I10 and lists following I11, revised title of category N18.-, Chronic kidney disease.
- 28. Section IV, Classification of Categories, I672 Cerebral Atherosclerosis, added two additional entries (F03) (G219) reported as original antecedent cause.

Section I - A. Introduction

- 29. Section IV, Classification of Categories, I709 Generalized atherosclerosis, edited existing entry and added new entry.
- 30. Section IV, Classification of Categories, added category J18.- and related information
- 31. Section IV, Classification of Categories, added categories J448-J449 and related information.
- 32. Section IV, Classification of Categories, added new categories K72, K73, K740, K741, K742 K746, K759, K760, K769 and related information for each.
- 33. Section IV, Classification of Categories, revised title of N18.-, Chronic kidney disease.
- 34. Section IV, Classification of Categories, O00-O99 Pregnancy, childbirth and the puerperium, added code spans to categories O96 and O97 and revised title of O97.
- 35. Section IV, Classification of Categories, V01-V99 Transportation Accidents, 1.(e), added term "street sweeper" to instruction.
- 36. Appendix A, added B602 Naegleriasis to rare cause list.
- 37. Appendix B, deleted codes J8410/J841 from Created Codes list.
- 38. Appendix D, changed abbreviation ETOH to mean ethyl alcohol.
- 39. Appendix D, added abbreviation GIB gastrointestinal bleed.
- 40. Appendix D, added abbreviation HCAP health care associated pneumonia.
- 41. Appendix D, added abbreviation IRDM insulin resistant diabetes mellitus.
- 42. Appendix H, added appendix H List of Conditions that Cause Diabetes.

Other manuals available from NCHS which contain information related to coding causes of death are:

Part 2b, NCHS Instructions for Classifying Multiple Causes of Death, 2011

Part 2c, ICD-10 ACME Decision Tables for Classifying Underlying Causes of Death, 2011.

Part 2s, SuperMICAR Data Entry Instruction, 2011

B. MEDICAL CERTIFICATION

The U. S. Standard Certificate of Death provides spaces for the certifying physician, coroner, or medical examiner to record pertinent information concerning the diseases, morbid conditions, and injuries which either resulted in or contributed to death as well as the circumstances of the accident or violence which produced any such injuries. The medical certification portion of the death certificate is designed to obtain the opinion of the certifier as to the relationship and relative significance of the causes which he reports.

A cause of death is the morbid condition or disease process, abnormality, injury, or poisoning leading directly or indirectly to death. The underlying cause of death is the disease or injury which initiated the train of morbid events leading directly or indirectly to death or the circumstances of the accident or violence which produced the fatal injury. A death often results from the combined effect of two or more conditions. These conditions may be completely unrelated, arising independently of each other or they may be causally related to each other, that is, one cause may lead to another which in turn leads to a third cause, etc.

The order in which the certifier is requested to arrange the causes of death upon the certification form facilitates the selection of the underlying cause when two or more causes are reported. He is requested to report in Part I on line (a) the immediate cause of death and the antecedent conditions on lines (b), (c) and (d) which gave rise to the cause reported on line (a), the <u>underlying cause</u> being <u>stated</u> lowest in the sequence of events. However, no entry is necessary on I(b), I(c) or I(d) if the immediate cause of death stated on I(a) describes completely the sequence of events.

Any other significant condition which unfavorably influenced the course of the morbid process and thus contributed to the fatal outcome but was not related to the immediate cause of death is entered in Part II.

Excerpt from U.S. STANDARD CERTIFICATE OF DEATH (REV 11/2003)

		241				U.S. S	TANDA	RD CERTIFIC	CATE	OF DEAT	'H					
	LO	CAL FILE NO. 1. DECEDENT'S LEGA	L NAME (Inclu	ude AKA's	if any) (First.	Middle, L	Last)		12.	SEX	3. SOCIAL SE		E FILE NO. Y NUMBER			
					,, (,							×				
		4a. AGE-Last Birthday	4b. UNDER	1 YEAR	4c. UNDE	R 1 DAY	5. D	ATE OF BIRTH	(Mo/Day/	Yn 6. BIRT	HPLACE (City ar	nd State	or Foreign (Country)		
		(Years)	Months	Days	Hours	Minutes								.,		
		7a. RESIDENCE-STATI		,-	7b. COUN				170 (CITY OR TO	MA/NI					
		TAL TIESIDENCE GIVIN	-		70. 0001	***			10.	JII 1 011 10						
		7d. STREET AND NUM	BER			7a. /	APT. NO.	7f. ZIP CO	DDE			70.1	NSIDE CITY	LIMITOS	□ Yes	T No.
									1							
		8. EVER IN US ARMED	FUNCES?		AL STATUS				10. 8	SURVIVING	SPOUSE'S NAM	IE (If wi	te, give nam	e prior to fi	irst marriaç	je)
					ed 🗆 Never	Married	□ Unknov	vn								
П	.: G	11. FATHER'S NAME (First, Middle, I	_ast)					12	. MOTHER	'S NAME PRIOR	TO FIR	ST MARRIA	GE (First, I	Middle, La	st)
=	ed ed															
iti	ž Š	13a. INFORMANT'S NA	ME	13b. R	ELATIONSH	IP TO DE	CEDENT		13	c. MAILING	ADDRESS (Stre	et and i	Number, City	, State, Zip	Code)	
nst	E 8															
6	L Bet	IF DEATH OCCURRED	DIN A HOCDE	TAL.	14. PLA	ACE OF D		neck only one; se	The same of the sa	NAME OF TAXABLE PARTY.		DOD!T!				
For use by physician or institution	Completed/ Verified IERAL DIRECTOR	☐ Inpatient ☐ Ernerger			Dead on Arr	ival					THER THAN A HO			□ Other	(Specify):	
hys	85	15. FACILITY NAME (If	not institution,	give stree	t & number)	16	6. CITY O	R TOWN, STAT	TE, AND	ZIP CODE					COUNTY O	F DEATH
ρ	ے م															
l se		18. METHOD OF DISPO				19.	PLACE C	F DISPOSITION	N (Name	of cemetery	y, crematory, other	er place)			
For		☐ Other (Specify):														
		20. LOCATION-CITY, T	OWN, AND S	TATE		21. N	AME AND	COMPLETE AD	DORESS	OF FUNER	RAL FACILITY					
- [22. SIGNATURE OF FU	NERAL SERV	ICE LICE	ISEE OF OT	THER ACI	CNT						10	2 LICEN	CE NUMB	ER (Of Licensee)
		22. 0.0.17.10112 01 10	TETTE OCTO		1022 011 01	·	L						ľ	J. LICELY	OE NOWE	En (OI LICEIISEE)
1		ITEMS 24-28 MUS	T BE CON	PLETE	D BY PE	RSON	24	. DATE PRONC	OUNCE	DEAD (Mo	/Day/Yr)		ــــــــــــــــــــــــــــــــــــــ	2	5. TIME P	RONOUNCED DEAD
		WHO PRONOUNC														
		26. SIGNATURE OF PE	RSON PRON	DUNCING	DEATH (On	ly when a	pplicable)		27. L	ICENSE NU	JMBER			28. DAT	E SIGNED	(Mo/Day/Yr)
		 ACTUAL OR PRESU (Mo/Day/Yr) (Spell N 		F DEATH	4-,	1	30. ACTU	AL OR PRESUM	MED TIM	E OF DEAT	TH	31	. WAS MED			
- 1		(MC/Day/11) (Open I	wontin)										CORONE	CONTAC	JIED? U	
		32. PART I. Enter the	chain of event					tructions an			Fenter terminal e	vents si	ich as cardia	r		Approximate interval:
ļ		arrest, respiratory a	arrest, or ventr	icular fibril	lation without	showing	the eticlo	y. DO NOT AB	BREVIA	TE. Enter o	inly one cause on	a line.	Add addition	nal		Onset to death
		lines if necessary.														
		IMMEDIATE CAUSE (F disease or condition —	-inal > a													
-	-	resulting in death)				Due to	o (or as a o	consequence of):	:							
		Sequentially list condition	ons, b													
		if any, leading to the ca listed on line a. Enter the	he			Due to	o (or as a o	consequence of):	r.							
- [UNDERLYING CAUSE (disease or injury that	c			Due to	o (or as a	consequence of)	١٠							
- 1		initiated the events resu in death) LAST	ulting				- (,-							
											5		100			
		PART II. Enter other sign	nificant condition	ons contrib	uting to deat	h but not	resulting ii	the underlying	cause g	ven in PAR	11	1	33. WAS AN	□ Yes		RMED?
-														UTOPSY	FINDINGS	AVAILABLE TO
	CAL CERTIFIER	35. DID TOBACCO US	E CONTRIBUT	TE 36.	IF FEMALE:						37. MANNER			THE CAU	SE OF DE	ATH? O Yes O No
	TIF!	TO DEATH?		,	☐ Not pregna	ınt within ı	past year				□ Natural	□ Hor	nialdo			
- 1	CE	☐ Yes ☐ Probabl	y		☐ Pregnant a	t time of c	death									
	A C	G N- G H-1			3 Not pregna	nt but on	egnant wit	hin 42 days of de	leath		☐ Accident	□ Per	iding Investig	gation		
- 1	MEDI	□ No □ Unknow	n								☐ Suicide	□ Соц	ald not be de	termined		
1	- ≥			- 1				days to 1 year b	petore de	ath						
	-	38. DATE OF INJURY	30 TIME	E OF INJU	□ Unknown				dont's h	ome: const-	uction site; restau	rent: u	oded cros'		41 IN II	RY AT WORK?
	1	(Mo/Day/Yr) (Spell Mo		_ OF 11400		-v. 1-LML	~_ OF INJ	UIII (U.Y., DUCH	adrit S N	orie, constit	ucuun sue, restau	neut, WC	vonen greg)			Yes □ No
- 1	- 1															
- 1	- 1						City	or Town:			***************************************					
		42. LOCATION OF INJU	RY: State:				,									
	İ	Street & Number:								Apartment	t No.:		Zip C			
	İ			RED:	2					Apartment	t No.:			NSPORTA	TION INJU	JRY, SPECIFY:
	İ	Street & Number:		RED:						Apartment	t No.:		44. IF TRA	NSPORTA perator per	TION INJU	JRY, SPECIFY:

U.S. STANDARD CERTIFICATE OF DEATH (REV 11/2003)

	1. DECEDE	UT'S LEGA	L NAME (Ir	nclude AKA'	s il any) (Fin	st, Middle, La	ist)		2.5	EX	3. SOCIAL	SECURITY	NUMBER			
	4a. AGE-Las	t Birthday (Years)	4b. UNDE		A STANDARD OF THE PARTY OF THE	DER 1 DAY	5. DA	TE OF BIRTI	H (Mo/Day/Yr)	6. BIRTH	PLACE (City	end State	or Foreign C	curitry)		
			Months	Days	Hours	Minutes										
	7a. RESIDE	NCE-STAT	E		7b. CO	UNTY			76. CII	IY OR TOW	W					
	7d. STREET	AND NUM	BEA			7e. AF	T. NO.	71. ZIP C	CODE			7g. IN	ISIDE CITY	LIMITS?) □ Yes	□ No
	8. EVER IN		FORCES?	9. MARI	TAL STATU	S AT TIME C	OF DEATH	н .	10. SU	INVIVING S	POUSE'S N	AME (If will	le, give name	e prior to	irst marrie	ge)
	O Yes C			☐ Divorc	ed D Nev	er Married C	Unknow	n Widowad								
œ X	11. FATHER	R'S NAME	First, Middl	o, Last)					12.	MOTHER'S	NAME PRIC	OR TO FIRS	ST MARRIA	GE (First	l, Middle, La	\$1)
or High	19a. INFOR	MANT'S NA	ME	13b.	RELATIONS	HIP TO DEC	CEDENT		13c,	MAILING	ADDRESS (S	troot and f	lumber, City	, Stale,	Zip Code)	
RECT																
To Be Completed Verified By: FUNERAL DIRECTOR	IF DEATH	OCCURRE	D IN A HOS	SPITAL:	14. P		IF DEA	eck only one; TH OCCURR	ED SOMEW	HERE OTH	ER THAN A	HOSPITAL	•			
88	15. FACILIT	□ Emerge Y NAME (II	not instituti	Outpatient I on, give stre	Dead on A	Arrivel 10.	CITY O	ice facility D	Nursing hom ATE, AND 2	ne/Long ten	n care facility	Deced	ient's home	17.	or (Specify):	OF DEATH
ي م																
	18. METHO:	ion D Ente		D Buriel C Removal fro		19. 1	PLACE O	F DISPOSITI	ON (Name o	of cemetery,	crematory, c	ther place)				
	20. LOCATI	(Specify):_ ON-CITY.	TOWN, ANI	DISTATE		21. NA	ME AND	COMPLETE	ADDRESS C	F FUNERA	C FACILITY					
	22. SIGNAT	UREOFF	UNERAL SE	ERVICE LICI	ENSEE OR	OTHER AGE	NT						2	3. LICE	ENSE NUME	BER (Of Licens
NT I	ITEMS 24						24	, DATE PRO	NOUNCED	DEAD (No.	Day/Yr)				25. TIME	PRONOUNCE
	WHO PRO 26. SIGNAT						nlicable)	4000000	197 110	CENSE NU	JOED			128 D	ATE SIGNE	D (Mo/Day/Yr)
	Zo. SIGNAI	UHEOFP	EHSON PR	ONODINCIN	G DEATH (C	only when ap	фисавия		27. Cit	sense noi	MBCH			20. 0	ATE SIGNE	O (MOIDAJ711)
	29. ACTUAL	OR PRES		E OF DEAT	н	3	O. ACTU	AL OR PRES	UMED TIME	OF DEATH	1	31	. WAS MED		ACTED?	
	(MO/Day	rij (apui	money	- 681	SE SE	FATUR	!						CONONE	n coai	NOTEO L	[Approximate
	32. PART	I. Enter th	e chain of e	vents-disea:	ses, injuries.	, or complicat	tions-that	tructions :	ed the death	 DO NOT 	enter termina	el events su	ich as cardin	10		interval: Onset to de
	arrest, lines if	respiratory necessary	arrest, or v	entricular lib	rilation with	out showing t	the eliclo;	by DO NOT	ABBREVIAT	E. Enter or	ly one cause	on a line.	Add addition	nel		Chiaer to de
	IMMEDIAT															
	disease or resulting in	condition -	> (n		Division	for an a	consequence	oft:							-
	Sequential		done b			DLG &	101 43 5 4	oona oquan noo	· · · ·							
ini-	If any, lead	fing to the	cause	,		Due to	(or as a	consequence	of):							
	listed on lin	e a. Enter	the E c								anionia de		· Augustania			
		Fal 414				Dunto	for no a	consequence								
	(disease or	evenis re:	ndlina			00010	, (o es a		of):							
	(disease or initiated the in death) L.	events re:	sulting c	d			,(0 as a	- acquarec	of):							
	initiated the in death) L.	events re: AST	•		dbuling to d		his town some of	n the underlyi		ron in PART	1		33. WAS A	OTUAN	PSY PERFO	PRMED?
	initiated the in death) L.	events re: AST	•		dbuling to d		his town some of			ren in PART	n .		34. WERE	AUTOPS	Y FINDING	S AVAILABLE
	initiated the in death) L. PART II. Ent	events res	•	nditions cont	. IF FEMAL	e <u>ath</u> bul not r	resulting li			ren in PART	37. MANNI		34. WERE /	AUTOPS	Y FINDING	S AVAILABLE
eled By: STIMER	initiated the in death) L. PART II. Ent	events res	onilicant cor	nditions cont	i IF FEMAL	eath but not r .e: gnant within p	resulting li			ren in PART		ER OF DEA	34. WERE A COMPLETE ATH	AUTOPS	Y FINDING	S AVAILABLE
ompleted By: LL CERTIFIÉR	initiated the in death) L. PART II. Ent	events res	onlicant con SE CONTRI	nditions cont	i. IF FEMAL D Not prej D Pregnat	eath but not r e: e: e: airthwithis pand to emit at the	resulting h past year death	n the underlyi	ng cause glv	von in PART	37. MANNI	ER OF DEA	34. WERE A COMPLETE ATH	D Yes AUTOPS THE CA	Y FINDING	S AVAILABLE
Be Completed By: DICAL CERTIFIÉR	initiated the in death) L. PART II. Ent	events res AST er other all BACCO U ATH?	anilicant con SE CONTRI	nditions cont	i. IF FEMAL D Not prej D Pregnat	eath but not r e: e: e: airthwithis pand to emit at the	resulting h past year death		ng cause glv	ven in PART	37. MANNI	ER OF DEA al D'Hor ent D'Per	34. WERE / COMPLETE ATH micide	O Yes AUTOPS THE CA	O No BY FINDING AUSE OF DE	S AVAILABLE
To Be Completed By: MEDICAL CERTIFIER	initiated the in death) L. PART II. Ent	erotheral	anilicant con SE CONTRI	nditions cont	i, IF FEMAL D Not prej D Pregnal D Not prej D Not prej	eath but not r e: gnant within p nt at time of d gnant, but pro	past year leath ognerit vis	n the underlyi ithin 42 days o ithin 42 days o	ng cause glv of death ar before des	ath	37. MANNI D Natur D Accid	ER OF DEA al D'Hor ent D'Per de D'Cor	34. WERE / COMPLETE ATH micide miding investi uid not be de	D Yes AUTOPS THE CA	O No BY FINDING AUSE OF DE	S AVAILABLE
To Be Completed By: MEDICAL CERTIFIÉR	initiated the in death) L. PART II. Ent. 35. DID TO TO DE. U Yes	BACCO U ATH?	onificant cor SE CONTRI	ndtions cont	i, IF FEMAL D Not prej D Pregnal D Not prej D Not prej	eath but not r e: gnant within p nt at time of d gnant, but pro	past year leath ognerit vis	n the underlyi ithin 42 days o ithin 42 days o	ng cause glv of death ar before des	ath	37. MANNI D Natur D Accid	ER OF DEA al D'Hor ent D'Per de D'Cor	34. WERE / COMPLETE ATH micide miding investi uid not be de	D Yes AUTOPS THE CA	D No BY FINDING NUSE OF DI	S AVAILABLE EATH? D Yes
To Be Completed By: MEDICAL CERTIFIÉR	initiated the in death) L. PART II. Ent. 35. DID TO TO DE. U Yes No.	BACCO U ATH?	se CONTRI	nditions cont	i, IF FEMAL D Not prej D Pregnal D Not prej D Not prej	eath but not r e: gnant within p nt at time of d gnant, but pro	past year leath ognerit vis	n the underlying the	ng cause glv of death ar before des	ath	37. MANNI D Natur D Accid	ER OF DEA al D'Hor ent D'Per de D'Cor	34. WERE / COMPLETE ATH micide miding investi uid not be de	D Yes AUTOPS THE CA	D No SY FINDING NUSE OF DE	S AVAILABLE EATH? D Yes
To Be Completed By; MEDICAL CERTIFIÉR	initiated the initiation in death) L. PART II. Ent. 35. DID TO TO DE. U Yes I No. 38. DATE O (Mo/Day/)	e overlis re: AST er other gi BACCO U ATH? Unkno	SE CONTRI DIV Nontri 39.	TIME OF IN	i, IF FEMAL D Not prej D Pregnal D Not prej D Not prej	eath but not r e: gnant within p nt at time of d gnant, but pro	resulting li past year leath egnent vii egnent 43 at within the	n the underlying the second of	ng cause glv of death ar before des	ath	37. MANNI D Natur D Accid	ER OF DEA al D'Hor ent D'Per de D'Cor	34. WERE / COMPLETE ATH micide miding investi uid not be de	D Yes AUTOPS THE CA	D No SY FINDING NUSE OF DE	S AVAILABLE FATH? D Yes
To Be Completed By: MEDICAL CERTIFIER	initiated the initiation in death) L. PART II. Ent. 35. DID TO TO DE. U Yes I No. 38. DATE O (MAO/Day/) 42. LOCATION	BACCO U BACCO U BACCO U BACCO U BATH? U BACCO U BATH? D BACCO U BATH? D BACCO U BATH? D BACCO U BATH? D BACCO U BATH? D BACCO U BATH? D BACCO U BATH? D BACCO U BATH? D BACCO U BATH BATH BACCO U BATH BACCO U BATH BATH BATH BATH BATH BATH BATH BATH	SE CONTRI DIV Nontri 39.	TIME OF IN	i, IF FEMAL D Not prej D Pregnal D Not prej D Not prej	eath but not r e: gnant within p nt at time of d gnant, but pro	resulting li past year leath egnent vii egnent 43 at within the	n the underlyi ithin 42 days o ithin 42 days o	ng cause glv of death ar before des	ath wne; constru	37. MANNI	ER OF DEA al D'Hor ent D'Per de D'Cor	34. WERE I COMPLETE ATH mileide inding Investi uid not be de coded area)	D Yes AUTOPS THE CA	D No SY FINDING NUSE OF DE	S AVAILABLE FATH? D Yes
To Be Completed By: MEDICAL C⊟TIFIER	initiated the initiation in death) L. PART II. Ent. 35. DID TO TO DE. U Yes I No. 38. DATE O (Mo/Day/)	e evants re: AST er other gi DEACCO U ATH? D Probe! D Unisho F INJURY (1) (Spell A DN OF INJ Uniber:	se CONTRI bly wn lonth) 39.	TIME OF IN	i, IF FEMAL D Not prej D Pregnal D Not prej D Not prej	eath but not r e: gnant within p nt at time of d gnant, but pro	resulting li past year leath egnent vii egnent 43 at within the	n the underlying the second of	ng cause glv of death ar before des	ath	37. MANNI	ER OF DEA al D'Hor ent D'Per de D'Cor	34. WERE COMPLETE ATH Incide Indirection of the decoded area) Zip C 44. FTRA	D Yes AUTOPS THE CA igetion igetion code: ANSPOR	O No SY FINDING AUSE OF DE	S AVAILABLE EATH? D Yes URY AT WOR I Yes D No
To Be Completed By: MEDICAL CERTIFIER	initiated the initiation of th	e evants re: AST er other gi DEACCO U ATH? D Probe! D Unisho F INJURY (1) (Spell A DN OF INJ Uniber:	se CONTRI bly wn lonth) 39.	TIME OF IN	i, IF FEMAL D Not prej D Pregnal D Not prej D Not prej	eath but not r e: gnant within p nt at time of d gnant, but pro	resulting li past year leath egnent vii egnent 43 at within the	n the underlying the second of	ng cause glv of death ar before des	ath wne; constru	37. MANNI	ER OF DEA al D'Hor ent D'Per de D'Cor	34. WERE COMPLETE NTH micide micide inding investigation to be de coded area) Zip C 44. F TEA DiverX D Passan	D Yes AUTOPS THE CA igetion stermine stermine	O No SY FINDING AUSE OF DE	S AVAILABLE EATH? D Yes URY AT WOR I Yes D No
To Be Completed By: MEDICAL CERTIFIER	initiated the initiation of th	e evants re: AST er other gi DEACCO U ATH? D Probe! D Unisho F INJURY (1) (Spell A DN OF INJ Uniber:	se CONTRI bly wn lonth) 39.	TIME OF IN	i, IF FEMAL D Not prej D Pregnal D Not prej D Not prej	eath but not r e: gnant within p nt at time of d gnant, but pro	resulting li past year leath egnent vii egnent 43 at within the	n the underlying the second of	ng cause glv of death ar before des	ath wne; constru	37. MANNI	ER OF DEA al D'Hor ent D'Per de D'Cor	34. WERE / COMPLETE VTH micide nding investi uid not be de coded aree) Zip C 44. F TH- DriverC Passen Passen Passen	DYes AUTOPS THE CA getion petion ode: ANSPOR	O No SY FINDING AUSE OF DE	S AVAILABLE FATH? D Yes
To Be Completed By: MEDICAL CSFTIH ÉA	initiated the initiated the initiated the indealiby L. PART II. Eni 35. DID TC TO DE. U Yes U Yes U No. 38. DATE O (MO'Day" 42. LOCATIF Streel S. N. 43. DESCRI 45. CERTIFI	BACCO U ATH? D Probat D Unkno FINJURY () (Spall A D) ON OF INJ umber. BE HOW I	se CONTRI SE CONTRI Oly Win URY: Siat NURY OCc.	TIME OF IN	i i PPEMAL I Not pre; I Pregrai I Not pre; II Not pre; II Unkno	EE: pnent within ; nt at time of d gnent, but pre gnent, but pre gnent, but pre gnent, but pre gnent, but pre 40. PLAC	possiting is possitive teath agreement value agreement 43 at within the City	in the underlying the	ng causé glv of death ar before des	ath Apariment	37. MANNI	ER OF DEA al D'Hor ent D'Per de D'Cor	34. WERE COMPLETE NTH micide micide inding investigation to be de coded area) Zip C 44. F TEA DiverX D Passan	DYes AUTOPS THE CA getion petion ode: ANSPOR	O No SY FINDING AUSE OF DE	S AVAILABLE EATH? D Yes URY AT WOR I Yes D No
To Be Completed By: MEDICAL C⊆RTIPIER	initiated the initiated the initiated the indealth L. PART R. Eni 3S. DID TC TO DE. U Yes No. 38. DATE O (MorDay* 42. LOCATH 43. DESCRI 45. CERTIFIE U Prenow	BACCO U ATH? D Probat D Unkno FINJURY (1) (Spall A DN OF INJ Umber: BE HOW I	south one): orthy one): orthy one): orthy one): orthy one):	TIME OF IN CURRED:	is FREMAL I Not projugate Pregrat Not projugate Unkno UURY	eath but not re- gnant within g- gnant, but pre- gnant, but pr	past year leath egnent vir egnent vir egnent 43 at within the City of due to the death occ	in the underlying the	ng cause given of death ar before desection is not described in the control of th	ath Agariment	37. MANNING Natur Accide Sulcic Sulcic No.:	ER OF DEA	34. WERE / COMPLETE TO COMPLET	DYes AUTOPS THE CA igetion petion pe	D No TY FINDING AUSE OF DE 41. I'N.	S AVAILABLE EATH? D Yes IUHY AT WOR I YES D NO
To Be Completed By: MEDICAL C⊆RTIPIÉR	initiated the initiated the initiated the indealth L. PART R. Eni 3S. DID TC TO DE. U Yes No. 38. DATE O (MorDay* 42. LOCATH 43. DESCRI 45. CERTIFIE U Prenow	BACCO U ATH? D Probat D Unkno FINJURY (1) (Spall A DN OF INJ Umber: BE HOW I	south one): orthy one): orthy one): orthy one): orthy one):	TIME OF IN CURRED:	is FREMAL I Not projugate Pregrat Not projugate Unkno UURY	eath but not re- gnant within g- gnant, but pre- gnant, but pr	past year leath egnent vir egnent vir egnent 43 at within the City of due to the death occ	in the underlys thin 42 days of days to 1 year to past year URY (e.g., Dr or Town:	ng cause given of death ar before desection is not described in the control of th	ath Agariment	37. MANNING Natur Accide Sulcic Sulcic No.:	ER OF DEA	34. WERE / COMPLETE TO COMPLET	DYes AUTOPS THE CA igetion petion pe	D No TY FINDING AUSE OF DE 41. I'N.	S AVAILABLE EATH? DYES JURY AT WOR 1 YES DNO
To Be Completed By: MEDICAL CENTIFIER	initiated the initiated the initiated the indealth L. PART R. Eni 3S. DID TC TO DE. U Yes No. 38. DATE O (MorDay* 42. LOCATH 43. DESCRI 45. CERTIFIE U Prenow	e ovents re: AST er other gig BACCO U ATH? D Probat D Unions F INJURY (1) (Spell A DON OF INJ umber: BE HOW I ERI (Checkering physical ancing & Co al Examina	south one): orthy one): orthy one): orthy one): orthy one):	TIME OF IN CURRED:	is FREMAL I Not projugate Pregrat Not projugate Unkno UURY	eath but not re- gnant within g- gnant, but pre- gnant, but pr	past year leath egnent vir egnent vir egnent 43 at within the City of due to the death occ	in the underlying the	ng cause given of death ar before desection is not described in the control of th	ath Agariment	37. MANNING Natur Accide Sulcic Sulcic No.:	ER OF DEA	34. WERE / COMPLETE TO COMPLET	DYes AUTOPS THE CA igetion petion pe	D No TY FINDING AUSE OF DE 41. I'N.	S AVAILABLE EATH? D Yes IUHY AT WOR I YES D NO
To Be Completed By: MEDICAL CENTIFIER	initiated the initiated the initiated the indealiby L. PART R. Eni 35. DID TC TO DE. U Yee No. 38. DATE O (Mo'Day') 42. LOCATI Street S. N 43. DESCRI 45. CERTIFI D Cartiy D Pronon D Marica. Signature of	EACCOUNTY SERVICE OF THE SERVICE OF	senificant control of the control of	TIME OF IN CURRED: est of my knows to the basis	is in FEMAL Not prepared Not prepared Not prepared Unknowledge, dee boat of my of examinalia	eath but not re- prent within part at time of dignent, but pre- gnent, but pre- gnent, but pre- gnent, but pre- 40. PLAC ath occurred ath occurred ath occurred on, enclor in	casulting is a casulting in a casult	in the underlying the	ng cause given of doubt ar before des eccedent's ho	ath Agariment	37. MANNING Natur Accide Sulcic Sulcic No.:	ER OF DEA	34. WERE / COMPLETE TO COMPLET	DYes AUTOPS THE CA igetion petion pe	D No TY FINDING AUSE OF DE 41. I'N.	S AVAILABLE EATH? D Yes IUHY AT WOR I YES D NO
To Be Completed By: MEDICAL CERTIFIER	initiated the initiated the initiated the initiation of the part in the initiation of the initiation o	er other gid er ot	SE CONTRI SE CONTRI SOUTH S	TIME OF IN CURRED: CURRED: CODE OF PE	i. IF FEMAL I Not pre I Pregnar I Not pre I Unkno UURY Owiedge, de e best of my of examinal	eath but not re- prent within port at time of dignent, but pre- gnant, but pre- gnant, but pre- gnant, but pre- Ju. PLAC ath occurred tenowledge, ion, and/or im-	coast year death pognent with City City AUSE OF	in the underlying the	of death of death or before des eccdent's ho d manner sta fire, data, ar on, death oc	ath Agariment	37. MANNING Natur Accide Sulcic Sulcic No.:	en OF DEA	34. WERE / COMPLETE / THE MICHAEL MICH	D Yes AUTOPE THE CA Significant Code: C	D No. VY FINDING VY FI	S AVAILABLE EATH? D Yes URY AT WOR I YES D NO JURY, SPECIF
To Be Completed By: MEDICAL C⊆RTIPIER	initiated the initiated the initiated the indealiby L. PART R. Eni 35. DID TC TO DE. U Yee No. 38. DATE O (Mo'Day') 42. LOCATI Street S. N 43. DESCRI 45. CERTIFI D Cartiy D Pronon D Marica. Signature of	er other gid er ot	SE CONTRI SE CONTRI SOUTH S	TIME OF IN CURRED: est of my knows to the basis	i. IF FEMAL I Not pre I Pregnar I Not pre I Unkno UURY Owiedge, de e best of my of examinal	eath but not re- prent within port at time of dignent, but pre- gnant, but pre- gnant, but pre- gnant, but pre- Ju. PLAC ath occurred tenowledge, ion, and/or im-	coast year death pognent with City City AUSE OF	in the underlying the	of death of death or before des eccdent's ho d manner sta fire, data, ar on, death oc	ath Agariment	37. MANNING Natur Accide Sulcic Sulcic No.:	en OF DEA	34. WERE / COMPLETE / THE MICHAEL MICH	D Yes AUTOPE THE CA Significant Code: C	D No. VY FINDING VY FI	S AVAILABLE EATH? D Yes IUHY AT WOR I YES D NO
To Re Completed By: MEDICAL CERTIFIER	initiated the initiated the initiated the initiation of the initia	events recovered to the control of t	continued of the control of the cont	TIME OF IN TIME OF IN CURRED: cost of my hards and the box code of PE LICENSE NI heek the box	IN PERMAL IN Not prei IN Not	eath but not represent within programmer within programmer was if programmer in the	casualiting in the case of the	in the underlying the	or death or death ar before des eccedent's ho d manner sis time, data, ar on, death oc n 32) (Mo/Day/Yr)	Aparlment Aparlment alact diplace, an	37. MANNI Natur Acciding Suloic Suloic Su	ER OF DEZ	34. WERE / COMPLETE /	D Yes AUTOPE THE CZ THE	D No. SY FINDING WE OF DE 41. P.U. C ATTATION IN. NLY- DATE COPE PROSES IS	S AVAILABLE EATH? D Yes JURY AT WOR D Yes D No JURY, SPECIF
To Be Completed By: MEDICAL CESTIFIER	initiated the initiated the initiated the initiated the initiation of the initiation	events reiner given the restrict of the restri	conflication of the body only one): and type of the body of the b	TIME OF IN TIME O	IN PERMAL IN Not prei IN Not	eath but not represent within programmer within programmer was if programmer in the	casulfing he had been a casulfing he had been a casulfing he had been a casulfine he had been a casulf	in the underlying the	or death or death ar before des eccedent's ho d manner sis time, data, ar on, death oc n 32) (Mo/Day/Yr)	Aparlment Aparlment alact diplace, an	37. MANNI Netur Accidi Sulcic Sulcic due to the etime, data,	ER OF DEZA	34. WERE / COMPLETE /	D Yes AUTOPE THE C2 THE	D No D No D No D No D No D No D No D No	S AVAILABLE EATH? D Yes URY AT WOR I YES D NO JURY, SPECIF
To Be Completed By: MEDICAL C⊆STIFIEFE	initiated the initiated the initiated the initiated the initiation of the initiation	events reads	conflication of the body only one): and type of the body of the b	TIME OF IN TIME O	IN PERMAL IN Not prei IN Not	eath but not represent within programmer within programmer was if programmer in the	casulfing he had been a casulfing he had been a casulfing he had been a casulfine he had been a casulf	in the underlys thin 42 days of days to 1 year the past year URY (e.g., Da or Town: a cause(s) an uned at the 6 n, in my ophil F DEATH (Red	or death or death ar before des eccedent's ho d manner sis time, data, ar on, death oc n 32) (Mo/Day/Yr)	Aparlment Aparlment alact diplace, an	37. MANNI Netur Accidi Sulcic Sulcic due to the etime, data,	ER OF DEZA	34. WERE / COMPLETE /	D Yes AUTOPE THE C2 THE	D No D No D No D No D No D No D No D No	S AVAILABLE EATH? D Yes JURY AT WOR D Yes D No JURY, SPECIF
To Be Completed By: MEDICAL CISTITHER	initiated the initiated the initiated the initiated the initiation of the initiation	events reinar gi BACCO U ATHER Probab Unico Un	see CONTRI SE CONTRI SE CONTRI SE CONTRI SI SI SI SI SI SI SI SI SI SI SI SI SI S	TIME OF IN TIME O	is in Feemal Not prepared in Not prepared in Not prepared in Not prepared in Not prepared in Not prepared in Not prepared in Not prepared in Not prepared in Not prepared in Not prepared in Note in	eath but not represent within programmer within programmer was if programmer in the	castifing is a second of the s	in the underlying the	or death or death ar before des eccedent's ho d manner sis time, data, ar on, death oc n 32) (Mo/Day/Yr)	Aparlment Aparlment alact diplace, an	37. MANNI Netur Accid Sulcic Sulcic duo to the elime, data, deced deced While Back Hameric (Name	en OF DEATH AND THE MENT OF TH	34. WERE / COMPLETE /	D Yes AUTOPE THE C2 THE	D No D No D No D No D No D No D No D No	S AVAILABLE EATH? D Yes JURY AT WOR D Yes D No JURY, SPECIF
	initiated the initiated the initiated the initiation of the death of t	events recapitation of the property of the pro	SE CONTRI SE CONTRI SE CONTRI SE CONTRI SI SI SI SI SI SI SI SI SI SI SI SI SI S	TIME OF IN TIME OF IN CURRED: CURRED	D Not pre: D Pregnat D Not pre: Pregnat Not pre: Union Unio	anth but not represent within part at time of dignent, but pregnant, ith occurred at the pregnant pregnan	castifing is a castifing in the castifin	in the underlying the	or death or death ar before des eccedent's ho d manner sta time, data, ar on, death oc n 32) (MorDay/Yr) Check the b ent is o.	Aparlment Aparlment alact diplace, an	37. MANNI O Natur O Accid Sulcic Sulcic Sulcic d due to the e time, data, White O Hackford O White O Kanni O Chinos	eause(s) ar African As an Indian As an Indian As an Indian As an Indian As a fairn	34. WERE / COMPLETE /	D Yes AUTOPE THE C2 THE	D No D No D No D No D No D No D No D No	S AVAILABLE EATH? D Yes JURY AT WOR D Yes D No JURY, SPECIF
	initiated the initiated the initiated the initiation of the death of t	eventis reads BACCO U BACCO U THE READ PROBABLE FINALITY FINA	conflicant cor set control set	TIME OF IN TIME O	UMBER S2. DESCRIPTION OF PRESENTATION OF PRESENTATION CONTROLOGY DESCRIPTION OF PRESENTATION OF PRESENTATION CONTROLOGY DESCRIPTION OF PRESENTATION CONTROLOGY DESCRIPTION OF PRESENTATION CONTROLOGY DESCRIPTION OF PRESENTATION CONTROLOGY DESCRIPTION CONTROLOGY DES	auth but not represent within per the state of the state	castifing is a case of the cas	in the underlying the	or death or death ar before des eccedent's ho d manner sta time, data, ar on, death oc n 32) (MorDay/Yr) Check the b ent is o.	Aparlment Aparlment alact diplace, an	37. MANNI Netur Accidi Sulcic Sulcic Sulcic due to the etime, data, Filiphot Acan Back	cause(s) ar African Aran Indian or and the enror of the e	34. WERE / COMPLETE /	D Yes AUTOPE THE C2 THE	D No D No D No D No D No D No D No D No	S AVAILABLE EATH? D Yes JURY AT WOR D Yes D No JURY, SPECIF
	initiated the initiated the initiated the initiation of the death of t	events received and the second and t	set CONTRI SE CONTRI SE CONTRI SE CONTRI SI SI SI SI SI SI SI SI SI SI SI SI SI S	TIME OF IN TIME O	UNIO ER SE DE GO Ves Comment of the second o	ath occurred ath occurred ath occurred APLETING C. CEDENT OF boot deadth and SpenishAl, Mexican, M., Puerto Rica	castifing is a case of the cas	in the underlying the	or death or death ar before des eccedent's ho d manner sta time, data, ar on, death oc n 32) (MorDay/Yr) Check the b ent is o.	Aparlment Aparlment alact diplace, an	37. MANNI Netur Accidi Sulcic Sulcic Sulcic due to the etime, data, Filiphot Acan Back	cause(s) ar African Aran Indian or and the enror of the e	34. WERE / COMPLETE /	D Yes AUTOPE THE C2 THE	D No D No D No D No D No D No D No D No	S AVAILABLE EATH? D Yes JURY AT WOR D Yes D No JURY, SPECIF
	initiated the initiated the initiated the initiation of the death of t	events received to the property of the propert	SE CONTRI SE CONTRI SE CONTRI SI SI SI SI SI SI SI SI SI SI SI SI SI S	TIME OF IN TIME O	WHO ER CONTROL OF THE PROPERTY	ath occurred ath occurred ath occurred fon, and/or im ath occurred ath	cast year and year and twithin the city due to the death occurrence AUSE OF RNI AUSE OF RNI Hispanical Hispanical Hispanical Hispanical Hispanical Hispanical Hispanical	in the underlya	or death or death ar before des eccedent's ho d manner sta time, data, ar on, death oc n 32) (MorDay/Yr) Check the b ent is o.	Aparlment Aparlment alact diplace, an	37. MANNI Netur Accid Sulcic Sulci	cause(s) er and place, 50. F 50. F 50. F 60. F	34. WERE / COMPLETE /	D Yes AUTOPE THE C2 THE	D No D No D No D No D No D No D No D No	S AVAILABLE EATH? D Yes JURY AT WOR D Yes D No JURY, SPECIF
	initiated the initiated the initiated the initiation of the death of t	events received to the property of the propert	set CONTRI SE CONTRI SE CONTRI SE CONTRI SI SI SI SI SI SI SI SI SI SI SI SI SI S	TIME OF IN TIME O	D Not pre: D Pregnat Not pre: D Pregnat Not pre: D Unitro Unitro Unitro UURY D Unitro UURY D Unitro UURY D Unitro UURY D Vest D Yest D Yest D Yest	ath occurred ath occurred ath occurred APLETING C. CEDENT OF boot deadth and SpenishAl, Mexican, M., Puerto Rica	cast year and year and twithin the city due to the death occurrence AUSE OF RNI AUSE OF RNI Hispanical Hispanical Hispanical Hispanical Hispanical Hispanical Hispanical	in the underlya	or death or death ar before des eccedent's ho d manner sta time, data, ar on, death oc n 32) (MorDay/Yr) Check the b ent is o.	Aparlment Aparlment alact diplace, an	37. MANNI Netur Accid Sulcic Sulcic Sulcic Sulcic due to the e lime, data, While Discontinuous and accid While China Accid While Discontinuous and accid Name Accid Name	cause(s) ar and place, 50. F 10 10 10 10 10 10 10	34. WERE / COMPLETE /	D Yes Under THE C/ THE C/ Ode: NSPOD Poporator Carrier Carr	D No D No D No D No D No D No D No D No	S AVAILABLE EATH? D Yes IURY AT WOR D Yes D No JURY, SPECIF
To Be Completed by: FLINGFAL DIRECTOR MEDICAL CESTIFIER	initiated the initiated the initiated the initiated the initiation of the death of	events reinar gi BACCO U ATHER Probab Unico Un	conflication of conflication o	TIME OF IN TIME OF IN Test of my tender COURNED: COU	D Not pre: D Pregnat Not pre: D Pregnat Not pre: D Unitro Unitro Unitro UURY D Unitro UURY D Unitro UURY D Unitro UURY D Vest D Yest D Yest D Yest	ath occurred ath o	cast year and year and twithin the city due to the death occurrence AUSE OF RNI AUSE OF RNI Hispanical Hispanical Hispanical Hispanical Hispanical Hispanical Hispanical	in the underlya	or death or death ar before des eccedent's ho d manner sta time, data, ar on, death oc n 32) (MorDay/Yr) Check the b ent is o.	Aparlment Aparlment alact diplace, an	37. MANNI Netur Accid Sulcic Sulcic Sulcic Sulcic due to the e lime, data, While Discontinuous and accid While China Accid While Discontinuous and accid Name Accid Name	cause(e) ar and place, for and place, for an arbitrary of the consideration of the consideration of the c	34. WERE / COMPLETE /	D Yes Under THE C/ THE C/ Ode: NSPOD Poporator Carrier Carr	D No D No D No D No D No D No D No D No	S AVAILABLE EATH? D Yes JURY AT WOR D Yes D No JURY, SPECIF
	initiated the initiated the initiated the initiated the initiation of the death of	events reinar gi BACCO U ATHER Probab Unico Un	SE CONTRI SE CONTRI SE CONTRI SI SI SI SI SI SI SI SI SI SI SI SI SI S	TIME OF IN TIME OF IN Test of my tender COURNED: COU	D Not pre: D Pregnat Not pre: D Pregnat Not pre: D Unitro Unitro Unitro UURY D Unitro UURY D Unitro UURY D Unitro UURY D Vest D Yest D Yest D Yest	ath occurred ath o	cast year and year and twithin the city due to the death occurrence AUSE OF RNI AUSE OF RNI Hispanical Hispanical Hispanical Hispanical Hispanical Hispanical Hispanical	in the underlya	or death or death ar before des eccedent's ho d manner sta time, data, ar on, death oc n 32) (MorDay/Yr) Check the b ent is o.	Aparlment Aparlment ated diplace, an	37. MANNI Netur Accid Sulcic Sulcic Sulcic Sulcic due to the e lime, data, While Discontinuous and accid While China Accid While Discontinuous and accid Name Accid Name	cause(s) ar and place, 50. F 10 10 10 10 10 10 10	34. WERE / COMPLETE /	D Yes Under THE C/ THE C/ Ode: NSPOD Poporator Carrier Carr	D No D No D No D No D No D No D No D No	S AVAILABLE EATH? D Yes JURY AT WOR D Yes D No JURY, SPECIF

C. DEFINITIONS

The terms defined in this section are used throughout the manual.

A reported sequence----- two or more conditions on successive lines in Part I, each condition being an acceptable cause of the one on

the line immediately above it.

Accident in medical care ----- a misadventure or poisoning occurring during surgery

or other medical care.

Causation table (Table D)----- contains address codes and subaddress codes that

indicate an acceptable causal relationship (reported sequence). Table D is in Part 2c Instruction Manual.

Combination code----- a third code which is the result of the merging of two

or more codes.

Conflict in linkage----- when the selected underlying cause links concurrently

"with" or in "due to" position with two or more

conditions.

Contributory cause----- any cause of death that is neither the direct,

intervening, originating antecedent nor underlying is a

contributory cause of death.

Direct cause of death----- also known as terminal cause of death, is the condition

entered on line I(a) in Part I. If the certifier has entered more than one condition on line I(a), these terms apply to the first one. In the selection rules themselves, the direct cause is often referred to as the condition first

entered on the certificate.

Direct sequel----- a condition which is documented as one of the **most**

frequent manifestations, consequences, or

complications of another condition.

"Due to" position----- when there are entries on more than one line in Part I

with only one entity on the lowest used line in Part I, the single entity on the lowest used line is considered to be in a "due to" position of all entries entered above it. When there are entries on more than one line in Part I, each entity on the lower of two lines is considered to be in a "due to" position of each entity

on the next higher line.

Section I - C. Definitions

Entity	a diagnostic term or condition entered on the certificate of death that constitutes a codable entry.
Error in medical care	a misadventure or poisoning occurring during surgery or other medical care.
Further linkage	another step in the linkage process which must be made to conform with the Classification after one or more linkages have been made.
Intervening cause	any causes between the originating antecedent cause and the direct cause of death are called intervening causes.
Late maternal death	the death of a woman from direct or indirect obstetric causes more than 42 days but less than one year after termination of pregnancy.
Maternal death	the death of any woman while pregnant or within 42 days (less than 43 days) of termination of pregnancy, irrespective of the duration and the site of the pregnancy, from any cause related to or aggravated by the pregnancy or its management but not from accidental or incidental causes.
Modification table (Table E)	contains address codes and subaddress codes that are used with Selection Rule 3 and Modification Rules A, C, and D. Table E is in Part 2c Instruction Manual.
Multiple one-term entity	a diagnostic entity consisting of two or more words together on a line for which the Classification does not provide a single code for the entire entity but does provide a single code for each of the components of the diagnostic entity.
One-term entity	a diagnostic entity that is classifiable to a single ICD-10 code. It can be one word or more than one word.

Originating antecedent cause	this term designates the condition entered on the lowest used line in Part I, or, if the certificate has not been filled out correctly, the condition that the certifier should have reported there. The originating antecedent cause is, from a medical point of view, the starting point of the train of events that eventually caused the death.
Preference code	a code which has priority over other code(s) which may also qualify as a combination code.
Perinatal period	the period which commences at 22 completed weeks (154 days) of gestation (the time when birth weight is normally 500 g), and ends seven (7) completed days after birth.
Properly positioned	condition(s) placed in an appropriate order to form a sequence of events.
Selected underlying cause of death	a condition which is chosen either temporarily or finally by the application of an international selection rule.
Sequence	two or more conditions entered on successive lines of Part I, each condition being an acceptable cause of the one entered on the line above it.
Trivial condition	a condition which will not of itself cause death. The trivial conditions are listed in Part 2c Instruction Manual in Table H.
TUC	NCHS abbreviation for tentative underlying cause. This is the same as the originating antecedent cause.
Underlying cause of death	the disease or injury which initiated the train of morbid events leading directly to death or the circumstances of the accident or violence which produced the fatal injury.

D. CREATED CODES

To facilitate automated data processing, the following ICD-10 codes have been amended for use in coding and processing the multiple cause data. Special five-character subcategories are for use in coding and processing the multiple cause data; however, they will not appear in official tabulations. When a created code is selected as the underlying cause it must be converted to its official ICD-10 code using Appendix B.

A169 Respiratory tuberculosis, unspecified

Excludes: Any term indexed to A169 not qualified as respiratory

or pulmonary (A1690)

*A1690 Tuberculosis NOS

Includes: Any term indexed to A169 not qualified as

respiratory or pulmonary

E039 Hypothyroidism, unspecified

Excludes: Any term indexed to E039 qualified as advanced, grave, severe, or

with a similar qualifier (E0390)

*E0390 Advanced hypothyroidism

Grave hypothyroidism Severe hypothyroidism

Includes: Any term indexed to E039 qualified as advanced, grave,

severe, or with a similar qualifier

G122 Motor neuron disease

Excludes: Any term indexed to G122 qualified as advanced, grave, severe, or

with a similar qualifier (G1220)

*G1220 Advanced motor neuron disease

Grave motor neuron disease Severe motor neuron disease

Includes: Any term indexed to G122 qualified as advanced, grave,

severe, or with a similar qualifier

G20 Parkinson's disease

Excludes: Any term indexed to G20 qualified as advanced, grave, severe, or

with a similar qualifier (G2000)

*G2000 Advanced Parkinson's disease

Grave Parkinson's disease Severe Parkinson's disease

Includes: Any term indexed to G20 qualified as advanced,

grave, severe, or with a similar qualifier

I219 Acute myocardial infarction, unspecified

Excludes: Embolism of any site classified to I219

*I2190 Embolism cardiac, heart, myocardium or a synonymous site

Includes: Embolism of any site classified to I219

I420 Dilated cardiomyopathy

Excludes: Any term indexed to I420 qualified as familial, idiopathic,

or primary (I4200)

*I4200 Familial dilated cardiomyopathy

Idiopathic dilated cardiomyopathy Primary dilated cardiomyopathy

Includes: Any term indexed to I420 qualified as familial,

idiopathic, or primary

I421 Obstructive hypertrophic cardiomyopathy

Excludes: Any term indexed to I421 qualified as familial, idiopathic,

or primary (I4210)

*I4210 Familial obstructive hypertrophic cardiomyopathy

Idiopathic obstructive hypertrophic cardiomyopathy Primary obstructive hypertrophic cardiomyopathy

Includes: Any term indexed to I421 qualified as familial,

idiopathic, or primary

I422 Other hypertrophic cardiomyopathy

Excludes: Any term indexed to I422 qualified as familial, idiopathic,

or primary (I4220)

*I4220 Familial other hypertrophic cardiomyopathy

Idiopathic other hypertrophic cardiomyopathy Primary other hypertrophic cardiomyopathy

Includes: Any term indexed to I422 qualified as familial,

idiopathic, or primary

I425 Other restrictive cardiomyopathy

Excludes: Any term indexed to I425 qualified as familial, idiopathic,

or primary (I4250)

*I4250 Familial other restrictive cardiomyopathy

Idiopathic other restrictive cardiomyopathy Primary other restrictive cardiomyopathy

Includes: Any term indexed to I425 qualified as familial,

idiopathic, or primary

I428 Other cardiomyopathies

Excludes: Any term indexed to I428 qualified as familial, idiopathic,

or primary (I4280)

*I4280 Familial other cardiomyopathies

Idiopathic other cardiomyopathies Primary other cardiomyopathies

Includes: Any term indexed to I428 qualified as familial,

idiopathic, or primary

I429 Cardiomyopathy, unspecified

Excludes: Any term indexed to I429 qualified as familial, idiopathic,

or primary (I4290)

*I4290 Familial cardiomyopathy

Idiopathic cardiomyopathy Primary cardiomyopathy

Includes: Any term indexed to I429 qualified as familial,

idiopathic, or primary

I500 Congestive heart failure

Excludes: Any term indexed to I500 qualified as advanced, grave, severe, or

with a similar qualifier (I5000)

*I5000 Advanced congestive heart failure

Grave congestive heart failure Severe congestive heart failure

Includes: Any term indexed to I500 qualified as advanced, grave,

severe, or with a similar qualifier

I514 Myocarditis, unspecified

Excludes: Any item indexed to I514 qualified as

arteriosclerotic (I5140)

*I5140 Arteriosclerotic myocarditis

Includes: Any term indexed to I514 qualified as

arteriosclerotic

I515 Myocardial degeneration

Excludes: Any term indexed to I515 qualified as

arteriosclerotic (I5150)

*I5150 Arteriosclerotic myocardial degeneration

Includes: Any term indexed to I515 qualified as

arteriosclerotic

I600 Subarachnoid hemorrhage from carotid siphon and bifurcation

Excludes: Ruptured carotid aneurysm (into brain) (I6000)

*I6000 Ruptured carotid aneurysm (into brain)

I606 Subarachnoid hemorrhage from other intracranial arteries

Excludes: Ruptured aneurysm (congenital) circle of Willis (I6060)

*I6060 Ruptured aneurysm (congenital) circle of Willis

I607 Subarachnoid hemorrhage from intracranial artery, unspecified

Excludes: Ruptured berry aneurysm (congenital) brain (I6070)

Ruptured miliary aneurysm (I6070)

*I6070 Ruptured berry aneurysm (congenital) brain

Ruptured miliary aneurysm

I608 Other subarachnoid hemorrhage

Excludes: Ruptured aneurysm brain meninges (I6080)

Ruptured arteriovenous aneurysm (congenital) brain (I6080)

Ruptured (congenital) arteriovenous aneurysm cavernous sinus I6080)

*I6080 Ruptured aneurysm brain meninges

Ruptured arteriovenous aneurysm (congenital) brain

Ruptured (congenital) arteriovenous aneurysm cavernous sinus

I609 Subarachnoid hemorrhage, unspecified

Excludes: Ruptured arteriosclerotic cerebral aneurysm (I6090)

Ruptured (congenital) cerebral aneurysm NOS (I6090)

Ruptured mycotic brain aneurysm (I6090)

*I6090 Ruptured arteriosclerotic cerebral aneurysm

Ruptured (congenital) cerebral aneurysm NOS

Ruptured mycotic brain aneurysm

Intracerebral hemorrhage in hemisphere, subcortical

Excludes: Any term indexed to I610 qualified as bilateral, multiple, or similar

term¹ (I6100)

*I6100 Bilateral, multiple [or similar term¹] intracerebral hemorrhages in

hemisphere, subcortical

Includes: Any term indexed to I610 qualified as bilateral, multiple,

or similar term¹

I611 Intracerebral hemorrhage in hemisphere, cortical

Excludes: Any term indexed to I611 qualified as bilateral, multiple,

or similar term 1 (I6110)

*I6110 Bilateral, multiple [or similar term¹] intracerebral hemorrhages in

hemisphere, cortical

Includes: Any term indexed to I611 qualified as bilateral,

multiple, or similar term¹

16

¹ Similar terms include modifiers such as many, numerous, recurrent, repeated, serial, series, or several.

I612 Intracerebral hemorrhage in hemisphere, unspecified

Excludes: Any term indexed to I612 qualified as bilateral,

multiple, or similar term $(16120)^{1}$

*I6120 Bilateral, multiple [or similar term¹] intracerebral hemorrhages,

unspecified

Includes: Any term indexed to I612 qualified as bilateral,

multiple, or similar term¹

Intracerebral hemorrhage in brain stem

Excludes: Any term indexed to I613 qualified as bilateral,

multiple, or similar term 1 (I6130)

*I6130 Bilateral, multiple [or similar term¹] intracerebral hemorrhages in

brain stem

Includes: Any term indexed to I613 qualified as bilateral,

multiple, or similar term¹

Intracerebral hemorrhage in cerebellum

Excludes: Any term indexed to I614 qualified as bilateral,

multiple, or similar term 1 (I6140)

*I6140 Bilateral, multiple [or similar term¹] intracerebral hemorrhages

in cerebellum

Includes: Any term indexed to I614 qualified as bilateral,

multiple, or similar term¹

Intracerebral hemorrhage, intraventricular

Excludes: Any term indexed to I615 qualified as bilateral,

multiple, or similar term 1 (I6150)

*I6150 Bilateral, multiple [or similar term¹] intracerebral hemorrhages.

intraventricular

Includes: Any term indexed to I615 qualified as bilateral,

multiple, or similar term¹

I618 Other intracerebral hemorrhage

Excludes: Any term indexed to I618 qualified as bilateral,

multiple, or similar term 1 (I6180)

*I6180 Bilateral, multiple [or similar term¹] other intracerebral hemorrhages

Includes: Any term indexed to I618 qualified as bilateral,

multiple, or similar term $\frac{1}{2}$

¹ Similar terms include modifiers such as many, numerous, recurrent, repeated, serial, series, or several.

17

I619 Intracerebral hemorrhage, unspecified

Excludes: Any term indexed to I619 qualified as bilateral,

multiple, or similar term $\frac{1}{2}$ (I6190)

Bilateral, multiple [or similar term¹] intracerebral hemorrhages, *I6190

unspecified

Includes: Any term indexed to I619 qualified bilateral,

multiple, or similar term $\frac{1}{2}$

I630 Cerebral infarction due to thrombosis of precerebral arteries

Excludes: Any term indexed to I630 qualified as bilateral,

multiple, or similar term 1 (I6300)

*I6300 Cerebral infarction due to bilateral, multiple [or similar term¹]

thrombi of precerebral arteries

Includes: Any term indexed to I630 qualified as bilateral,

multiple, or similar term $\frac{1}{2}$

I631 Cerebral infarction due to embolism of precerebral arteries

Excludes: Any term indexed to I631 qualified as bilateral,

multiple, or similar term 1 (I6310)

*I6310 Cerebral infarction due to bilateral, multiple [or similar term¹]

emboli of precerebral arteries

Includes: Any term indexed to I631 qualified as bilateral,

multiple, or similar term¹

I632 Cerebral infarction due to unspecified occlusion or stenosis of precerebral

Excludes: Any term indexed to I632 qualified as bilateral,

multiple, or similar term $\frac{1}{2}$ (I6320)

Cerebral infarction due to bilateral, multiple [or similar term¹] *16320

unspecified occlusions or stenosis of precerebral arteries

Includes: Any term indexed to I632 qualified as bilateral, multiple,

or similar term¹

I633 Cerebral infarction due to thrombosis of cerebral arteries

Excludes: Any term indexed to I633 qualified as bilateral,

multiple, or similar term¹ (I6330)

Cerebral infarction due to bilateral, multiple [or similar term¹] *I6330

thrombi of cerebral arteries

Includes: Any term indexed to I633 qualified as bilateral,

multiple, or similar term¹

¹ Similar terms include modifiers such as many, numerous, recurrent, repeated, serial, series, or several. 18

I634 Cerebral infarction due to embolism of cerebral arteries

Excludes: Any term indexed to I634 qualified as bilateral,

multiple, or similar term 1 (I6340)

*I6340 Cerebral infarction due to bilateral, multiple [or similar term¹]

emboli of cerebral arteries

Includes: Any term indexed to I634 qualified as bilateral,

multiple, or similar term¹

I635 Cerebral infarction due to unspecified occlusion or stenosis of cerebral arteries

Excludes: Any term indexed to I635 qualified as bilateral, multiple, or similar term¹ (I6350)

*I6350 Cerebral infarction due to bilateral, multiple [or similar term¹]

unspecified occlusions or stenosis of cerebral arteries

Includes: Any term indexed to I635 qualified as bilateral,

multiple, or similar term¹

I636 Cerebral infarction due to cerebral venous thrombosis, nonpyogenic

Excludes: Any term indexed to I636 qualified as bilateral,

multiple, or similar term 1 (I6360)

*I6360 Cerebral infarction due to bilateral, multiple [or similar term¹]

cerebral venous thrombi, nonpyogenic

Includes: Any term indexed to I636 qualified as bilateral,

multiple, or similar term $\frac{1}{2}$

I638 Other cerebral infarction

Excludes: Any term indexed to I638 qualified as bilateral,

multiple, or similar term 1 (I6380)

*I6380 Bilateral, multiple [or similar term¹] other cerebral infarctions

Includes: Any term indexed to I638 qualified bilateral,

multiple, or similar term¹

I639 Cerebral infarction, unspecified

Excludes: Any term indexed to I639 qualified as bilateral,

multiple, or similar term $\frac{1}{2}$ (I6390)

*I6390 Bilateral, multiple [or similar term¹] cerebral infarctions, unspecified

Includes: Any term indexed to I639 qualified as bilateral,

multiple, or similar term¹

¹ Similar terms include modifiers such as many, numerous, recurrent, repeated, serial, series, or several

19

I64 Stroke, not specified as hemorrhage or infarction **Excludes:** Any term indexed to I64 qualified as bilateral, multiple, or similar term $\frac{1}{2}$ (I6400) Bilateral, multiple [or similar term¹] strokes, not specified as *16400 hemorrhage or infarction **Includes:** Any term indexed to I64 qualified as bilateral, multiple, or similar term¹ I691 Sequelae of intracerebral hemorrhage **Excludes:** Any term indexed to I691 qualified as bilateral, multiple, or similar term 1 (I6910) *I6910 Sequela of bilateral, multiple [or similar term¹] intracerebral hemorrhages Includes: Any term indexed to I691 qualified as bilateral, multiple, or similar term¹ 1693 Sequelae of cerebral infarction **Excludes:** Any term indexed to I693 qualified as bilateral, multiple, or similar term¹ (I6930) *I6930 Sequela of bilateral, multiple [or similar term¹] cerebral infarctions **Includes:** Any term indexed to I693 qualified as bilateral. multiple, or similar term¹ I694 Sequelae of stroke, not specified as hemorrhage or infarction **Excludes:** Any term indexed to I694 qualified as bilateral, multiple, or similar term¹ (I6940) Sequela of bilateral, multiple [or similar term¹] strokes, not specified *I6940 as hemorrhage or infarction **Includes:** Any term indexed to I694 qualified as bilateral, multiple, or similar term¹ J101 Influenza with other respiratory manifestations, influenza virus identified **Excludes:** Influenza, flu, grippe (viral), influenza virus identified (without specified manifestations) (J1010) Influenza, flu, grippe (viral), influenza virus identified (without *J1010 specified manifestations) J111 Influenza with other respiratory manifestations, virus not identified **Excludes:** Influenza, flu, grippe (viral), influenza virus not identified (without specified manifestations) (J1110) *J1110 Influenza, flu, grippe (viral), influenza virus not identified (without specified manifestations)

Similar terms include modifiers such as many, numerous, recurrent, repeated, serial, series, or several 20 2a January 2011

J849 Interstitial pulmonary disease, unspecified **Excludes:** Interstitial pneumonia, not elsewhere classified (J8490) *J8490 Interstitial pneumonia, not elsewhere classified J984 Other disorders of lung **Excludes:** Lung disease (acute) (chronic) NOS (J9840) *J9840 Lung disease (acute) (chronic) NOS K319 Disease of stomach and duodenum, unspecified **Excludes:** Disease, stomach NOS (K3190) Lesion, stomach NOS (K3190) *K3190 Disease, stomach NOS Lesion, stomach NOS Acute vascular disorders of intestine K550 **Excludes:** Any term indexed to K550 qualified as embolic (K5500) Acute embolic vascular disorders of intestine *K5500 **Includes:** Any term indexed to K550 qualified as embolic K631 Perforation of intestine (nontraumatic) **Excludes:** Intestinal penetration, unspecified part (K6310) Intestinal perforation, unspecified part (K6310) Intestinal rupture, unspecified part (K6310) Intestinal penetration, unspecified part *K6310 Intestinal perforation, unspecified part Intestinal rupture, unspecified part K720 Acute and subacute hepatic failure **Excludes:** Acute hepatic failure (K7200) *K7200 Acute hepatic failure K721 Chronic hepatic failure **Excludes:** Chronic hepatic failure (K7210) *K7210 Chronic hepatic failure K729 Hepatic failure, unspecified

Excludes: Hepatic failure (K7290) Hepatic failure

*K7290

M199 Arthrosis, unspecified

Excludes: Any term indexed to M199 qualified as advanced, grave, severe, or

with a similar qualifier (M1990)

*M1990 Advanced arthrosis

Grave arthrosis Severe arthrosis

Includes: Any term indexed to M199 qualified as advanced,

grave, severe, or with a similar qualifier

Q278 Other specified congenital malformations of peripheral vascular system

Excludes: Congenital aneurysm (peripheral) (Q2780)

*Q2780 Congenital aneurysm (peripheral)

Q282 Arteriovenous malformation of cerebral vessels

Excludes: Congenital arteriovenous cerebral aneurysm (nonruptured) (Q2820)

*Q2820 Congenital arteriovenous cerebral aneurysm (nonruptured)

Q283 Other malformations of cerebral vessels

Excludes: Congenital cerebral aneurysm (nonruptured) (Q2830)

*Q2830 Congenital cerebral aneurysm (nonruptured)

R58 Hemorrhage, not elsewhere classified

Excludes: Hemorrhage of unspecified site (R5800)

*R5800 Hemorrhage of unspecified site

R99 Other ill-defined and unspecified causes of mortality

Excludes: Cause unknown (R97)

*R97 Cause unknown

SECTION II PROCEDURES FOR SELECTION OF THE UNDERLYING CAUSE OF DEATH FOR MORTALITY TABULATION

The following are the international rules for selecting the underlying cause of death for mortality tabulation. Some examples have been omitted and additional examples and explanations presented.

When only one cause of death is reported, this cause is used for tabulation.

When more than one cause of death is recorded, the first step in selecting the underlying cause is to determine the originating antecedent cause by application of the General Principle or of Selection Rules 1, 2 and 3.

In some circumstances, the ICD allows the originating cause to be superseded by one more suitable for expressing the underlying cause in tabulation. For example, there are some categories for combinations of conditions, or there may be overriding epidemiological reasons for giving precedence to other conditions on the certificate.

The next step, therefore, is to determine whether one or more of the Modification Rules A to F, which deal with the above situations, apply. The resultant code number for tabulation is that of the underlying cause.

Where the originating antecedent cause is an injury or other effect of an external cause classified to Chapter XIX, the circumstances that gave rise to that condition should be selected as the underlying cause for tabulation and coded to V01-Y89.

Rules for selection of the originating antecedent cause

Sequence

The term "sequence" refers to two or more conditions entered on successive lines of Part I, each condition being an acceptable cause of the one entered on the line above it.

- I (a) Bleeding of esophageal varices
 - (b) Portal hypertension
 - (c) Liver cirrhosis
 - (d) Hepatitis B

If there is more than one cause of death on a line of the certificate, it is possible to have more than one reported sequence. In the following example, four sequences are reported:

- I (a) Coma
 - (b) Myocardial infarction and cerebrovascular accident
 - (c) Atherosclerosis hypertension

The sequences are:

coma due to myocardial infarction due to atherosclerosis coma due to cerebrovascular accident due to atherosclerosis coma due to myocardial infarction due to hypertension coma due to cerebrovascular accident due to hypertension

General Principle

The General Principle states that when more than one condition is entered on the certificate, the condition entered alone on the lowest used line of Part I should be selected only if it could have given rise to all the conditions entered above it.

Selection Rules:

- Rule 1. If the General Principle does not apply and there is a reported sequence terminating in the condition first entered on the certificate, select the originating cause of this sequence. If there is more than one sequence terminating in the condition mentioned first, select the originating cause of the first-mentioned sequence.
- <u>Rule 2.</u> If there is no reported sequence terminating in the condition first entered on the certificate, select this first-mentioned condition.
- Rule 3. If the condition selected by the General Principle or by Rule 1 or Rule 2 is obviously a direct consequence of another reported condition, whether in Part I or Part II, select this primary condition.

Some considerations on selection rules:

In a properly completed certificate, the originating antecedent cause will have been entered alone on the lowest used line of Part I and the conditions, if any, that arose as a consequence of this initial cause will have been entered above it, one condition to a line in ascending causal order.

- I (a) Uremia
 - (b) Hydronephrosis
 - (c) Retention of urine
 - (d) Hypertrophy of prostate
- I (a) Bronchopneumonia
 - (b) Chronic bronchitis
- II Chronic myocarditis

In a properly completed certificate the General Principle will apply. However, even if the certificate has not been properly completed, the General Principle may still apply provided that the condition entered alone on the lowest used line of Part I could have given rise to all the conditions above it, even though the conditions entered above it have not been entered in the correct causal order.

I (a) Generalized metastases 5 weeks
(b) Bronchopneumonia 3 days
(c) Lung cancer 11 months

The General Principle does not apply when more than one condition has been entered on the lowest used line of Part I, or if the single condition entered could not have given rise to all the conditions entered above it. Guidance on the acceptability of different sequences is given at the end of the rules, but it should be borne in mind that the medical

certifier's statement reflects an informed opinion about the conditions leading to death and about their interrelationships, and should not be disregarded lightly.

Where the General Principle cannot be applied, clarification of the certificate should be sought from the certifier whenever possible, since the selection rules are somewhat arbitrary and may not always lead to a satisfactory selection of the underlying cause. Where further clarification cannot be obtained, however, the selection rules must be applied. Rule 1 is applicable only if there is a reported sequence, terminating in the condition first entered on the certificate. If such a sequence is not found, Rule 2 applies and the first-entered condition is selected.

The condition selected by the above rules may, however, be an obvious consequence of another condition that was not reported in a correct causal relationship with it; e.g., in Part II or on the same line in Part I. If so, Rule 3 applies and the originating primary condition is selected. It applies, however, only when there is no doubt about the causal relationship between the two conditions; it is not sufficient that a causal relationship between them would have been accepted if the certifier had reported it.

Examples of the General Principle and Selection Rules

General Principle

When more than one condition is entered on the certificate, select the condition entered alone on the lowest used line of Part I only if it could have given rise to all the conditions entered above it.

Interpretations and Examples

The General Principle is the rule under which the certifier's report is accepted using the following criteria in the order stated:

A. One condition is entered on the lowest used line and all the conditions entered above it must be entered in a "reported sequence" and there must be only one condition per line.

			Codes for Record
(a)	Cerebral hemorrhage	1 mo	I619
(b)	Nephritis	6 mos	N059
(c)	Cirrhosis of liver	2 yrs	K746
	(b)	(a) Cerebral hemorrhage(b) Nephritis(c) Cirrhosis of liver	(b) Nephritis 6 mos

<u>Select</u> cirrhosis of liver. This is a reported sequence. Each condition on the successive lines in Part I is an acceptable cause of the one entered on the line above it. The sequence is cerebral hemorrhage due to nephritis due to cirrhosis of liver.

B. Or it must be probable that the condition reported alone on the lowest used line could have given rise to all the conditions entered above it.

		Codes for Record
I (a) Apoplexy with pneumonia	8 days	I64 J189
(b)		
(c) Diabetes	3 yrs	E149
II Myocarditis	-	I514

<u>Select</u> diabetes. Diabetes can give rise to both conditions reported on I(a). Apoplexy is due to diabetes and pneumonia is due to diabetes.

		Codes for Record
I (a) Congestive heart failure	1 yr	I500
(b) Cerebral hemorrhage	2 days	I619
(c) Chronic alcoholism	_	F102
II Large bowel obstruction		K566

<u>Select</u> chronic alcoholism. It is not necessary for the conditions on (a) and (b) to be causally related since the condition entered alone on (c) can give rise to both conditions. Congestive heart failure is due to chronic alcoholism and cerebral hemorrhage is due to chronic alcoholism.

Rule 1. Reported sequence terminating in the condition first entered on the certificate

If the General Principle does not apply and there is a reported sequence terminating in the condition first entered on the certificate, select the originating cause of this sequence. If there is more than one sequence terminating in the condition mentioned first, select the originating cause of the first-mentioned sequence.

<u>Interpretations and Examples</u>

			Codes for Record
I	(a)	Pulmonary embolism	I269
	(b)	Arteriosclerotic heart disease	I251
	(c)	Influenza	J1110

<u>Select</u> arteriosclerotic heart disease (ASHD). The General Principle is not applicable because influenza cannot cause ASHD. The reported sequence terminating in the condition first entered on the certificate is pulmonary embolism due to arteriosclerotic heart disease.

	Codes for Record
I (a) Bronchopneumonia	J180
(b) Cerebral infarction and	I639 I119
hypertensive heart disease	

<u>Select</u> cerebral infarction. The General Principle is not applicable since there are two conditions on the lowest used line in Part I. There are two reported sequences terminating in the condition first entered on the certificate; bronchopneumonia due to cerebral infarction, and bronchopneumonia due to hypertensive heart disease. The originating cause of the first-mentioned sequence is selected.

			Codes	for Rec	ord
I	(a)	Cerebral hemorrhage & hypostatic	I619	J182	
	(b)	pneumonia			
	(c)	Prostate hypertrophy, diabetes	N40	E149	

<u>Select</u> diabetes. The General Principle is not applicable since there are two conditions on the lowest used line. Cerebral hemorrhage is not due to prostate hypertrophy; therefore, diabetes is selected by Rule 1.

Rule 2. No reported sequence terminating in the condition first entered on the certificate

If there is no reported sequence terminating in the condition first entered on the certificate, select this first-mentioned condition.

<u>Interpretations and Examples</u>

	Codes for Record
I (a) Pernicious anemia and gangrene of foot	D510 R02
(b) Atherosclerosis	I709

<u>Select</u> pernicious anemia. Neither the General Principle nor Rule 1 is applicable. Pernicious anemia due to atherosclerosis is not an acceptable sequence. There is a reported sequence, gangrene of foot due to atherosclerosis, but does not terminate in the condition first entered on the certificate.

I (a) Rheumatic and atherosclerotic heart disease Codes for Record I099 I251

<u>Select</u> rheumatic heart disease. There is no reported sequence; both conditions are on the same line.

		Codes for Record
I	(a) Coronary occlusion	I219
	(b) Cerebrovascular disease	I679
	(c) HCVD, chronic bronchitis	I119 J42

<u>Select</u> coronary occlusion. Neither the General Principle nor Rule 1 is applicable. Since cerebrovascular disease is an unacceptable cause of coronary occlusion, or any other ischemic heart disease, there is no reported sequence terminating in the condition first entered on the certificate.

Rule 3. Direct sequel

If the condition selected by the General Principle or by Rule 1 or Rule 2 is obviously a direct consequence of another reported condition, whether in Part I or Part II, select this primary condition.

Abbreviations

The following abbreviations are used to identify different types of direct sequel code relationships:

DS: (Direct sequel) When the tentative underlying cause is considered a direct sequel of another condition on the certificate in Part I (must be on same or lower line as tentative underlying cause) or Part II, and the code for the other condition is preferred over the code for the tentative underlying cause.

DSC: (Direct sequel combination) When the tentative underlying cause is considered a direct sequel of another condition on the certificate in Part I (must be on same or lower line as tentative underlying cause) or Part II, and the codes for the tentative underlying cause and the other condition combine into a third code.

Assumed direct consequences of another condition

Kaposi's sarcoma, Burkitt's tumor and any other malignant neoplasm of lymphoid, hematopoietic, and related tissue, classifiable to C46.- or C81-C96, should be considered to be a direct consequence of HIV disease, where this is reported. No such assumption should be made for other types of malignant neoplasm.

Any infectious disease classifiable to A000-A310, A318-A427, A429-A599, A601-A70, A748-B001, B003-B004, B007, B009-B069, B080, B082-B085, B09-B199, B250-B279, B330-B349, B370-B49, B580-B64, B99 or J12-J18 should be considered to be a direct consequence of reported HIV disease.

Heart failure (I50.-) and unspecified heart disease (I519) should be considered an obvious consequence of other heart conditions.

Pulmonary edema (J81) should be considered an obvious consequence of heart disease (including pulmonary heart disease); of conditions affecting the lung parenchyma, such as lung infections, aspiration and inhalation, respiratory distress syndrome, high altitude, and circulating toxins; of conditions causing fluid overload, such as renal failure and hypoalbuminemia; and of congenital anomalies affecting the pulmonary circulation, such as congenital stenosis of pulmonary veins.

Lobar pneumonia, unspecified (J18.1) should be considered an obvious consequence of dependence syndrome due to use of alcohol (F10.2). Pneumonia in J12-J18 should be considered an obvious consequence of conditions that impair the immune system. Pneumonia in J150-J156, J158-J159, J168, J180 and J182-J189 should be assumed to be an obvious consequence of wasting diseases (such as malignant neoplasm and malnutrition) and diseases causing paralysis (such as cerebral hemorrhage or thrombosis), as well as serious respiratory conditions, communicable diseases, and serious injuries. Pneumonia in J150-J156, J158-J159, J168, J180, J182-J189, J690, and J698 should be considered an obvious consequence of conditions that affect the process of swallowing. Pneumonia in J18.- (except lobar pneumonia) reported with immobility or reduced mobility should be coded to J18.2. Other common secondary conditions (such as pulmonary embolism, decubitus ulcer, and cystitis) should be considered an obvious consequence of wasting diseases (such as malignant neoplasm and malnutrition) and diseases causing paralysis (such as cerebral hemorrhage or thrombosis) as well as communicable diseases, and serious injuries. However, such secondary conditions should not be considered an obvious consequence of respiratory conditions.

Acidosis (E87.2); Other specified metabolic disorders (E88.8); Other mononeuropathies (G58.-); Polyneuropathy, unspecified (G62.9); Other disorders of peripheral nervous system (G64); amyotrophy, not otherwise specified, in Other primary disorders of muscles (G71.8), Disorder of autonomic nervous system, unspecified (G90.9), and Neuralgia and neuritis, unspecified (M79.2); Iridocyclitis (H20.9); Cataract, unspecified (H26.9); Chorioretinal inflammation, unspecified (H30.9); Retinal vascular occlusions (H34.-); Background retinopathy and retinal vascular changes (H35.0); Other proliferative retinopathy (H35.2); Retinal haemorrhage (H35.6); Retinal disorder, unspecified (H35.9); Peripheral vascular disease, unspecified (I73.9); Atherosclerosis of arteries of extremities (I70.2); Necrobiosis lipoidica (L92.1); Ulcer of lower limb (L97); Arthritis, unspecified (M13.9); Nephrotic syndrome (N03- N05); Chronic kidney disease (N18.-); Unspecified kidney failure (N19); Unspecified contracted kidney (N26); renal disease in Disorder of kidney and ureter, unspecified (N28.9); Persistent proteinuria, unspecified (N39.1); Gangrene, not elsewhere classified (R02); Coma, unspecified (R40.2); and Other specified abnormal findings of blood chemistry (R79.8) for acetonemia, azotemia, and related conditions should be considered an obvious consequence of Diabetes mellitus (E10-E14).

Embolism (any site) or any disease described or qualified as "embolic" may be assumed to be a direct consequence of venous thrombosis, phlebitis or thrombophlebitis, valvular heart disease, childbirth or any operation. However, there must be a clear route from the place where the thrombus formed and the place of the embolism. Thus, venous thrombosis or thrombophlebitis may cause pulmonary embolism. Thrombi that form in the left side of the heart (for example on mitral or aortic valves), or are due to atrial fibrillations, may cause embolism to the arteries of the body circulation. Similarly, thrombi that form around the right side heart valves (tricuspid and pulmonary valves) may give rise to embolism in the pulmonary arteries. Also, thrombi that form in the left side of the heart could pass to the right side if a cardiac septal defect is present. Arterial embolism in the systemic circulation should be considered an obvious consequence of artrial fibrillation.

When pulmonary embolism is reported due to atrial fibrillation, the sequence should be accepted. However, pulmonary embolism should not be considered an obvious consequence of atrial fibrillation.

Dementia without a mention of specified cause, should be considered a consequence of conditions that typically involve irreversible brain damage. However, when a specified cause is given, only a condition that may lead to irreversible brain damage should be accepted as cause of the dementia, even if irreversible brain damage is not a typical feature of the condition.

Any disease described as secondary should be assumed to be a direct consequence of the most probable primary cause entered on the certificate.

Secondary or unspecified anemia, malnutrition, marasmus or cachexia may be assumed to be a consequence of any malignant neoplasm, paralytic disease, or disease which limits the ability to care for oneself, including dementia and degenerative diseases of the nervous system.

Any pyelonephritis may be assumed to be a consequence of urinary obstruction from conditions such as hyperplasia of prostate or ureteral stenosis.

Nephritic syndrome may be assumed to be a consequence of any streptococcal infection (scarlet fever, streptococcal sore throat, etc). Acute renal failure should be assumed as an obvious consequence of a urinary tract infection, provided that there is no indication that the renal failure was present before the urinary tract infection.

Dehydration should be considered an obvious consequence of any intestinal infectious disease.

Primary atelectasis of newborn (P28.0) should be considered an obvious consequence of congenital kidney conditions (Q60, Q61.0-Q61.1, Q61.3-Q61.9, Q62.1, Q62.3, Q62.4), premature rupture of membranes (P01.1), and oligohydramnios (P01.2).

Fetus and newborn affected by premature rupture of membranes or oligohydramnios (P01.1-P01.2) should be assumed to be a direct consequence of congenital kidney conditions (Q60, Q61.0-Q61.1, Q61.3-Q61.9, Q62.1, Q62.3, Q62.4).

An operation on a given organ should be considered a direct consequence of any surgical condition (such as malignant tumor or injury) of the same organ reported anywhere on the certificate.

Hemorrhage should be considered an obvious consequence of anticoagulant poisoning or overdose. However, hemorrhage should not be considered an obvious consequence of anticoagulant therapy without mention of poisoning or overdose. Gastric hemorrhage should be considered an obvious consequence of steroid, aspirin, and non-steroidal anti-inflammatory drugs (NSAIDs).

Mental Retardation should be considered an obvious consequence of perinatal conditions in P00-P04 (Fetus and newborn affected by maternal factors and by complications of pregnancy, labor and delivery), P05 (Slow fetal growth and fetal malnutrition), P07 (Disorders related to short gestation and low birth weight, not elsewhere classified), P10 (Intracranial laceration and hemorrhage due to birth injury), P11.0 (Cerebral edema due to birth injury), P11.1 (Other specified brain damage due to birth injury), P11.2 (Unspecified brain damage due to birth injury), P11.9 (Birth injury to central nervous system, unspecified), P15.9 (Birth injury, unspecified), P20 (Intrauterine hypoxia), P21 (Birth asphyxia), P35 (Congenital viral disease), P37 (Other congenital infectious and parasitic diseases), P52 (Intracranial nontraumatic hemorrhage of fetus and newborn), P57 (Kernicterus), P90 (Convulsions of newborn) and P91 (Other disturbances of cerebral status of newborn).

<u>Interpretations and examples</u>

Rule 3 is applicable when the condition selected by the General Principle, Rule 1, or Rule 2 is obviously the result of another condition reported on the same line, on a lower line in Part I, or in Part II. It applies only when there is no doubt about the causal relationship between the two conditions; it is not sufficient that a causal relationship between them would have been accepted if the certifier had reported it. If the selected cause is considered a direct sequel of two or more conditions on the record, the priority order for re-selection is from left to right, (1) on the same line, (2) on a lower line in Part I, and (3) in Part II. Conditions reported above the selected cause are not considered in the application of Rule 3.

For assistance in determining whether a selected condition is a direct sequel of another, refer to <u>Part 2c, ICD-10 ACME Decision Tables for Classifying Underlying Causes of Death, 2011.</u> The symbol "DS" identifies Direct Sequel, and the symbol "DSC" identifies Direct Sequel Combination.

			Codes for Record
I	(a)	Bronchopneumonia	J180
	(b)	Congestive heart failure and	1500 1050
	(c)	mitral stenosis	

<u>Select</u> mitral stenosis. Congestive heart failure, selected by Rule 1, is considered a direct sequel of mitral stenosis.

	Codes for Record
I (a) Cardiac arrest	I469
(b) Gastric hemorrhage	K922
(c)	
II Gastric ulcer	K259

<u>Select</u> gastric ulcer, chronic or unspecified with hemorrhage (K254). The hemorrhage is considered a direct sequel (DSC) of the gastric ulcer and combines gastric ulcer with gastric hemorrhage.

Complications of surgery

Certain conditions that are common postoperative complications can be considered as direct sequels to an operation unless the surgery is stated to have occurred 28 days or more before death. Use Rule 3 for the complications listed below:

Acute renal failure

Aspiration

Atelectasis

Bacteremia

Cardiac arrest (any I469)

Disseminated intravascular coagulopathy (DIC)

Embolism (any site)

Gas gangrene

Hemolysis, hemolytic infection

Hemorrhage NOS

Infarction (any site)

Infection NOS

Occlusion (any site)

Phlebitis (any site)

Phlebothrombosis (any site)

Pneumonia (J120-J168, J180-J189, J690, J698)

Pneumothorax

Pulmonary insufficiency

Renal failure (acute) NOS

Septicemia (any A400-A419)

Shock (R570-R579)

Thrombophlebitis (any site)

Thrombosis (any site)

Consider **Peritonitis or Intestinal obstruction (K560-K567)** to be a direct sequel of abdominal or pelvic surgery unless surgery is stated to have occurred 28 days or more before death.

Consider **Hemorrhage of a site or Fistula of site(s)** to be a direct sequel of surgery of same site or region unless surgery is stated to have occurred 28 days or more before death.

Consider **Adhesions** to be a direct sequel of **surgery regardless of date of surgery**.

I (a) Mesenteric thrombosis	<u>Codes for Record</u> K918
(b)	
(c)	
II Colectomy for cancer of sigmoid	Y836 C187

<u>Code to</u> cancer of sigmoid (C187). Thrombosis is a common post-operative complication and the surgery is not stated to have occurred 28 days or more before death.

	Codes for Record
I (a) Coronary thrombosis	I219
(b)	
(c)	
II Removal of gallbladder	K802
(gallstones) 2 months ago	

<u>Code to</u> coronary thrombosis (I219). The operation is stated to have occurred more than 28 days before death.

Ī	(a) Renal failure	Codes for Record N19
1	(b)	1117
	(c) Adhesions	K918
II	Surgery - for diverticulitis	Y839 K579

<u>Code to</u> diverticulitis K579, the condition necessitating surgery.

Modification of the selected cause

The selected cause of death is not necessarily the most useful and informative condition for tabulation. For example, if senility or some generalized disease such as hypertension or atherosclerosis has been selected, this is less useful than if a manifestation or result of aging or disease had been chosen. It may sometimes be necessary to modify the selection to conform with the requirements of the Classification, either for a single code for two or more causes jointly reported or for preference for a particular cause when reported with certain other conditions.

The modification rules that follow are intended to improve the usefulness and precision of mortality data and should be applied after selection of the originating antecedent cause. The interrelated processes of selection and modification have been separated for clarity.

Some of the modification rules require further application of the selection rules, which will not be difficult for experienced coders, but it is important to go through the process of selection, modification and, if necessary, re-selection.

After application of the modification rules (A-F), selection Rule 3 should be reapplied.

The modification rules

Rule A. Senility and other ill-defined conditions

Rule B. Trivial conditions

Rule C. Linkage

Rule D. Specificity

Rule E. Early and late stages of disease

Rule F. Sequela

Rule A. Senility and other ill-defined conditions

Where the selected cause is ill-defined and a condition classified elsewhere is reported on the certificate, reselect the cause of death as if the ill-defined condition had not been reported, except to take account of that condition if it modifies the coding.

The following conditions are regarded as ill-defined:

I461 (Sudden cardiac death, so described)

I469 (Cardiac arrest, unspecified)

1959 (Hypotension, unspecified)

199 (Other and unspecified disorders of circulatory system)

J960 (Acute respiratory failure)

J969 (Respiratory failure, unspecified)

P285 (Respiratory failure, newborn)

R00-R94 or R96-R99 (Symptoms, signs and abnormal clinical and laboratory findings, not elsewhere classified). Note that R95 (Sudden infant death) is not regarded as ill-defined.

Abbreviations

The following abbreviations are used when coding senility and other ill-defined conditions:

IDDC: (Ill-defined "due to" combination) When the tentative underlying cause

is an ill-defined condition in the due to position to another condition, and the codes for the tentative underlying cause and the other condition

combine into a third code.

SENMC: (Senility with mention of combination) When the tentative underlying

cause is senility (R54), and is reported with mention of another condition on the certificate, and the codes for the tentative underlying cause and

the other condition combine into a third code.

SENDC:

(Senility "due to" combination) When the tentative underlying cause is senility (R54) and is reported in a due to position to another condition, and the codes for the tentative underlying cause and the other condition combine into a third code.

Interpretation and Examples

			Codes for Record
I	(a)	Senility and hypostatic pneumonia	R54 J182
	(b)	Rheumatoid arthritis	M069

<u>Code to</u> rheumatoid arthritis (M069). Senility, selected by Rule 2, is ignored and the General Principle applied.

			Codes for Record
I	(a)	Anemia	D649
	(b)	Splenomegaly	R161

Code to splenomegalic anemia (D648). Splenomegaly, selected by the General Principle, is ignored by Rule A. Anemia, reselected by the General Principle, is modified by the ill-defined cause. The Modification Table E entry R161 is identified as IDDC "maybe" with anemia D649. The reporting on this certificate satisfies the maybe reason defined in Table F, Reasons for Ambivalent Relationships in Modification Table, and the modification is made.

		Codes for Record
I	(a) Myocardial degeneration and	I515 J439
	(b) emphysema	
	(c) Senility	R54

<u>Code to</u> myocardial degeneration (I515). Senility, selected by the General Principle, is ignored and Rule 2 applied.

			<u>Code</u>	s for Record
I	(a)	Cough and hematemesis	R05	K920

Code to hematemesis (K920). Cough, selected by Rule 2, is ignored.

			Codes for Record
I	(a)	Terminal pneumonia	J189
	(b)	Spreading gangrene and	R02 I639
	(c)	cerebrovascular infarction	

<u>Code to</u> cerebrovascular infarction (I639). Gangrene, selected by Rule 1, is ignored and the General Principle is applied.

Rule B. Trivial conditions

(A) Where the selected cause is a trivial condition unlikely to cause death (see Table H) and a more serious condition (any condition except an ill-defined or another trivial condition) is reported, reselect the underlying cause as if the trivial condition had not been reported.

	Codes for Record
I (a) Dental caries	K029
II Diabetes	E149

<u>Code to</u> diabetes (E149). Dental caries, selected by the General Principle, is ignored.

	Codes for Record
I (a) Ingrowing toenail and	L600 N179
acute renal failure	

<u>Code to</u> acute renal failure (N179). Ingrowing toenail, selected by Rule 2, is ignored.

(B) If the death was the result of an adverse reaction to treatment of the trivial condition, select the adverse reaction.

			Codes	for Record
I	(a)	Intraoperative hemorrhage	T810	Y600
	(b)	Tonsillectomy		
	(c)	Hypertrophy of tonsils	J351	

<u>Code to hemorrhage during surgical operation (Y600)</u>. Code to the adverse reaction to treatment of the hypertrophy of tonsils, selected by General Principle.

		Codes for Record
I	(a) Acute renal failure	N179
	(b) Aspirin taken for	Y451
	(c) Migraines	G439

<u>Code to</u> acute renal failure (N179), the adverse reaction to the drug taken for treatment of a trivial condition. The external cause code for the drug is not used as the underlying cause since the adverse reaction is not classifiable to Chapter XIX.

(C) When a trivial condition is reported as causing any other condition, the trivial condition is not discarded (i.e. Rule B is not applicable).

		Codes for Record
I	(a) Septicemia	A419
	(b) Impetigo	L010

<u>Code to</u> impetigo (L010). The trivial condition selected by the General Principle is not discarded since it is reported as the cause of another condition.

			Codes for Record
I	(a)	Respiratory insufficiency	R068
	(b)	Upper respiratory infection	J069

<u>Code to</u> upper respiratory infection (J069). The trivial condition selected by the General Principle is not discarded since it is reported as the cause of another condition

Rule C. Linkage

Where the selected cause is linked by a provision in the Classification or in the notes for use in underlying cause mortality coding with one or more of the other conditions on the certificate, code the combination.

Where the linkage provision is only for the combination of one condition specified as due to another, code the combination only when the correct causal relationship is stated or can be inferred from application of the selection rules.

Where a conflict in linkages occurs, link with the condition that would have been selected if the cause initially selected had not been reported. Make any further linkage that is applicable.

Interpretations and Examples

Linkage is the assignment of a preference or combination code for two or more jointly reported causes of death in accordance with a provision in the ICD. The provision may be for linking one condition *with mention of* the other, or for linking one condition when reported as "due to" the other.

Guideline notes and instruction for applying the mandatory international linkages are listed in category order, Volume 2, Edition 2010, pages 47-69. They have been repeated in this manual along with other preferences and instructions pertinent to coding practices in the United States. In addition, the codes for specific linkages are contained in Part 2c, Modification Table (Table E). These decision tables present the linkages as described below for use in classifying the underlying cause of death.

Application of the linkage rule, as with the use of all other international rules for determining the underlying cause of death, must be carried out in a sequential step-by-step process to comply with the intention of ICD and to achieve standardization of data. This is particularly essential in the linkage rule. It is the most complex step in determining the underlying cause of death and is used more than any other modification rule.

The following abbreviations identify the linkages in Part 2c, Modification Table (Table E):

- LMP: (Linkage *with mention of* preference) is used when another condition is preferred over the selected underlying cause regardless of the placement of either of the two conditions on the record
- LMC: (Linkage *with mention of* combination) is used when the selected underlying cause and another condition link to become a combination code regardless of the placement of either of the two conditions on the record.
- LDP: (Linkage "due to" preference) is used when another condition stated as "due to" the selected underlying cause is preferred.
- LDC: (Linkage "due to" combination) is used when the selected underlying cause is merged with another condition stated as "due to" the selected underlying cause into a combination code.

Placement of Condition for "due to" Linkages

Placement of the conditions on the record is of paramount importance in determining when "due to" linkages (LDP, LDC) may be made. For this purpose, the following criteria are to be applied. If the General Principle is applied, every condition on every line above it is considered to have a "due to" relationship with the selected underlying cause. If Rule 1 is applied, only the conditions on the next higher line are in "due to" relationship with the selected underlying cause.

Situation 1: One linkage on the record

This is the most straightforward kind of linkage wherein the selected underlying cause links with only one other condition on the record through any one of the four types of linkages.

	Codes for Record
I (a) Coronary thrombosis	I219
(b) Old myocardial degeneration	I515
(c) Arteriosclerotic heart disease	I251
II Hypertension, arteriosclerosis	I10 I709

<u>Code to</u> coronary thrombosis (I219). Arteriosclerotic heart disease, selected by the General Principle, links (LMP) with coronary thrombosis.

	Codes for Record
I (a) Pneumonia and emphysema	J189 J439
(b)	
(c) Bronchitis	J40
II Cerebral arteriosclerosis	I672

<u>Code to</u> other specified chronic obstructive pulmonary disease (J448). Bronchitis, selected by the General Principle, links (LMC) with emphysema into a combination code of J448.

			Codes	for Record
I	(a)	Bronchopneumonia	J180	
	(b)	Heart disease	I519	
	(c)	Hypertension and arteriosclerosis	I10	I709

<u>Code to</u> hypertensive heart disease without (congestive) heart failure (I119). Hypertension, selected by Rule 1, links (LDC) in "due to" position with heart disease into a combination code.

		Codes for Record
I	(a) Thrombotic mesenteric infarction	K550
	(b) Arteriosclerosis	I709

<u>Code to</u> acute vascular disorder of intestine (K550). Arteriosclerosis, selected by the General Principle, links (LDP) in "due to" position with mesenteric infarction.

Situation 2: Two or more concurrent linkages (conflict in linkage)

When the selected underlying cause links with more than one condition on the record, a conflict in linkage exists. When there is a conflict, linkage is with the condition that would have been selected if the selected cause had not been reported. Therefore, prefer a linkage in Part I over one in Part II. If the conflict is in Part I, reapply the selection rules as though the selected cause had not been reported. If the reselected cause is one of the linkage conditions, make this linkage. If the reselected cause is not one of the linkage conditions, again apply the selection rules as though the initially selected and reselected causes had not been reported. Continue this process until a reselected cause is one of the conditions to which the initially selected underlying cause links. Then link the initially selected underlying cause to that condition.

	Codes for Record
I (a) Stroke	I64
(b) Hypertension	I10
II CAD	I251

<u>Code to</u> stroke (I64). Hypertension selected by General Principle links (LMP) with stroke and also links (LMP) with coronary artery disease. Even though hypertension links with two conditions, a linkage in Part I is preferred over one in Part II

- I (a) CVA
 - (b) Aortic aneurysm
 - (c) Arteriosclerosis

Codes for Record	<u>Linkage Record</u>	
I (a) I64	I64	
(b) I719	I719	
(c) I709		

Code to Aortic aneurysm (I719).

Arteriosclerosis, selected by the General Principle, links (LDP) in "due to" position with aortic aneurysm and also links (LMP) with mention of CVA.

The linkage record is constructed and the selection rules applied. Aortic aneurysm would have been selected by the General Principle and is, therefore, the condition that is preferred.

- I (a) Cardiac arrest and pneumonia
 - (b) Cerebrovascular accident, ischemic heart disease
 - (c) Arteriosclerosis
- II Hypertension and contracted kidney

Codes for Record	<u>Linkage Record</u>
I (a) I469 J189	I469 J189
(b) I64 I259	I64 I259
(c) I709	
II I10 N26	I10 N26

Code to cerebrovascular accident (I64).

Arteriosclerosis, selected by the General Principle, links (LMP) with cerebrovascular accident; (LMP) with ischemic heart disease; and (LMP) with hypertension.

The linkage record is constructed, consisting of all conditions except the selected underlying cause and the selection rules are reapplied to the linkage record. Cerebrovascular accident would have been selected by Rule 1 and is thus identified as the condition to be linked with the initially selected cause.

- I (a) Pneumonia
 - (b) Congestive heart failure, chronic myocarditis
 - (c) Hypertension and arteriosclerosis

Codes for Record	Linkage Record	
I (a) J189	J189	
(b) I500 I514	I500 I514	
(c) I10 I709	1709	

Code to hypertensive heart disease with (congestive) heart failure (I110) Hypertension, selected by Rule 1, links (LDC) in "due to" position with congestive heart failure and also links (LDC) in "due to" position with the term chronic myocarditis.

Construct the linkage record with all conditions except the selected underlying cause of death and apply the selection rules to this record.

Reselect arteriosclerosis. Since this is not one of the linkage conditions, the selection rules are reapplied. Select congestive heart failure (I500). Congestive heart failure is identified as the condition to be linked with the initially selected underlying cause into the combination code I110.

Situation 3: Further linkage

After initial linkage is made, the preferred condition or combination category may further link with another condition on the record to create a sequence of linkages.

			<u>Codes</u>	for Record
I	(a)	Pneumonia, hypertension	J189	I10
	(b)	Arteriosclerosis & renal sclerosis	I709	N26
	(c)	Cancer of lung	C349	

<u>Code to</u> hypertensive renal disease (I129). Arteriosclerosis, selected by Rule 1, links (LMP) with hypertension. Hypertension further links (LMC) with renal sclerosis into a combination code of I129.

			Codes for Record
I	(a)	Ventricular aneurysm	I253
	(b)	Hypertensive heart disease	I119
	(c)	Chronic renal failure	N189

Code to aneurysm of heart (I253). Chronic renal failure, selected by the General Principle, links (LMC) with hypertensive heart disease into a combination code of I131, hypertensive heart and renal disease with renal failure. This combination (I131) further links (LMP) with ventricular aneurysm (I253).

- I (a) Heart and renal failure
 - (b) Renal atrophy
 - (c) Arteriosclerosis and hypertension

Codes for Record	Linkage Record
I (a) I509 N19	I509 N19
(b) N26	N26
(c) I709 I10	I10

<u>Code to</u> hypertensive heart and renal disease with both (congestive) heart failure and renal failure (I132). Arteriosclerosis, selected by Rule 1, links (LMP) with hypertension, (LMP) with heart failure, and (LDC) in "due to" position with renal atrophy. This is a conflict in linkage; therefore, construct the linkage record consisting of all conditions except the selected underlying cause and apply the selection rules to this linkage record.

Since hypertension would have been selected by the General Principle, it is thus identified as the condition to be linked. Make this linkage (---I709---LMP I10). Conditions classifiable to I10 further link (LMC) with renal atrophy and (LDC) in "due to" position with heart failure, and (LMC) with renal failure. This conflict in linkage requires that a second linkage record be constructed.

Linkage Record

- I (a) I509 N19
 - (b) N26
 - (c)

Apply the selection rules to the new linkage record. Renal atrophy would have been selected by the General Principle and is identified as the term to be linked with hypertension into the combination code of I129. This further links (LDC) with heart failure into the combination code of I130 and further links (LMC) with the renal failure into the combination code of I132 by continuing to apply the "conflict in linkage rule."

Rule D. Specificity

Where the selected cause describes a condition in general terms and a term that provides more precise information about the site or nature of this condition is reported on the certificate, prefer the more informative term. This rule will often apply when the general term becomes an adjective, qualifying the more precise term.

The following abbreviations identify selected levels of specificity:

- SMP: (Specificity *with mention of* preference) When the tentative underlying cause describes a condition in general terms, and a condition which provides more precise information about the site or nature of this condition is reported anywhere on the certificate, and the code for the more precise condition is preferred over the code for the tentative underlying cause.
- SMC: (Specificity *with mention of* combination) When the tentative underlying cause describes a condition in general terms, and a condition which provides more precise information about the site or nature of this condition is reported anywhere on the certificate, and the codes for the tentative underlying cause and the other condition combine into a third code.
- SDC: (Specificity "due to" combination) When the tentative underlying cause is reported in the due to position to another condition, and can be regarded as an adjective modifying this condition, and the codes for the tentative underlying cause and the other conditions combine into a third code.

I (a) Cerebral thrombosis I633
(b) CVA I64

<u>Code to</u> cerebral thrombosis (I633). Cerebrovascular accident selected by the General Principle, is considered a general term and cerebral thrombosis is preferred as the more informative term.

I (a) Meningitis G039
(b) Tuberculosis A1690

<u>Code to</u> tuberculous meningitis (A170). The conditions are stated in the correct causal relationship.

Code for Record J13

I (a) Pneumonia (b) Pneumococcus

<u>Code to</u> pneumococcal pneumonia (J13). Since an infection is reported due to a specific organism, use the organism on (b) to modify the infection on (a).

Refer to Section III, J, 6 for further instructions regarding organisms and infections.

Conflict in Specificity

When there are two or more conditions on the certificate to which the specificity rule applies, reapply the selection rules as though the general term had not been reported. If the reselected condition is not one of the more specified conditions to which Rule D applies, again apply the selection rules as though the general term and the reselected condition had not been reported. Continue this reselection process until the reselected condition is one of the more specified terms that would take preference over the general term. After the more specified condition has been identified, any applicable linkage (Rule C) may be made.

			Codes for Record
I	(a)	Pulmonary fibrosis	J841
	(b)	Chronic lung disease and	J9840 J439
	(c)	emphysema	

Code to emphysema (J439). Chronic lung disease is selected by Rule 1. Both emphysema and pulmonary fibrosis are more specified lung diseases. Emphysema would have been selected if chronic lung disease had not been mentioned and is, therefore, identified as the condition that would take preference.

			Codes for Record
I	(a)	Urinary tract obstruction	N139
	(b)	Kidney stones	N200
	(c)	Renal disease	N289

<u>Code to</u> calculus of kidney (N200). Renal disease (N289) is selected by the General Principle. Both urinary tract obstruction and kidney stones are specified renal diseases. Kidney stones (N200) would have been selected if renal disease had not been reported and is, therefore, the preferred condition.

Rule E. Early and late stages of disease

Where the selected cause is an early stage of a disease and a more advanced stage of the same disease is reported on the certificate, code to the more advanced stage. This rule does not apply to a "chronic" form reported as due to an "acute" form unless the classification gives special instructions to that effect.

		Codes for Record
I	(a) Tertiary syphilis	A529
	(b) Primary syphilis	A510

Code to tertiary syphilis (A529), a more advanced stage of syphilis.

			Codes for Record
I	(a)	Eclampsia during pregnancy	O150
	(b)	Pre-eclampsia	O149

<u>Code to</u> eclampsia in pregnancy (O150), a more advanced stage of pre-eclampsia.

			Codes for Record
I	(a)	Chronic myocarditis	I514
	(b)	Acute myocarditis	I409

<u>Code to</u> acute myocarditis (I409). Acute myocarditis is selected by the General Principle. No "special instruction" is given to prefer chronic myocarditis over acute myocarditis.

		Codes for Record
I	(a) Chronic nephritis	N039
	(b) Acute nephritis	N009

<u>Code to</u> chronic nephritis, unspecified (N039). Chronic nephritis is preferred when it is reported as secondary to acute nephritis. The General Principle and linkage are applicable.

Rule F. Sequela

Where the selected cause is an early form of a condition for which the Classification provides a separate "Sequela of ..." category, and there is evidence that death occurred from residual effects of this condition rather than from those of its active phase, code to the appropriate "Sequela of ..." category.

"Sequela of ..." categories are as follows:

Sequela of tuberculosis
Sequela of acute poliomyelitis
Sequela of leprosy
Sequela of other and unspecified infectious and parasitic diseases
Sequela of malnutrition and other nutritional deficiencies
Sequela of hyperalimentation
Sequela of inflammatory diseases of central nervous system
Sequela of cerebrovascular disease
Death from sequela of obstetric causes
Sequela of external causes

NOTE: When conditions in categories A000-A310, A318-A427, A429-A599, A601-A70, A748-B001, B003-B004, B007, B009-B069, B080, B082-B085, B09-B199, B25-B279, B330-B349, B370-B49, B58-B64, B99 are mentioned on the record with HIV (B20-B24, R75), do not consider the infectious or parasitic condition as a sequela.

<u>Interpretations and Examples</u>

These sequela categories are to be used for underlying cause mortality coding to indicate that death resulted from late (residual) effects of a given disease or injury rather than during the active phase. Rule F applies in such circumstances.

B90.- Sequela of tuberculosis

Use these subcategories for the classification of tuberculosis (conditions in A162-A199) if:

(a) A statement of a late effect or sequela of the tuberculosis is reported.

	Codes for Record
I (a) Calcification lung	J984
(b) Sequela of pulmonary	B909
tuberculosis	

<u>Code to</u> sequela of pulmonary tuberculosis (B909) since "sequela of" is stated.

(b) The tuberculosis is stated to be ancient, arrested, cured, healed, history of, inactive, old, quiescent, or remote, whether or not the residual (late) effect is specified, unless there is evidence of active tuberculosis.

Code for Record

I (a) Arrested pulmonary tuberculosis B909

<u>Code to</u> arrested pulmonary tuberculosis (B909), since there is no evidence of active tuberculosis.

(c) When there is evidence of active and inactive (arrested, cured, healed, history of, old, quiescent) tuberculosis of different sites, consider as active or inactive tuberculosis as stated.

Codes for Record

I (a) Acute miliary tuberculosis A190

(b) of bone 6 mos

II Old pulmonary tuberculosis B909

<u>Code to</u> active acute miliary tuberculosis of bone (A190) as selected by the General Principle. Evidence of inactive tuberculosis of a different site does not change the status of the active tuberculosis.

(d) When there is evidence of active and inactive (arrested, cured, healed, history of, old, quiescent) tuberculosis of the same site, consider as active tuberculosis.

			Codes for Record
I	(a)	Recurrent pulmonary tuberculosis	A162
	(b)	Old pulmonary tuberculosis	A162
	(c)		

<u>Code to</u> active pulmonary tuberculosis (A162). Evidence of inactive and active tuberculosis of the same site is coded to active tuberculosis of the site.

NOTE: Do not use duration to code seguela of tuberculosis.

				Codes for Record
I	(a)	Respiratory failure		J969
	(b)	Pneumonia		J189
	(c)	Pulmonary tuberculosis	2 years	A162

<u>Code to</u> pulmonary tuberculosis (A162). Do not use duration of the tuberculosis to code the tuberculosis as sequela.

B91 Sequela of acute poliomyelitis

> Use this category for the classification of poliomyelitis (conditions in A800-A809) if:

(a) A statement of a late effect or sequela of the poliomyelitis is reported.

Code for Record

I (a) Sequela of acute poliomyelitis

B91

Code to sequela of poliomyelitis (B91) as indexed.

(b) A chronic condition or a condition with a duration of one year or more that was due to poliomyelitis is reported.

Codes for Record

I (a) Paralysis - 1 year G839 (b) Acute poliomyelitis B91

Code to sequela of poliomyelitis (B91), since the paralysis has a duration of 1 year.

(c) The poliomyelitis is stated to be old, history of, or the interval between onset of the poliomyelitis and death is indicated to be one year or more whether or not the residual (late) effect is specified.

Code for Record

I (a) Old polio

B91

Code to old polio (B91).

(d) The poliomyelitis is not stated to be acute or active and the interval between the onset of the poliomyelitis and death is not reported.

Code for Record

B91

I (a) Poliomyelitis

(b) (c)

Code to sequela of poliomyelitis (B91) since the poliomyelitis is not stated to be acute or active and there is no duration reported.

Codes for Record

I (a) Poliomyelitis with

B91 G839

(b) paralysis

(c)

<u>Code to</u> sequela of poliomyelitis (B91) since the poliomyelitis is not stated to be acute or active and there is no duration reported.

B92 Sequela of leprosy

Use this category for the classification of leprosy (conditions in A30) if:

- (a) A statement of a late effect or sequela of the leprosy is reported.
- (b) A chronic condition or a condition with a duration of one year or more that was due to leprosy is reported.

B94.0 Sequela of trachoma

Use this subcategory for the classification of trachoma (conditions in A710-A719) if:

(a) A statement of a late effect or sequela of the trachoma is reported.

I (a) Late effects of trachoma E940

(b) The trachoma is stated to be healed or inactive, whether or not the residual (late) effect is specified.

I (a) Healed trachoma Code for Record B940

Code to sequela of trachoma (B940) since it is stated "healed."

(c) A chronic condition such as blindness, cicatricial entropion or conjunctival scar that was due to the trachoma is reported unless there is evidence of active infection.

I (a) Conjunctival scar H112
(b) Trachoma B940

<u>Code to</u> sequela of trachoma (B940) since it caused the chronic condition, conjunctival scar, and there is no evidence of active infection.

B94.1 Sequela of viral encephalitis

Use this subcategory for the classification of viral encephalitis (conditions in A830-A839, A840-A849, A850-A858, A86) if:

(a) A statement of a late effect or sequela of the viral encephalitis is reported.

Code for Record B941

I (a) Late effects of viral encephalitis

Code to sequela of viral encephalitis (B941) as indexed.

(b) A chronic condition or a condition with a duration of one year or more that was due to the viral encephalitis is reported.

I (a) Chronic brain syndrome F069
(b) Viral encephalitis B941

<u>Code to</u> sequela of viral encephalitis (B941), since a resultant chronic condition is reported.

(c) The viral encephalitis is stated to be ancient, history of, old, remote, or the interval between onset of the viral encephalitis and death is indicated to be one year or more whether or not the residual (late) effect is specified.

I (a) St. Louis encephalitis-1 yr Code for Record B941

<u>Code to</u> sequela of viral encephalitis (B941), since a duration of 1 year is reported.

I (a) Old viral encephalitis Code for Record B941

<u>Code to</u> sequela of viral encephalitis (B941), since it is stated "old."

(d) Brain damage, CNS damage, cerebral fungus, epilepsy, hydrocephalus, mental retardation, paralysis (G810-G839) is reported due to the viral encephalitis.

Codes for Record

I (a) Paralysis G839 (b) Viral encephalitis B941

<u>Code to</u> sequela of viral encephalitis (B941) since paralysis is reported due to viral encephalitis.

B94.2 Sequela of viral hepatitis

Use this category for the classification of viral hepatitis (conditions in B150-B199) if:

A statement of a late effect or sequela of the viral hepatitis is reported.

B94.8 Sequela of other specified infectious and parasitic diseases B94.9 Sequela of unspecified infectious and parasitic diseases

Use B948 for the classification of specified infectious and parasitic diseases (conditions in A000-A099, A200-A289, A310-A70, A740-A799, A811-A829, A870-B09, B250-B89)

AND

Use B949 for the classification of only the terms "infectious disease NOS" and "parasitic disease NOS" if:

- (a) A condition that is stated to be a late effect or sequela of the infectious or parasitic disease is reported.
- (b) The infectious or parasitic disease is stated to be ancient, arrested, cured, healed, history of, inactive, old, quiescent, or remote, whether or not the residual (late) effect is specified, unless there is evidence of activity of the disease.

(c) A chronic condition or a condition with a duration of one year or more that was due to the infectious or parasitic disease is reported.

I (a) Reye's syndrome - 1 yr. G937
(b) Chickenpox B948

<u>Code to</u> sequela of other specified infectious and parasitic diseases (B948) since chickenpox caused a condition with a duration of one year or more.

I (a) Chronic brain syndrome F069
(b) Meningococcal encephalitis B948

<u>Code to</u> sequela of other specified infectious and parasitic diseases (B948) since the infectious disease caused a chronic condition.

(d) There is indication that the interval between onset of the infectious or parasitic disease and death was one year or more, whether or not the residual (late) effect is specified.

E640-E649 Sequela of malnutrition and other nutritional deficiencies

Use Sequela Code	For Categories
E640	E40-E46
E641	E500-E509
E642	E54
E643	E550-E559
E648	E51-E53
	E56-E60
	E610-E638
E649	E639

Use these subcategories for the classification of malnutrition and other nutritional deficiencies (conditions in E40-E639) if:

(a) A statement of a late effect or sequela of malnutrition and other nutritional deficiencies is reported.

			Codes for Record
I	(a)	Cardiac arrest	I469
	(b)	Sequela of malnutrition	E640

<u>Code to</u> sequela of protein-energy malnutrition (E640) since I(b) is stated as "sequela of."

(b) A condition with a duration of one year or more is qualified as rachitic or that was due to rickets is reported.

			Codes for Record
I	(a)	Thyroid disorder - 3 years	E079
	(b)	Rickets	E643

<u>Code to</u> sequela of rickets (E643) since rickets caused a condition with a duration of one year or more.

E68 Sequela of hyperalimentation

Use this category for the classification of hyperalimentation (conditions in E67 and hyperalimentation NOS in R632) if:

- (a) A statement of a late effect or sequela of the hyperalimentation is reported.
- (b) A condition with a duration of one year or more that was due to hyperalimentation is reported.
- G09 Sequela of inflammatory diseases of central nervous system

Use this category for the classification of intracranial abscess or pyogenic infection (conditions in G000-G009, G030-G049, G060-G069, G08) if:

- (a) A statement of a late effect or sequela of the condition in G000-G009, G030-G049, G060-G069, G08 is reported.
- (b) A condition with a duration of one year or more that was due to the condition in G000-G009, G030-G049, G060-G069, G08 is reported.
- (c) The condition in G000-G009, G030-G049, G060-G069, G08 is stated to be ancient, history of, old, remote, or the interval between onset of this condition and death is indicated to be one year or more, whether or not the residual (late) effect is specified.

			Codes for Record
I	(a)	Compression of brain	G935
	(b)	Old cerebral abscess	G09

Code to seguela of cerebral abscess since stated as old.

(d) Brain damage, CNS damage, cerebral fungus, epilepsy, hydrocephalus, mental retardation, paralysis (G810-G839) is reported due to a condition in G000-G009, G030-G049, G060-G069, G08.

			Codes for Record
I	(a)	Hydrocephalus	G919
	(b)	Meningitis	G09

<u>Code to</u> sequela of inflammatory diseases of CNS (G09) since meningitis (G039) is reported as causing hydrocephalus.

I690-I698 Sequela of cerebrovascular disease

Use this category for the classification of cerebrovascular disease (conditions in I600-I6400, I670-I671, I674-I679) if:

(a) A statement of late effect or sequela of a cerebrovascular disease is reported.

Code for Record

I (a) Sequela of cerebral infarction I693

<u>Code to</u> sequela of cerebral infarction (I693) since "sequela of" is stated.

(b) A condition with a duration of one year or more was due to one of these cerebrovascular diseases.

Codes for Record

I (a) Hemiplegia 1 year G819 (b) Intracranial hemorrhage I692

<u>Code to</u> sequela of other nontraumatic intracranial hemorrhage (I692) since the residual effect (hemiplegia) has a duration of one year.

(c) The condition in I600-I6400, I670-I671, I674-I679 is stated to be ancient, history of, old, remote, or the interval between onset of this condition and death is indicated to be one year or more, whether or not the residual (late) effect is specified.

Codes for Record

I (a) Brain damage G939 (b) Remote cerebral thrombosis I693

<u>Code to</u> sequela of cerebral thrombosis (I693) since the cerebral thrombosis is reported as remote.

Code for Record

I (a) Old intracerebral hemorrhage I691

<u>Code to</u> sequela of intracerebral hemorrhage (I691) since the intracerebral hemorrhage is stated as old.

Code for Record

I (a) Cerebrovascular occlusion 6 years I693

<u>Code to</u> sequela of cerebrovascular occlusion since the duration is one year or more.

Code for Record

I (a) History of CVA

9 mos 169

I694

Code to sequela of CVA (I694) since history of CVA is reported.

(d) The condition in I600-I6400, I670-I671, I674-I679 is reported with paralysis (any) stated to be ancient, history of, old, remote, or the interval between onset of this condition and death is indicated to be one year or more whether or not the residual (late) effect is specified.

Codes for Record

I (a) CVA with old hemiplegia

I694 G819

<u>Code to</u> sequela of CVA (I694) since it is reported with hemiplegia stated as old.

O970-O979 Sequela of obstetric cause

Use this category for the classification of a direct obstetric cause (conditions in O00-O927) if:

- (a) A statement of a late effect or sequela of the direct obstetric cause is reported.
- (b) A condition with a duration of one year or more that was due to the direct obstetric cause is reported.
- (c) The direct obstetric cause has a duration of one year or more.

Y85-Y89 Sequela of external causes of morbidity and mortality.

Refer to Section IV, Y85-Y89, Sequela of external causes of morbidity and mortality.

NOTE: After application of the modification rules (A-F), selection Rule 3 should be reapplied.

	Codes for Record
I (a) Generalized arteriosclerosis	I709
II Cerebral embolism, endocarditis	I634 I38

<u>Code to</u> endocarditis (I38). Arteriosclerosis, selected by the General Principle links (LMP) with cerebral embolism. Cerebral embolism is considered a direct sequel (DS) of the endocarditis.

SECTION III EDITING AND INTERPRETING ENTRIES IN THE MEDICAL CERTIFICATION

Selection of the underlying cause is based on selecting a single condition on the lowest used line in Part I since this condition is presumed to indicate the certifier's opinion about the sequence of events leading to the immediate cause of death. However, it is recognized that certifiers do not always report a single condition on the lowest used line, nor do they always enter the related conditions in a proper order of sequence. Therefore, it is necessary to edit the conditions reported during the selection process. For this reason, standardized rules and guides are set forth in this manual.

The international coding guides are provided in this section. Also included are instructions for use in the United States designed to bring assignments resulting from reporting practices particular to the United States into closer alignment with the intent of the International Classification procedures.

The interpretations and instructions in this section are general in nature and are to be used whenever applicable. Those in Section IV apply to specific categories.

A. <u>Guides for the determination of the probability of sequence</u>

1. <u>Assumption of intervening cause</u>. Frequently on the medical certificate, one condition is indicated as due to another, but the first one is not a direct consequence of the second one. For example, hematemesis may be stated as due to cirrhosis of the liver, instead of being reported as the final event of the sequence, liver cirrhosis → portal hypertension → ruptured esophageal varices → hematemesis.

The assumption of an intervening cause in Part I is permissible in accepting a sequence as reported, but it must not be used to modify the coding.

			Codes for Record
I	(a)	Cerebral hemorrhage	I619
	(b)	Chronic nephritis	N039

<u>Code to</u> chronic nephritis (N03.9). It is necessary to assume hypertension as a condition intervening between cerebral hemorrhage and the underlying cause, chronic nephritis.

Codes for Record F79 P021

I (a) Mental retardation

(b) Premature separation

(c) of placenta

<u>Code to</u> premature separation of placenta affecting fetus or newborn (P02.1). It is necessary to assume birth trauma, anoxia or hypoxia as a condition intervening between mental retardation and the underlying cause, premature separation of placenta.

- 2. <u>Interpretation of "highly improbable."</u> The expression "highly improbable" has been used since the Sixth Revision of the ICD to indicate an unacceptable causal relationship. As a guide to the acceptability of sequences in the application of the General Principle and the selection rules, the following relationships should be regarded as "highly improbable":
 - a. an infectious or parasitic disease (A00-B99) reported as "due to" any disease outside this chapter, except that:

• septicemia (A40-A41, B94.8)

- erysipelas (A46, B94.8)
- gas gangrene (A48.0, B94.8)
- bacteremia (A49.0-A49.9, B94.8)
- Vincent's angina (A69.1, B94.8)
- mycoses (B35-B49, B94.8)

May be accepted as "due to" any other disease

- any infectious disease may be accepted as "due to" disorders of the immune mechanism such as human immunodeficiency virus [HIV] disease or AIDS
- any infectious disease may be accepted as "due to" immunosuppression by chemicals (chemotherapy) and radiation
- any infectious disease classified to A000-A090, A162-B199 or B250-B64 reported as "due to" a malignant neoplasm will also be an acceptable sequence
- varicella and zoster infections (B01-B02) may be accepted as "due to" diabetes, tuberculosis and lymphoproliferative neoplasms;
- b. a malignant neoplasm reported as "due to" any other disease, except human immunodeficiency virus [HIV] disease;
- c. hemophilia (D66, D67, D68.0-D68.2) reported as "due to" any other disease;

- d. diabetes (E10-E14) reported as "due to" any other disease except:
 - diabetes type 1 (E10) should not be accepted as "due to" any other disease except for conditions causing autoimmune destruction of β-cells.
 - diabetes type 2 (E11) should not be accepted as "due to" any other disease except for conditions casusing insulin resistance.
 - other and specified diabetes (E13-E14) should not be accepted as "due to" any other disease except for conditions causing damage to the pancreas.

See Appendix H for a list of conditions that can cause diabetes.

- e. rheumatic fever (I00-I02) or rheumatic heart disease (I05-I09) reported as "due to" any disease other than scarlet fever (A38), streptococcal septicemia (A40.-), streptococcal sore throat (J02.0) and acute tonsillitis (J03.-);
- f. any hypertensive condition reported as "due to" any neoplasm except:
 - endocrine neoplasms,
 - renal neoplasms,
 - carcinoid tumors;
- g. chronic ischemic heart disease (I20, I25) reported as "due to" any neoplasm;
- h. (1) cerebrovascular diseases (I60-I69) reported as "due to" a disease of the digestive system (K00-K92), except Cerebral hemorrhage (I61.-) due to Diseases of liver (K70-K76);
 - (2) cerebral infarction due to thrombosis of precerebral arteries (I63.0) cerebral infarction due to unspecified occlusion of precerebral arteries (I63.2) cerebral infarction due to thrombosis of cerebral arteries (I63.3) cerebral infarction due to unspecified occlusion of cerebral arteries (I63.5) cerebral infarction due to cerebral venous thrombosis, nonpyogenic (I63.6) other cerebral infarction (I63.8) cerebral infarction, unspecified (I63.9) stroke, not specified as hemorrhage or infarction (I64) other cerebrovascular disease (I67) sequela of stroke, not specified as hemorrhage or infarction (I69.4) sequela of other and unspecified cerebrovascular diseases (I69.8)

reported as "due to" endocarditis (I05-I08, I09.1, I33-I38);

- (3) occlusion and stenosis of precerebral arteries, not resulting in cerebral infarction (I65), *except* embolism
 - occlusion and stenosis of cerebral arteries, not resulting in cerebral infarction (I66) *except* embolism
 - sequela of cerebral infarction (I69.3), except embolism

reported as "due to" endocarditis (I05-I08, I09.1, I33-I38);

- i. any condition described as arteriosclerotic [atherosclerotic] reported as "due to" any neoplasm;
- j. influenza (J09-J11) reported as "due to" any other disease;
- k. a congenital anomaly (Q00-Q99) reported as "due to" any other disease of the individual, except for:
 - a congenital anomaly reported as "due to" a chromosome abnormality or a congenital malformation syndrome
 - pulmonary hypoplasia reported as "due to" a congenital anomaly
- 1. a condition of stated date of onset "X" reported as "due to" a condition of stated date of onset "Y," when "X" predates "Y";
- m. any accident (V01-X59) reported as "due to" any other cause outside this chapter except:
 - (1) any accident (V01-X59) reported as due to epilepsy (G40-G41)
 - (2) a fall (W00-W19) due to a disorder of bone density (M80-M85)
 - (3) a fall (W00-W19) due to a (pathological) fracture caused by a disorder of bone density
 - (4) asphyxia reported as due to aspiration of mucus, blood (W80) or vomitus (W78) as a result of disease conditions
 - (5) aspiration of food (liquid or solid) of any kind (W79) reported as due to a disease which affects the ability to swallow
- n. suicide (X60-X84) reported as "due to" any other cause.

The preceding list does not cover all "highly improbable" sequences, but in other cases the General Principle should be followed unless otherwise indicated.

Acute or terminal circulatory diseases reported as "due to" malignant neoplasm, diabetes or asthma should be accepted as possible sequences in Part I of the certificate. The following conditions are regarded as acute or terminal circulatory diseases:

I21-I22	Acute myocardial infarction
I24	Other acute ischemic heart diseases
I26	Pulmonary embolism
I30	Acute pericarditis
I33	Acute and subacute endocarditis
I40	Acute myocarditis
I44	Atrioventricular and left bundle-branch block
I45	Other conduction disorders
I46	Cardiac arrest
I47	Paroxysmal tachycardia
I48	Atrial fibrillation and flutter
I49	Other cardiac arrhythmias
I50	Heart failure
I51.8	Other ill-defined heart diseases
I60-I68	Cerebrovascular diseases except I67.0-I67.5 and I67.9

B. <u>Diagnostic entities</u>

- 1. <u>One-term entity</u>: A one-term entity is a diagnostic entity that is classifiable to a single ICD-10 code.
 - a. A diagnostic term that contains one of the following adjectival modifiers indicates the condition modified has undergone certain changes and is considered to be a one-term entity.

adenomatous	embolic	hypoxemic	necrotic
anoxic	erosive	hypoxic	obstructed
congestive	gangrenous	inflammatory	obstructive
cystic	hemorrhagic	ischemic	ruptured

(Apply this instruction to these adjectival modifiers **only**)

For code assignment, apply the following criteria in the order stated.

(1) If the modifier and lead term are indexed together, code as indexed.

I (a) Embolic nephritis Code for Record N058

<u>Code to</u> embolic nephritis (N058). The adjectival modifier "embolic" is indexed under Nephritis.

(2) If the modifier is not indexed under the lead term, but "specified" is, use the code for specified (usually .8)

I (a) Obstructive cystitis

Code for Record
N308

<u>Code to</u> cystitis, specified NEC (N308). The adjectival modifier "obstructive" is not indexed under Cystitis, but "specified NEC" is indexed.

(3) If neither the modifier nor "specified" is indexed under the lead term, refer to Volume 1 under the NOS code for the lead term and look for a specified fourth character category.

I (a) Hemorrhagic cardiomyopathy I428

<u>Code to</u> the category for other cardiomyopathies (I428). "Hemorrhagic" is not indexed under cardiomyopathy, neither is cardiomyopathy, specified, NEC indexed. The Classification does provide a code, I428, for "Other cardiomyopathies" in Volume 1.

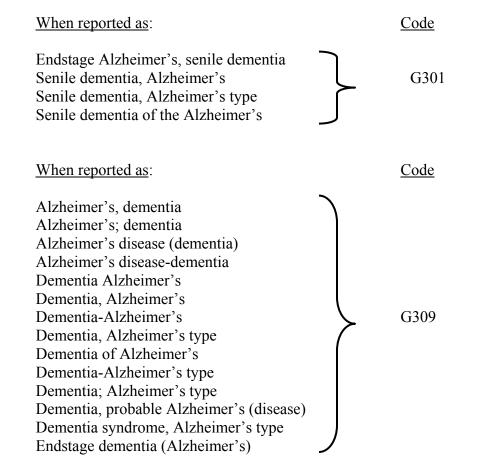
(4) If neither (1), (2) nor (3) apply, code the lead term without the modifier.

I (a) Adenomatous bronchiectasis

Code for Record J47

<u>Code to</u> bronchiectasis NOS (J47). "Adenomatous" is not an index term qualifying bronchiectasis. Code bronchiectasis only, since there is no provision in the Classification for coding "other bronchiectasis."

b. Alzheimer's dementia: Consider the following terms as one term entities and code as indicated:



2. <u>Multiple one-term entity</u>: A multiple one-term entity is a diagnostic entity consisting of two or more contiguous words on a line for which the Classification does not provide a single code for the entire entity but does provide a single code for each of the components of the diagnostic entity. Consider as a multiple one-term entity if each of the components can be considered as separate one-term entities, i.e., they can stand alone as separate diagnoses.

I (a) Hypertensive arteriosclerosis

Codes for Record I10 I709

<u>Code to</u> hypertension (I10). The complete term is not indexed as a one-term entity. Code "hypertensive" and "arteriosclerosis" as separate one-term entities.

EXCEPTION: When any condition classifiable to I20-I25 (except I250) or I60-I69 is qualified as "hypertensive," code to I20-I25 or I60-I69 **only**.

I (a) Hypertensive myocardial ischemia

Code for Record I259

<u>Code to</u> myocardial ischemia (I259). Disregard "hypertensive" since it is modifying an ischemic heart condition.

C. Adjective reported at the end of a diagnostic entity

Code an adjective reported at the end of a diagnostic entity as if it preceded the entity. This applies whether reported in Part I or Part II.

I (a) Arteriosclerosis, hypertensive

Codes for Record

<u>Code to</u> hypertension (I10). The complete term is not indexed as a one-term entity. "Hypertensive" is an adjectival modifier; code as if it preceded the arteriosclerosis.

- D. Adjectival modifier reported with multiple conditions
 - 1. If an adjectival modifier is reported with more than one condition, modify only the first condition.

I (a) Arteriosclerotic nephritis and cardiomyopathy

Codes for Record

<u>Code to</u> arteriosclerotic nephritis (I129). The modifier is applied only to the first condition.

2. If an adjectival modifier is reported with one condition and more than one site is reported, modify all sites.

I (a) Arteriosclerotic cardiovascular and cerebrovascular disease Codes for Record I250 I672

<u>Code to</u> arteriosclerotic cardiovascular disease (I250). The modifier is applied to both conditions, but in this case the selected cause is not modified by the other condition on the record.

3. When an adjectival modifier precedes two different diseases that are reported with a connecting term, modify only the first disease.

I (a) Arteriosclerotic cardiovascular disease
and cerebrovascular disease

Codes for Record
I250 I679

<u>Code to</u> arteriosclerotic cardiovascular disease (I250). The modifier is applied only to the first condition.

E. Parenthetical entries

1. When one medical entity is reported followed by another complete medical entity enclosed in parenthesis, disregard the parenthesis and code as separate terms.

	Codes for Record
I (a) Heart dropsy	I500
(b) Renal failure (CVRD)	N19 I139
(c)	

<u>Code to</u> hypertensive heart and renal disease (I132). Consider line (b) as two separate terms, both of which are complete medical entities.

2. When the adjectival form of words or qualifiers are reported in parenthesis, use these adjectives to modify the term preceding it.

	Codes for Record
I (a) Collapse of heart	I509
(b) Heart disease (rheumatic)	I099

Code to rheumatic heart disease (I099). Use "rheumatic" as a modifier.

3. If the term in parenthesis is not a complete term and is not a modifier, consider as part of the preceding term.

Code for Record

I (a) Metastatic carcinoma (ovarian)

C56

Code to primary ovarian carcinoma (C56).

F. Plural form of disease

Do not use the plural form of a disease or the plural form of a site to indicate multiple.

Codes for Record

I (a) Cardiac arrest

I469

(b) Congenital defects

Q899

Code to congenital defect (Q899); do not code as multiple (Q897).

G. Implied disease

When an adjective or noun form of a site is entered as a separate diagnosis, i.e., it is not part of an entry immediately preceding or following it, assume the word "disease" after the site and code accordingly.

Code for Record

I (a) Myocardial

I515

- (b)
- (c)

Code to myocardial disease (I515).

Codes for Record

I (a) Coronary

I251

(b) Hypertension

I10

(c)

<u>Code to</u> coronary disease (I251). Line I(a) is coded as coronary disease since coronary hypertension is not indexed.

I (a) Renal

I129

(b) Hypertension

<u>Code to</u> renal hypertension (I129). Consider the site, renal, to be a part of the condition that immediately follows it on line b, since Hypertension, renal is indexed.

H. Non-traumatic conditions

Consider conditions that are usually but not always traumatic in origin to be qualified as non-traumatic when reported due to or on the same line with a disease.

I (a) Fat embolism I749 (b) Pathological fracture M844

<u>Code</u> line I(a) as non-traumatic since reported due to a disease.

I. Relating and modifying

Certain conditions are classified in the ICD-10 according to the site affected, e.g.

atrophy enlargement obstruction calcification failure perforation calculus fibrosis rupture congestion gangrene stenosis degeneration hypertrophy stones insufficiency dilatation stricture embolism necrosis

(This list is not all inclusive)

Occasionally, these conditions are reported without specification of site. Relate conditions such as these for which the Classification does not provide an NOS code and conditions which are usually reported of a site. Generally, it may be assumed that such a condition was of the same site as another condition if the Classification provides for coding the condition of unspecified site to the site of the other condition. These coding principles apply whether or not there are other conditions reported on other lines in Part I. Use the following generalizations as a guide in assuming a site:

1. General instructions for implied site of a disease

- a. Conditions of unspecified site reported on the same line
 - (1) When conditions are reported on the same line with or without a connecting term that implies a due to relationship, assume the condition of unspecified site was of the same site as the condition of a specified site.

			Codes for Record
I	(a)	Aspiration pneumonia	J690
	(b)	Cerebrovascular accident due to	I64
	(c)	thrombosis	I633

<u>Code to</u> cerebral thrombosis (I633). Since thrombosis (of unspecified site) is reported on the same line with a condition of a specified site, relate to the specified site.

(2) When conditions of different sites are reported on the same line with the condition of unspecified site, assume the condition of unspecified site was of the same site as the condition immediately preceding it.

	Codes for Record
I (a) ASHD, infarction, CVA	I251 I219 I64
(b)	

Code to heart infarction (I219). Since infarction (of unspecified site) is reported on same line with two conditions of specified sites, relate to the specified site immediately preceding the condition. ASHD links (LMP) with heart infarction

- b. Conditions of unspecified site reported on a separate line
 - (1) If there is only one condition of a specified site reported on the line above or below it, code to this site.

	<u>Codes for Record</u>
I (a) Cholecystitis	K819
(b) Calculus	K802

Code to calculus of gallbladder with other cholecystitis (K801). Calculus of an unspecified site is reported on line (b). The condition on the line above is of a stated site (gallbladder). Therefore, consider line (b) as calculus of gallbladder (K802). This code links (LMC) with cholecystitis.

(2) If there are conditions of different specified sites on the lines above and below it **and** the Classification provides for coding the condition of unspecified site to only one of these sites, code to that site.

			Codes for Record
I	(a)	Intestinal fistula	K632
	(b)	Obstruction	K566
	(c)	Adhesions of peritoneum	K660

<u>Code to</u> intestinal adhesions with obstruction (K565). Since the Classification does not provide a code for obstruction of the peritoneum, relate to the site reported on the line above (intestinal). Adhesions of peritoneum links (LMC) with intestinal obstruction.

(3) If there are conditions of different specified sites on the lines above and below **and** the Classification provides for coding the condition of unspecified site to both of these sites, code the condition unspecified as to site.

		Codes for Record
I	(a) CVA	I64
	(b) Thrombosis	I829
	(c) ASHD	I251

<u>Code to ASHD (I251)</u>. Since the thrombosis is classified to both sites (reported above and below), do not relate.

(4) Do not relate conditions which are not reported in the first position on a line to the line above. It is acceptable to relate conditions not reported as the first condition on a line to the line below.

			Codes for Record
I	(a)	Kidney failure	N19
	(b)	Vascular insufficiency with thrombosis	I99 I219
	(c)	ASHD	I251

<u>Code to</u> cardiac thrombosis (I219). Relate thrombosis to line below. ASHD links (LMP) with heart thrombosis.

2. Relating specific categories

a. When ulcer, site unspecified or peptic ulcer NOS is reported causing, due to, or on the same line with gastrointestinal hemorrhage, code peptic ulcer NOS (K279).

			Codes for Record
I	(a)	Gastrointestinal hemorrhage	K922
	(b)	Peptic ulcer	K279

<u>Code to</u> peptic ulcer with hemorrhage (K274). Do not relate peptic ulcer to gastrointestinal. Peptic ulcer links (LMC) with gastrointestinal hemorrhage.

b. When ulcer NOS (L984) is reported causing, due to, or on the same line with diseases classifiable to K20-K22, K30-K31, and K65, code peptic ulcer NOS (K279).

I (a) Peritonitis K659
(b) Ulcer K279

Code to peptic ulcer (K279).

c. When hernia (K40-K46) is reported with disease(s) of unspecified site(s), relate the disease of unspecified site to the intestine.

I (a) Hernia with obstruction Codes for Record K469 K566

<u>Code to</u> hernia with obstruction (K460). Relate obstruction to intestine. Hernia links (LMC) with intestinal obstruction.

d. When calculus NOS or stones NOS is reported with pyelonephritis, code to N209 (urinary calculus).

I (a) Calculus with pyelonephritis

Codes for Record
N209 N12

<u>Code to</u> urinary calculus (N209).

- e. When arthritis (any type) is reported with
 - Contracture code contracture of the site

• Deformity – code deformity acquired of the site

If no site is reported or if site is not indexed, code contracture or deformity, joint.

			Codes for Record
I	(a)	Phlebitis	I809
	(b)	Deformities	M219
	(c)	Osteoarthritis lower limbs	M199

Code to osteoarthritis lower limbs (M199).

- f. When embolism, infarction, occlusion, thrombosis NOS is reported
 - from a specified site code the condition of the site reported
 - of a site from a specified site code the condition to both sites reported

		Codes for Record
I	(a) Congestive heart failure	I500
	(b) Embolism from heart	I2190
	(c) Arteriosclerosis	I709

Code to cardiac embolism (I219). Relate embolism to site reported.

g. Relate a condition of unspecified site to the complete term of a multiple site entity. If it is not indexed together, relate the condition to the site of the complete indexed term.

		Codes	for Record
1. 1	Cardiorespiratory arrest with	I469	I509

(b) insufficiency

<u>Code to</u> heart failure (I509). Since cardiorespiratory arrest is indexed to a heart condition, relate insufficiency to heart.

h. When vasculitis NOS is reported, apply the general instructions for relating and modifying.

			Codes for Record
I	(a)	Renal failure	N19
	(b)	Vasculitis	I778

<u>Code</u> Vasculitis, kidney (I778). Relate vasculitis to the site reported on line I (a).

3. Exceptions to relating and modifying instructions:

Vascular disease NOS

a. Do not relate the following conditions:

Arteriosclerosis
Congenital anomaly NOS
Hypertension
Infection NOS (refer to Section III, Part K, #6)
Neoplasms
Paralysis

	Codes for Record
I (a) Cardiac arrest	I469
(b) Congenital anomaly	Q899

Code to congenital anomaly NOS (Q899). Do not relate to cardiac.

b. Do not relate hemorrhage when causing a condition of a specified site. Relate hemorrhage to site of disease reported on **same** line or line **below** only.

I (a) Respiratory failure J969
(b) Hemorrhage R5800

Code to hemorrhage NOS (R58). Do not relate to respiratory.

c. Do not relate conditions classified to R00-R99 except:

Gangrene and necrosis	R02
Hemorrhage	R5800
Regurgitation	R11
Stricture and stenosis	R688

I (a) Pneumonia with gangrene Codes for Record
J189 J850

<u>Code to</u> gangrene of lung (J850). Relate gangrene to pulmonary, the site of the disease reported on the same line, since gangrene is one of the exceptions. Pneumonia is a direct sequel (DS) of pulmonary gangrene.

d. Do not relate a disease condition that, by the name of the disease, implies a disease of a specified site unless it is obviously an erroneous code. If not certain, refer to supervisor.

I (a) Encephalopathy, cirrhosis Codes for Record G934 K746

<u>Code to</u> encephalopathy (G934). Do not relate encephalopathy to liver since the name of the disease implies a disease of a specific site, brain.

J. Coding conditions classified to injuries as disease conditions

- 1. Some conditions (such as injury, hematoma or laceration) of a specified organ are indexed directly to a traumatic category but may not always be traumatic in origin. Consider these types of conditions to be qualified as nontraumatic and code as nontraumatic when reported:
 - due to or on the same line with a disease
 - due to: drug poisoning drug therapy

If there is provision in the Classification for coding the condition that is considered to be qualified as nontraumatic as such, code accordingly. Otherwise, code to the category that has been provided for "Other" diseases of the organ (usually .8).

75

		Codes for Record
I	(a) Laceration heart	I518
	(b) Myocardial infarction	I219
	(c)	

<u>Code to</u> myocardial infarction (I219) selected by General Principle. Since laceration heart is reported due to myocardial infarction, consider the laceration to be nontraumatic.

			Codes for Record
I	(a)	Subdural hematoma	I620
	(b)	CVA	I64
	(c)		

<u>Code to</u> nontraumatic subdural hematoma (I620) since reported due to CVA. Cerebrovascular accident, selected by the General Principle, is considered a general term and nontraumatic subdural hematoma is preferred as the more informative term by application of Rule D (SMP).

			<u>Codes</u>	for Rec	<u>ord</u>
I	(a)	Cardiorespiratory failure	R092		
	(b)	Intracerebral hemorrhage	I619		
	(c)	Subdural hematoma, cerebral meningioma	I620	D320	

<u>Code to</u> cerebral meningioma (D320). Subdural hematoma is considered to be nontraumatic since it is reported on the same line with cerebral meningioma. The nontraumatic subdural hematoma selected by Rule 1 is a direct sequel (Rule 3) to cerebral meningioma.

2. Some conditions are indexed directly to a traumatic category but the Classification also provides a nontraumatic category. When these conditions are reported due to or with a disease and an external cause is reported on the record or the Manner of Death box is checked as Accident, Homicide, Suicide, Pending Investigation or Could not be determined, consider the condition as traumatic.

Ι	(a) Subdural I (b) CVA (c)	nematoma	Codes for Record S065 I64
II			W18
	Accident	Fell while walking	

<u>Code to</u> other fall on the same level (W18). Subdural hematoma is considered to be traumatic as indexed since "accident" is reported in the Manner of Death box.

	Codes for Record
(a) Cerebral hematoma with	S068 I672
(b) cerebral arteriosclerosis	
(c)	
Π	X599
Accident	

<u>Code to</u> accident NOS (X599). Cerebral hematoma is considered traumatic as indexed since "accident" is reported in the Manner of Death box.

3. Some conditions are indexed directly to a traumatic category, but the Classification also provides a nontraumatic category. When these conditions are reported and the Manner of Death box is checked as Natural, consider these conditions as nontraumatic unless the condition is reported due to or on the same line with an injury or external cause. This instruction applies only to conditions with the term "nontraumatic" in the Index.

I (a) Subdural hematoma I620
(b)

II

Natural

<u>Code to</u> nontraumatic subdural hematoma (I620). The subdural hematoma is considered to be nontraumatic since "Natural" is reported in the Manner of Death box and is selected by application of General Principle.

I	(a) Subdur	al	hematoma	Codes f I620	or Record
II	(c) Fracture hip)		S720	W19
	Natural		Fell in hospital		

<u>Code to</u> nontraumatic subdural hematoma (I620). The subdural hematoma is considered to be nontraumatic since "Natural" is reported in the Manner of Death box and is selected by application of General Principle.

	Codes for Record
I (a) Subdural hematoma	S065
(b) Open wound of head	S019
II Fell in hospital	W19
Natural	

<u>Code to</u> unspecified fall (W19). Even though Natural is reported in the Manner of Death box, the subdural hematoma is reported due to an injury.

K. Intent of certifier

In order to assign the most appropriate code for a given diagnostic entity, it may be necessary to take other recorded information and the order in which the information is reported into account. It is important to interpret this information properly so the meaning intended by the certifier is correctly conveyed. The following instructions help to determine the intent of the certifier. Apply Intent of Certifier instructions to "See also" terms in the Index as well.

For the following conditions, use the causation tables to determine if the NOS code from the title or the alternative code listed below the title should be used in determining a sequence. If the alternative code forms an acceptable sequence with the condition reported below it, then that sequence should be accepted.

- 1. Other and unspecified gastroenteritis and colitis of unspecified origin (A099)
 - a. <u>Code</u> A090 (Gastroenteritis and colitis of infectious origin)

When reported due to:

A000-B99

R75

Y431-Y434

Y632

Y842

			<u>Codes for Record</u>
I	(a)	Enteritis	A090
	(b)	Listeriosis	A329

<u>Code</u> I(a) gastroenteritis and colitis of infectious origin, A090, since enteritis is reported due to a condition classified to A329.

EXCEPTION: When the enteritis is reported due to another infectious condition or an organism classified to A49 or B34, refer to Section III, 6. Organisms and Infections.

b. <u>Code</u> K529 (Noninfective gastroenteritis and colitis, unspecified) when reported due to conditions listed in the causation table under address code K529.

			Codes for Record
I	(a)	Enteritis	K529
	(b)	Abscess of intestine	K630

<u>Code to K630</u>. The code K630 is listed as a subaddress to K529 in the causation table, so this sequence is accepted.

2. Spinal Abscess (A180)

<u>Code</u> M462 (Nontuberculous spinal abscess):

When reported due to:

A400-A419	H650-H669	M910-M939
A500	H950-H959	M960-M969
A509	J00-J399	N10-N12
A527	J950-J959	N136
A539	K650-K659	N151
B200-B24	K910-K919	N159
B89	L00-L089	N288
B99	M000-M1990	N340-N343
C412	M320-M351	N390
C760	M359	N700-N768
C795	M420-M429	N990-N999
C810-C969	M45-M519	R75
D160-D169	M600	S000-T983
D480	M860-M889	
D550-D589	M894	

			Codes for Record
I	(a)	Spinal Abscess	M462
	(b)	Staphylococcal septicemia	A412

<u>Code</u> I(b) A412, staphylococcal septicemia. The code A412 is listed as a subaddress to M462 in the causation table; therefore, this sequence is accepted.

3. Charcot's Arthropathy (A521)

Code G98 (Arthropathy, neurogenic, neuropathic (Charcot's), nonsyphilitic):

When reported due to:

A30	Leprosy	G608	Hereditary sensory neuropathy
E10-E14	Diabetes mellitus	G901	Familial dysautonomia
E538	Subacute combined	G950	Syringomyelia
	degeneration (of spinal	Q059	Spina bifida, unspecified
	cord)	Y453	Indomethacin
F101	Alcohol abuse	Y453	Phenylbutazone
F102	Alcoholism	Y427	Corticosteroids
G600	Hypertrophic interstitial neuropathy		
G600	Peroneal muscular atrophy		

			Codes for Record
I	(a)	Charcot's arthropathy	G98
	(b)	Diabetes	E149

<u>Code to</u> diabetes with other specified complications (E146). Since the E149 is listed as a subaddress under G98 in the Causation Table, use G98 for the Charcot's arthropathy. The diabetes selected by general principle links (LDC) with Charcot's arthropathy.

4. General Paresis (A521)

a. <u>Code</u> G839 (Paralysis) when reported due to or on the same line with conditions listed in the causation table under G839.

Codes for Record

I (a) General paresis and CVA

G839 I64

(b)

(c)

<u>Code to CVA</u> (I64). Since I64 is listed as a subaddress to G839 in the causation table, use G839 as the code for general paresis. The paresis selected by Rule 2 is a direct sequel (DS) to CVA.

b. <u>Code</u> T144 (Paralysis, traumatic) when reported due to or on the same line with a nature of injury or external cause.

	Codes for Record
I (a) General paresis	T144
(b) Brain injury	S069
(c)	
II Auto accident	V499

<u>Code to</u> auto accident (V499). General paresis due to S069 is coded as traumatic. The codes S00-T98 are invalid for underlying cause so the external cause code is selected.

5. Viral Hepatitis (B161, B169, B171-B179)

Code:

For Viral Hepatitis in Categories	Chronic Viral Hepatitis
B161	B180
B169	B181
B171	B182
B172	B188
B178	B188
B179	B189

When reported as causing liver conditions in:

K721, K7210 K740-K742 K744-K746

			Codes for Record
I	(a)	Cirrhosis of liver	K746
	(b)	Viral hepatitis B	B181

<u>Code to</u> chronic viral hepatitis B (B181). Code I(b) as chronic viral hepatitis B, since reported as causing a condition classified to K746.

6. Organisms and Infections NOS (B99)

To code organisms and infections correctly, it is necessary to recognize organisms and infectious conditions. In order to apply the correct instruction, it is also necessary to know how the organisms are classified. There are separate instructions depending on whether the organism is bacterial, viral or other organisms. Listed below are examples of organisms and infectious conditions.

Organisms

Bacterial organisms classified to A49	Viral organisms classified to B34	Organisms classified <u>other</u> than A49 or B34
Escherichia coli Haemophilus influenzae Pneumococcal Staphylococcal Streptococcal	Adenovirus Coronavirus Coxsackie Enterovirus Parvovirus	Aspergillus Candida Cytomegalovirus Fungus Meningococcal

Infectious conditions

Abscess	Infection	Sepsis, Septicemia
Bacteremia	Pneumonia	Septic shock
Empyema	Pyemia	Words ending in "itis"

These lists are <u>NOT</u> all inclusive. Use them as a guide.

In order to arrive at the correct underlying cause, the medical entities must first be coded correctly. The following instructions demonstrate how to assign the codes for the record when dealing with infectious conditions. Once the codes for the record are assigned, the selection and modification rules are applied to determine the underlying cause.

In order to determine which infection instruction to use, refer to the Index under the named organism or under Infection, named organism.

- a. Bacterial organisms and infections classified to A49 and Viral organisms and infections classified to B34
 - (1) When an infectious or inflammatory condition is reported and
 - (a) Is preceded or followed by a condition classified to A49 or B34 or
 - (b) A condition classifiable to A49 or B34 is reported as the only entry or the first entry on the next lower line **or**
 - (c) Is followed by a condition classified to A49 or B34 separated by a connecting term not indicating a due to relationship
 - (i) If a single code is provided for the infectious or inflammatory condition modified by the condition classified to A49 or B34, use this code. Do not assign a separate code for the condition classifiable to A49 or B34. It may be necessary to use "due to" or "in" in the Index to assign the appropriate code.

Code for Record A044

I (a) E. Coli diarrhea

<u>Code to</u> other intestinal E. coli infections (A044). Code as indexed under Diarrhea, due to, Escherichia coli.

Code for Record J129

I (a) Pneumonia

(b) Viral infection

<u>Code to</u> viral pneumonia, unspecified (J129). Code as indexed under Pneumonia, viral.

Codes for Record

G000 A413

I (a) Meningitis and sepsis

(b) H. Influenzae

<u>Code to</u> Haemophilus meningitis (G000). Assign the codes for the record following the Index under Meningitis, Haemophilus (influenzae) and Septicemia, Haemophilus influenzae.

Code for Record

I (a) Sepsis with staph

A412

<u>Code to</u> septicemia due to unspecified staphylococcus (A412). Code as indexed under Septicemia, staphylococcus.

Code for Record

I (a) Pneumonia \bar{c} MRSA

J152

<u>Code to</u> pneumonia due to staphylococcus (J152). Code as indexed under Pneumonia, MRSA (methicillin resistant staphylococcus aureus).

(ii) If (i) does not apply, and the Index provides a code for the infectious or inflammatory condition qualified as "bacterial," "infectious," "infective" or "viral," assign the appropriate code based on the reported type of organism. Do not assign a separate code for the condition classified to A49 or B34.

Code for Record

I (a) Coxsackie virus pneumonia

J128

<u>Code to</u> other viral pneumonia (J128). Since Coxsackie virus is not specifically listed under pneumonia, code as indexed under Pneumonia, viral, specified NEC.

Code for Record

K650

I (a) Peritonitis

(b) Campylobacter

<u>Code to</u> acute peritonitis (K650). Since Campylobacter is not specifically listed under peritonitis, code as indexed under Peritonitis, bacterial.

Code for Record

I (a) Pneumonia with coxsackie virus

J128

<u>Code to</u> other viral pneumonia (J128). Since coxsackie virus is not specifically listed under pneumonia, code as indexed under Pneumonia, viral, specified NEC.

(iii) If (i) and (ii) do not apply, assign the NOS code for the infectious or inflammatory condition. Do not assign a separate code for the condition classified to A49 or B34.

Code for Record

I (a) Klebsiella urinary tract infection

N390

<u>Code to</u> urinary tract infection (N390). The Index does not provide a code for Infection, urinary tract specified as bacterial, infectious, infective, or Klebsiella; therefore, code as indexed under Infection, urinary tract.

Code for Record

I (a) Pyelonephritis

N12

(b) Staphylococcus

<u>Code to</u> pyelonephritis, unspecified (N12). The Index does not provide a code for pyelonephritis specified as bacterial, infectious, infective, or staphylococcal; therefore, code pyelonephritis NOS.

Code for Record

I (a) Pyelonephritis and pseudomonas

N12

<u>Code to</u> pyelonephritis, unspecified (N12). The index does not provide a code for pyelonephritis specified as bacterial, infectious, infective, or pseudomonas; therefore, code to pyelonephritis NOS.

- b. Organisms and infections classified to categories other than A49 and B34
 - (1) When an infectious or inflammatory condition is reported and
 - (a) Is preceded by a condition classifiable to Chapter I other than A49 or B34
 - (i) Refer to the Index under the infectious or inflammatory condition. If a single code is provided for this condition, modified by the condition from Chapter I, use this code. It may be necessary to use "due to" or "in" in the Index to assign the appropriate code.

Code for Record

I (a) Cytomegaloviral pneumonia

B250

<u>Code to</u> cytomegaloviral pneumonitis (B250). Code as indexed under Pneumonia, cytomegaloviral.

(ii) If (i) does not apply, refer to Volume 1, Chapter I to determine if the Classification provides an appropriate fourth character. Indications of appropriate fourth characters for sites would be "of other sites," "other specified organs," or "other organ involvement."

Code for Record

I (a) Candidiasis peritonitis B378

<u>Code to</u> candidiasis of other sites (B378). Since this term is not indexed together, refer to Volume 1 and select the fourth character .8, candidiasis of other sites.

(iii) If (i) and (ii) does not apply, code as two separate conditions.

Codes for Record B279 J029

I (a) Mononucleosis pharyngitis

<u>Code to</u> infectious mononucleosis, unspecified (B279). To assign the codes for the record, note that this term is not indexed together and Volume 1 does not provide an appropriate fourth character under B27.-; therefore, consider as two separate conditions.

- (b) A condition from Chapter I other than A49 or B34 is reported as the only entry or the first entry on the next lower line
 - (i) Code each condition as indexed where reported.

Codes for Record

I (a) Peritonitis K659
(b) Candidiasis B379

<u>Code to</u> candidiasis of other sites (B378). Candidiasis is selected by the General Principle, and is a (SDC) with peritonitis. To assign the codes for the record, note that candidiasis is classified to a condition other than A49 or B34.

- (c) A condition from Chapter I other than A49 or B34 is reported separated by a connecting term not indicating a due to relationship
 - (i) Code each condition as indexed where reported.

I (a) Pneumonia with candidiasis

Codes for Record J189 B379

<u>Code to</u> candidiasis, unspecified (B379). Pneumonia, selected by Rule 2 is a direct sequel (DS) of the candidiasis. To assign codes for the record, note that candidiasis is classified to a condition other than A49 or B34.

c. Do not use HIV or AIDS to modify an infectious or inflammatory condition. Consider as two separate conditions.

I (a) HIV pneumonia

Codes for Record

B24 J189

<u>Code to HIV</u> disease with other infectious and parasitic diseases (B208). HIV, selected by Rule 2, links (LMC) with pneumonia into a combination code of B208.

- d. When an infectious or inflammatory condition is reported and
 - (1) Infection NOS is reported as the only entry or the first entry on the next lower line
 - Code the infectious or inflammatory condition where it is entered on the certificate and do not enter a code for infection NOS, but take into account if it modifies the infectious condition.

Codes for Record

I (a) Cholecystitis & hepatitis

K819 B159

(b) Infection

Code to cholecystitis, unspecified (K819). To assign the codes for the record, note that infection is the only condition on (b). Code cholecystitis as indexed. Cholecystitis modified by infection is coded to cholecystitis NOS. Take into account that infection also modifies hepatitis and code as indexed under Hepatitis, infectious.

I (a) Meningitis G039
(b) Infection & brain tumor D432

<u>Code to</u> neoplasm of uncertain or unknown behavior of brain (D432). To assign the codes for the record, note that infection is the first entry on (b). Code meningitis as indexed. Meningitis modified by infection is coded to meningitis NOS.

e. When any condition is reported and a generalized infection such as bacteremia, fungemia, sepsis, septicemia, systemic infection, viremia is reported on a lower line, do not modify the condition by the generalized infection.

			Codes for Record
I	(a)	Bronchopneumonia	J180
	(b)	Septicemia	A419

<u>Code to</u> septicemia, unspecified (A419) by General Principle. To assign the codes for the record, note that septicemia is a generalized infection and doesn't modify the bronchopneumonia.

7. Eaton-Lambert syndrome (C80)

Code G708 (Eaton-Lambert syndrome unassociated with neoplasm)

When reported on a record without a condition from the following categories also reported:

C000-D489

Male, 57 years old	Codes for Record
I (a) Aspiration pneumonia	J690
(b) Eaton-Lambert syndrome	G708

<u>Code</u> Eaton-Lambert syndrome unassociated with neoplasm (G708) since there is no condition from categories C000 – D489 reported anywhere on the record.

Female, 69 years old	Codes for Record
I (a) Eaton-Lambert syndrome	C80
(b) Small cell lung cancer	C349

<u>Code to</u> malignant neoplasm of lung (C349). <u>Code</u> I(a) Eaton-Lambert syndrome (C80) since there is a condition from categories C000-D489 reported on the record.

8. Erythremia (C940)

<u>Code</u> D751 (Secondary erythremia) when reported due to conditions listed in the causation table under address code D751.

Codes for Record
A419
D751
D45

<u>Code to</u> D45. The code D45 is listed as a subaddress to D751 in the causation table so this sequence is accepted.

9. Polycythemia (D45)

<u>Code</u> D751 (Secondary polycythemia) when reported due to conditions listed in the causation table under address code D751.

	Codes for Record
I (a) Polycythemia	D751
(b) Pneumonia	J189

<u>Code to</u> J189. The code J189 is listed as a subaddress to D751 in the causation table so this sequence is accepted.

10. Hemolytic Anemia (D589)

<u>Code</u> D594 (Secondary hemolytic anemia) when reported due to conditions listed in the causation table under address code D594.

	<u>Codes for Record</u>
I (a) Hemolytic anemia	D594
(b) Hairy cell leukemia	C914
(c)	

<u>Code to</u> C914. The code C914 is listed as a subaddress to D594 in the causation table so this sequence is accepted.

11. Sideroblastic Anemia (D643)

a. <u>Code</u> D641 (Secondary sideroblastic anemia due to disease) when reported due to conditions listed in the causation table under address code D641.

			Codes for Record
I	(a)	Pneumonia	J189
	(b)	Sideroblastic anemia	D641
	(c)	Alcoholic cirrhosis	K703

<u>Code to K703</u>. The code K703 is listed as a subaddress to D641 in the causation table so this sequence is accepted.

b. <u>Code</u> D642 (Secondary sideroblastic anemia due to drugs or toxins) when reported due to conditions listed in the causation table under address code D642.

			Codes for Record
I	(a)	CHF	I500
	(b)	Sideroblastic anemia	D642
	(c)	Chloramphenicol	Y402

<u>Code to</u> D642. The code Y402 is listed as a subaddress to D642 in the causation table so this sequence is accepted. Since the condition being treated is not stated for this drug therapy and the complication is indexed to Chapters I-XVIII, select the complication as the underlying cause.

12. Hemorrhagic Purpura NOS (D693)

<u>Code</u> D690 (Hemorrhagic purpura not due to thrombocytopenia) when reported due to conditions listed in the causation table under address code D690.

			Codes for Record
I	(a)	CVA	I64
	(b)	Hemorrhagic purpura	D690
	(c)	Leukemia	C959

<u>Code to C959</u>. The code C959 is listed as a subaddress to D690 in the causation table so this sequence is accepted.

13. Thrombocytopenia (D696)

<u>Code</u> D695 (Secondary thrombocytopenia) when reported due to conditions listed in the causation table under address code D695.

			Codes for Record
I	(a)	Multiple hemorrhages	R5800
	(b)	Thrombocytopenia	D695
	(c)	Cancer lung	C349

<u>Code to C349</u>. The code C349 is listed as a subaddress to D695 in the causation table so this sequence is accepted.

14. Hyperparathyroidism (E213)

<u>Code</u> E211 (Secondary hyperparathyroidism) when reported due to conditions listed in the causation table under address code E211.

			Codes for Record
I	(a)	Hypercalcemia	E835
	(b)	Hyperparathyroidism	E211
	(c)	Cancer parathyroid gland	C750

<u>Code to</u> C750. The code C750 is listed as a subaddress to E211 in the causation table so this sequence is accepted.

15. Korsakov's Disease, Psychosis or Syndrome (F106)

<u>Code</u> F04 (nonalcoholic Korsakov's disease) when reported due to conditions listed in the causation table under address code F04.

		Codes for Record
I	(a) Korsakoff's psychosis	F04
	(b) Wernicke's encephalopathy	E512
	(c)	

<u>Code to E512</u>. The code E512 is listed as a subaddress to F04 in the causation table so this sequence is accepted.

16. Psychosis (any F29)

<u>Code</u> F09 (Psychosis, organic NEC) when reported due to or on the same line with conditions listed in the causation table under address code F09.

			<u>Code</u>	s for Record
I	(a)	Pneumonia	J189	
	(b)	Psychosis - cerebrovascular	F09	I672
	(c)	arteriosclerosis		
	(d)	Arteriosclerosis	I709	

<u>Code to</u> I672. The code I709 is listed as a subaddress to F09 in the causation table so this sequence is accepted. Arteriosclerosis will link (LMP) with cerebrovascular arteriosclerosis in the modification table.

17. Mental Disorder (any F99)

<u>Code</u> F069 (Organic mental disorder)

When reported due to or on the same line with conditions listed in the causation table under address code F069.

			Codes for Record
I	(a)	Cardiorespiratory arrest	I469
	(b)	Heart failure	I509
	(c)	Mental disorder	F069
	(d)	Multiple sclerosis	G35

<u>Code to</u> G35. The code G35 is listed as a subaddress to F069 in the causation table so this sequence is accepted.

18. Parkinson's Disease (G20)

Advanced Parkinson's Disease (G2000) Grave Parkinson's Disease (G2000)

Severe Parkinson's Disease (G2000)

a. <u>Code</u> G214 (Vascular parkinsonism) when reported due to conditions listed in the causation table under address code G214.

b. Code G219 (Secondary parkinsonism) when reported due to:

B060	B949	R75	Y20-Y369
B200-B24	F200-F209	S000-T357	Y600-Y849
B261	G000-G039	T66-T876	Y850-Y872
B375	G041-G09	T900-T982	Y881-Y899
B900	G20-G2000	T983	
B902	G218-G219	X50-X599	
B91	G300-G309	X70-X84	
B941	1950-1959	X91-Y09	
	B200-B24 B261 B375 B900 B902 B91	B200-B24 F200-F209 B261 G000-G039 B375 G041-G09 B900 G20-G2000 B902 G218-G219 B91 G300-G309	B200-B24 F200-F209 S000-T357 B261 G000-G039 T66-T876 B375 G041-G09 T900-T982 B900 G20-G2000 T983 B902 G218-G219 X50-X599 B91 G300-G309 X70-X84

1. I (a) Parkinsonism G214 (b) Arteriosclerosis I709

(c)

<u>Code to</u> G214 (Vascular parkinsonism) when reported due to conditions listed in the causation table under G214.

2. I (a) Parkinson's disease G219
(b) Tuberculous meningitis A170
(c)

<u>Code to</u> G219 (Secondary parkinsonism) when reported due to conditions listed in the causation table under G219.

3. I (a) Secondary Parkinson's disease G219

(b)

(c)

Code to G219 as indexed.

19. Cerebral Sclerosis (G379)

Code I672 (Cerebrovascular atherosclerosis)

a. When reported due to or on the same line with conditions listed in the causation table under address code I672.

	Codes for Record
I (a) Cerebral sclerosis	I672
(b) Diabetes	E149

<u>Code to</u> E149. The code E149 is listed as a subaddress to I672 in the causation table so this sequence is accepted

b. When reported as causing:

I600-I679 I690-I698

	Codes for Record
I (a) Cerebral thrombosis	I633
(b) Cerebral sclerosis	I672

<u>Code to</u> I633. Code (b) as cerebrovascular atherosclerosis since reported as causing a cerebral thrombosis. Cerebrovascular atherosclerosis will link (LMP) with cerebral thrombosis.

20. Myopathy (G729)

Code I429 (Cardiomyopathy)

When reported due to:

A150-A1690	E648-E649	R54
A178	E660-E669	R75
A181	E740	T360-T66
A188	E760-E769	T97
B332	E831	X45
B560-B575	E880-E889	X65
B948	I00-I259	Y15
D500-D649	I300-I4290	Y400-Y599
D758	I514-I5150	Y842
E100-E149	I700-I709	Y86-Y872
E40-E519	P200-P220	Y883
E639	P916	
E641	R31	

			Codes for Record
I	(a)	Myopathy	I429
	(b)	ASHD	I251
	(c)		

<u>Code to I251</u>. The code I251 is listed as a subaddress to I429 in the causation table so this sequence is accepted.

21. Paralysis (any G81, G82, or G83 excluding senile paralysis)

<u>Code</u> the paralysis for decedent age 28 days and over to G80 (Infantile cerebral palsy) with appropriate fourth character:

When reported due to:

P000- P969

Female, 3 months				Codes for Record	
I (a) Pneumonia			1 wk	J189	
	(b)	Paraplegia	3 mos	G808	
	(c)	Injury spinal cord	since birth	P115	

<u>Code to</u> P115. Code the paraplegia to infantile cerebral palsy when reported due to a newborn condition.

22. Varices NOS and Bleeding Varices NOS (I839)

- a. Code I859 (Esophageal varices) or
- b. Code I850 (Bleeding esophageal varices)

When reported due to or on same line with:

Alcoholic disease classified to: F101-F109

Liver diseases classified to: B150-B199, B251, B942, K700-K769

Toxic effect of alcohol classified to: T510-T519, T97

	Codes for Record
I (a) Varices	I859
(b) Cirrhosis of liver	K746

<u>Code to K746</u>. The code K746 is listed as a subaddress to I859 in the causation table; therefore, this sequence is accepted.

23. Pneumoconiosis (J64)

<u>Code</u> J60 (Coal worker's pneumoconiosis)

When Occupation is reported as:

Coal miner Coal worker Miner

Occupation: Coal Miner

I (a) Bronchitis

(b) Pneumoconiosis

Codes for Record
J40
J60

<u>Code to</u> J60. Pneumoconiosis becomes coal worker's pneumoconiosis when occupation is reported as coal miner.

24. Alveolar Hemorrhage (diffused) (K088)

<u>Code</u> R048 (Lung hemorrhage) when reported with conditions listed in the causation table under address R048.

		Codes for Record
I (a)	Respiratory failure	J969
(b)	Alveolar hemorrhage	R048

<u>Code to</u> R048. The alveolar hemorrhage is reported on the record with a condition listed in the causation table under address R048.

25. Diaphragmatic Hernia in K44.-

<u>Code</u> Q790 (Congenital diaphragmatic hernia) when reported as causing hypoplasia or dysplasia of lung NOS (Q336).

		Codes for Record
I	(a) Lung dysplasia	Q336
	(b) Diaphragmatic hernia	Q790
	(c)	

<u>Code to</u> congenital diaphragmatic hernia (Q790). The code Q790 is listed as a subaddress to Q336 in the causation tables; therefore, this sequence is accepted.

26. Laennec's Cirrhosis NOS (K703)

Code K746 (Nonalcoholic Laennec's cirrhosis)

When reported due to:

A000-B99	K710-K718	Y574-Y599
C000-D539	K730-K760	Y640
D730-D739	K761	Y86
E02-E0390	K763	Y870-Y872
E100-E149	K768-K851	Y880
E500-E519	K853-K859	Y881
E52	K861-K909	
E530-E849	Q410-Q459	
F110-F169	Q900-Q999	
F180-F199	R75	
I050-I099	T360-T509	
I110-I119	T520-T659	
I130-I4250	T97	
I427-I519	X40-X44	
I81	X46-X49	
K500-K519	Y400-Y572	
K630-K639	Y573	

			Codes for Record
I	(a)	Cardiac arrest	I469
	(b)	Laennec's cirrhosis	K746
	(c)	Diabetes	E149

<u>Code to</u> E149. The code E149 is listed as a subaddress to K746 in the causation table; therefore, this sequence is accepted.

27. Biliary Cirrhosis NOS (K745)

<u>Code</u> K744 (Secondary biliary cirrhosis)

When reported due to conditions listed in the causation table under address code K744.

			Codes for Record
I	(a)	Biliary cirrhosis	K744
	(b)	Carcinoma pancreas	C259
	(c)		

98

<u>Code to C259</u>. The code C259 is listed as a subaddress to K744 in the causation table; therefore, this sequence is accepted.

28. <u>Lupus Erythematosus (L930)</u>

<u>Lupus (L930)</u>

<u>Code</u> M321 (Systemic lupus erythematosus with organ or system involvement)

When reported as causing a disease of the following systems:

Anemia

Circulatory (including cardiovascular,

(b) Lupus erythematosus

lymph nodes, spleen)

Gastrointestinal

Musculoskeletal

Respiratory

Thrombocytopenia

I (a) Nephritis

Urinary

Codes for Record N059 M321

(c)

<u>Code to M321</u>. Lupus is reported as causing a disease of the urinary system; therefore, it is coded as systemic lupus erythematosus.

29. Gout (M109)

Code M104 (Secondary gout)

When reported due to conditions listed in the causation table under address code M104.

			Codes for Record
I	(a)	Perforated gastric ulcer	K255
	(b)	Gout	M104
	(c)	Waldenstrom's macroglobulinemia	C880

<u>Code to</u> C880. The code C880 is listed as a subaddress to M104 in the causation table; therefore, this sequence is accepted.

30. <u>Kyphosis (M402)</u>

<u>Code</u> M401 (Secondary kyphosis)

When reported due to conditions listed in the causation table under address code M401.

			Codes for Record
I	(a)	COPD	J449
	(b)	Kyphosis	M401
	(c)	Spinal osteoarthritis	M479

<u>Code to M479</u>. The code M479 is listed as a subaddress to M401 in the causation table; therefore, this sequence is accepted.

31. <u>Scoliosis (M419)</u>

<u>Code</u> M415 (Secondary scoliosis)

When reported due to conditions listed in the causation table under address code M415.

			Codes for Record
I	(a)	Pneumonia	J189
	(b)	Scoliosis	M415
	(c)	Progressive systemic sclerosis	M340

<u>Code to M340</u>. The code M340 is listed as a subaddress to M415 in the causation table; therefore, this sequence is accepted.

32. Osteonecrosis (M879)

<u>Code</u> M873 (Secondary osteonecrosis)

When reported due to conditions listed in the causation table under address code M873.

			Codes for Record
I	(a)	Septicemia	A419
	(b)	Osteonecrosis hip	M873
	(c)	Infective myositis	M600

<u>Code to M600</u>. The code M600 is listed as a subaddress to M873 in the causation table; therefore, this sequence is accepted.

C - 1 - - C - - D - - - - 1

33. Cesarean Delivery for Inertia Uterus (O622)

Hypotonic Labor (O622)

Hypotonic Uterus Dysfunction (O622)

Inadequate Uterus Contraction (O622)

Uterine Inertia During Labor (O622)

<u>Code</u> O621 (Secondary uterine inertia)

When reported due to conditions listed in the causation table under address code O621.

			<u>Codes for Record</u>
I	(a)	Uterine inertia	O621
	(b)	Diabetes mellitus of pregnancy	O249

<u>Code to O249</u>. The code O249 is listed as a subaddress to O621 in the causation table; therefore, this sequence is accepted.

34. Brain Damage, Newborn (P112)

<u>Code</u> P219 (Anoxic brain damage, newborn) when reported due to conditions listed in the causation table under address P219.

Male, 9 hours	Codes for Record
I (a) Brain damage	P219
(b) Congenital heart disease	O249

<u>Code to Q249</u>. The code Q249 is listed as a subaddress to P219 in the causation table; therefore, this sequence can be accepted.

35. Intracranial Nontraumatic Hemorrhage of Fetus and Newborn (P52)

<u>Code</u> P10 (Intracranial laceration and hemorrhage due to birth injury) with the appropriate fourth character.

When reported due to conditions listed in the causation table under address code P10:

Male, 9 hours	Codes for Record
I (a) Cerebral hemorrhage	P101
(b) Fractured skull during birth	P130

Code to P130. The code P130 is listed as a subaddress to P101 in the causation table; therefore, this sequence is accepted.

36. Hypoplasia or Dysplasia of Lung NOS (Q336)

<u>Code</u> P280 (Primary atelectasis of newborn)

When reported anywhere on the record with the following codes and not reported due to diaphragmatic hernia in K44.- or in Q790, and there is no indication that the condition was congenital:

A500-A509	P280
B200-B24	P350-P399
P000-P009	P612
P011-P013	Q600-Q611
P050-P073	Q613-Q649
P220-P229	R75

<u>Codes</u>	for Record
D2 00	

т	(-)	II	D200
I	(a)	Hypoplasia lung	P280

(b) (c)

II Prematurity P073

Code to primary atelectasis of newborn (P280).

Female, 5 hrs.	Codes for Record	
I (a) Dysplasia of lung	5 hrs	O336

(b)

(c)

II Hyaline membrane disease P220

Code to Q336 since the duration and age are the same indicating that the condition was congenital.

37. Fracture (any site) (T142)

<u>Code</u> M844 (Pathological fracture)

a. When reported due to:

A180	D480	M320-M351	M854-M889	Q799
A500-A509	D489	M359	M893-M895	T810-T819
A521	E210-E215	M420-M429	M898-M939	T840-T849
A527-A539	E550-E559	M45-M519	M941-M949	T870-T889
A666	E896-E899	M600	M960	
C000-C97	G120-G129	M800-M839	M966-M969	
D160-D169	M000-M1990	M843-M851	Q770-Q789	

b. When reported on the same line with:

C40-C41	M83
C795	M88
M80-M81	

NOTE: If a fracture qualifies as pathological, code all fractures reported of the same site pathological as well.

	<u>Codes for Record</u>
I (a) Fracture hip	M844
(b) Osteoarthritis	M199

<u>Code to M199</u>. The code M199 is listed as a subaddress to M844 in the causation table; therefore, this sequence is accepted.

			Codes for Reco	<u>rd</u>
I	(a)	Aspiration pneumonia	J690	
	(b)	Left hip fracture	M844	
II	Hip	fracture, anemia, osteoporosis	M844 D649 N	M819

<u>Code to M809</u>. Hip fracture in Part II is reported on the same line with osteoporosis and is coded as pathological. Since fracture of the same site is reported on (b), it is coded as pathological as well. The sequence is accepted and Rule C is applied.

38. Starvation NOS (T730)

Code E46 (Malnutrition NOS)

When reported due to conditions listed in the causation table under address code E46.

			Codes for Record
I	(a)	Anemia	D649
	(b)	Starvation	E46
	(c)	Cancer of esophagus	C159

<u>Code to C159</u>. Code I(b) as malnutrition since reported due to cancer of esophagus.

39. Compartment Syndrome (T796)

<u>Code</u> M622 (Nontraumatic compartment syndrome)

When reported due to conditions listed in the causation table under address code M622.

	Codes for Record
I (a) Compartment syndrome	M622
(b) Hemorrhagic pancreatitis	K859

Code to K859. Code I (a) M622 since reported due to pancreatitis.

L. Effect of duration on classification

In evaluating the reported sequence of the direct and antecedent causes, the interval between the onset of the disease or condition and time of death must be considered. This would apply in the interpretation of "highly improbable" relationships (Section III, A, 2) and in Modification Rule F (Sequela).

1. <u>Duration on a lower line in Part I shorter than that of one reported above it</u>

If a condition in a "due to" position is reported as having a duration which is **shorter** than that of one above it, the condition on the lower line is not accepted as the cause.

				Codes for Record
I	(a)	Congestive heart failure	2 days	I500
	(b)	Pneumonia	10 days	J189
	(c)	Cerebral embolism	3 days	I634

<u>Code to pneumonia</u> (J189), selected by Rule 1. The duration on I(c) prevents the selection of cerebral embolism as the underlying cause of the condition on I(b).

				Codes for Record
I	(a)	Congestive heart failure	1-10-99	I500
	(b)	Pneumonia	2-08-99	J189
	(c)	Cerebral embolism	1-20-99	I634

Code to congestive heart failure (I500), selected by Rule 2. The stated date for the condition reported on I(a) predates those reported on I(b) and I(c); therefore, neither is accepted as the cause of the condition on I(a).

2. Two conditions with one duration

When two or more conditions are entered on the same line with one duration, the duration is disregarded since there is no way to establish the condition to which the duration relates

				Codes for Record
I	(a)	Chronic myocarditis	2 yrs	I514
	(b)	Chronic nephritis	2 mos	N039 N19
	(c)	with renal failure		

<u>Code to</u> chronic nephritis (N039), selected by Rule 1. The duration for the conditions reported on I(b) is disregarded.

Codes for Record

I (a) Myocardial ischemia

I259 I219

- (b) and myocardial
- (c) infarction

<u>Code to I219</u>. The duration is disregarded. Myocardial ischemia (I259), selected by Rule 2, links (LMP) with myocardial infarction (I219).

2 yrs

3. Qualifying conditions as acute or chronic

- a. Usually the interval between onset of a condition and death should not be used to qualify the condition as "acute" or "chronic." However, when assigning codes to certain conditions classified as "Ischemic heart diseases" the Classification provides the following specific guidelines for classifying a condition with a **stated** duration as acute or chronic:
 - acute or with a stated duration of 4 weeks or less
 - chronic or with a stated duration of over 4 weeks

Code for Record

I (a) Nephritis

2 years N059

<u>Code to</u> nephritis, unqualified (N059). Do not use duration to qualify as chronic.

Code for Record

- I (a) Acute myocardial infarction 3 mos. I258
 - (b)
 - (c)

<u>Code to</u> infarction, myocardium, acute, with a stated duration of over 4 weeks, I258.

b. For the purpose of interpreting these instructions:

Consider these terms:	To mean:	
brief		
days		
hours		
immediate		
instant	4 weeks or less	
minutes	or acute	
recent		
short		
sudden		
weeks (few) (several)		
longstanding	over 4 weeks	
1 month	or chronic	

Ι	(a) Aneurysm heart	<u>Duration</u> weeks	Code for Record I219
	(b) (c)		

<u>Code to</u> aneurysm, heart, with a stated duration of 4 weeks or less, I219. "Weeks" is interpreted to mean 4 weeks or less.

When the interval between onset of a condition and death is stated to be "acute" or "chronic," consider the condition to be specified as acute or chronic.

		<u>Duration</u>	Codes for Record
I	(a) Heart failure	1 hour	I509
	(b) Bronchitis	acute	J209

<u>Code to</u> "acute" bronchitis (J209) since "acute" is reported in the duration block.

c. Exacerbation

Interpret "exacerbation" as an acute phase of a disease. Code "exacerbation" of a chronic specified disease to the acute and chronic stage of the disease if the Classification provides separate codes for "acute" and "chronic."

I (a) Exacerbation of chronic obstructive lung disease

Codes for Record J441 J449

<u>Code to</u> the acute and chronic stages of the specified disease since the Classification provides separate codes for the "acute" and "chronic." The underlying cause code is J441, selected by Rule 2.

Codes for Record

I (a) Chronic obstructive lung disease exacerbation J449 J441

<u>Code to J441</u>, chronic obstructive lung disease with acute exacerbation.

d. Acute and chronic

Sometimes the terms, acute and chronic, are reported preceding two or more diseases. In these cases, use the term ("acute" or "chronic") with the condition it immediately precedes.

I (a) Chronic renal and liver failure

Codes for Record N189 K7290

<u>Code to</u> renal failure, chronic and liver failure NOS. The underlying cause is N189, selected by Rule 2.

4. Conflict in durations

When conflicting durations are entered for a condition, give preference to the duration entered in the space for interval between onset and death.

	<u>Duration</u>	Code for Record
I (a) Ischemic ht dis - 2 weeks	years	I259

<u>Use</u> the duration in the block to qualify the ischemic heart disease. Code the underlying cause to I259, selected by the General Principle.

5. Span of dates

Interpret dates entered in the spaces for interval between onset and death that are separated by a slash (/), dash (-), etc., as meaning from the first date to the second date. Disregard such dates if they extend from one line to another and there is a condition reported on both of these lines since the span of dates could apply to either condition.

Date of death 10-6-98		<u>Duration</u>	Codes for Record	
I (a)	MI	10/1/98 -	I219	
(b)	Ischemic heart disease	10/6/98	I259	

Disregard duration and code each condition as indexed since the dates extend from I(a) to I(b). Code the underlying cause to I219. Ischemic heart disease (I259), selected by the General Principle, links (LMP) with myocardial infarction (I219).

Date of death 10-6-98	<u>Duration</u>	Code for Record	
I (a) Aneurysm of heart	10/1/98 - 10/6/98	I219	
(b)			

Since there is only one condition reported, apply the duration to this condition. The underlying cause is aneurysm, heart, acute or with a stated duration of 4 weeks or less, I219.

Date of death 10-6-98	<u>Duration</u>	Codes for Record
I (a) Ischemic heart disease	10/1/98 - 10/6/98	I249
(b) Arteriosclerosis		I709

Apply the duration to I(a). The underlying cause is I249. Arteriosclerosis, I709, selected by General Principle, links (LMP) with ischemic heart disease (I249).

6. Congenital malformations

Conditions classified as congenital malformations, deformations and chromosomal abnormalities (Q00-Q99), even when not specified as congenital on the death certificate, should be coded as such if the interval between onset and death and the age of the decedent indicate the condition existed from birth.

Female, 45 years	<u>Duration</u>	Codes for Record		
I (a) Heart failure		I509		
(b) Stricture of aortic		Q230		
(c) valve	45 years			

<u>Code to</u> congenital aortic stricture (Q230) because the interval between onset and death and the age of the decedent indicates the condition existed from birth.

7. Congenital conditions

When a sequence is reported involving a condition specified as congenital due to another condition not so specified, both conditions may be considered as having existed from birth provided the sequence is a probable one.

			Codes for Record
I	(a)	Renal failure since birth	P960
	(b)	Hydronephrosis	Q620

<u>Code to</u> congenital hydronephrosis (Q620) since this condition resulted in a condition reported as existing since birth.

Do not use the interval between onset and death to qualify conditions classified to categories Q00-Q99, congenital anomalies, as acquired.

Male, 62 years		<u>Duration</u>	Codes for Record
I (a)	Renal failure	3 months	N19
(b)	Pulmonary stenosis	5 years	Q256

<u>Code to Q256</u>, Stenosis, pulmonary. Do not use the duration to qualify the pulmonary stenosis as acquired.

8. <u>Sequela</u>

See Modification Rule F.

9. Subacute

In general, where ICD provides for acute forms of a disease but not for subacute, the subacute forms are classified as for acute. For example, subacute renal failure is coded to acute renal failure (N179).

10. Maternal conditions

Categories O95 (Obstetric death of unspecified cause), O960-O969 (Death from any obstetric cause occurring more than 42 days but less than one year after delivery), and O970-O979 (Death from sequela of obstetric causes) classify obstetric deaths according to the time elapsed between the obstetric event and the death of the woman.

Category O95 is to be used when a woman dies during pregnancy, labor, delivery, or the puerperium and the only information provided is "maternal" or "obstetric" death. If the obstetric cause of death is specified, code to the appropriate category. Categories O960-O969 are used to classify deaths from direct or indirect obstetric causes that occur more than 42 days but less than a year after termination of the pregnancy. Categories O970-O979 are used to classify deaths from direct or indirect obstetric causes which occur one year or more after termination of the pregnancy.

M. Effect of "age of decedent" on classification

1. **Age of the decedent** should always be noted at the time the cause of death is being coded. Certain groups of categories are provided for certain age groups. There are many conditions within certain categories which cannot be properly classified unless the age is taken into consideration.

Generally the following definitions will apply to age at time of death:

Newborn, Neonatal, Neonatorum - less than 28 days, even though death may have occurred later

Infant or Infantile - less than 1 year **Child** - less than 18 years

Male, 27 days I (a) G.I. hemorrhage Code for Record

P543

Code to gastrointestinal hemorrhage of newborn (P543).

2. <u>Congenital malformations</u>

Age at the time of death may be used for certain conditions to consider them **congenital** in origin. Assume the following conditions are congenital provided there is no indication that they were acquired after birth:

If the age of the decedent is:

a. Less than 28 days:

heart disease NOS hydrocephalus NOS

Female, 27 days

I (a) Cerebral edema
(b) Hydrocephalus

Codes for Record
P524
Q039

<u>Code to</u> congenital hydrocephalus (Q039) since the age of decedent is less than 28 days.

b. Less than 1 year:

aneurysm (aorta, aortic) (brain) (cerebral) (circle of Willis) (coronary)
(peripheral) (racemose) (retina) (venous)
aortic stenosis
atresia
atrophy of brain
cyst of brain
deformity
displacement of organ
ectopia of organ
hypoplasia of organ
malformation
pulmonary stenosis
valvular heart disease (any valve)

Male, 2 months

I (a) Cardiac failure
(b) Aortic stenosis

Codes for Record
I 509
Q230

<u>Code to</u> congenital aortic stenosis (Q230) since the age of decedent is less than 1 year.

N. Sex and age limitations

Where the underlying cause of death is inconsistent with the sex or appears to be inconsistent with the age, the accuracy of the underlying cause of death should be re-examined and the age and/or sex should be verified.

If the sex and cause are inconsistent, the accuracy of the sex entry on the death certificate should be determined through examination of name, occupation, and other items on the certificate. If the sex is determined to be incorrect, correct the data record. If the sex entry is correct but not consistent with the underlying cause of death, the death should be coded to "Other ill-defined and unspecified causes of mortality" (R99).

If the age and cause are inconsistent, the age should be verified by subtracting the date of birth from the date of death and the coded entry should be corrected. Care should be exercised in selecting the correct underlying cause of death in terms of age restrictions in ICD.

Detailed ICD category-age-sex cross edits are contained in the NCHS Instruction Manual, Part 11 (Computer Edits for Mortality Data). These edits are carried out through computer applications that provide listings for correcting data records to resolve data inconsistencies. These listings contain both absolute edits for which age-cause and/or sex-cause must be consistent and conditional edits of age-cause which are unlikely but acceptable following reverification of coding accuracy.

O. Interpretation of expressions indicating doubtful diagnoses

1. Doubtful qualifying expressions

Conditions qualified by expressions such as "apparently," "presumably," "?," "perhaps," and "possibly" which throw doubt on the statement of cause of death are to be accepted as though no such qualifications were made. The rules for selection will be followed in determining the underlying cause, with no special preference given to conditions which are not qualified by these expressions. When a condition is qualified by "rule out," "ruled out," "r/o," etc., do not assign a code for the condition. When two conditions are reported on one line and both are preceded by one of these doubtful expressions, consider as a statement of either/or.

Codes for Record

I (a) Hemorrhage of stomach

(b) Probable ulcers of the stomach

K922 K259

Code to ulcer of stomach with hemorrhage (K254).

2. Interpretation of 'either...or..."

a. When the condition is qualified by "either ... or ..." with respect to anatomical site, assign to the residual category for the group or anatomical system in which the sites are classified.

Code for Record

C689

I (a) Cancer of kidney or bladder

Code to malignant neoplasm of unspecified urinary organs (C689).

b. When the condition is qualified by "either ... or ..." with respect to sites in different anatomical systems, assign to the residual category for the disease or condition specified.

Code for Record

C80

I (a) Cancer of adrenal or kidney

<u>Code to</u> malignant neoplasm without specification of site (C80) since adrenal and kidney are in different anatomical systems.

c. When different diseases or conditions are qualified by "either ... or ...," and only one anatomical site/system is involved, assign to the residual category relating to the anatomical site/system.

Code for Record

I (a) Tuberculosis or cancer of lung

J9840

Code to disease of lung (J984). Both conditions involve the lung.

Code for Record

I (a) Stroke or heart attack

I99

<u>Code to</u> disease, circulatory system (I99). Both conditions are in the circulatory system.

NOTE: When embolism and thrombosis are qualified by a statement of "either...or...", code to Clot (I749).

Code for Record

I (a) Cardiac thrombosis vs pulmonary embolism

I749

<u>Code to</u> I749, clot (blood). Embolism and thrombosis are both blood clots, and Clot NOS is a more specific category than Disease, circulatory system.

d. When different diseases or conditions are classifiable to the same three character category with different fourth characters, assign to the three character category with fourth character "9."

I (a) ASCVD or ASHD

Code for Record

I259

<u>Code to</u> the residual category for ischemic heart disease (I259).

e. When different diseases or conditions are classifiable to different three character categories and Volume 1 provides a residual category for the disease in general, assign the residual category.

I (a) MI or coronary aneurysm

Code for Record

1259

Code to the residual category for ischemic heart disease (I259) using Volume 1.

f. When different diseases or conditions involving different anatomical systems are qualified by "either ... or ...," assign to "other specified general symptoms and signs (R688).

Code for Record

R688

I (a) Gallbladder colic or

(b) coronary thrombosis

Code to other specified general symptoms and signs (R688).

g. When diseases and injuries are qualified by "either ... or ...," assign to "other ill-defined and unspecified causes of mortality" (R99).

Code for Record

R99

I (a) Coronary occlusion or

(b) war injuries

Code to other ill-defined and unspecified causes of mortality (R99).

<u>For doubtful diagnosis</u> involving **accidents**, **suicides**, and **homicides**, refer to Section IV, B, Y10-Y34.

P. Interpretation of nonmedical connecting terms used in reporting

The following connecting terms should be interpreted as meaning "due to, or as a consequence of" when the entity immediately preceding and following these terms is a disease condition, nature of injury or an external cause:

after induced by
arising in or during occurred after
as (a) complication of occurred during
as a result of occurred in
because of occurred when
caused by occurred while
complication(s) of origin
during received from

during received from etiology received in following resulting from resulting when for from secondary to (2°) in subsequent to incident to sustained as incurred after sustained by incurred during sustained during incurred in sustained in incurred when sustained when sustained while

The following terms are interpreted to mean that the condition following the term was due to the condition that preceded it:

as a cause of led to manifested by caused producing resulted in followed by resulting in underlying leading to with resulting with resulting

The following terms are interpreted to mean "or":

and/or versus

The following terms imply that the conditions are meant to remain on the same line. They are separated by "and" or by another connecting term that does not imply a "due to" relationship:

and with (\overline{c})
accompanied by precipitated by also predisposing (to)
associated with superimposed on complicated by complicating consistent with

Q. Deletion of "due to" on the death certificate

When the certifier has indicated conditions in Part I were not causally related by marking through items I(a), I(b), I(c) and/or I(d), or through the printed "due to, or as a consequence of" which appears below items I(a), I(b), and I(c) on the death certificate, proceed as follows:

1. If the deletion(s) indicates none of the conditions in Part I were causally related, consider as though all of the conditions had been reported on the uppermost used line.

I (a) Heart disease I519 I10 N039
(b) Malignant hypertension
(c) Chronic nephritis
II Cancer of kidney C64

Code to heart disease, unspecified (I519), by Selection Rule 2.

I (a) Congestive heart failure
(b) ASHD
(c)

II Pneumonia

Codes for Record
I500 I251

I500 I251

II Pneumonia

J189

<u>Code to</u> arteriosclerotic heart disease (I251). Congestive heart failure, selected by Rule 2, links (LMP) with ASHD.

2. If only item, I(c) or the printed "due to, or as a consequence of" (which appears below line I(b)) is marked through, consider the condition(s) reported on line I(c) as though reported as the last entry (or entries) on the preceding line.

	Codes for Record
I (a) Heart block	I459
(b) Chronic myocarditis	I514 I619
(e) Cerebral hemorrhage	
II Bronchopneumonia	J180

Code to myocarditis, unspecified (I514) by Selection Rule 1.

3. If only one item, for example, "I(b)" or the printed "due to, or as a consequence of" (which appears below line I(a)) is marked through, consider the condition(s) reported on line I(b) as though reported as the last entry (or entries) on the preceding line.

			Codes	for Record
I	(a)	Cardiac arrest	I469	K746
	(b)	Cirrhosis of liver		
	(c)	Alcoholism	F102	

<u>Code to</u> alcoholic cirrhosis of liver (K703). Alcoholism is selected by the General Principle, and is linkage with mention of combination (LMC) with cirrhosis of liver.

4. If the "due to, or as a consequence of" is partially deleted, consider as if completely deleted.

			Codes for Record
I	(a)	Cardiorespiratory failure	R092
		Due to, or as a consequence of	
	(b)	Infarction of brain	I639 I251
	. ,	Due to or, as a consequence of	
	(c)	Coronary arteriosclerosis	

<u>Code to</u> infarction of brain (I639) by applying Rule 1. Consider coronary arteriosclerosis as the second entry on I(b).

R. Numbering of causes reported in Part I

Where the certifier has numbered all causes or lines in Part I, that is, 1, 2, 3, etc., the originating antecedent is selected by applying Selection Rule 2. In the application of this rule, consideration is given to all causes which are numbered whether or not the numbering is extended into Part II. This provision applies whether or not the "due to" on lines I(b), I(c), and/or I(d) are marked through.

			Code	s for R	ecord		
I	(a)	1. Coronary occlusion	I219	E149	I10 I709	N289.	J1110
	(b)	2. Diabetes, chronic, severe					
	(c)	3. Hypertension and arteriosclerosis					
		4. Renal disease					
II		5. Influenza, 1 week					

<u>Code to coronary occlusion (I219) by applying Selection Rule 2.</u>

Where part of the causes in Part I are numbered, the interpretation is made on an individual basis

	Codes for Record
I (a) Bronchopneumonia	J180
(b) 1. Cancer of stomach	C169 E149
(c) 2. Diabetes	

<u>Code to</u> cancer of stomach (C169) by applying Selection Rule 1. The conditions numbered 1. and 2. are considered as if they were reported on I(b).

S . Terms that stop the sequence

Includes:

Cause not found

Cause unknown

Cause unknown

No specific etiology identified

No specific known causes

Could not be determined

Etiology never determined

Not known

Etiology never determined
Etiology not defined
Obscure etiology
Etiology uncertain
Undetermined
Uncertain
Etiology unknown
Unclear

Etiology undetermined Unexplained cause

Etiology unspecified Unknown
Final event undetermined ? Cause
Immediate cause not determined ? Etiology

I (a) Cardiac arrest I469
(b) Stroke I64
(c) Cause unknown
(d) Diabetes E149

Code to stroke (I64) using Rule 1. "Cause unknown" on line (c) stops the sequence.

		Codes for Record
I	(a) Pneumonia	J189
	(b) Intestinal obstruction	K566
	(c) Undetermined	
	(d) Ulcerative colitis	K519

<u>Code to</u> ulcerative colitis (K519). "Undetermined" on line (c) stops the sequence. Intestinal obstruction, selected by Rule 1, is considered a direct sequel (DS) of the ulcerative colitis.

	Codes for Record
I (a) Gastric ulcer, cause unknown	K259
(b) Rheumatoid arthritis	
(c)	M069

Code to gastric ulcer (K259). "Cause unknown" on line (a) stops the sequence.

T. Querying cause of death

Because the selection of the underlying cause of death is based on how the physician reports causes of death as well as what he reports, State and local vital statistics offices should query certifying physicians where there is doubt that the manner of reporting reflects the true underlying cause of death. Querying is most valuable when carried out by persons who are thoroughly familiar with mortality medical classification.

It is possible to choose a presumptive underlying cause for any cause-of-death certification no matter how poorly reported. However, selecting the cause by arbitrary rules (Rules 1-3) is not only difficult and time consuming, but the end results often are not satisfactory. No set of arbitrary procedures can deduce what was in the physician's mind when he certified the cause of death. Querying can be used to great advantage to inform physicians of the proper method of reporting causes of death. It is hoped that intensive querying and other educational efforts will reduce the necessity of resorting to arbitrary rules, and at the same time improve the quality and completeness of the reporting.

When a certifier is queried about a particular cause or for inadequate or missing information he may or may not have at hand, the query should be specific. It should be worded in such a manner that it requires a minimum amount of the certifier's time. When the queries are sufficiently specific to elicit specific replies, the final coding should reflect this additional information from the certifier.

The NCHS uses the additional information (AI) filmed following the record or received on a separate supplemental document in assigning the underlying cause of death.

		Codes for Record
I	(a) Congestive heart failure	1500
	(b) Renal disease	N059
ΑI	Renal disease was nephritis	

<u>Code to N059</u>, unspecified nephritic syndrome. It is assumed the query was to establish the specific renal disease.

		Codes for Record
I	(a) Congestive heart failure	I500
	(b) Hypostatic pneumonia	J182
	(c)	C349
A T	Undanlying course were company of lying	

AI Underlying cause was cancer of lung

<u>Code to C349</u>, cancer of lung. It is assumed the query was to establish the cause of the hypostatic pneumonia.

			Codes for Record
I	(a)	Pulmonary embolism	I269
	(b)	Myocarditis	I514
	(c)	Arteriosclerosis	1709
	(d)		C269

AI Underlying cause was cancer of g.i. tract

Code to I514, myocarditis. The additional information cannot be used to replace the reported underlying cause. The reply alone is not sufficient. If this case was queried, either the question or the circumstances of why the AI was included should also have been reported. If the AI had included "the conditions on (b) and (c) should be in Part II," the reply would have been self-explanatory.

SECTION IV CLASSIFICATION OF CERTAIN ICD CATEGORIES

A. Infrequent and Rare Causes of Death in the United States

The ICD contains conditions which are infrequent causes of death in the United States. If one of these conditions (see Appendix A) is reported as a cause of death, the diagnosis should have been confirmed by the certifier or the State Health Officer when it was first reported. A notation of confirmation should be recorded on the copy of the certificate sent to NCHS. In the absence of this notation, the NCHS coder will code the disease as stated; the State Health Officer will be contacted at the time of reconciliation of rejected data record by control cycle to confirm the accuracy of the certification.

B. Coding Specific Categories

The following are the international linkages and notes with expansions and additions concerning the selection and modification of conditions classifiable to certain categories. They are listed in tabular order. Notes dealing with linkages appear at the category from which the combination is EXCLUDED. Therefore, reference should be made to the category or code within parentheses before making the final code assignment. For a more complete listing, refer to NCHS Instruction Manual, Part 2c, ICD-10 ACME Decision Tables for Classifying the Underlying Causes of Death, 2011.

The following notes often indicate that if the provisionally selected code, as indicated in the left-hand column, is present with one of the conditions listed below it, the code to be used is the one shown in **bold** type. There are two types of combination:

"with mention of" means that the other condition may appear anywhere on the certificate;

"when reported as the originating antecedent cause of" means that the other condition must appear in a correct causal relationship or be otherwise indicated as being "due to" the originating antecedent cause.

A00-B99 Certain infectious and parasitic diseases

Except for human immunodeficiency virus [HIV] disease (B20-B24), when reported as the originating antecedent cause of a malignant neoplasm, code C00-C97.

A15.- Respiratory tuberculosis, bacteriologically and histologically confirmed

Not to be used for underlying cause mortality coding.

A16.0 Tuberculosis of lung, bacteriologically and histologically negative

A16.1 Tuberculosis of lung, bacteriological and histological examination not done

Not to be used for underlying cause mortality coding.

A16.2-.9 Respiratory tuberculosis, not confirmed bacteriologically or histologically

with mention of:

J60-J64 (Pneumoconiosis), code **J65**

A17.- Tuberculosis of nervous system

A18.- Tuberculosis of other organs

with mention of:

A16.- (Respiratory tuberculosis), code **A16**.-, unless reported as the originating antecedent cause of and with a specified duration exceeding that of the condition in A16.-

A22.- Anthrax

Not to be used as the underlying cause if reported with accident, homicide, suicide anywhere on the record, could not be determined in the Manner of Death box only, or designated as an act of terrorism. Code accident (X58), homicide (Y08), suicide (X83), could not be determined (Y33), or terrorism (U016)

A35 Other tetanus

INCLUDES: accidents with mention of tetanus

V	
I (a) Tetanus (b) Contusion, foot II Accident: Fall Code to tetanus (A35).	Codes for Record A35 S903 W19
<u>code to</u> totalido (130).	
I (a) Tetanus (b) Fracture of hip II	Codes for Record A35 S720 X590
<u>Code to</u> tetanus (A35).	
Acute meningococcemia Chronic meningococcemia Meningococcemia, unspecified	
with mention of:	
A39.0 (Meningococcal meningitis), code A39.0	

A39.1 (Waterhouse-Friderichsen syndrome), code **A39.1**

A40.- Streptococcal septicemia

A41.- Other septicemia

A46 Erysipelas

A39.2

A39.3

A39.4

Code to these diseases when they follow a superficial injury (any condition in S00, S10, S20, S30, S40, S50, S60, S70, S80, S90, T00, T09.0, T11.0), or first degree burn; when they follow a more serious injury, code to the external cause of the injury.

	Codes for Record
I (a) Septicemia	A419
(b) Contusion, foot	S903
II Accident: Fall	W19

Code to septicemia, unspecified (A419).

		Codes for Record
I (a) S	Septicemia	A419
(b) I	Fracture of hip	S720
II		X590

Code to external event causing fracture of hip (X590).

A49.- Bacterial infection of unspecified site

This category INCLUDES infection by bacterial organisms unspecified as to location or disease and not classified elsewhere. Specific disease conditions indicated to have been bacterial in origin are classified to the specified disease rather than to A49. Examples: staphylococcal enteritis is classified to A04.8 and pseudomonas pneumonia is classified to J15.1.

A80.9 Acute poliomyelitis, unspecified

This category INCLUDES poliomyelitis specified as acute unless there is clear indication that death occurred more than one year after the onset of poliomyelitis. It also INCLUDES poliomyelitis not specified as acute if it is clearly indicated that death occurred less than one year after onset of the poliomyelitis. Otherwise, poliomyelitis should be assigned to Sequela of poliomyelitis (B91).

B16 Acute hepatitis B

B17 Other acute viral hepatitis

when reported as the originating antecedent cause of:

K72.1 (Chronic hepatic failure), code B18.-K74.0-K74.2, K74.4-K74.6 (Fibrosis and cirrhosis of liver), code B18.-

B20-B24 Human immunodeficiency virus [HIV] disease

Modes of dying, ill-defined and trivial conditions reported as complications of HIV infection should not be linked to categories in B20-B24 and R75, unless there is a specific entry in Volume 3 to that effect.

Conditions classifiable to two or more subcategories of the same category should be coded to the .7 subcategory of the relevant category (B20 or B21).

If a condition classifiable to categories A00-B19, B25-B49, B58-B64, B99, to which sequela rules apply, is mentioned on the record with HIV (B200-B24, R75), use the active phase of the condition in the application of selection and modification rules.

When a blood transfusion is given as treatment for any condition (e.g. a hematological disorder) and an infected blood supply results in a HIV infection, code the HIV as the underlying cause and not the treated condition.

B22.7 HIV disease with multiple diseases classified elsewhere

This subcategory should be used when conditions classifiable to two or more categories from B20-B22 are listed on the certificate.

B34 Viral infection of unspecified site

This category INCLUDES viral infections unspecified as to location or disease and not classified elsewhere. Specific disease conditions indicated to have been viral in origin are classified to the specific disease rather than to B34. Examples: adenovirus enteritis is classified to A082, and acute viral bronchitis is classified to J208.

B95-B97 Bacterial, viral and other infectious agents

Not to be used for underlying cause mortality coding.

C00-D48 Neoplasms

Separate categories are provided for coding malignant primary and secondary neoplasms (C00-C96), Malignant neoplasms of independent (primary) multiple sites (C97), carcinoma in situ (D00-D09), benign neoplasms (D10-D36), and neoplasms of uncertain or unknown behavior (D37-D48). Categories and subcategories within these groups identify sites and/or morphological types.

Morphology describes the type and structure of cells or tissues (histology) as seen under the microscope and the behavior of neoplasms. The ICD classification of neoplasms consists of several major morphological groups (types) including the following:

Carcinomas including squamous cell carcinoma and adenocarcinoma Sarcomas and other soft tissue tumors including mesotheliomas Lymphomas including Hodgkin's lymphoma and non-Hodgkin's lymphoma

Site-specific types (types that indicate the site of the primary neoplasm)

Leukemias

Other specified morphological groups

The morphological types of neoplasms are listed following Chapter XX in Volume 1. They are also described in Volume 3 (the Alphabetical Index) with their morphology code and with an indication as to the coding by site. The morphological code numbers consist of five characters: the first four identify the histological type of the neoplasm and the fifth, following a slash, indicates its behavior. These morphological codes (M codes) are not used by NCHS for coding purposes.

The behavior of a neoplasm is an indication of how it will act. The following terms describe the behavior of neoplasms:

Malignant, primary site (capable of rapid growth and of spreading to nearby and distant sites)	C00-C76, C80-C97
Malignant secondary (spread from another site; metastasis)	C77-C79
In-situ (confined to one site)	D00-D09
Benign (non-malignant)	D10-D36
Uncertain or unknown behavior (undetermined whether benign or malignant)	D37-D48

Morphology, behavior, and site must all be considered when coding neoplasms. Always look up the morphological type in the Alphabetical Index before referring to the listing under "Neoplasm" for the site. This may take the form of a reference to the appropriate column in the "Neoplasm" listing in the Index when the morphological type could occur in several organs. For example:

Adenoma, villous (M8261/1) - see Neoplasm, uncertain behavior

Or to a particular part of that listing when the morphological type originates in a particular type of tissue. For example:

Fibromyxoma (M8811/0) - see Neoplasm, connective tissue, benign.

The Index may give the code for the site assumed to be most likely when no site is reported in a morphological type. For example:

Adenocarcinoma

- pseudomucinous (M8470/3)
- - specified site see Neoplasm, malignant
- - unspecified site C56

Or the Index may give a code to be used regardless of the reported site when the vast majority of neoplasms of that particular morphological type occur in a particular site. For example:

Nephroma (M8960/3) C64

Unless it is specifically indexed, code a morphological term ending in "osis" in the same way as the tumor name to which "osis" has been added is coded. For example, code neuroblastomatosis in the same way as neuroblastoma. However, do not code hemangiomatosis which is specifically indexed to a different category in the same way as hemangioma.

All combinations of the order of prefixes in compound morphological terms are not indexed. For example, the term "chondrofibrosarcoma" does not appear in the Index, but "fibrochondrosarcoma" does. Since the two terms have the same prefixes (in a different order), code the chondrofibrosarcoma the same as fibrochondrosarcoma.

A. Malignant neoplasms

When a malignant neoplasm is considered to be the underlying cause of death, it is most important to determine the primary site. Morphology and behavior should also be taken into consideration. Cancer is a generic term and may be used for any morphological group, although it is rarely applied to malignant neoplasms of lymphatic, hematopoietic and related tissues. Carcinoma is sometimes used incorrectly as a synonym for cancer. Some death certificates may be ambiguous if there was doubt about the primary site or imprecision in drafting the certificate. In these circumstances, if possible, the certifier should be asked to give clarification.

The categories that have been provided for the classification of malignant neoplasms distinguish between those that are stated or presumed to be primary (originate in) of the particular site or types of tissue involved, those that are stated or presumed to be secondary (deposits, metastasis, or spread from a primary elsewhere) of specified sites, and malignant neoplasms without specification of site.

These categories are the following:

- C00-C75 Malignant neoplasms, stated or presumed to be primary, of specified sites and different types of tissue, except lymphoid, hematopoietic, and related tissue.
- C76 Malignant neoplasms of other and ill-defined sites

C77-C79 Malignant secondary neoplasm, stated or presumed to be spread from

another site, metastases of sites, regardless of morphological type of

neoplasm

C80 Malignant neoplasm of unspecified site (primary) (secondary)

C81-C96 Malignant neoplasms, stated or presumed to be primary, of lymphoid,

hematopoietic, and related tissue

Malignant neoplasms of independent (primary) multiple sites

In order to determine the appropriate code for each reported neoplasm, a number of factors must be taken into account including the morphological type of neoplasm and qualifying terms. Assign malignant neoplasms to the appropriate category for the morphological type of neoplasm, e.g. to the code shown in the Index for the reported term.

Morphological types of neoplasm include categories C40-C41, C43, C44, C45, C46, C47, C49, C70-C72, and C80. Specific morphological types include:

C40-C41 Malignant neoplasm of bone and articular cartilage of other and unspecified sites

Osteosarcoma

Osteochondrosarcoma

Osteofibrosarcoma

Any neoplasm cross-referenced as "See also Neoplasm, bone, malignant"

Code for Record

I (a) Osteosarcoma of leg

 $\frac{\text{C402}}{\text{C402}}$

<u>Code to</u> osteosarcoma leg (C402). Code the morphological type "Osteosarcoma" to Neoplasm, bone, malignant.

C43 Malignant melanoma of skin

Melanosarcoma

Melanoblastoma

Any neoplasm cross-referenced as "See also Melanoma"

Code for Record

I (a) Melanoma

C439

Code to melanoma, (C439) unspecified site as indexed.

Code for Record

I (a) Melanoma of arm

C436

<u>Code</u> to melanoma of arm (C436) as indexed under site classification.

Code for Record

I (a) Melanoma of stomach

C169

<u>Code to</u> melanoma of stomach (C169). Since stomach is not found under Melanoma in the Index, the term should be coded by site under Neoplasm, malignant, stomach.

C44 Other malignant neoplasm of skin

Basal cell carcinoma Sebaceous cell carcinoma

Any neoplasm cross-referenced as "See also Neoplasm, skin, malignant"

Code for Record

I (a) Sebaceous cell carcinoma nose

C443

<u>Code to</u> sebaceous cell carcinoma nose (C443). Code the morphological type "Sebaceous cell carcinoma" to Neoplasm, skin, malignant.

C49 Malignant neoplasm of other connective and soft tissue

Liposarcoma

Rhabdomyosarcoma

Any neoplasm cross-referenced as "See also Neoplasm, connective tissue, malignant"

Code for Record

I (a) Rhabdomyosarcoma abdomen

C494

<u>Code to</u> rhabdomyosarcoma abdomen (C494). Code the morphological type "Rhabdomyosarcoma" to Neoplasm, connective tissue, malignant.

Code for Record

I (a) Sarcoma pancreas

C259

<u>Code to</u> sarcoma pancreas (C259). Code the morphological type "Sarcoma" to Neoplasm, connective tissue, malignant. Refer to the "Note" under Neoplasm, connective tissue, malignant, concerning sites which do not appear on this list.

Code for Record

I (a) Angiosarcoma of liver

C223

<u>Code</u> angiosarcoma of liver as indexed.

Code for Record

I (a) Kaposi's sarcoma of lung

C467

<u>Code</u> Kaposi's sarcoma of lung to Kaposi's, sarcoma, specified site (C467).

C80 Malignant neoplasm without specification of site

Cancer

Carcinoma

Malignancy

Malignant tumor or neoplasm

Any neoplasm cross-referenced as "See also Neoplasm, malignant"

Code for Record

I (a) Carcinoma of stomach

C169

Code to carcinoma of stomach (C169) as indexed.

C81-C96 Malignant neoplasms of lymphoid, hematopoietic and related tissue

Leukemia

Lymphoma

Code for Record

C859

I (a) Lymphoma of brain

<u>Code to lymphoma NOS (C859)</u>. Neoplasms in C81-C96 are coded by morphological type and not by site.

B. Neoplasm stated to be secondary

Categories C77-C79 include secondary neoplasms of specified sites regardless of the morphological type of the neoplasm. The Index contains a listing of secondary neoplasms of specified sites under "Neoplasm." If a secondary neoplasm of specified site is reported, code to the morphological type, unless it is a C80 morphological type. If the morphological type is C80, code to the secondary neoplasm.

Code for Record

I (a) Secondary carcinoma of intestine

C785

Code to secondary carcinoma of intestine (C785).

Codes for Record

I (a) Secondary melanoma of lung

C439 C780

Code to melanoma of unspecified site (C439).

C. Malignant neoplasms with primary site indicated

If a particular site is indicated as primary, it should be selected, regardless of the position on the certificate or whether in Part I or Part II. If the primary site is stated to be unknown, see Section H. The primary site may be indicated in one of the following ways:

1. Two or more sites with the same morphology are reported and one site is specified as primary in either Part I or Part II.

I (a) Carcinoma of bladder C791
II Primary in kidney C64

Code to malignant neoplasm of kidney (C64).

2. The specification of other sites as "secondary," "metastases," "metastasis," "spread" or a statement of "metastasis NOS" or "metastases NOS."

I (a) Carcinoma of breast C509
(b) Secondaries in brain C793

<u>Code to</u> malignant neoplasm of breast (C509), since another site is specified as secondary.

3. Morphology indicates a primary malignant neoplasm.

If a morphological type implies a primary site, such as hepatoma, consider this as if the word "primary" had been included.

	Codes for Record
I (a) Metastatic carcinoma	C80
(b) Pseudomucinous	C56
adenocarcinoma	

<u>Code to</u> malignant neoplasm of ovary (C56), since pseudomucinous adenocarcinoma of unspecified site is assigned to the ovary in the Alphabetical Index.

If two or more primary sites or morphologies are indicated, these should be coded according to Sections D, E and G.

D. <u>Independent (primary) multiple sites (C97)</u>

The presence of more than one primary neoplasm could be indicated in one of the following ways:

- mention of two different anatomical sites
- two distinct morphological types (e.g. hypernephroma and intraductal carcinoma)
- by a mix of a morphological type that implies a specific site, plus a second site

It is highly unlikely that one primary would be due to another primary malignant neoplasm except for a group of malignant neoplasms of lymphoid, hematopoietic, and related tissue (C81 - C96), within which, one form of malignancy may terminate in another (e.g. leukemia may follow non-Hodgkin's lymphoma).

If two or more sites mentioned in Part I are in the same organ system, see Section E. If the sites are not in the same organ system and there is no indication that any is primary or secondary, code to malignant neoplasms of independent (primary) multiple sites (C97), unless all are classifiable to C81-C96, or one of the sites mentioned is a common site of metastases or the lung (see Section G).

					Codes for Record
I	(a)	Cancer of stomach	3 mon	ths	C169
	(b)	Cancer of breast	1 year		C509

<u>Code to</u> malignant neoplasms of independent (primary) multiple sites (C97), since two different anatomical sites are mentioned and it is unlikely that one primary malignant neoplasm would be due to another.

134

I (a) Hodgkin's disease C819
(b) Carcinoma of bladder C679

<u>Code to</u> malignant neoplasms of independent (primary) multiple sites (C97), since two distinct morphological types are mentioned.

			Codes for Record
I	(a)	Acute lymphocytic leukemia	C910
	(b)	Non-Hodgkin's lymphoma	C859

<u>Code to</u> non-Hodgkin's lymphoma (C859), since both are classifiable to C81-C96 and the sequence is acceptable.

			Codes for Record
I	(a)	Leukemia	C959
	(b)	Non-Hodgkin's lymphoma	C859
	(c)	Carcinoma of ovary	C56

<u>Code to</u> malignant neoplasms of independent (primary) multiple sites (C97), since, although two of the neoplasms are classifiable to C81-C96, there is mention of another morphology.

	Codes for Record
I (a) Leukemia	C959
II Carcinoma of breast	C509

<u>Code to</u> leukemia (C959) because the carcinoma of breast is in Part II. When dealing with multiple sites, only sites in Part I of the certificate should be considered (see Section E).

E. Multiple sites

When dealing with multiple sites, generally only sites reported together in Part I or together in Part II of the certificate should be considered except for linkages provided for in the Classification.

If malignant neoplasms of more than one site are entered on the certificate, the site listed as primary should be selected. If there is no indication whether primary or secondary, see Sections C, D and G.

1. More than one neoplasm of lymphoid, hematopoietic or related tissue

If two or more morphological types of malignant neoplasm occur in lymphoid, hematopoietic or related tissue (C81-C96), code according to the sequence given since these neoplasms sometimes terminate as another entity within C81-C96. Acute exacerbation of, or blastic crisis (acute) in, chronic leukemia should be coded to the chronic form.

			Codes for Record
I	(a)	Acute lymphocytic leukemia	C910
	(b)	Non-Hodgkin's lymphoma	C859

Code to non-Hodgkin's lymphoma (C859).

I (a) Acute and chronic C910 C911 lymphocytic leukemia

Code to chronic lymphocytic leukemia (C911).

2. Multiple sites in the same organ/organ system

Malignant neoplasm categories providing for overlapping sites designated by .8 are not used unless a site is specifically indexed to one of these categories, e.g. anorectum cancer.

If the sites mentioned are in the same organ/organ system .9 subcategories should be used. This applies when the certificate describes the sites as one site "and" another or if the sites are mentioned on separate lines. If one or more of the sites reported is a common site of metastases, see Section G.

a. If there is mention of two subsites in the same organ, code to the .9 subcategory of that three-character category.

I (a) Carcinoma of descending C186 C187 colon and sigmoid

<u>Code to</u> malignant neoplasm of colon (C189) since both sites are subsites of the same organ.

I (a) Carcinoma of head of C250
pancreas
(b) Carcinoma of tail of pancreas C252

<u>Code to</u> malignant neoplasm of pancreas, unspecified (C259) since both sites are subsites of the same organ.

b. If two or more sites are mentioned and all are in the same organ system, code to the .9 subcategory of that organ system, as in the following list:

C150-C269	Digestive system	
C300-C399	Respiratory system	
C400-C419	Bone and articular cartilage of limbs, other	and unspecified sites
C490-C499	Connective and soft tissue	
C510-C579	Female genital organ	
C600-C639	Male genital organ	
C64-C689	Urinary organ	
C700-C729	Central nervous system	
C73-C759	Thyroid and other endocrine glands	
		Codes for Record
I (a) Pulmonary embolism I269		

(a)	Pulmonary embolism	I269
(b)	Cancer of stomach	C169
(c)	Cancer of gallbladder	C23

<u>Code to</u> ill-defined sites within the digestive system (C269). Stomach and gallbladder are in the same organ system and reported together in the same part.

	Codes for Record
I (a) Carcinoma of vagina	C52 C539
and cervix	

<u>Code to</u> malignant neoplasm of female genital organs (C579). Vagina and cervix are in the same organ system and are reported together in the same part.

c. If there is no available .9 subcategory or different organ systems are reported, code to malignant neoplasms of independent (primary) multiple sites (C97).

	Codes for Record
I (a) Cardiac arrest	I469
(b) Carcinoma of prostate	C61 C679
and bladder	

<u>Code to</u> malignant neoplasms of independent (primary) multiple sites (C97), since there is no available .9 subcategory.

d. Although, generally only sites in Part I should be considered, the Classification provides linkages for certain sites when reported anywhere on the certificate.

I (a) Carcinoma of esophagus
(b)
(c)

Codes for Record
C159

II Carcinoma of stomach C169

<u>Code to</u> malignant neoplasm of esophagus and stomach (C160). Combine other parts of esophagus, C152 or C155 and stomach, C169 to code C160 in the same manner.

I (a) Cancer of sigmoid colon (b) (c)

II Cancer of rectum Codes for Record C187

C187

<u>Code to</u> malignant neoplasm of rectum and colon (C19). Combine colon NOS, C189 and rectum, C20 to code C19 in the same manner.

3. Other exceptions to the multiple sites concept

The following examples are exceptions to the multiple sites concept. Even though the malignant neoplasms are reported in Part I and Part II, apply the linkage as provided by the Classification and Part 2c, Modification Table (Table E).

	Codes for Record
I (a) Cholangiocarcinoma	C221
II Hepatoma	C220

Code to hepatoma (C220).

	Codes for Record
I (a) Kaposi's sarcoma of	C462
soft palate	
II Kaposi's sarcoma of skin	C460

<u>Code to Kaposi's sarcoma of multiple organs (C468).</u>

Codes for Record

I (a) Carcinoma of facial C770

lymph nodes

II Carcinoma of axillary lymph nodes C773

<u>Code to</u> malignant neoplasm of lymph nodes of multiple regions (C778).

Codes for Record

I (a) Cleaved cell C831

diffuse lymphoma

II Large cell follicular lymphoma C822

Code to mixed small cleaved and large cell follicular lymphoma (C821).

Also, in the same manner, combine C820 and C822 to code C821; combine C833 and C830 to code C832; and combine C830 and C833 to code C832.

F. <u>Implication of malignancy</u>

Mention on the certificate (anywhere) that a neoplasm (D00-D449, D480-D489) has produced secondaries (C77-C79) according to the Index or instructions, or is stated as metastases NOS, or metastases of a site means that the neoplasm must be coded as malignant, even though this neoplasm without mention of metastases would be classified to some other section of Chapter II.

			Codes for Record
I	(a)	Brain metastasis	C793
	(b)	Lung tumor	C349

Code to malignant lung tumor (C349).

Codes for Record

I (a) Metastatic involvement of chest wall C798
(b) Carcinoma in situ of breast C509

Code to malignant carcinoma of breast (C509).

G. Metastatic neoplasm

When a malignant neoplasm spreads or metastasizes it generally retains the same morphology even though it may become less differentiated. Some metastases have such a characteristic microscopic appearance that the pathologist can infer the primary site with confidence, e.g. thyroid. Widespread metastasis of a carcinoma is often called carcinomatosis. The adjective "metastatic" is used in two ways - sometimes meaning a secondary from a primary elsewhere and sometimes denoting a primary that has given rise to metastases. Neoplasms qualified as metastatic are **always** malignant, either primary or secondary.

Although malignant cells can metastasize anywhere in the body, certain sites are more common than others and must be treated differently (see list of common sites of metastases). However, if one of these sites appears alone on a death certificate and is not qualified by the word "metastatic," it should be considered primary.

Common sites of metastases

Bone Lymph nodes
Brain Mediastinum
Central nervous system Meninges
Diaphragm Peritoneum
Heart Pleura
Ill-defined sites (sites classifiable to C76) Retroperitoneum

Liver Spinal cord

Lung

Code for Record

I (a) Cancer of brain

Code to primary cancer of brain since it is reported alone on the certificate.

Special instruction: lung

The lung poses special problems in that it is a common site for both metastases and primary malignant neoplasms. <u>Lung should be considered as a common site of metastases whenever it appears in Part I with sites not on this list</u>. If lung is mentioned anywhere on the certificate and the only other sites are on the list of common sites of metastases, consider lung primary. However, when the bronchus or bronchogenic cancer is mentioned, this neoplasm should be considered primary.

I (a) Carcinoma of lung Code for Record C349

Code to malignant neoplasm of lung since it is reported alone on the certificate.

			Codes for Record
I	(a)	Cancer of bone	C795
	(b)	Carcinoma of lung	C349

<u>Code to primary malignant neoplasm of lung (C349) since bone is on the list of common sites of metastases and lung can, therefore, be assumed to be primary.</u>

	Codes for Record
I (a) Carcinoma of bronchus	C349
(b) Carcinoma of breast	C509

<u>Code to</u> malignant neoplasms of independent (primary) multiple sites (C97) because bronchus is excluded from the list of common sites.

Special Instruction: lymph node

Malignant neoplasm of lymph nodes not specified as primary should be assumed to be secondary.

I (a) Cancer of cervical lymph nodes C770

Code to secondary malignant neoplasm of cervical lymph nodes (C770).

1. Only one site reported and it's a common site of metastases

If one of the common sites of metastases, except lung, is described as metastatic and no other site or morphology is mentioned, code to secondary neoplasm of the site (C77-C79). If the single site is lung, qualified as metastatic, code to primary of lung.

I (a) Metastatic brain cancer Code for Record C793

Code to secondary malignant neoplasm of brain (C793).

Code for Record

C349

I (a) Metastatic carcinoma of lung

Code to malignant neoplasm of lung (C349).

2. All sites reported are common sites of metastases

If all sites reported (anywhere on the record) are on the list of common sites of metastases, code to unknown primary site of the morphological type involved, unless lung is mentioned, in which case code to malignant neoplasm of lung (C349).

I (a) Cancer of liver C787
(b) Cancer of abdomen C798

<u>Code to</u> malignant neoplasm without specification of site (C80), since both are on the list of common sites of metastases. (Abdomen is one of the ill-defined sites included in C76.-.)

I (a) Cancer of brain C793
(b) Cancer of lung C349

<u>Code to</u> cancer of lung (C349), since lung in this case is considered to be primary, because brain, the only other site mentioned, is on the list of common sites of metastases.

3. One of the sites reported is a common site of metastases

If only one of the sites mentioned is on the list of common sites of metastases or lung, code to the site not on the list.

		Codes for Record
I	(a) Cancer of lung	C780
	(b) Cancer of breast	C509

<u>Code to</u> malignant neoplasm of breast (C509). In this case, lung is considered to be a common site because breast is not on the list of common sites of metastases.

4. Common sites reported with other sites or morphological types

If one or more of the sites mentioned is a common site of metastases (see list of common sites of metastases) but two or more sites or different morphological types are also mentioned, code to malignant neoplasms of independent (primary) multiple sites (C97) (see Section D). If sites are in the same organ system see Section E.

			Codes for Record
I	(a)	Cancer of liver	C787
	(b)	Cancer of bladder	C679
	(c)	Cancer of colon	C189

<u>Code to</u> malignant neoplasms of independent (primary) multiple sites (C97), since liver is on the list of common sites of metastases and there are still two other independent sites.

5. Multiple sites with none specified as primary

If one of the common sites of metastases, excluding lung, is reported anywhere on the certificate with one or more site(s), or one or more morphological type(s), none specified as primary, code to the site or morphological type not on list of common sites.

			Codes for Record
I	(a)	Cancer of stomach	C169
	(b)	Cancer of liver	C787

<u>Code to</u> malignant neoplasm of stomach (C169). The cancer of liver is presumed secondary because it is on the list of common sites.

	Codes for Record
I (a) Peritoneal cancer	C786
II Mammary carcinoma	C509

<u>Code to</u> malignant neoplasm of breast (C509). The peritoneal cancer is presumed secondary because it is on the list of common sites.

I (a) Brain carcinoma C793
II Melanoma of scalp C434

<u>Code to</u> melanoma of scalp (C434). The brain carcinoma is presumed secondary because it is on the list of common sites.

NOTE: If a malignant neoplasm of lymphatic, hematopoietic, or related tissue (C81-C96) is reported in one part and one of the common sites of metastases is mentioned in the other part, code to the malignant neoplasm reported in Part I.

	Codes for Record
I (a) Brain cancer	C719
II Lymphoma	C859

<u>Code to</u> malignant brain cancer (C719). Since the condition in Part II is a malignant neoplasm of lymphatic, hematopoietic, or related tissue, only Part I conditions are considered.

			<u>Codes for Record</u>
I	(a)	Brain cancer	C793
	(b)	Lymphoma	C859

<u>Code to</u> lymphoma (C859). Brain cancer is presumed secondary, because it is reported in the same part as a malignant neoplasm of lymphatic, hematopoietic, or related tissue.

If lung is mentioned in the same part with another site(s), not on the list of common sites, or one or more morphological types(s), consider the lung as secondary and the other site(s) as primary. If lung is mentioned in one part, and one or more site(s), not on the list of common sites, or one or more morphological type(s) is mentioned in the other part, code to the malignant neoplasm reported in Part I.

	Codes for Record
I (a) Lung cancer	C780
(b) Stomach cancer	C169

<u>Code to</u> malignant stomach cancer (C169). Lung cancer is presumed secondary because it is reported in the same part as another site.

I (a) Lung cancer C780
(b) Leukemia C959

<u>Code to</u> leukemia (C959). Lung cancer is presumed secondary because it is reported in the same part as another morphological type.

	Codes for Record
I (a) Bladder carcinoma	C679
II Lung cancer, breast cancer	C780 C509

<u>Code to</u> malignant bladder carcinoma (C679) because lung cancer and breast cancer are reported in Part II.

	Codes for Record
I (a) Lung cancer	C349
II Stomach cancer	C169

<u>Code to</u> malignant lung cancer (C349), since lung cancer is reported in Part I and stomach is reported in Part II.

6. Metastatic from

Malignant neoplasm described as "metastatic from" a specified site should be interpreted as primary of that site.

	Codes for Record
I (a) Metastatic teratoma from	C80
(b) ovary	C56

Code to malignant neoplasm of ovary (C56).

7. Metastatic to

Malignant neoplasm described as "metastatic to" a specified site should be interpreted as primary of the site or morphological type that produced the metastasis (metastatic to) and all other sites should be coded as secondary unless stated as primary, whether in Part I or Part II.

Malignant neoplasm described as metastatic of a specified site to a specified site should be interpreted as primary of the site specified as "of a site."

Code for Record

I (a) Metastatic carcinoma to the rectum

C785

Code to secondary malignant neoplasm of rectum (C785). The word "to" indicates that rectum is secondary.

Codes for Record

(a) Metastatic osteosarcoma to brain

C419 C793

Code to malignant neoplasm of bone (C419) since this is the code for unspecified site of osteosarcoma.

Codes for Record

I (a) Metastatic cancer of liver to brain

C229 C793

II Esophageal cancer

C788

<u>Code to primary cancer of liver (C229)</u>. The word "to" indicates that the liver is primary.

A single malignant neoplasm described as "metastatic (of)"

The terms "metastatic" and "metastatic of" should be interpreted as follows:

a. If one site is mentioned and this is qualified as metastatic, code to malignant primary of that particular site if the morphological type is C80 and the site is not a common metastatic site excluding the lung.

Code for Record

I (a) Cervix cancer, metastatic

C539

Code to malignant neoplasm of cervix (C539).

Code for Record

I (a) Metastatic cancer of lung

C349

Code to primary malignant neoplasm of lung since no other site is mentioned.

b. If no site is reported but the morphological type is qualified as metastatic, code as for primary site unspecified of the particular morphological type involved.

I (a) Metastatic oat cell carcinoma

C349

Code to malignant neoplasm of lung (C349) since oat cell carcinoma of unspecified site is assigned to the lung in the Alphabetical Index.

c. If a single morphological type and a site, other than a common metastatic site (see list of common sites of metastases), are mentioned as metastatic, code to the specific category for the morphological type and site involved.

Code for Record

I (a) Metastatic melanoma of arm

C436

Code to malignant melanoma of arm (C436), since in this case the ill-defined site of arm is a specific site for melanoma, not a common site of metastases classifiable to C76.

d. If a single morphological type is qualified as metastatic and the site mentioned is one of the common sites of metastases except lung, code the unspecified site for the morphological type, unless the unspecified site is classified to C80 (malignant neoplasm without specification of site), in which case, code to secondary malignant neoplasm of the site mentioned.

I (a) Metastatic osteosarcoma of brain

Codes for Record C419 C793

Code to malignant neoplasm of bone, unspecified (C419), since brain is on the list of common sites of metastases

Code for Record

I (a) Metastatic cancer of peritoneum

C786

Code to secondary cancer of peritoneum (C786), since peritoneum is on the list of common sites of metastases and the morphological type of neoplasm is classified to C80.

Codes for Record

I (a) Metastatic rhabdomyosarcoma

C499 C771

(b)

of hilar lymph nodes

<u>Code to unspecified site for rhabdomyosarcoma (C499).</u>

I (a) Metastatic sarcoma of lung

C349

<u>Code to</u> malignant neoplasm of lung (C349), since lung is not considered a common site for this instruction.

EXCEPTION: Metastatic mesothelioma or metastatic Kaposi's sarcoma.

1. If site IS indexed under "Mesothelioma or Kaposi's sarcoma," assign that code.

Code for Record

I (a) Metastatic mesothelioma of liver

C457

Code to mesothelioma, liver (C457).

Code for Record

I (a) Metastatic mesothelioma of mesentery

C451

Code to mesothelioma of mesentery (C451).

2. If site is NOT indexed under "Mesothelioma or Kaposi's sarcoma" and the site reported is NOT a common site of metastasis, code to specified site NEC.

Code for Record

I (a) Metastatic mesothelioma of kidney

C457

<u>Code to</u> mesothelioma specified site NEC. Kidney is not a common site of metastases.

3. If site is NOT indexed under "Mesothelioma or Kaposi's sarcoma" and site reported IS a common site of metastasis, code to unspecified site NEC.

Codes for Record

I (a) Metastatic mesothelioma of

C459 C779

(b) lymph nodes

<u>Code to</u> mesothelioma (C459). Lymph nodes is on the list of common sites and is not indexed under mesothelioma.

Codes for Record

I (a) Metastatic Kaposi's sarcoma of brain

C469 C793

<u>Code to</u> Kaposi's sarcoma (C469). Brain is on the list of common sites and is not indexed under Kaposi's sarcoma.

I (a) Kaposi's sarcoma of brain

C467

<u>Code to</u> specified site of Kaposi's sarcoma (C467) since not qualified as metastatic.

- e. If there is a mixture of several sites qualified as metastatic and several other sites are mentioned, refer to the rules for multiple sites (see Sections D and E).
- 9. More than one malignant neoplasm qualified as metastatic
 - a. If two or more sites with the same morphology, not on the list of common sites of metastases, are reported and all are qualified as "metastatic," code as primary site unspecified of the anatomical system and/or of the morphological type involved.

			Codes for Record
I	(a)	Metastatic carcinoma	C798
		of prostate	
	(b)	Metastatic carcinoma	C792
		of skin	

<u>Code to</u> malignant neoplasm without specification of site (C80), since two or more sites of the same morphology, not on the list of common sites of metastases, are reported and all are qualified as metastatic.

			Codes for Record
I	(a)	Metastatic stomach	C169
		carcinoma	
	(b)	Metastatic pancreas	C259
		carcinoma	

<u>Code to</u> ill-defined sites within the digestive system (C269) since both sites are in the same anatomical system.

b. If two or more morphological types are qualified as metastatic, code to malignant neoplasms of independent (primary) multiple sites (C97) (see Section D).

			Codes for Record
I	(a)	Bowel obstruction	K566
	(b)	Metastatic adenocarcinoma	C260
		of bowel	
	(c)	Metastatic sarcoma	C55
		of uterus	

<u>Code to malignant neoplasms of independent (primary) multiple sites (C97).</u>

c. If a morphology implying site and an independent anatomical site are both qualified as metastatic, code to malignant neoplasm without specification of site (C80).

	Codes for Record
I (a) Metastatic colonic and	C785 C790
renal cell carcinoma	

<u>Code to</u> malignant neoplasm without specification of site (C80).

d. If more than one site with the same morphology is mentioned and all but one are qualified as metastatic or appear on the list of common sites of metastases, code to the site that is not qualified as metastatic, irrespective of the order of entry or whether it is in Part I or Part II. If all sites are qualified as metastatic or on the list of common sites of metastases, including lung, code to malignant neoplasm without specification of site (C80).

			Codes for Record
I	(a)	Metastatic carcinoma	C788
		of stomach	
	(b)	Carcinoma of gallbladder	C23
	(c)	Metastatic carcinoma	C785
		of colon	

Code to malignant neoplasm of gallbladder (C23).

			Codes for Record
I	(a)	Metastatic carcinoma	C788
		of stomach	
	(b)	Metastatic carcinoma	C780
		of lung	
II	Ca	rcinoma of colon	C189

<u>Code to</u> malignant neoplasm of colon (C189), since this is the only diagnosis not qualified as metastatic, even though it is in Part II.

			Codes for Record
I	(a)	Metastatic carcinoma	C796
		of ovary	
	(b)	Carcinoma of lung	C780
	(c)	Metastatic cervical	C798
		carcinoma	

Code to malignant neoplasm without specification of site (C80).

			Codes for Record
I	(a)	Metastatic carcinoma	C788
		of stomach	
	(b)	Metastatic carcinoma	C798
		of breast	
	(c)	Metastatic carcinoma	C780
		of lung	

<u>Code to</u> malignant neoplasm without specification of site (C80), since breast and stomach do not belong to the same anatomical system and lung is on the list of common sites of metastases.

H. Primary site unknown

If the statement, "primary site unknown," or its equivalent, appears anywhere on a certificate, code to the category for unspecified site for the morphological type involved (e.g. adenocarcinoma C80, fibrosarcoma C499, osteosarcoma C419), regardless of the site(s) mentioned elsewhere on the certificate.

Consider the following terms as equivalent to "primary site unknown":

- ? Origin (Questionable origin)
- ? Primary (Questionable primary)
- ? Site (Questionable site)
- ? Source (Questionable source)

Undetermined origin

Undetermined primary

Undetermined site

Undetermined source

Unknown origin

Unknown primary

Unknown site

Unknown source

Codes for Record C80 C787

- I (a) Secondary carcinoma of liver
 - (b) Primary site unknown
 - (c)

<u>Code to</u> carcinoma without specification of site (C80).

Codes for Record

I (a) Generalized metastases

C80

(b) Melanoma of back

C439 C798

(c) Primary site unknown

Code to malignant melanoma of unspecified site (C439).

NOTE: When "primary site unknown" or its equivalent appears on the certificate and a doubtful expression such as presumed or probably is reported qualifying a specific site(s), interpret the primary to be the site(s) following the doubtful qualifying expression and code as primary.

I (a) Cancer unk primary, presumed lung

C349

Code to primary lung cancer (C349).

I. Sites with prefixes or imprecise definitions

Neoplasms of sites prefixed by "peri," "para," "pre," "supra," "infra," etc. or described as in the "area" or "region" of a site, unless these terms are specifically indexed, should be coded as follows: for morphological types classifiable to one of the categories C40, C41 (bone and articular cartilage), C43 (malignant melanoma of skin), C44 (other malignant neoplasms of skin), C45 (mesothelioma), C47 (peripheral nerves and autonomic nervous system), and C49 (connective and soft tissue), C70 (meninges), C71 (brain), and C72 (other parts of central nervous system), code to the appropriate subdivision of that category; otherwise code to the appropriate subdivision of C76 (other and ill-defined sites).

I (a) Fibrosarcoma in the region of the leg

Code for Record C492

Code to malignant neoplasm of connective and soft tissue of lower limb (C492).

I (a) Carcinoma in the lung area

Code for Record

C761

Code to malignant neoplasm of other and ill-defined sites within the thorax.

J. <u>Doubtful diagnosis</u>

Malignant neoplasms described as one site "or" another, or if "or" is implied, should be coded to the category that embraces both sites. If no appropriate category exists, code to the unspecified site of the morphological type involved. This rule applies to all sites whether they are on the list of common sites of metastases or not.

I (a) Carcinoma of ascending or descending colon

Code to malignant neoplasm of colon, unspecified (C189).

I (a) Osteosarcoma of lumbar vertebrae or sacrum

<u>Code to</u> malignant neoplasm of bone, unspecified (C419).

K. Malignant neoplasms of unspecified site with other reported conditions

When the site of a primary malignant neoplasm is not specified, no assumption of the site should be made from the location of other reported conditions such as perforation, obstruction, or hemorrhage. These conditions may arise in sites unrelated to the neoplasm, e.g. intestinal obstruction may be caused by the spread of an ovarian malignancy.

		Codes for Record
I (a)	Obstruction of intestine	K566
(b)	Carcinoma	C80

Code to malignant neoplasm without specification of site (C80).

L. Mass or lesion with malignant neoplasms

When mass or lesion is reported with malignant neoplasms, code the mass or lesion as indexed.

	Codes for Record
I (a) Lung mass	R91
(b) Carcinomatosis	C80

Code to carcinomatosis (C80).

E10-E14 Diabetes mellitus

with mention of:

E87.2 R02	(Acidosis), code E10-E14 with fourth character .1 (Gangrene, not elsewhere classified), code E10-E14 with
-	fourth character .5
R40.2 R79.8	(Coma, unspecified), code E10-E14 with fourth character .0 (Other specified abnormal findings of blood chemistry), if
	acetonemia, azotemia, and related conditions, code E10-E14 with fourth character .1
when rep	orted as the originating antecedent cause of:
E15	(Nondiabetic hypoglycaemic coma), if unspecified hypoglycemic coma, code to E1x.0
E88.8	(Other specified metabolic disorders), code E10-E14 with fourth character .1
G58	(Other mononeuropathies), code E10-E14 with fourth character .4
G62.9	(Polyneuropathy, unspecified), code E10-E14 with fourth character .4
G64	(Other disorders of peripheral nervous system), code E10-E14 with fourth character .4
G70.9	(Myoneural disorder, unspecified), code E10-E14 with fourth character .4
G71.8	(Other primary disorders of muscles), code E10-E14 with fourth character .4
G90.9	(Disorder of autonomic nervous system, unspecified), code E10-E14 with fourth character .4
G98	(Other disorders of the nervous system, not elsewhere classified), except Charcot's arthropathy, non-syphilitic, code
G98	to E1x.4 (Other disorders of the nervous system, not elsewhere classified), if Charcot's arthropathy, non-syphilitic, code to
H20.9	E1x.6 (Iridocyclitis, unspecified), code E10-E14 with fourth
1126.0	character .3
H26.9	(Charieratinal inflammation, wagnesified), and F10 F14 with
H30.9	(Chorioretinal inflammation, unspecified), code E10-E14 with fourth character .3
Н34	(Retinal vascular occlusions), code E10-E14 with fourth character .3
TT2 5 0	

(Background retinopathy and retinal vascular changes), code

E10-E14 with fourth character .3

H35.0

H35.2

character .3 H35.6 (Retinal haemorrhage), code **E10-E14** with fourth character .3 H35.9 (Retinal disorder, unspecified), code **E10-E14** with fourth character .3 H49 9 (Paralytic strabismus, unspecified), code **E10-E14** with fourth character .3 H54.-(Visual impairment including blindness (binocular or monocular)), code **E10-E14** with fourth character .3 (Atherosclerosis of arteries of extremities), code E10-E14 with 170.2 fourth character .5 I73.9 (Peripheral vascular disease, unspecified), code E10-E14 with fourth character .5 199 (Other and unspecified disorders of circulatory system), if angiopathy, code E10-E14 with fourth character .5 K31.8 (Other specified diseases of stomach and duodenum), if gastroparesis, code to E1x.4 L30.9 (Dermatitis, unspecified), code **E10-E14** with fourth character .6 (Necrobiosis lipoidica, not elsewhere classified), code E10-E14 L92.1 with fourth character .6 L97 (Ulcer of lower limb, not elsewhere classified), code to E1x.5 L98.4 (Chronic ulcer of skin, not elsewhere classified), code to E1x.5 (Arthritis, unspecified), code **E10-E14** with fourth character .6 M13 9 M79.2 (Neuralgia and neuritis, unspecified), code E10-E14 with fourth character .6 M89.9 (Disorder of bone, unspecified), code **E10-E14** with fourth character .6 N03- N05 (Nephrotic syndrome), code E10-E14 with fourth character .2 (Chronic kidney disease), code **E10-E14** with fourth N18 character.2 N19 (Unspecified kidney failure), code **E10-E14** with fourth character .2 N26 (Unspecified contracted kidney), code **E10-E14** with fourth character .2 N28.9 (Disorder of kidney and ureter, unspecified), code E10-E14 with fourth character .2 N39.0 (Urinary tract infection, site not specified), code E10-E14 with fourth character .6 N39.1 (Persistent proteinuria, unspecified), code **E10-E14** with fourth

(Other proliferative retinopathy), code **E10-E14** with fourth

character .2

E40-E46, E63.9, E64.0, E64.9

when reported as the originating antecedent cause of:

E10.0-E10.9 (Insulin-dependent diabetes mellitus), code to **E12**

E11.0-E11.9 (Non-insulin dependent diabetes mellitus), code to E12

E14.0-E14.9 (Unspecified diabetes mellitus), code to E12

E86 Volume depletion

with mention of:

A00-A09 (Intestinal infectious diseases), code **A00-A09**

E89.- Postprocedural endocrine and metabolic disorders, not elsewhere classified

Not to be used for underlying cause mortality coding.

F03-F09 Organic, including symptomatic, mental disorders

Not to be used if the underlying physical condition is known.

F10-F19 Mental and behavioral disorders due to psychoactive substance use

with mention of:

X40-X49 (Accidental poisoning by and exposure to noxious substances), code **X40-X49**

X60-X69 (Intentional self-poisoning by and exposure to noxious substances), code **X60-X69**

X85-X90 (Assault by noxious substances), code **X85-X90**

Y10-Y19 (Poisoning by and exposure to drugs, chemicals and noxious

substances), code Y10-Y19

F10.- Mental and behavioral disorders due to use of alcohol

with mention of:

K70.- (Alcoholic liver disease), code **K70.-**

F10.2 Dependence syndrome due to use of alcohol

with mention of:

F10.4, F10.6, F10.7 (Withdrawal state with delirium), (Amnesic syndrome), (Residual and late-onset psychotic disorder), code **F10.4**, **F10.6**, **F10.7**

F17.- Mental and behavioral disorders due to use of tobacco

Not to be used if the resultant physical condition is known.

F11.9, F12.9 Mental and behavioral disorders due to use of drugs F13.9, F14.9 F15.9, F16.9

F18.9, F19.9

INCLUDES: "drug use NOS" and "named drug use" of named drugs indexed under Addiction\Dependence, Volume 3

EXCLUDES: "drug use NOS" and "named drug use" when reported as causing a complication. If there is a resulting complication, consider as drug therapy and apply instructions under Y40-Y59, Drugs, medicaments and biological substances causing adverse effects in therapeutic use.

I (a) Heroin use (b)	F119		
II Acute intravenous drug use	F199		
Code to heroin use (F119).			
I (a) Melanoma of back (b)	Codes for Record C435		
II Use of hypnotics	F139		
Code to melanoma of back (C435).			

Codes for Record

F119

I (a) Intravenous drug use

(b) (morphine)

II

Accident

Code to intravenous morphine use (F119).

F70-F79 Mental retardation

Not to be used if the underlying physical condition is known.

G25.5 Other chorea

with mention of:

I00-I02 (Acute rheumatic fever), code **I02.-**

I05-I09 (Chronic rheumatic heart disease), code I02.-

G40-G41 Epilepsy

INCLUDES: accidents resulting from epilepsy

EXCLUDES: epilepsy stated as traumatic (code to the appropriate category in Chapter XX; if the nature and cause of the injury are not known, code Y86)

- G81.- Hemiplegia
- G82.- Paraplegia and tetraplegia
- G83.- Other paralytic syndromes

Not to be used if the cause of the paralysis is known.

G97.- Postprocedural disorders of nervous system, not elsewhere classified

Not to be used for underlying cause mortality coding.

H54.- Visual impairment including blindness (binocular or monocular)

Not to be used if the antecedent condition is known.

H59.- Postprocedural disorders of eye and adnexa, not elsewhere classified

Not to be used for underlying cause mortality coding.

H90.- Conductive and sensorineural hearing loss

H91.- Other hearing loss

Not to be used if the antecedent condition is known.

H95.- Postprocedural disorders of ear and mastoid process, not elsewhere classified

Not to be used for underlying cause mortality coding.

I00-I09 Acute and chronic rheumatic heart diseases

A. Multiple heart conditions with one heart condition specified as rheumatic:

If rheumatic fever or any disease of the heart is stated to be of rheumatic origin or is specified to be rheumatic, such qualifications will apply to each specific heart condition reported (classified to I300-I319, I339, I340-I38, I400-I409, I429, I514-I519), even though it is not so qualified, unless another origin such as arteriosclerosis is mentioned

		Codes for Record
(a)	Acute bacterial endocarditis	I330
(b)	Mitral insufficiency	I051
(c)	Rheumatic endocarditis	I091
	(b)	(a) Acute bacterial endocarditis(b) Mitral insufficiency(c) Rheumatic endocarditis

<u>Code to</u> rheumatic mitral insufficiency (I051). Rheumatic endocarditis, selected by the General Principle, links (LMP) with rheumatic mitral insufficiency. The mitral insufficiency is coded as rheumatic since it is reported with a heart disease specified as rheumatic.

B. When a condition listed in category I50.- is indicated to be "due to" rheumatic fever and there is no mention of another heart disease that is classifiable as rheumatic, consider the condition in I50.- to be described as rheumatic.

			Codes for Record
I	(a)	Heart failure	1099
	(b)	Rheumatic fever	100

<u>Code to</u> rheumatic heart disease (I099). Consider the heart failure to be rheumatic since it is due to rheumatic fever and there is no other heart disease on the record classifiable as rheumatic.

			Codes for Record
I	(a)	Acute congestive failure	I500
	(b)	Hypertensive myocarditis	I119
	(c)	Rheumatic endocarditis	I091

<u>Code to</u> hypertensive heart disease with congestive heart failure (I110). Even though rheumatic is stated on the record, it cannot be applied to the heart diseases reported.

C. When diseases of the mitral, aortic, and tricuspid valves, not qualified as rheumatic, are jointly reported, whether on the same line or on separate lines, code the disease of all valves as rheumatic unless there is indication to the contrary.

			Codes for Record
I	(a)	Mitral endocarditis c	I059 I051 I050
	(b)	insufficiency and stenosis	
	(c)	Aortic endocarditis	I069

<u>Code to</u> disorders of both mitral and aortic valves (I080). Conditions of both valves are considered as rheumatic since the diseases of the mitral and aortic valves are jointly reported.

	Codes for Record
I (a) Aortic and tricuspid regurgitation	I061 I071
(b) Aortic stenosis	I060

<u>Code to</u> disorders of both aortic and tricuspid valves (I082). Conditions of both valves are considered as rheumatic since the diseases of the aortic and the tricuspid valves are jointly reported.

D. When mitral insufficiency, incompetence, or regurgitation are jointly reported with mitral stenosis NOS (or synonym), code all these conditions as rheumatic unless there are indications to the contrary.

			Codes for Record
I	(a)	Mitral stenosis	1050
	(b)	Mitral insufficiency	I051

<u>Code to</u> mitral stenosis with insufficiency (I052). Mitral insufficiency is considered as rheumatic since it is reported jointly with mitral stenosis.

I01.- Rheumatic fever with heart involvement

This category INCLUDES active rheumatic heart disease. If there is no statement that the rheumatic process was active at the time of death, assume activity (I010-I019) for each rheumatic heart disease (I050-I099) on the certificate in any one of the following situations:

A. Rheumatic fever or any rheumatic heart disease is stated to be active or recurrent.

		Codes for Record
I	(a) Mitral stenosis	I011
	(b) Active rheumatic myocardi	tis I012

<u>Code to</u> other acute rheumatic heart disease (I018). Active rheumatic mitral stenosis is classified to I011 when it is reported with an active rheumatic heart disease. Therefore, the underlying cause is I018 since this category includes multiple types of heart involvement.

B. The duration of rheumatic fever is less than 1 year.

		Codes for Record
I (a) Congestive heart fa	ilure	I018
(b) Rheumatic fever	2 months	100

<u>Code to</u> other acute rheumatic heart disease (I018) since the rheumatic fever is less than 1 year duration.

C. One or more of the heart diseases is stated to be acute or subacute (this does not apply to "rheumatic fever" stated to be acute or subacute).

			Codes for Record
I	(a)	Acute myocardial dilatation	I018
	(b)	Rheumatic fever	I00

<u>Code to</u> other acute rheumatic heart disease (I018) since the myocardial dilatation is stated as acute.

			Codes for Record
I	(a)	Acute myocardial insufficiency	I012
	(b)	Rheumatic fever	I00

<u>Code to</u> acute rheumatic myocarditis (I012) since the myocardial insufficiency is stated to be acute.

D. The term "pericarditis" is mentioned.

		Codes for Record
I	(a) Acute pericarditis	I010
	(b) Rheumatic mitral stenosis	I011

<u>Code to</u> other acute rheumatic heart disease (I018) which includes multiple heart involvement since pericarditis is mentioned.

E. The term(s) "carditis," "endocarditis (any valve)," "heart disease," "myocarditis," or "pancarditis," with a stated duration of less than 1 year is mentioned.

				Codes for Record
I	(a)	Congestive heart fa	ilure	I500
	(b)	Endocarditis	6 mos	I011
	(c)	Rheumatic fever	10 yrs	I00

<u>Code to</u> acute rheumatic endocarditis (I011) since the endocarditis is of less than 1 year duration.

F. The term(s) in instruction E without a duration is mentioned and the age of the decedent is less than 15 years.

		Codes for Record
Age 5	years	
I (a)	Mitral and aortic endocarditis	I011
(b)	Rheumatic fever	I00

<u>Code to</u> acute rheumatic endocarditis (I011) since the age of the decedent is less than 15 years.

I34.0-I38 Valvular diseases not indicated to be rheumatic

A. In the Classification, certain valvular diseases, i.e., disease of mitral valve (except insufficiency, incompetence, and regurgitation without stenosis) and disease of tricuspid valve are included in the rheumatic categories even though not indicated to be rheumatic. This classification is based on the assumption that the vast majority of such diseases are rheumatic in origin.

Do not use these diseases to qualify other heart diseases as rheumatic. Code these diseases as nonrheumatic if reported due to one of the nonrheumatic causes on the following list:

When valvular heart disease (I050-I079, I089 and I090) <u>not</u> stated to be rheumatic is reported due to:

A1690	C73-C759	E804-E806	J030
A188	C790-C791	E840-E859	J040-J042
A329	C797-C798	E880-E889	J069
A38	C889	F110-F169	M100-M109
A399	D300-D301	F180-F199	M300-M359
A500-A549	D309	I10-I139	N000-N289
B200-B24	D34-D359	I250-I259	N340-N399
B376	D440-D45	I330-I38	Q200-Q289
B379	E02-E0390	I420-I4290	Q870-Q999
B560-B575	E050-E349	I511	R75
B908	E65-E678	I514-I5150	T983
B909	E760-E769	I700-I710	Y400-Y599
B948	E790-E799	J00	Y883
C64-C65	E802	J020	

Code nonrheumatic valvular disease (I340-I38) with appropriate fourth character.

			Codes for Record
I	(a)	Mitral insufficiency	I340
	(b)	Goodpasture's syndrome & RHD	M310 I099

<u>Code to</u> Goodpasture's syndrome (M310). Mitral insufficiency is considered as nonrheumatic since it is reported due to Goodpasture's syndrome (M310) by Rule 1.

B. Consider diseases of the aortic, mitral, and tricuspid valves to be nonrheumatic if they are reported on the same line due to a nonrheumatic cause in the previous list. Similarly, consider diseases of these three valves to be nonrheumatic if any of them are reported due to the other and that one, in turn, is reported due to a nonrheumatic cause in the previous list.

			Codes for Record	
I	(a)	Mitral stenosis and aortic stenosis	I342	I350
	(b)	Hypertension	I10	

<u>Code to</u> mitral stenosis (I342). Conditions of both valves are considered as nonrheumatic since they are reported due to hypertension (I10).

			Codes for Record
I	(a)	Mitral disease	I349
	(b)	Aortic stenosis	1350
	(c)	Arteriosclerosis	1709

<u>Code to</u> aortic (valve) stenosis (I350). Consider mitral disease as nonrheumatic since it is reported due to aortic stenosis which is, in turn, reported due to arteriosclerosis (I709).

			Codes for Record
I	(a)	Congestive heart failure	I500
	(b)	Mitral stenosis	I342
	(c)	Congenital cardiomyopathy	I424

<u>Code to</u> congenital cardiomyopathy (I424). Mitral stenosis is considered as nonrheumatic since it is reported due to congenital cardiomyopathy (I424).

I05.8 Other mitral valve diseases

I05.9 Mitral valve disease, unspecified

when of unspecified cause with mention of:

I34.- (Nonrheumatic mitral valve disorders), code **I34.-**

I08.- Multiple valve diseases

Not to be used for multiple valvular diseases of specified, but nonrheumatic origin. When multiple valvular diseases of nonrheumatic origin are reported on the same death certificate, the underlying cause should be selected by applying the General Principle or Rules 1, 2 or 3 in the usual way.

I09.1 Rheumatic diseases of endocardium, valve unspecified

I09.9 Rheumatic heart disease, unspecified

with mention of:

I05-I08 (Chronic rheumatic heart disease), code **I05-I08**

I10 Essential (primary) hypertension

with mention of:

- III.- (Hypertensive heart disease), code **III.-**
- I12.- (Hypertensive renal disease), code **I12.-**
- I13.- (Hypertensive heart and renal disease), code **I13.-**
- I20-I25 (Ischemic heart diseases), code **I20-I25**
- I60-I69 (Cerebrovascular diseases), code I60-I69
- N00.- (Acute nephritic syndrome), code **N00.-**
- N01.- (Rapidly progressive nephritic syndrome), code **N01.-**
- N03.- (Chronic nephritic syndrome), code **N03.-**
- N04.- (Nephrotic syndrome), code **N04.-**
- N05.- (Unspecified nephritic syndrome), code **N05.-**
- N18.- (Chronic kidney disease), code **I12.-**
- N19 (Unspecified kidney failure), code **I12.-**
- N26 (Unspecified contracted kidney), code **I12.-**

when reported as the originating antecedent cause of:

- H35.0 (Background retinopathy and other vascular changes), code **H35.0**
- I05-I09 (Conditions classifiable to I05-I09 but not specified as rheumatic), code **I34-I38**
- I34-I38 (Nonrheumatic valve disorders), code **I34-I38**
- I50.- (Heart failure), code **I11.0**
- I51.4- (Complications and ill-defined descriptions of heart disease),
- I51.9 code **I11.**-

II1.- Hypertensive heart disease

with mention of:

- I12.- (Hypertensive renal disease), code **I13.-**
- I13.- (Hypertensive heart and renal disease), code **I13.-**
- I20-I25 (Ischemic heart diseases), code **I20-I25**
- N18.- (Chronic kidney disease), code **I12.-**
- N19 (Unspecified kidney failure), code **I13.-**
- N26 (Unspecified contracted kidney), code **I13.-**

I12.- Hypertensive renal disease

with mention of:

- III.- (Hypertensive heart disease), code **II3.-**
- I13.- (Hypertensive heart and renal disease), code **I13.-**
- I20-I25 (Ischemic heart diseases), code **I20-I25**

when reported as the originating antecedent cause of:

- I50.- (Heart failure), code **I13.0**
- I51.4- (Complications and ill-defined
- I51.9 descriptions of heart disease), code **I13.-**

I13.- Hypertensive heart and renal disease

with mention of:

I20-I25 (Ischemic heart disease), code **I20-I25**

Hypertension secondary to other renal disorders

Not to be used for underlying cause mortality coding. Code to reported renal disorder.

Hypertension secondary to endocrine disorders

Not to be used for underlying cause mortality coding. Code to reported endocrine disorder

I15.8 Other secondary hypertension

Not to be used for underlying cause mortality coding. Code to reported underlying cause. If the cause is not stated, code to Other ill-defined and unspecified causes of mortality (R99).

- I20.- Angina pectoris
- I24.- Other acute ischemic heart diseases
- I25.- Chronic ischemic heart disease

with mention of:

- I21.- (Acute myocardial infarction), code **I21.-**
- I22.- (Subsequent myocardial infarction), code **I22.-**

I21.- Acute myocardial infarction

with mention of:

- I22.- (Subsequent myocardial infarction), code **I22.-**
- I23.- Certain current complications following acute myocardial infarction

Not to be used for underlying cause mortality coding. Use code **I21.-** or **I22.-** as appropriate.

I24.0 Coronary thrombosis not resulting in myocardial infarction

Not to be used for underlying cause mortality coding. For mortality, the occurrence of myocardial infarction is assumed and assignment made to **I21.-** or **I22.-** as appropriate.

I25.2 Old myocardial infarction

Not to be used for underlying cause mortality coding. If the cause is not stated, code to Other forms of chronic ischemic heart disease (I25.8).

I27.9 Pulmonary heart disease, unspecified

with mention of:

M41.- (Scoliosis), code **I27.1**

- I44.- Atrioventricular and left bundle-branch block
- I45.- Other conduction disorders
- I46.- Cardiac arrest
- I47.- Paroxysmal tachycardia
- I48 Atrial fibrillation and flutter
- I49.- Other cardiac arrhythmias
- I50.- Heart failure
- I51.4-I51.9 Complications and ill-defined descriptions of heart disease

with mention of:

B57.- (Chagas' disease), code **B57**.-

I20-I25 (Ischemic heart diseases), code **I20-I25**

I50 I51.9	Heart failure Heart disease, unspecified	
	with mention of:	
	M41 (Scoliosis), code I27.1	
I50.9 I51.9	Heart failure, unspecified Heart disease, unspecified	
	with mention of:	
	J81 (Pulmonary edema), code I50.1	
I60-I69	Cerebrovascular diseases	
	when reported as the originating antecedent cause of conditions in:	
	F01-F03, code F01	
I65	Occlusion and stenosis of precerebral arteries, not resulting in cerebral infarction	
I66	Occlusion and stenosis of cerebral arteries, not resulting in cerebral infarction	
	Not to be used for underlying cause mortality coding. For mortality, the occurrence of cerebral infarction is assumed and assignment made to I63 .	
I67.2	Cerebral atherosclerosis	
	with mention of:	
	I60-I64 (Cerebral hemorrhage, cerebral infarction, or stroke, occlusion and stenosis of precerebral and cerebral arteries), code I60-I64	
	when reported as the originating antecedent cause of conditions in:	
	F03 (Unspecified dementia), code F01. - G20 (Parkinson's disease), code G21.4 G21.9 (Secondary parkinsonism, unspecified), code G21.4	

170.- Atherosclerosis

with mention of:

I10-I13	(Hypertensive disease), code I10-I13
I20-I25	(Ischemic heart diseases), code I20-I25
I50	(Heart failure), code I50
I51.4	(Myocarditis, unspecified), code I51.4
I51.5	(Myocardial degeneration), code I51.5
I51.6	(Cardiovascular disease, unspecified), code I51.6
I51.8	(Other ill-defined heart diseases), code I51.8
I60-I69	(Cerebrovascular diseases), code I60-I69

when reported as the originating antecedent cause of:

105-109	(Conditions classifiable to 105-109 but not specified as
	rheumatic), code I34-I38
I34-I38	(Nonrheumatic valve disorders), code I34-I38
I51.9	(Heart disease, unspecified), code I25.1
I71-I78	(Other diseases of arteries, arterioles and capillaries),
	code I71-I78
K55	(Vascular disorders of intestine), code K55
N03	(Chronic nephritis), code I12
N26	(Unspecified contracted kidney), code I12

I70.9 Generalized and unspecified atherosclerosis

with mention of:

R02 (Gangrene, not elsewhere classified), code **I70.2**

when reported as the originating antecedent cause of:

F01	(Vascular dementia), code F01
F03	(Unspecified dementia), code F01
G20	(Parkinson's disease), code G21.4
G21.9	(Secondary parkinsonism, unspecified), code G21.4

I97.-Postprocedural disorders of circulatory system, not elsewhere classified Not to be used for underlying cause mortality coding. J00 Acute nasopharyngitis [common cold] Acute upper respiratory infections of multiple and unspecified sites J06 when reported as the originating antecedent cause of: G03.8 (Meningitis), code **G03.8** (Intracranial abscess and granuloma), code G06.0 G06.0 H65-H66 (Otitis media), code H65-H66 (Mastoiditis and related conditions), code **H70.**-H70.-(Influenza and pneumonia), code J09-J18 J09-J18 J20-J21 (Bronchitis and bronchiolitis), code J20-J21 J40-J42 (Unspecified and chronic bronchitis), code J40-J42 J44.-(Other chronic obstructive pulmonary disease), code **J44.**-N00.-(Acute nephritic syndrome), code N00.-J18.-Pneumonia, organism unspecified with mention of: R26.3 (Immobility), code to J18.2 J20.-Acute bronchitis with mention of: J41.-(Simple and mucopurulent chronic bronchitis), code J41.-(Unspecified chronic bronchitis), code J42 J42 J44.-(Other chronic obstructive pulmonary disease), code J44.-J40 Bronchitis, not specified as acute or chronic J41.-Simple and mucopurulent chronic bronchitis Unspecified chronic bronchitis J42 with mention of: J43.-(Emphysema), code **J44.**-(Other chronic obstructive pulmonary disease), code J44.-J44 when reported as the originating antecedent cause of:

(Asthma), code **J44.-** (but see also note at J45.-, J46)

J45.-

J43.- Emphysema

with mention of:

J40 (Bronchitis, not specified as acute or chronic), code **J44.-**

J41.- (Simple and mucopurulent chronic bronchitis), code **J44.-**

J42 (Unspecified chronic bronchitis), code **J44.-**

J44.8-J44.9 Other and unspecified chronic obstructive pulmonary disease

With mention of:

J12-J18 (Pneumonia), code J44.0

J20-J22 (Other acute lower respiratory infections), code J44.0

J45.- Asthma

J46 Status asthmaticus

When asthma and bronchitis (acute) (chronic) or other chronic obstructive pulmonary disease are reported together on the medical certificate of cause of death, the underlying cause should be selected by applying the General Principle or Rules 1, 2, or 3 in the normal way. Neither term should be treated as an adjectival modifier of the other.

J60-J64 Pneumoconiosis

with mention of:

A15-A16 (Respiratory tuberculosis), code **J65**

J81 Pulmonary edema

with mention of:

I50.9 (Heart failure, unspecified), code I50.1I51.9 (Heart disease, unspecified), code I50.1

J95.- Postprocedural respiratory disorders, not elsewhere classified

Not to be used for underlying cause mortality coding. See Operations, p 71.

K72 Hepatic failure, not elsewhere classified

with mention of:

F10.- (Mental and behavioral disorders due to use of alcohol), code **K70.4**

K73 Chronic hepatitis, not elsewhere classified

with mention of:

F10.- (Mental and behavioral disorders due to use of alcohol), code **K70.1**

K74.0 Hepatic fibrosis

with mention of:

F10.- (Mental and behavioral disorders due to use of alcohol), code **K70.2**

K74.1 Hepatic sclerosis

with mention of:

F10.- (Mental and behavioral disorders due to use of alcohol), code **K70.2**

K74.2 Hepatic fibrosis with hepatic sclerosis

with mention of:

F10.- (Mental and behavioral disorders due to use of alcohol), code **K70.2**

K74.6 Other and unspecified cirrhosis of liver

with mention of:

F10.- (Mental and behavioral disorders due to use of alcohol), code **K70.3**

K75.9 Inflammatory liver disease, unspecified

with mention of:

F10.- (Mental and behavioral disorders due to use of alcohol), code **K70.1**

K76.0 Fatty (change) of liver, not elsewhere classified

with mention of:

F10.- (Mental and behavioral disorders due to use of alcohol), code **K70.0**

K76.9 Liver disease, unspecified

with mention of:

F10.- (Mental and behavioral disorders due to use of alcohol), code **K70.9**

K91.-Postprocedural disorders of digestive system, not elsewhere classified Not to be used for underlying cause mortality coding. M41.-**Scoliosis** with mention of: (Pulmonary heart disease, unspecified), code **I27.1** 127.9 (Heart failure), code **I27.1** I50.-I51.9 (Heart disease, unspecified), code **I27.1** M96.-Postprocedural musculoskeletal disorders, not elsewhere classified Not to be used for underlying cause mortality coding. N00.-Acute nephritic syndrome when reported as the originating antecedent cause of: N03.-(Chronic nephritic syndrome), code N03.-N18 -Chronic kidney disease N19 Unspecified renal failure N26 Unspecified contracted kidney with mention of: I10 (Essential (primary) hypertension), code I12.-I11.-(Hypertensive heart disease), code I13.-(Hypertensive renal disease), code **I12.-**I12 -N46 Male infertility N97.-Female infertility Not to be used if the causative condition is known. N99.-Postprocedural disorders of genitourinary system, not elsewhere classified Not to be used for underlying cause mortality coding.

O00-O99 Pregnancy, childbirth, and the puerperium

Conditions classifiable to categories O00-O99 are limited to deaths of females of childbearing age. Some of the maternal conditions are also the cause of death in newborn infants. Always refer to the age and sex of the decedent before assigning a condition to O00-O99.

Obstetric deaths are classified according to time elapsed between the obstetric event and the death of the woman:

O95 Obstetric death of unspecified cause
O960-O969 Death from any obstetric cause occurring more than 42
days but less than one year after delivery
O970-O979 Death from sequela of obstetric causes (deaths occurring one year or more after delivery)

The standard certificate of death contains a separate item regarding pregnancy. Any positive response to one of the following items should be taken into consideration when coding pregnancy related deaths.

Pregnant at time of death
☐ Not pregnant, but pregnant within 42 days of death
Not pregnant, but pregnant 43 days to 1 year before death

If the third option for the previous list is marked and the decedent is greater than 54 years old, code as a pregnancy record only when there is a condition reported which indicates the person was pregnant either at the time of death or pregnant 43 days to 1 year before death.

Consider the pregnancy to have terminated 42 days or less prior to death unless a specified length of time is written in by the certifier. Take into consideration the length of time elapsed between pregnancy and death if reported as more than 42 days.

If an indirect maternal cause is selected as the originating antecedent cause, reselect any direct maternal cause on the line immediately above the indirect cause. If no direct cause is reported, the indirect cause will be accepted as the cause of death.

O08.- Complications following abortion and ectopic and molar pregnancy

Not to be used for underlying cause mortality coding. Use categories O00-O07.

O30.- Multiple gestation

Not to be used for underlying cause mortality coding if a more specific complication is reported.

O32.- Maternal care for known or suspected malpresentation of fetus

with mention of:

O33.- (Maternal care for known or suspected disproportion), code **O33.-**

O33.9 Fetopelvic disproportion

with mention of:

O33.0-O33.3 (Disproportion due to abnormality of maternal pelvis), code O33.0-O33.3

O64.- Obstructed labor due to malposition and malpresentation of fetus

with mention of:

O65.- (Obstructed labor due to maternal pelvic abnormality), code **O65.-**

O80.0-O80.9 Single spontaneous delivery

Not to be used for underlying cause mortality coding. If no other cause of maternal mortality is reported, code to Obstetric death of unspecified cause (O95).

O81-O84 Method of delivery

Not to be used for underlying cause mortality coding. If no other cause of maternal mortality is reported, code to Complication of labor and delivery, unspecified (O759).

P07.- Disorders related to short gestation and low birth weight, not elsewhere classified

P08.- Disorders related to long gestation and high birth weight

Not to be used if any other cause of perinatal mortality is reported. This does not apply if the only other cause of perinatal mortality reported is respiratory failure of newborn (P28.5).

P70.3-P72.0 Transitory endocrine and metabolic disorders specific to fetus and P72.2-P74.9 newborn

Not to be used for underlying cause mortality coding. If no other perinatal cause of mortality is reported, code to Condition originating in the perinatal period, unspecified (P96.9). If another perinatal cause is reported, prefer this cause. If more than one perinatal cause is reported, apply the rules for conflict in linkage in selection of the other perinatal cause.

P95 Fetal death of unspecified cause

Not to be used for underlying cause mortality coding. Use P96.9 for fetal death in mortality coding.

R69.- Unknown and unspecified causes of morbidity

Not to be used for underlying cause mortality coding. Use R95-R99 as appropriate.

S00-T98 Injury, poisoning, and certain other consequences of external causes

Not to be used for underlying cause mortality coding.

V01-Y89 Classification of external causes of morbidity and mortality

The codes for external causes permit the classification of environmental events and circumstances as the cause of injury, poisoning and other adverse effects.

1. <u>Successive external causes</u>. Where successive external events occur and cause death, assignment is to the initiating event except where this was a trivial accident leading to a more serious one. In the latter case, the trivial event may be disregarded.

2. <u>Slight injuries</u>. When a slight injury is involved as a cause of death, the Rules for Selection are applied. Slight injuries are trivial conditions rarely causing death unless a more serious condition such as tetanus resulted from the slight injury. Therefore, where a slight injury is selected, Rule B, Trivial conditions, is usually applied. For the purpose of these rules, slight injuries comprise superficial injuries such as:

abrasions exposure NOS bite of insect minor cut (non-venomous) prick

blister puncture except

bruise trunk burn of first degree scratch contusion (external) splinter

For slight injury resulting in streptococcal septicemia, septicemia, or erysipelas refer to Section IV, B, categories A40.-, A41.-, A46.

- 3. Accident information entered in space outside Part I and Part II. When information concerning an accident is reported only in a space specifically provided for such information outside of Parts I and II of the Medical Certification Section, inquiry should be made concerning the relationship of the accident to the death and to the other causes reported. If no information is received from the inquiry, the assignment is made by application of the Rules for Selection to the causes reported in Parts I and II.
- 4. Accident due to disease condition. When a disease condition, such as cerebral hemorrhage, heart attack, diabetic coma, or alcoholism is indicated by the certifier to be the underlying cause of an accident, the assignment is made to the accidental cause unless there is evidence that the death occurred prior to the accident. Thus, accidents are generally not accepted due to disease conditions. However, there are some exceptions to this concept:
 - a. asphyxia from aspiration of mucus or vomitus as a result of a disease condition
 - b. a fall from a pathological fracture or disease of the bone
 - c. aspiration of milk or other food due to diseases which presumably affect the ability to control the process of swallowing, for example, cancer of the throat or a disease resulting in paralysis
 - d. accidents resulting from epilepsy (G40-G41)

- 5. <u>Found injured on highway</u>. See category V892 in Volume 1.
- 6. <u>Complication of trauma for purposes of applying Selection Rule 3.</u> Refer to Section II, Selection Rule 3, Direct Sequel.
- 7. Selecting external causes as the underlying cause. External causes will be coded as the underlying cause even though a Chapter XIX code is not reported. When selecting the sequence responsible for death, no preference is given to the external cause. Apply selection and modification rules in the usual way.
- 8. <u>Use of the Index and Tabular List.</u> ICD-10 provides separate indexing in Volume 3, Section II for the external causes of injury, with frequent references to Volume 1. The External Causes of Injury Index provides a double axis of indexing—descriptions of the circumstances under which the accident or violence occurred and the agent involved in the occurrence. Usually, the "lead terms" in the External Causes of Injury Index describe the circumstances of the injury with a secondary (indented) entry naming the agent involved.

Code for Term W13

Fall from building

Locate the E-code for "fall":

Fall

- from
- - building W13.-

After locating the external cause code in the Index, always refer to Volume 1 since certain external cause codes require a fourth character.

The ICD provides a fourth character for use with categories W00 - Y34, except Y06.- and Y07.-, to identify the place of occurrence of the external cause. NCHS uses a separate field for this purpose. Only the three-character category codes are assigned in underlying cause coding.

Code for Term X00

House fire

Locate the E-code for "House fire": House fire (uncontrolled) X00.-

V01-V99 Transportation Accidents

1. General Instructions

The main axis of classification for land transports (V01-V89) is the victim's mode of transportation. The vehicle of which the injured person is an occupant is identified in the first two characters since it is seen as the most important for prevention purposes.

Definitions and examples relating to transport accidents are in Volume 1, pages XX-9 - XX-18. Refer to these definitions when any means of transportation (aircraft and spacecraft, watercraft, motor vehicle, railway, other road vehicle) is involved in causing death.

For classification purposes, a motor vehicle not otherwise specified is **NOT** equivalent to a car. Motor vehicle accidents where the type of vehicle is unspecified are classified to V87-V89.

A vehicle not otherwise specified is **NOT** equivalent to a motor vehicle **unless** the accident occurred on the street, highway, road(way), etc. Vehicle accidents where the type of vehicle is unspecified are classified to V87-V89.

Additional information about type of transports is given below:

- a. Car (automobile) includes blazer, jeep, minivan, sport utility vehicle
- b. Pick-up truck or van includes ambulance, motor home, truck (farm) (utility)
- c. Heavy transport vehicle includes armored car, dump truck, fire truck, panel truck, semi, tow truck, tractor-trailer, 18-wheeler
- d. A special all-terrain vehicle (ATV) or motor vehicle designed primarily for off-road use includes dirt bike, dune buggy, four-wheeler, go cart, golf cart, racecar, snowmobile, three-wheeler
- e. Motor vehicle includes passenger vehicle (private), street sweeper

2. Use of the Index and tabular list

ICD-10 provides a Table of land transport accidents in Volume 3, Section II. This table is referenced with any land transport accident if the mode of transportation is known. Since the Index does not always provide a complete code, reference to Volume 1, Chapter XX is required.

For V01-V09, the fourth character indicates whether a pedestrian was injured in a nontraffic accident, traffic accident, or unspecified whether traffic or nontraffic accident.

For V10-V79, the fourth character represents the status of the victim, i.e., whether the decedent was driver, passenger, etc. For each means of transportation, there is a different set of fourth characters. Each means of transportation is preceded by its set of fourth characters in Volume 1.

Code for Term

Car overturned, killing driver

V485

In the Index, refer to:

Overturning

- transport vehicle NEC (see also Accident, transport) V89.9

Accident

- transport (involving injury to) (see also Table of land transport accidents) V99

In the Table of land transport accidents, select the intersection of

Under Victim and mode of transport, select

Occupant of:

- car (automobile)

Under **In Collision with or involved in:** select Noncollision transport accident

The code is V48.-. From Volume 1 the fourth character is 5, driver injured in traffic accident.

Code for Term

• Auto collision with animal

V409

In the Index, refer to: Collision (accidental) NEC (see also Accident, transport) V89.9

Accident

- transport (involving injury to) (see also Table of land transport accidents) V99

In the Table of land transport accidents, select the intersection of:

Under Victim and mode of transport, select Occupant of:

- car (automobile)

Under **In collision with or involved in:** select Pedestrian or animal

The code is V40.-. From Volume 1, determine the fourth character is 9, unspecified car occupant injured in traffic accident.

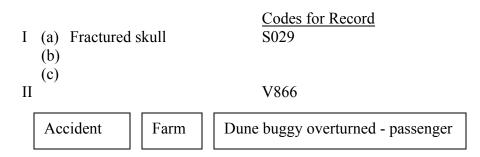
3. Classifying accidents as traffic or nontraffic

If an event is unspecified as to whether it is a traffic or nontraffic accident, it is assumed to be:

- a. A **traffic accident** when the event is classifiable to categories V02-V04, V10-V82, and V87.
- b. A **nontraffic accident** when the event is classifiable to categories V83-V86. These vehicles are designed primarily for off-road use.
- c. Consider category V05 to be unspecified whether traffic or nontraffic if no place is indicated or if the place is railroad (tracks).
- d. Consider category V05 to be traffic if place is railway crossing.
- e. Consider accidents involving occupants of motor vehicles as traffic when the place is railroad (tracks).

I (a) Laceration lung (b) (c)			Codes for Record S273
II	(6)		V575
	Accident	Truck struck br	ridge - Driver

Code to occupant of pick up truck or van injured in collision with fixed or stationary object, driver (V575). When a motor vehicle strikes another vehicle or object, assume the collision occurred on the highway unless otherwise stated.



<u>Code to</u> passenger of all-terrain or other off road vehicle injured in nontraffic accident (V866).

I (a) Drowning Codes for Record T751 V863

Accident

Snowmobile ran off road and went into pond

<u>Code to</u> unspecified occupant of all-terrain or other off road motor vehicle injured in traffic accident (V863). Code as traffic accident since the accident originated on the road.

4. Status of victim

II

a. General coding instructions relating to transport accidents are in Volume 1, Chapter XX. Refer to these instructions for clarification of the status of the victim when not clearly stated.

I (a) Multiple internal injuries
(b) Crushed by car on highway

Codes for Record
T065
T147 V031

Code to pedestrian injured in collision with car, pickup truck or van, traffic (V031). Refer to Volume 1, Chapter XX, instruction #3, Crushed by car. The victim is classified as a pedestrian. Refer to Table of land transport accidents. Victim and mode of transport, pedestrian, in collision (with) car (V03.-). Refer to Volume 1 for fourth character.

 b. In classifying motor vehicle traffic accidents, a victim of less than 14 years of age is assumed to be a passenger provided there is evidence the decedent was an occupant of the motor vehicle.
 A statement such as "thrown from car," "fall from" "struck head on dashboard," "drowning," or "carbon monoxide poisoning" is sufficient.

Female, 4 years old <u>Codes for Record</u>

I (a) Fractured skull S029

- (b) Struck head on windshield when V476
- (c) car struck tree that had fallen across road

<u>Code to</u> car occupant injured in collision with fixed or stationary object, passenger (V476).

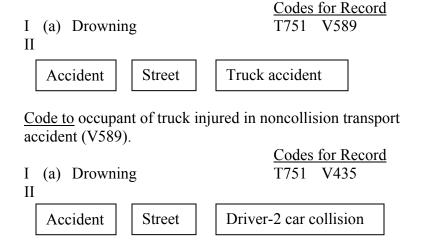
c. When the transport accident descriptions do not specify the victim as being a vehicle occupant and the victim is described as:

pedestrian	versus (v	s)	any vehicle (car, truck, etc.)
any vehicle (car, truck, etc.)	versus (v	s)	pedestrian

classify the victim as a pedestrian (V01-V09).

5. Coding categories V01-V89

a. When drowning occurs as a result of a motor vehicle accident NOS, code as noncollision transport accident. The assumption is the motor vehicle ran off the highway into a body of water. If drowning results from a specified type of motor vehicle accident, code the appropriate E-code for the specified type of motor vehicle accident.



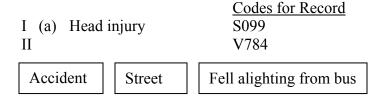
<u>Code to</u> occupant of car injured in collision with car, driver (V435).

- b. When falls from transport vehicles occur, apply the following instructions:
 - (1) Consider a transport vehicle to be in motion unless there is clear indication the vehicle was not in transit. Refer to Table of land transport accidents, specified type of vehicle reported, noncollision. Refer to Volume 1 for appropriate fourth character.

I (a) Multiple injuries		cs Codes for Record T07 V583
Accident	Home	Fell from truck in driveway

Code to occupant of truck injured in noncollision transport accident (V583). Refer to Table of land transport accidents under Victim and mode of transport. Select occupant of pick-up truck, noncollision transport accident, (V58.-). Refer to Volume 1 for fourth character and select 3, unspecified occupant of pick-up truck, nontraffic accident.

- (2) Consider a transport vehicle to be stationary when statements such as these are reported:
 - (a) When alighting, boarding, entering, leaving, exiting, getting in or out of vehicle
 - (b) Stated as stationary, parked, not in transit, not in motion



<u>Code to</u> occupant of bus injured in noncollision transport accident (V784). Refer to Table of land transport accidents under Victim and mode of transport. Select occupant of bus, noncollision transport accident, (V78.-). Refer to Volume 1 for fourth character and select 4, person injured while boarding or alighting.

I (a) Head Injury S099
II V892

Accident Street Fell on curb as he was exiting his daughter's vehicle

<u>Code to</u> occupant of motor vehicle in noncollision transport accident (V892). Refer to Table of land transport accidents under Victim and mode of transport. Select occupant of motor vehicle (traffic), noncollision transport accident (V892).

I (a) Head injury S099
II W17

Accident Street Fell from parked car

<u>Code to</u> other fall from one level to another (W17). Code as indexed under Fall, from, vehicle, stationary.

6. Additional examples

I (a) Fra (b) (c)	cture of ribs Codes for Record S223	
II	V234	
Acciden	Was driver of motorcycle which collided with taxicab	

<u>Code to</u> motorcycle rider injured in collision with car, pick-up truck or van, driver (V234).

			Codes for Record
I	(a)	Third degree burns	T303
	(b)	Auto accident - car overturned	V489
	(c)		

<u>Code to</u> car occupant injured in noncollision transport accident, unspecified (V489).

I (a) Fracture of ribs S223
(b)
(c)
II V892

Accident Street Vehicle accident

<u>Code to</u> person injured in unspecified motor vehicle accident, traffic (V892). Code as motor vehicle accident since the accident occurred on the street.

7. Occupant of special all-terrain or other motor vehicle designed primarily for off-road use, injured in transport accident (V86)

This category includes accidents involving an occupant of any offroad vehicle. The fourth character indicates whether the decedent was injured in a nontraffic or traffic accident. Unless stated to the contrary, these accidents are assumed to be nontraffic.

			Codes for Record
I	(a)	Multiple injuries	T07
	(b)	Driver of snowmobile which	V860
	(c)	collided with auto	

<u>Code to</u> driver of all-terrain or other off-road motor vehicle injured in traffic accident since the collision occurred with an automobile (V860).

	Codes for Record
I (a) Injuries of head	S099
(b) Driver of ATV	V865

<u>Code to</u> driver of all-terrain or other off-road motor vehicle injured in nontraffic accident (V865).

			Codes for Record
I	(a)	Head injuries	S099
	(b)	Overturning snowmobile	V869

<u>Code to</u> unspecified occupant of all-terrain or other off-road motor vehicle injured in nontraffic accident (V869).

			Codes for Record
I	(a)	Fracture skull	S029
	(b)	ATV accident	V869

<u>Code to</u> unspecified occupant of all-terrain or other off-road motor vehicle injured in nontraffic accident (V869).

8. Traffic accident of specified type but victim's mode of transport unknown (V87)

Non-traffic accident of specified type but victim's mode of transport unknown (V88)

- a. If more than one vehicle is mentioned, do not make any assumptions as to which vehicle was occupied by the victim unless the vehicles are the same. Instead, code to the appropriate categories V87-V88. Statements such as these do not indicate status of victim.
 - Auto (passenger) vs. truck
- Passenger car vs. truck
- Car vs. truck-driver
- Car vs. truck, driver
- Driver, car vs. truck
- Driver-car vs. truck

Codes for Record

- I (a) Intrathoracic injury
- S279

- (b)
- (c) Auto vs. motor bike accident

V870

Do not make any assumption as to which vehicle the victim was occupying. Using the Index, code:

Accident

- transport (involving injury to) (see also Table of land transport accidents) V99
- - person NEC (unknown means of transportation) (in) V99
- - collision (between)
- - car (with)
- ---- two-or three-wheeled motor vehicle (traffic) V87.0

Codes for Record

I (a) Head injuries

S099

(b) Driver - collision of car and bus

V873

(c)

Do not make any assumption as to which vehicle the victim was driving. Using the Index, code:

Accident

- transport (involving injury to) (see also Table of land transport accidents) V99
- - person NEC (unknown means of transportation) (in) V99
- - collision (between)
- - car (with)
- ---- bus V87.3
- b. If reported types of vehicles are not indexed under Accident, transport, person, collision, code V877 for traffic and V887 for nontraffic.

Codes for Record

I (a) Head injuries

- S099
- (b) Bus and pick-up truck collision, driver V877
- (c)

Do not make any assumption as to which vehicle the victim was driving. Collision between bus and pick-up is not indexed under Accident, transport, person, collision. Code V877.

9. Water transport accidents (V90-V94)

The fourth character subdivision indicates the type of watercraft. Refer to Volume 1, Chapter XX, Water transport accidents for a list of the fourth character subdivisions.

Codes for Record T751 V929

- I (a) Drowning
 - (b) Fell over-board
 - (c)

 Π

<u>Code to</u> Drowning, due to fall overboard (V929). Use fourth character "9," unspecified watercraft.

10. Air and space transport accidents (V95-V97)

For air and space transport accidents, the victim is only classified as an occupant.

Military aircraft is coded to V958, Other aircraft accidents injuring occupant, since a military aircraft is not considered to be either a private aircraft or a commercial aircraft. Where death of military personnel is reported with no specification as to whether the airplane was a commercial or private craft, code V958.

11. Miscellaneous coding instructions (V01-V99)

- a. When multiple deaths occur from the same transportation accident, all the certifications should be examined, and when appropriate, the information obtained from one may be applied to all. There may be other information available such as newspaper articles. A query should be sent to the certifier if necessary to obtain the information.
- b. When classifying accidents which involve more than one kind of transport, use the following order of precedence:

aircraft and spacecraft (V95-V97) watercraft (V90-V94) other modes of transport (V01-V89, V98-V99)

Codes for Record

T029

- I (a) Multiple fractures
 - (b) Driver of car killed when V973
 - (c) a private plane collided with
 - (d) car on highway after forced landing

<u>Code to</u> person on ground injured in air transport accident following order of precedence. Refer to Volume 3, Accident, transport, aircraft, person, on ground (V973).

c. When no external cause information is reported and the place of occurrence of the injuries was highway, street, road(way), or alley, assign the external cause code to person injured in unspecified motor vehicle accident, traffic.

I (a) Head injuries and fracture

Solve So

<u>Code to</u> person injured in unspecified motor vehicle accident, traffic (V892).

W18 Other fall on same level

This category includes falls when other or additional information about the fall is reported such as:

Fell from standing height
Fell moving from wheelchair to bed
Fell striking head
Fell striking object
Fell to floor
Fell while transferring from chair to bed

Fell while walking Lost balance and fell

I (a) Fractured right hip S720
II Lost balance and fell to floor W18

Code to other fall on same level (W18).

W19 Unspecified fall

This category includes: fall, fell, or fell at a place.

I (a) Fractured right hip S720
II Fell at nursing home W19

<u>Code to</u> unspecified fall (W19) since the only information is the place it occurred.

W75	Accidental suffocation and strangulation in bed	
	This category INCLUDES suffocation of infants "while asleep" NOS.	
W78 W79	Inhalation of gastric contents Inhalation and ingestion of food causing obstruction of respiratory tract	

W80 Inhalation and ingestion of other object causing obstruction of respiratory tract

EXCLUDES conditions in the above categories when reported as the underlying cause of:

J180	Bronchopneumonia, unspecified, code Pneumonitis due to solids
	and liquids, J69

- J181 Lobar Pneumonia, unspecified, code Pneumonitis due to solids and liquids, J69.-
- J189 Pneumonia, unspecified, code Pneumonitis due to solids and liquids, J69.-
- J69 Pneumonitis due to solids and liquids, code J69.-

X30-X39 Exposure to forces of nature

These categories INCLUDE accidents resulting directly from forces over which man has no control, but EXCLUDES those resulting indirectly through a second event which is classified to the causative agent involved in the subsequent accident.

Codes for Record T751 X37

- I (a) Drowned
 - (b) Car which decedent was driving was washed
 - (c) away with bridge during hurricane

<u>Code to</u> victim of cataclysmic storm (X37). The drowning was a direct result of the hurricane.

Codes for Record T71 X36

- I (a) Suffocation
 - (b) Covered by landslide

<u>Code to</u> victim of avalanche, landslide and other earth movements (X36).

Codes for Record

I (a) Suffocated by smoke

T598 X00

- (b) Home burned after being
- (c) struck by lightning

<u>Code to</u> exposure to uncontrolled fire in building or structure (X00). Category X33 includes only those injuries resulting from direct contact with lightning.

Codes for Record

I (a) Ruptured diaphragm S278 (b) Driver of auto which struck V475

(c) landslide covering road

<u>Code to</u> car occupant injured in collision with fixed or stationary object, driver (V475).

X40-X49 Accidental poisoning by and exposure to noxious substances

1. Poisoning by drugs

a. When the following statements are reported, see Table of drugs and chemicals for the external cause code and code as accidental poisoning unless otherwise indicated.

Interpret all these statements to mean <u>poisoning</u> by drug and code as poisoning whether or not the drug was given in treatment:

drug taken inadvertently
lethal (amount) (dose) (quantity) of a drug
overdose of drug
poisoning by a drug
toxic effects of a drug
toxic reaction to a drug
toxicity (of a site) by a drug
wrong dose taken accidentally
wrong drug given in error

Male, 2 years	Codes for Record	
I (a) Overdose of aspirin	T390 X40	
(b) Flu and cold	J1110 J00	
(c)		

II Aspirin given for fever - 10 days T390 R509

<u>Code to</u> X40, accidental poisoning by and exposure to nonopioid analgesics, antipyretics, and antirheumatics.

Codes for Record

I (a) Poisoning by barbiturates

T423 X41

<u>Code to</u> X41, accidental poisoning by and exposure to antiepileptic, sedative-hypnotic, anti-parkinsonism and psychotropic drugs, not elsewhere classified.

b. Interpret "intoxication by drug" to mean poisoning by drug unless indicated or stated to be due to drug therapy or as a result of treatment for a condition. Refer to Section IV, B, Y40-Y59 for instructions regarding intoxication by drug.

Codes for Record

I (a) Respiratory failure J969

T460 X44

(b) Digitalis intoxication

1400 A44

<u>Code to</u> X44, digitalis intoxication as poisoning when there is no indication the drug was given for therapy.

- c. When components of combinations of medicinal agents classifiable to X40-X44 are involved, proceed as follows:
 - (1) When accidental poisoning from a single drug is reported in Part I with a combination of drugs in Part II, code the external cause code for the drug reported in Part I.

	Codes for Record
I (a) Acute barbiturate intoxication	T423 X41
II Accident - Took unknown amount	T423 T390
of barbiturates and aspirin	

<u>Code to</u> X41, accidental poisoning by barbiturates since certifier indicated this drug was the cause of death.

(2) When accidental poisoning by a combination of drugs classified to different external cause codes is reported and (1) does not apply, code the external cause code to X44, accidental poisoning and exposure to other and unspecified drugs, medicaments, and biological substances. Note that this applies to accidental manner of death only. Use the following codes for the different manners of death: Suicide X64, Homicide X85 and Undetermined Y14.

	Codes	for Record
I (a) Drug intoxication	T509	X44
(b) Digitalis & cocaine intoxication	T460	T405

<u>Code to</u> X44, accidental poisoning by and exposure to other and unspecified drugs, medicaments, and biological substances.

(3) Combinations of medicinal agents with alcohol should be coded to the medicinal agent.

			Codes for Record
I	(a)	Acute respiratory failure	J960
	(b)	due to synergistic action	T519 X45 T404 X42
	(c)	of alcohol and darvon	

<u>Code to</u> X42, accidental poisoning by and exposure to narcotics and psychodysleptics (hallucinogens), not elsewhere classified. Synergistic action of alcohol and a medicinal agent is classified to poisoning by the medicinal agent.

I (a) Alcohol and barbiturate intoxication

Codes for Record T519 X45 T423 X41

Code to X41, accidental poisoning by and exposure to antiepileptic, sedative-hypnotic, antiparkinsonism and psychotropic drugs, not elsewhere classified. Alcoholic intoxication or poisoning reported in combination with medicinal agents is classified to poisoning by the medicinal agents.

2. Carbon monoxide poisoning

Code carbon monoxide poisoning from motor vehicle exhaust gas to noncollision motor vehicle accident (traffic) according to type of motor vehicle involved unless there is indication the motor vehicle was not in transit. Consider statements of "sleeping in car," "sitting in car," "in parked car" or place stated as "garage" to indicate the motor vehicle was "not in transit." Assume "not in transit" in self-harm (intentional) and self-inflicted cases.

X60-X84 Intentional self-harm

The categories X60-X84 include intentionally self-inflicted poisoning or injury as well as deaths specified as suicide (attempted). The codes are indexed under the event as well as under "Suicide" in the External causes of injury index.

I (a) Hanging

Codes for Record T71 X70

Suicide

<u>Code to</u> intentional self-harm by hanging, strangulation and suffocation (X70).

X85-Y09 Assault

The categories X85-Y09 include injuries inflicted by another person with intent to injure or kill by any means as well as deaths specified as homicide. The codes are indexed under the event as well as under "Assault" in the External causes of injury index.

I (a) Gunshot wound Codes for Record T141 X95

Homicide

Code to assault by other and unspecified firearm discharge (X95).

Y07 Other maltreatment syndromes

- 1. Code to category Y070-Y079, if the age of the decedent is under 18 years and the cause of death meets one of the following criteria:
 - a. The certifier specifies abuse, beating, battering, or other maltreatment, even if homicide is not specified.

Male, 3 years

I (a) Traumatic head injuries
(b)
(c)

II Deceased had been beaten

Home

Codes for Record
S099

Y079

<u>Code to</u> other maltreatment syndromes by unspecified person (Y079).

b. The certifier specifies homicide and injury or injuries with indication of more than one episode of injury, i.e., current injury coupled with old or healed injury consistent with a history of child abuse.

Male, 1-1/2 years	Codes for Record
I (a) Anoxic encephalopathy	G931
(b) Subdural hematoma	S065
(c) Old and recent contusions	T910 T090
of body	
II	Y079
Homicide	

<u>Code to</u> other maltreatment syndromes by unspecified person (Y079).

c. The certifier specifies homicide and multiple injuries consistent with an assumption of beating or battering, if assault by a peer, intruder, or by someone unknown to the child cannot be reasonably inferred from the reported information.

Female, 1 year	Codes for Record
I (a) Massive internal bleeding	T148
(b) Multiple internal injuries	T065
(c)	
II Injury occurred by child	T149 Y079
being struck	
Homicide	

<u>Code to</u> other maltreatment syndromes by unspecified person (Y079).

2. Deaths at ages under 18 years for which the cause of death certification specifies homicide and an injury occurring as an isolated episode, with no indication of previous mistreatment, should not be classified to Y070-Y079. This excludes from Y070-Y079 deaths due to injuries specified to be the result of events such as shooting, stabbing, hanging, fighting, or involvement in robbery or other crime, because it cannot be assumed that such injuries were inflicted simply in the course of punishment or cruel treatment.

Female, 1 year

I (a) Hypovolemic shock
(b) Laceration of heart
(c) Multiple stab wounds anterior chest
II Stabbed with kitchen knife by mother

Homicide

Home

Code to assault by sharp object (X99).

Y10-Y34 Event of undetermined intent

Y10-Y34 are for use when it is stated that an investigation by a medical or legal authority has not determined whether the injuries are accidental, suicidal, or homicidal. They include such statements as "jumped or fell," "don't know," "accidental or homicidal," "accidental or suicide," "undetermined." They also include self-inflicted injuries, other than poisoning, when not specified whether accidental or with intent to harm.

I I	(a) Fx. skull, laceration of brain	Codes for Record S029 S062 Y34
	Unknown whether accidental or homicide	

Code to unspecified event, undetermined intent (Y34).

I I	(a) Barbiturate	overdose	Codes T423	for Record Y11
	Undetermined			

<u>Code to</u> poisoning by and exposure to antiepileptic, sedative-hypnotic, antiparkinsonism and psychotropic drugs, not elsewhere classified, undetermined intent (Y11).

		Codes for Record
I	(a) Cerebral hemorrhage	S062
	(b) Shot self in head	S019 Y24

<u>Code to</u> other and unspecified firearm discharge, undetermined intent (Y24).

Y40-Y59 Drugs, medicaments and biological substances causing adverse effects in therapeutic use

1. Condition due to (named) drug or drug therapy

When a condition is reported due to a (named) drug or drug therapy, consider the condition to be a complication of a correct drug and medicinal substance properly administered providing the sequence is acceptable. This instruction also includes a condition reported due to drug use or named drug use unless:

• The drug is one which is not used for medical purposes, e.g., LSD or heroin.

or

• It was an analgesic, sedative, narcotic or psychotropic drug (or combination thereof) or drug NOS

<u>AND</u> the certifier indicated the death was due to an "accident", "suicide", or it occurred under "undetermined circumstances,"

or

 One or more of these drugs was taken in conjunction with alcohol

If one of the exceptions apply, code to poisoning (refer to Section IV, B, X40-X49). Use the following instructions to select the correct underlying cause if a condition is reported due to a (named) drug or drug therapy.

a. If the condition for which the drug is being administered is stated, code this condition as the underlying cause applying any appropriate modification rule(s).

			Codes for Record
I	(a)	Allergic reaction	T887
	(b)	Drug therapy	Y579
	(c)	Pyelitis	N12

<u>Code to pyelitis (N12)</u>, the condition requiring treatment.

	Codes for Record
I (a) Diabetes	E139
(b) Steroid Use	Y427
II Rheumatoid Arthritis	M069

<u>Code to</u> rheumatoid arthritis (M069), the condition requiring treatment.

			Codes for Record
I	(a)	Pulmonary insufficiency	J984
	(b)	Drug given for tachycardia	Y579
	(c)		R000

<u>Code to</u> pulmonary insufficiency (J984), the complication of the drug. Tachycardia is selected as the condition for which the drug was administered, then disregarded by Rule A and the complication of the drug is reselected.

b. If the condition being treated is not stated, and the complication of the drug therapy is indexed to Chapters I-XVIII, code this condition as the underlying cause applying any appropriate modification rule(s).

			Codes for Record
I	(a)	Respiratory arrest	R092
	(b)	Ulcer of stomach	K259
	(c)	Cortisone therapy	Y420

<u>Code to</u> ulcer of stomach (K259), the complication of the drug therapy as classified in Chapters I-XVIII.

			Codes for Record
I	(a)	Cardiac arrest	I469
	(b)	Drug therapy	Y579

<u>Code to</u> Y579, drug or medicament unspecified. Cardiac arrest, the complication of the therapy, is selected as the TUC since the condition being treated is not stated. Rule A is applied and the code for the drug is reselected.

c. If the condition being treated is not stated, and the complication is indexed to Chapter XIX, code external cause Y40-Y59 as the underlying cause.

	Codes for Record
I (a) Allergic reaction to	T887 Y400
(b) penicillin	

<u>Code to</u> adverse effect of penicillin in correct usage (Y400) since Allergic (reaction), drug is indexed T887 in Chapter XIX.

2. <u>Intoxication by drug</u>

When "intoxication by drug" is reported or indicated to be due to treatment for a condition or due to drug therapy, consider as a complication of drug therapy, <u>not poisoning</u>.

			Codes for Record
I	(a)	Cardiac arrest	I469
	(b)	Digitalis intoxication	T887 Y520
	(c)	ASHD	I251

<u>Code to ASHD</u> (I251), the condition requiring treatment. Digitalis intoxication is indicated to be drug therapy since it is reported due to a condition for which it could have been given.

3. Combined effects of two or more drugs

When a complication is reported due to the combined effects of two or more drugs:

a. When the drugs are classified to different fourth characters of the same three-character category, code the appropriate E-code with the fourth character for "other"

	Codes for Record
I (a) Adverse reaction	T887
(b) Valium and sleeping pills	Y478

<u>Code to</u> other sedatives, hypnotics and antianxiety drugs, the combination code for valium and sleeping pills (Y478).

b. When the drugs are classified to different three-character categories, code the E-code to Y578, "Other drugs and medicaments"

			Codes for Record
I	(a)	Adverse reaction	T887
	(b)	Anticoagulant and	Y578
		aspirin	

<u>Code to</u> other drugs and medicaments, the combination code for anticoagulant and aspirin (Y578).

Y60-Y83 Adverse effects and misadventures occurring as a result of a surgical procedure

In determining a sequence of conditions involving surgery, first determine if a complication is reported. Therefore, it is necessary to know if a condition can be due to the surgery and thus be regarded as a complication. Although almost any condition reported due to surgery is regarded as a complication, there are a few diseases that are not considered complications. The following are not regarded as complications of surgery:

Infectious and parasitic diseases	A000-A309, A320-A329, A360-A399, A420-A449, A481-A488, A500-A690, A692-B349, B500-B949
Neoplasms	C000-D489
Hemophilia	D66, D67, D680, D681, D682
Diabetes	E10-E14
Alcoholic disorders	E52, E244, F101-F109, G312, G405, G621, G721, I426, K292, K700-K709, K860, L278, R780, R826, R893
Rheumatic fever or rheumatic heart disease	100-1099
Hypertensive diseases	I11-I139
Coronary artery disease Coronary disease	I251
Ischemic cardiomyopathy	I255
Chronic or degenerative myocarditis	I514
Arteriosclerosis and arteriosclerotic conditions except those classified to I219	
Calculus or stones of any kind	
Influenza	J09-J118

Section IV - Classification of Categories

Hernia except ventral (incisional)	K400-K429, K440-K469
Diverticulitis	K570-K579
Rheumatoid arthritis	M050-M089
Collagen disease	M300-M359
Congenital malformations	Q000-Q999

This is not an all inclusive list.

	Codes for Record
I (a) Myocardial infarction	I219
(b) Arteriosclerosis	I709
(c) Surgery	

<u>Code to</u> myocardial infarction (I219) by Rules 1 and C, since arteriosclerosis is not accepted as due to surgery.

			Code for Record
I	(a)	Diabetic gangrene	E145
	(b)	Leg amputation	

<u>Code to</u> diabetic gangrene (E145) since diabetes is not accepted as due to surgery.

When a sequence of conditions involving an operation is responsible for a death, the cause for which the operation was performed is coded, unless it is the result of another condition. In the latter case, the original cause is coded. If the reason for the operation is not stated or implied, select the external cause code for the operation as the underlying cause. However, when selecting the sequence responsible for death, no preference is given because an operation was involved.

If a term denoting an operation is selected as the cause of death without mention of the condition for which it was performed, or of the findings of the operation, and the Index provides no assignment for it:

1. It is assumed that the condition for which the operation is usually performed was present and assignment will be made in accordance with the rules for selection of the cause of death (e.g. code "appendectomy" to K37).

Use the following codes when these surgical procedures are reported <u>and</u> the condition necessitating the surgery is <u>not</u> reported:

Aorta (with any other vessel NEC) bypass or graft	I779
Aorta coronary bypass or graft	I251
Atrio-ventricular shunt	G919
Bariatric surgery	E668
Billroth (I or II)	K3190
Brock valvulotomy	Q223
Cardiac revascularization	I251
Carotid endarterectomy	I679
Choledochoduodenostomy	K839
Cholecystectomy	K829
Cholelithotomy	K802
Colostomy	K639
Coronary artery bypass graft (CABG)	I251
Coronary endarterectomy	I251
Coronary revascularization	I251
Endarterectomy (artery) (aorta)	I779
Femoral bypass	I779
Femoral-popliteal bypass	I779
Gastrectomy	K3190
Gastric stapling	E668
Gastroenterostomy	K929
Gastro-intestinal surgery NOS	K929
Gastrojejunostomy	K929
Gastrojejunectomy	K929
Herniorrhaphy code	e hernia
Hip fixationcode hip t	fracture
Hip pinningcode hip t	fracture
Hip prosthesis	M259
Hip replacement	M259
Hysterectomy	N859
Ileal conduit	N399
Ileal loop	N399
Iliofemoral bypass	I779
Lobectomy - when indicating lung	J9840
Mammary artery (internal) implant	I251

209

Section IV - Classification of Categories

I251
I251
J359
J989
J359
N399
N399
I839
G919
I251

- 2. However, if the name of the operation leaves in doubt what specific morbid condition was present, additional information is to be sought.
- 3. If there is no further information concerning the condition for which the surgery was performed, code to the residual category for **disease of the site** indicated by the name of the operation. Do not assume a disease condition for other medical care.
- 4. When neither the organ nor the site is indicated in the operative term, code the appropriate external cause code for the surgery.
- 5. If the reason for the operation is not stated or implied, code the appropriate external cause code for the surgery.
- 6. When the only reported condition indicates an operation and the record cannot be classified by the previous instructions, code to "Other ill-defined and unspecified causes of mortality" (R99).

These procedures include:

amputation	pelvic exenteration
arteriovenous shunt	portocaval shunt
chordotomy	radical neck dissection
craniotomy	rhizotomy
cystostomy	sympathectomy
D & C	tracheotomy
gastrostomy	tracheostomy
laminectomy	tubal ligation
laparotomy	vagotomy
lobectomy NOS	vasectomy
lobotomy	vas ligation

If one of these types of procedures is the only entry on the certificate, code R99.

7. For complications of operations for purposes of applying Rule 3, Direct sequel, refer to Section II, Selection Rule 3.

Section IV - Classification of Categories

Y84 Other medical procedures as the cause of abnormal reaction of the patient, or of later complication, without mention of misadventure at the time of procedure.

This category is not to be used if the reason for treatment is indicated. However, do not assume a condition for the reason medical care was administered.

Y60-Y69 Misadventures to patients during surgical and medical care

These categories are limited to deaths explicitly indicated to be the result of an error or accident during medical care. These categories are not to be used if the condition requiring treatment is indicated. When the condition requiring treatment is not stated or implied, code the underlying cause to Y60-Y69. This does not apply when serum hepatitis is reported as a complication of blood transfusion, in this case code the underlying cause to serum hepatitis provided the reason for treatment is not reported.

			Codes for Record
I	(a)	Shock	R579
	(b)	Laceration of liver	T812
	(c)	Needle biopsy	Y606

Code to accidental cut (laceration) during needle biopsy (Y606). "Laceration" is an explicit indication of accident during medical care. The condition requiring treatment is not stated.

			Codes for Record
I	(a)	Peritonitis	K659
	(b)	Perforated jejunum	T812
	(c)	Laparotomy for	Y600
	(d)	carcinoma of small bowel	C179

<u>Code to</u> carcinoma of small bowel (C179), the reason for the surgery.

			Codes	for Record
I	(a)	Laceration of heart	T812	
	(b)	Open heart surgery	Y600	I519

<u>Code to</u> I519, Disease, heart, as the condition for which the surgery was performed.

			Codes for Record
I	(a)	Hemorrhage during	T810
	(b)	craniotomy	Y600

<u>Code to</u> hemorrhage during surgical and medical care (Y600). Interpret hemorrhage stated as "intraoperative" or "during" medical and surgical care as a misadventure during surgical and medical care.

			Codes for Record
I	(a)	Serum hepatitis	B169
	(b)	Blood transfusion	Y640

<u>Code to</u> serum hepatitis (B169). The E-code for blood transfusion is not used since serum hepatitis is the complication.

			Codes for Record
I	(a)	Rib fracture	T818
	(b)	Cardiopulmonary resuscitation	Y658

<u>Code to</u> Y658, Other specified misadventure during surgical and medical care. Interpret fracture (thoracic area) reported due to cardiopulmonary resuscitation as a misadventure during medical care.

Y85-Y89 Sequela of external causes of morbidity and mortality

A sequela is a late effect, an after effect, or a residual of a nature of injury or external cause. The Classification provides categories Y850-Y899 for sequela of external causes. If either the nature of injury or the external cause requires a sequela code, the selected external cause must be coded to a sequela category. Use the following guidelines to determine when the external cause should be coded to a sequela category.

Y850	Sequela of motor vehicle accident (includes V01-V89)
Y859	Sequela of other and unspecified transport accidents (includes V90-V99)
Y86	Sequela of other accidents (excludes W78-W80)
Y870	Sequela of intentional self-harm
Y871	Sequela of assault
Y872	Sequela of events of undetermined intent
Y880	Sequela of adverse effects caused by drugs, medicaments, and
	biological substances in therapeutic use
Y881	Sequela of misadventures to patients during surgical and medical procedures
Y882	Sequela of adverse incidents associated with medical devices in
	diagnostic and therapeutic use

Section IV - Classification of Categories

Y883	Sequela of surgical and medical procedures as the cause of
	abnormal reaction of the patient, or of later complication,
	without mention of misadventure at the time of the procedure
Y890	Sequela of legal intervention
Y891	Sequela of war operations
Y899	Sequela of unspecified external cause

1. Stated sequela of external causes, injuries or trauma unless the interval between date of external cause and date of death is less than 1 year.

	Codes for Record
I (a) Sequela of hip fracture	T931
(b)	
(c)	
II	Y86

<u>Code to</u> Y86 since a sequela of hip fracture is reported.

2. Injuries described as ancient, healed, history of, late effect of, old, remote or delayed union, malunion or nonunion of a fracture regardless of duration.

	Codes for Record
I (a) Old head injuries	T909
(b) Gunshot wound	T941 Y870
II Attempted suicide	

<u>Code to</u> Y870, sequela of intentional self-harm, since injuries are "old."

3. External causes described as ancient, history of, old, remote, regardless of reported duration.

I	(a) Old fa (b) (c)	ll, fractured hip	6 months	Codes T931	for Record Y86
II	Accident	Fell and fracture 6 months ago	d hip	T931	

<u>Code to</u> Y86, sequela of other accidents, since the external cause is stated as "old."

4. External causes, injuries, or trauma when interval between occurrence and death is 1 year or more.

			Codes for Record
I	(a)	Fractured spine	T911
	(b)	Automobile accident, 18 mos ago	Y850

<u>Code to</u> Y850, sequela of automobile accident, since duration is one year or more.

		Codes for Record
I	(a) Renal failure	N19
	(b) Intestinal obstruction	K566
	(c) Adhesions	K918
II	Surgery – 16 months ago	Y883

<u>Code to</u> Y883, sequela of surgical and medical procedures, since surgery was performed one year or more before death.

5. A condition with a duration of one year or more reported due to the external cause, injuries, or trauma.

				Codes for Record
I	(a)	Respiratory fail	lure	J969
	(b)	Paraplegia	2 years	T913
	(c)	Motorcycle accident		Y850

<u>Code to</u> Y850, sequela of motor vehicle accident, since a condition with a duration of one year or more is reported due to the external cause. Category Y850 includes categories classified to V01-V89.

Infrequent and Rare Cause-of-Death Edits for Underlying and Multiple Cause-of-Death Classification

Conditions classifiable to A00-B99 are NOT to be considered as rare when reported with human immunodeficiency virus (HIV) B20-B24.

A00	Cholera
A01	Typhoid and paratyphoid fevers
A05.1	Botulism (botulism, infant botulism, wound botulism)
A07.02, .89	Other protozoal intestinal diseases, excluding coccidiosis
A20	Plague
A21	Tularemia
A22	Anthrax
A23	Brucellosis
A24.0	Glanders
A24.14	Melioidosis
A25	Rat-bite fever
A27	Leptospirosis
A30	Leprosy
A33	Tetanus neonatorum
A34	Obstetrical tetanus
A35	Other tetanus (tetanus)
A36	Diphtheria
A37	Whooping cough
A44	Bartonellosis
A49.1	Streptococcus pneumoniae - less than 5 years of age

Infrequent and Rare Cause-of-Death Edits for Underlying and Multiple Cause-of-Death Classification

A65	Nonvenereal syphilis
A66	Yaws
A67	Pinta
A68	Relapsing fever
A69	Other spirochetal infection
A70	Chlamydia psittaci infection (ornithosis)
A75	Typhus fever
A77.1	Spotted fever due to Rickettsia conorii (Boutonneuse fever)
A77.2	Spotted fever due to Rickettsia siberica (North Asian tick fever)
A77.3	Spotted fever due to Rickettsia australis (Queensland tick typhus)
A77.8	Other spotted fevers (other tick-borne rickettsioses)
A77.9	Unspecified spotted fevers (unspecified tick-borne rickettsioses)
A78	Q fever
A79	Other rickettsioses
A80	Acute poliomyelitis
A81	Atypical virus infections of central nervous system
A82	Rabies
A84	Tick-borne viral encephalitis
A85.2	Arthropod-borne viral encephalitis, unspecified (viral encephalitis transmitted by other and unspecified arthropods)
A90	Dengue fever
A91	Dengue hemorrhagic fever

Infrequent and Rare Cause-of-Death Edits for Underlying and Multiple Cause-of-Death Classification

Cause-of-Death Classification			
A92	Other mosquito-borne viral fevers		
A93	Other arthropod-borne viral fevers including Oropouche fever, sandfly fever, Colorado tick fever and other specified		
A94	Unspecified arthropod-borne viral fever		
A95	Yellow fever		
A96	Arenaviral hemorrhagic fever		
A98-A99	Other viral hemorrhagic fevers including Crimean-Congo, Omsk, Kyasanur Forest, Ebola virus, Hanta virus		
B01	Varicella (chickenpox)		
B03	Smallpox		
B04	Monkeypox		
B05	Measles		
B06	Rubella		
B08.0	Other orthopoxvirus (cowpox and paravaccinia)		
B15	Acute hepatitis A - less than 20 years of age		
B16	Acute hepatitis B - less than 20 years of age		
B26	Mumps		
B33.0	Epidemic myalgia (epidemic pleurodynia)		
B33.4	Hantavirus (cardio-)-pulmonary syndrome [HPS] [HCPS]		
B50-B54	Malaria		
B55	Leishmaniasis		
B56	African trypanosomiasis (trypanosomiasis)		
B57	Chagas' disease (trypanosomiasis)		

Infrequent and Rare Cause-of-Death Edits for Underlying and Multiple Cause-of-Death Classification

<u> Laus</u>	e-of-Death Classii	ication
	B602	Naegleriasis
	B65	Schistosomiasis
	B66	Other fluke infections (other trematode infection)
	B67	Echinococcosis
	B68	Taeniasis
	B69	Cysticercosis
	B70	Diphyllobothriasis and sparganosis
	B71	Other cestode infections
	B72	Dracunculiasis (dracontiasis)
	B73	Onchocerciasis
	B74	Filariasis (filarial infection)
	J09	Influenza due to identified avian influenza virus
	P35.0	Congenital rubella syndrome
	U04.9	Severe acute respiratory syndrome (SARS), unspecified
	W88-W91	Exposure to radiation
	Y36.5	War operation involving nuclear weapons
	Causing adverse effe	ects in therapeutic use:
	Y58	Bacterial vaccines
	Y59.0	Viral vaccines
	Y59.1	Rickettsial vaccines
	Y59.2	Protozoal vaccines
	Y59.3	Immunoglobulin

APPENDIX B

Created Codes and Their Complimentary Valid ICD-10 Codes

Created Code	Valid ICD-10 Code	
A1690	A169	
E0390	E039	
G1220	G122	
G2000	G20	
I2190	I219	
I4200	I420	
I4210	I421	
I4220	I422	
I4250	I425	
I4280	I428	
I4290	I429	
I5000	1500	
I5140	I514	
I5150	I515	
I6000	I600	
I6060	I606	
I6070	I607	
I6080	I608	
I6090	I609	
I6100	I610	
I6110	I611	
I6120	I612	
I6130	I613	
I6140	I614	
I6150	I615	
I6180	I618	
I6190	I619	
I6300	I630	
I6310	I631	
I6320	I632	
I6330	I633	
I6340	I634	
I6350	I635	
I6360	I636	
I6380	I638	
I6390	I639	
I6400	I64	
I6910	I691	

APPENDIX B

Created Codes and Their Complimentary Valid ICD-10 Codes

Created Code	Valid ICD-10 Code
I6930	I693
I6940	I694
J1010	J101
J1110	J111
J8490	J849
J9840	J984
K3190	K319
K5500	K550
K6310	K631
K7200	K720
K7210	K721
K7290	K729
M1990	M199
Q2780	Q278
Q2820	Q282
Q2830	Q283
R5800	R58
R97	R99

APPENDIX C

Geographic Codes

State	FIPS Alpha	State	FIPS Alpha
Alabama	AL	Nebraska	NE
Alaska	AK	Nevada	NV
Arizona	AZ	New Hampshire	NH
Arkansas	AR	New Jersey	NJ
California	CA	New Mexico	NM
Colorado	CO	New York	NY
Connecticut	CT	North Carolina	NC
Delaware	DE	North Dakota	ND
District of Columbia	DC	Ohio	ОН
Florida	FL	Oklahoma	OK
Georgia	GA	Oregon	OR
Hawaii	HI	Pennsylvania	PA
Idaho	ID	Puerto Rico	PR
Illinois	IL	Rhode Island	RI
Indiana	IN	South Carolina	SC
Iowa	IA	South Dakota	SD
Kansas	KS	Tennessee	TN
Kentucky	KY	Texas	TX
Louisiana	LA	Utah	UT
Maine	ME	Vermont	VT
Maryland	MD	Virginia	VA
Massachusetts	MA	Virgin Islands	VI
Michigan	MI	Washington	WA
Minnesota	MN	West Virginia	WV
Mississippi	MS	Wisconsin	WI
Missouri	MO	Wyoming	WY
Montana			
	T ' 10		
	Territories and O	utiying Areas	
American Samoa	AS	US Minor Outlying Islands	UM*
Federated States of Micronesia	FM	Baker Island	
Guam	GU	Howland Island	
Marshall Islands	MH	Jarvis Island	
Northern Mariana Islands	MP	Johnston Atoll	
Palau	PW	Kingman Reef	
Puerto Rico	PR	Midway Islands	
Virgin Islands (US)	VI	Navassa Island	
		Palmyra Atoll	
		Wake Island	

^{*}Not recognized as a valid USPS State abbreviation

Standard Abbreviations and Symbols

When an abbreviation is reported on the certificate, refer to this list to determine what the abbreviation represents. **If an abbreviation represents more than one term, determine the correct abbreviation by using other information on the certificate.** If no determination can be made, use abbreviation for first term listed.

AAA	abdominal aortic aneurysm	AF	auricular or atrial fibrillation; acid fast
AAS	aortic arch syndrome	AFB	acid-fast bacillus
AAT	alpha-antitrypsin	AGG	agammaglobulinemia
AAV	AIDS-associated virus	AGL	acute granulocytic leukemia
AB	abdomen; abortion; asthmatic bronchitis	AGN	acute glomerulonephritis
ADD		AGS	adrenogenital syndrome
ABD	abdomen	AHA	acquired hemolytic anemia;
ABE	acute bacterial endocarditis		autoimmune hemolytic anemia
ABS	acute brain syndrome	AHD	arteriosclerotic heart disease
ACA	adenocarcinoma	AHHD	arteriosclerotic hypertensive heart disease
ACD	arteriosclerotic coronary disease		
ACH	adrenal cortical hormone	AHG	anti-hemophilic globulin deficiency
ACT	acute coronary thrombosis	AHLE	acute hemorrhagic leukoencephalitis
ACTH	adrenocorticotrophic hormone	AI	aortic insufficiency; additional information
	-		
ACVD arteriosclerotic cardiovascular disease		AIDS	acquired immunodeficiency syndrome
ADEM	acute disseminated	AKA	above knee amputation
	encephalomyelitis	ALC	alcoholism
ADH	antidiuretic hormone	ALL	acute lymphocytic leukemia
ADS	antibody deficiency syndrome		
AEG	air encephalogram	ALS	amyotrophic lateral sclerosis
1120	un encephaiogram	AMI	acute myocardial infarction

AML	acute myelocytic leukemia	ASA	acetylsalicylic acid (aspirin)
ANS	arteriolonephrosclerosis	ASAD	arteriosclerotic artery disease
AOD	arterial occlusive disease	ASCAD	arteriosclerotic coronary artery disease
AODM	adult onset diabetes mellitus	ASCD	arteriosclerotic coronary
AOM	acute otitis media		disease
AP	angina pectoris; anterior and posterior repair; artificial pneumothorax; anterior pituitary	ASCHD	arteriosclerotic coronary heart disease
A&P	anterior and posterior repair	ASCRD	arteriosclerotic cardiorenal disease
APC	auricular premature contraction; acetylsalicylic acid, acetophenetidin, and caffeine	ASCVA	arteriosclerotic cerebrovascular accident
APE	acute pulmonary edema; anterior pituitary extract	ASCVD	arteriosclerotic cardiovascular disease
АРН	antepartum hemorrhage	ASCVR	arteriosclerotic cardiovascular renal disease
AR	aortic regurgitation	ASCVRD	arteriosclerotic cardiovascular renal disease
ARC	AIDS-related complex	ASD	atrial septal defect
ARDS	adult respiratory distress syndrome	ASDHD	arteriosclerotic decompensated heart disease
ARF	acute respiratory failure; acute renal failure	ASHCVD	arteriosclerotic hypertensive cardiovascular disease
ARM	artificial rupture of membranes	ASHD	arteriosclerotic heart disease;
ARV	AIDS-related virus	АЗПД	atrioseptal heart defect
ARVD	arrhythmogenic right ventricular dysplasia	ASHHD	arteriosclerotic hypertensive heart disease
AS	arteriosclerotic; arteriosclerosis; aortic stenosis	ASHVD	arteriosclerotic hypertensive vascular disease

ASO	arteriosclerosis obliterans	BA	basilar artery; basilar arteriogram; bronchial asthma
ASPVD	arteriosclerotic peripheral vascular disease	B&B	bronchoscopy and biopsy
ASVD	arteriosclerotic vascular disease	BBB	bundle branch block
ASVH(D)	arteriosclerotic vascular heart	B&C	biopsy and cauterization
715 (11(D)	disease	BCE	basal cell epithelioma
AT	atherosclerosis; atherosclerotic; atrial tachycardia; antithrombin	BE	barium enema
ATC	,	BEH	benign essential hypertension
	all-terrain cycle	BGL	Bartholin's gland
ATN	acute tubular necrosis	BKA	below knee amputation
ATS	arteriosclerosis	BL	bladder; bucolingual; blood
ATSHD	arteriosclerotic heart disease		loss; Burkitt's lymphoma
ATV	all-terrain vehicle	BMR	basal metabolic rate
AUL	acute undifferentiated leukemia	BNA	bladder neck adhesions
AV	arteriovenous; atrioventricular; aortic valve	BNO	bladder neck obstruction
AVF	arterio-ventricular fibrillation;	BOMSA	bilateral otitis media serous acute
	arteriovenous fistula	BOMSC	bilateral otitis media serous
AVH	acute viral hepatitis		chronic
AVP	aortic valve prosthesis	BOW	"bag of water" (membrane)
AVR	aortic valve replacement	B/P, BP	blood pressure
AWMI	anterior wall myocardial infarction	ВРН	benign prostate hypertrophy
AZT	azidothymidine		

BSA	body surface area	CASHD	chronic arteriosclerotic heart disease
BSO	bilateral salpingo-oophorectomy	CAT	computerized axial tomography
BSP	Bromosulfaphthalein (test)	СВ	chronic bronchitis
BTL	bilateral tubal ligation	CBC	complete blood count
BUN	blood, urea, and nitrogen test	CBD	common bile duct; chronic
BVL	bilateral vas ligation	CBB	brain disease
B&W	Baldy-Webster suspension (uterine)	CBS	chronic brain syndrome
DV		CCF	chronic congestive failure
BX BX CX	biopsy biopsy cervix	CCI	chronic cardiac or coronary insufficiency
Ca	cancer	CF	congestive failure; cystic fibrosis; Christmas factor (PTC)
CA	cancer; cardiac arrest; carotid arteriogram	CFT	chronic follicular tonsillitis
CABG	coronary artery bypass graft	CGL	chronic granulocytic leukemia
CABS	coronary artery bypass surgery	CGN	chronic glomerulonephritis
CAD	coronary artery disease	СНА	congenital hypoplastic anemia
CAG	chronic atrophic gastritis	СНВ	complete heart block
CAO	coronary artery occlusion; chronic airway obstruction	CHD	congestive heart disease; coronary heart disease;
CAS	cerebral arteriosclerosis		congenital heart disease; Chediak-Higaski Disease
CASCVD	chronic arteriosclerotic cardiovascular disease		

CHF	congestive heart failure	COFS	cerebro-oculo-facio-skeletal
C ₂ H ₅ OH	ethyl alcohol	COOMBS	test for Rh sensitivity
CI	cardiac insufficiency; cerebral infarction	COLD	chronic obstructive lung disease
CID	cytomegalic inclusion disease	COPD	chronic obstructive pulmonary disease
CIS	carcinoma in situ	COPE	chronic obstructive
CJD	Creutzfeldt-Jakob Disease	COLE	pulmonary emphysema
CLD	chronic lung disease; chronic liver disease	CP	cerebral palsy; cor pulmonale
CLI		C&P	cystoscopy and pyelography
CLL	chronic lymphatic leukemia; chronic lymphocytic leukemia	СРВ	cardiopulmonary bypass
CMID	cytomegalic inclusion disease	CPC	chronic passive congestion
CML	chronic myelocytic leukemia	CPD	cephalopelvic disproportion; contagious pustular dermatitis
CMM	cutaneous malignant melanoma	CDE	-
CMV	cytomegalic virus	CPE	chronic pulmonary emphysema
CNHD	congenital nonspherocytic	CRD	chronic renal disease
CNG	hemolytic disease	CREST	calcinosis cutis, Raynaud's
CNS	central nervous system		phenomenon, sclerodactyly, and telangiectasis
СО	carbon monoxide	CRF	cardiorespiratory failure;
COAD	chronic obstructive airway disease	014	chronic renal failure
CO_2	carbon dioxide	CRST	calcinosis cutis, Raynaud's phenomenon, sclerodactyly, and telangiectasis
COBE	chronic obstructive bullous emphysema	CS	coronary sclerosis; cesarean
COBS	chronic organic brain syndrome		section; cerebro-spinal

CSF	cerebral spinal fluid	DA	degenerative arthritis
CSH	chronic subdural hematoma	DBI	phenformin hydrochloride
CSM	cerebrospinal meningitis	D&C	dilation and curettage
СТ	computer tomography;	DCR	dacrocystorhinostomy
	cerebral thrombosis; coronary thrombosis	D&D	drilling and drainage; debridement and dressing
CTD	congenital thymic dysplasia	D&E	dilation and evacuation
CU	cause unknown	D&E	dilation and evacuation
		DFU	dead fetus in utero
CUC	chronic ulcerative colitis	DIC	disseminated intravascular
CUP	cystoscopy, urogram, pyelogram (retro)		coagulation
	, ,	DILD	diffuse infiltrative lung disease
CUR	cystocele, urethrocele, rectocele	DIP	distal interphalangeal joint;
CV	cardiovascular; cerebrovascular	DIF	desquamative interstitial pneumonia
CVA	cerebrovascular accident		pneumoma
OV 11 4	1 1 1 11	DJD	degenerative joint disease
CV accident	cerebral vascular accident	DM	diabetes mellitus
CVD	cardiovascular disease		
CVHD	cardiovascular heart disease	DMT	dimethyltriptamine
СУПД	cardiovascular lieart disease	DOA	dead on arrival
CVI	cardiovascular insufficiency; cerebrovascular insufficiency	DOPS	diffuse obstructive pulmonary
GV VD D			syndrome
CVRD	cardiovascular renal disease	DPT	diphtheria, pertussis, tetanus
CWP	coal worker's pneumoconiosis	DI I	vaccine
CX	cervix	DR	diabetic retinopathy
		DS	Down's syndrome

DT	due to; delirium tremens	EKG	electrocardiogram
D/T	due to; delirium tremens	EKP	epikeratoprosthesis
DU	diagnosis unknown; duodenal ulcer	ELF	elective low forceps
DUB	dysfunctional uterine bleeding	EMC	encephalomyocarditis
DUI	driving under influence	EMD	electromechanical dissociation
DVT	deep vein thrombosis	EMF	endomyocardial fibrosis
DWI	driving while intoxicated	EMG	electromyogram
DX	dislocation; diagnosis; disease	EN	erythema nodosum
EBV	Epstein-Barr virus	ENT	ear, nose, and throat
ECCE	extracapsular cataract extraction	EP	ectopic pregnancy
ECG	electrocardiogram	ER	emergency room
E coli	Escherichia coli	ERS	evacuation of retained secundines
ECT	electric convulsive therapy	ESRD	end-stage renal disease
EDC	expected date of confinement		_
EEE	Eastern equine encephalitis	EST	electric shock therapy
EEG	electroencephalogram	ЕТОН	ethyl alcohol
EFE	endocardial fibroelastosis	EUA	exam under anesthesia
		EWB	estrogen withdrawal bleeding
EGL	eosinophilic granuloma of lung	FB	foreign body
EH	enlarged heart; essential hypertension	FBS	fasting blood sugar
EIOA	excessive intake of alcohol	Fe	symbol for iron
EKC	epidemic keratoconjunctivitis	FGD	fatal granulomatous disease
		FHS	fetal heart sounds
	224	0	2. January 2011

FHT	fetal heart tone	GIT	gastrointestinal tract
FLSA	follicular lymphosarcoma	GMSD	grand mal seizure disorder
FME	full-mouth extraction	GOK	God only knows
FS	frozen section; fracture site	GSW	gunshot wound
FT	full term	GTT	glucose tolerance test
FTA	fluorescent treponemal antibody test	Gtt	drop
5FU	fluorouracil	GU	genitourinary; gastric ulcer
FUB	functional uterine bleeding	GVHR	graft-versus-host reaction
FULG	fulguration	GYN	gynecology
		НА	headache
FUO	fever unknown origin	HAA	hepatitis-associated antigen
FX FYI	fracture for your information	HASCVD	hypertensive arteriosclerotic cardiovascular disease
GAS	generalized arteriosclerosis	HASCVR	hypertensive arteriosclerotic cardiovascular renal disease
GB	gallbladder; Guillain-Barre (syndrome)	HASHD	hypertensive arteriosclerotic heart disease
GC	gonococcus; gonorrhea; general circulation (systemic)	НС	Huntington's chorea
GE	gastroesophageal	HCAP	health care associated
GEN	generalized		pneumonia
GERD	gastroesophageal reflux disease	HCPS	Hantivirus (cardio) pulmonary syndrome, Hantavirus cardiopulmonary syndrome
GI	gastrointestinal	НСТ	hematocrit
GIB	gastrointestinal bleeding	HCVD	hypertensive cardiovascular
GIST	gastrointestinal stromal tumor	110 (D	disease

HCVRD	hypertensive cardiovascular renal disease	HTLV- III/LAV	human T-cell lymphotropic virus- III/lymphadeno- pathy- associated virus
HD	Hodgkin's disease; heart disease	HTLV-3	human T-cell lymphotropic
HDN	hemolytic disease of newborn	IIILV-3	virus-III
HDS	herniated disc syndrome	HTLV-III	human T-cell lymphotropic virus-III
HEM	hemorrhage	HTN	hypertension
HF	heart failure; hay fever	HVD	
HGB; Hgb	hemoglobin	пур	hypertensive vascular disease
HHD	hypertensive heart disease	Hx	history of
HIV	human immunodeficiency virus	IADH	inappropriate antidiuretic hormone
HMD	hyaline membrane disease	IASD	
HN_2	nitrogen mustard		interatrial septal defect
HNP	herniated nucleus pulposus	ICCE	intracapsular cataract extraction
H/O	history of	ICD	intrauterine contraceptive device
HPN	hypertension	10.D	
HPS	Hantavirus pulmonary syndrome	I&D	incision and drainage
HPVD	hypertensive pulmonary vascular	ID	incision and drainage
111 \ \ \ \ \ \ \ \ \ \ \ \ \ \ \ \ \ \	disease	IDA	iron deficiency anemia
HRE	high-resolution electrocardiology	IDD	insulin-dependent diabetes
HS	herpes simplex; Hurler's	IDDI	insulin-dependent diabetes
	syndrome	IDDM	insulin-dependent diabetes
HSV	herpes simplex virus		mellitus
HTLV	human T-cell lymphotropic virus		

IGA	immunoglobin A	IUP	intrauterine pregnancy
IHD	ischemic heart disease	IV	intervenous; intravenous
IHSS	idiopathic hypertrophic subaortic stenosis	IVC	intravenous cholangiography; inferior vena cava
ILD	ischemic leg disease	IVCC	intravascular consumption
IM	intramuscular; intramedullary; infectious mononucleosis	1,00	coagulopathy
IMPP	intermittent positive pressure	IVD	intervertebral disc
INAD	infantile neuroaxonal dystrophy	IVH	intraventricular hemorrhage
	, , ,	IVP	intravenous pyelogram
INC	incomplete	IVSD	intraventricular septal defect
INE	infantile necrotizing encephalomyelopathy	IVU	intravenous urethrography
INF	infection; infected; infantile; infarction	IWMI	inferior wall myocardial infarction
INH	isoniazid; inhalation	JBE	Japanese B encephalitis
INS	idiopathic nephrotic syndrome	KFS	Klippel-Feil syndrome
IRDM	insulin resistant diabetes mellitus	KS	Klinefelter's syndrome
IRHD	inactive rheumatic heart disease	KUB	kidney, ureter, bladder
ISD	interatrial septal defect	K-W	Kimmelstiel-Wilson disease or syndrome
ITP	idiopathic thrombocytopenic purpura	LAP	laparotomy
IU	intrauterine	LAV	lymphadenopathy-associated virus
IUCD	intrauterine contraceptive device	LAV/HTLV-	lymphadenopathy-associated
IUD	intrauterine device (contraceptive); intrauterine death	III	virus/human T-cell lymphotrophic virus-III

LBBB	left bundle branch block	LOMCS	left otitis media chronic serous
LBNA	lysis bladder neck adhesions	LP	lumbar puncture
LBW	low birth weight	LRI	lower respiratory infection
LBWI	low birth weight infant	LS	lumbosacral; lymphosarcoma
LCA	left coronary artery	LSD	lysergic acid diethylamide
LDH	lactic dehydrogenase	LSK	liver, spleen, kidney
LE	lupus erythematosus; lower	LUL	left upper lobe
INC	extremity; left eye	LUQ	left upper quadrant
LKS	liver, kidney, spleen	LV	left ventricle
LL	lower lobe	LVF	left ventricular failure
LLL	left lower lobe	LVH	left ventricular hypertrophy
LLQ	lower left quadrant		
LMA	left mentoanterior (position of	MAC	mycobacterium avium complex
	fetus)	MAI	mycobacterium avium intracellulare
LML	left middle lobe; left mesiolateral	MAL	malignant
LMCAT	left middle cerebral artery thrombosis	MBAI	mycobacterium avium intracellulare
		MBD	minimal brain damage
LML	left mesiolateral; left mediolateral (episiotomy)	MD	muscular dystrophy; manic depressive; myocardial damage
LMP	last menstrual period; left mento-posterior (position of	MDA	methylene dioxyamphetamine
	fetus)	MEA	multiple endearing adapameteris
LN	lupus nephritis		multiple endocrine adenomatosis
LOA	left occipitoanterior	MF	myocardial failure; myocardial fibrosis; mycosis fungoides

MGN	membranous glomerulonephritis	NFTD	normal full-term delivery
MHN	massive hepatic necrosis	NG	nasogastric
MI	myocardial infarction; mitral	NH ₃	symbol for ammonia
1 V11	insufficiency	-	•
MPC	meperidine, promethazine,	NIDD	non-insulin-dependent diabetes
	chlorpromazine	NIDDI	non-insulin-dependent diabetes
MRS	methicillin resistant staphylococcal	NIDDM	non-insulin-dependent diabetes mellitus
MRSA	methicillin resistant staphylococcal aureus	NSTEMI	non-ST-elevation myocardial infarction
MRSAU	methicillin resistant	N&V	nausea and vomiting
	staphylococcal aureus	NVD	nausea, vomiting, diarrhea
MS	multiple sclerosis; mitral stenosis	OA	osteoarthritis
MSOF	multi-system organ failure	OAD	obstructive airway disease
MT	malignant teratoma	OB	obstetrical
MUA	myelogram	OBS	organic brain syndrome
MVP	mitral valve prolapse	OBST	obstructive; obstetrical
MVR	mitral valve regurgitation; mitral valve replacement	OD	overdose; oculus dexter (right eye); occupational disease
NACD	no anatomical cause of death	OHD	organic heart disease
NAFLD	nonalcoholic fatty liver disease	OLT	orthotopic liver transplant
NCA	neurocirculatory asthenia	OM	otitis media
NDI	nephrogenic diabetes insipidus	OMI	old myocardial infarction
NEG	negative	OMS	organic mental syndrome
NFI	no further information	ORIF	open reduction, internal fixation

OS	oculus sinister (left eye); occipitosacral (fetal position)	PEG	percutaneous endoscopic gastrostomy; pneumoencephalography
OT	occupational therapy; old TB	PEGT	percutaneous endoscopic
OU	oculus uterque (each eye); both eyes	TEGT	gastrostomy tube
PA	pernicious anemia; paralysis agitans; pulmonary artery; peripheral	PET	pre-eclamptic toxemia
	arteriosclerosis	PG	pregnant; prostaglandin
PAC	premature auricular contraction; phenacetin, aspirin, caffeine	PGH	pituitary growth hormone
PAF	paroxysmal auricular fibrillation	PH	past history; prostatic hypertrophy; pulmonary hypertension
PAOD	peripheral arterial occlusive disease; peripheral arteriosclerosis occlusive disease	PI	pulmonary infarction
PAP	primary atypical pneumonia	PID	pelvic inflammatory disease; prolapsed intervertebral disc
PAS	pulmonary artery stenosis	PIE	pulmonary interstitial emphysema
PAT	pregnancy at term; paroxysmal auricular tachycardia	PIP	proximal interphalangeal joint
Pb	chemical symbol for lead	PKU	phenylketonuria
PCD	polycystic disease	PMD	progressive muscular dystrophy
PCF	passive congestive failure	PMI	posterior myocardial infarction; point of maximum impulse
PCP	pentachlorophenol; pneumocystis carinii pneumonia	PML	progressive multifocal
PCT	porphyria cutanea tarda	D) I	leukoencephalopathy
PCV	polycythemia vera	PN	pneumonia; periarteritis nodosa; pyelonephritis
PDA	patent ductus arteriosus	PO	postoperative
PE	pulmonary embolism; pleural effusion; pulmonary edema		

POC	product of conception	PUD	peptic ulcer disease; pulmonary disease
POE	point (or portal) of entry	PUO	pyrexia of unknown origin
PP	postpartum	P&V	pyloroplasty and vagotomy
POSS	possible; possibly	PVC	premature ventricular contraction
PPD	purified protein derivative test for tuberculosis	PVD	peripheral vascular disease;
PPH	postpartum hemorrhage	DI II	pulmonary vascular disease
PPLO	pleuropneumonia-like organism	PVI	peripheral vascular insufficiency
PPS	postpump syndrome	PVL	periventricular leukomalacia
PPT	precipitated; prolonged prothrombin time	PVT	paroxysmal ventricular tachycardia
PREM	prematurity	PVS	premature ventricular systole (contraction)
PROB	probably	PWI	posterior wall infarction
PROM	premature rupture of membranes	PWMI	posterior wall myocardial infarction
PSVT	paroxysmal supraventricular tachycardia	PX	pneumothorax
PT	paroxysmal tachycardia;	R	right
	pneumothorax; prothrombin time	RA	rheumatoid arthritis; right atrium; right auricle
PTA	persistent truncus arteriosus	RAAA	ruptured abdominal aortic
PTC	plasma thromboplastin component	ICI II II I	aneurysm
PTCA	percutaneous transluminal coronary angioplasty	RAD	rheumatoid arthritis disease; radiation absorbed dose
PTLA	percutaneous transluminal laser angioplasty	RAI	radioactive iodine
PU	peptic ulcer	RBBB	right bundle branch block

RBC	red blood cells	RSR	regular sinus rhythm
RCA	right coronary artery	Rt	right
RCS	reticulum cell sarcoma	RT	recreational therapy; right
RD	Raynaud's disease; respiratory disease	RTA	renal tubular acidosis
RDS	respiratory distress syndrome	RUL	right upper lobe
RE		RUQ	right upper quadrant
	regional enteritis	RV	right ventricle
REG	radioencephalogram	RVH	right ventricular hypertrophy
RESP	respiratory	RVT	renal vein thrombosis
RHD	rheumatic heart disease	RX	drugs or other therapy or
RLF	retrolental fibroplasia		treatment
RLL	right lower lobe	SA	sarcoma; secondary anemia
RLQ	right lower quadrant	SACD	subacute combined degeneration
RMCA	right middle cerebral artery	SARS	severe acute respiratory syndrome
RMCAT	right middle cerebral artery thrombosis	SBE	subacute bacterial endocarditis
RML		SBO	small bowel obstruction
	right middle lobe	SBP	spontaneous bacterial peritonitis
RMLE	right mediolateral episiotomy	SC	sickle cell
RNA	ribonucleic acid	SCC	squamous cell carcinoma
RND	radical neck dissection	SCI	subcoma insulin; spinal cord
R/O	rule out		injury
RSA	reticulum cell sarcoma	SD	spontaneous delivery; septal defect; sudden death

SDAT	senile dementia Alzheimer's type	SOR	suppurative otitis, recurrent
SDII	sudden death in infancy	S/P	status post
	•	SPD	sociopathic personality
SDS	sudden death syndrome		disturbance
SEPT	septicemia	SPP	suprapubic prostatectomy
SF	scarlet fever	SQ	subcutaneous
SGA	small for gestational age	S/R	schizophrenic reaction; sinus rhythm
SH	serum hepatitis		111, 11111
SI	saline injection	S/p P/T	schizophrenic reaction, paranoid type
SIADH	syndrome of inappropriate antidiuretic hormone	SSE	soapsuds enema
SICD	sudden infant crib death	SSKI	saturated solution potassium iodide
SID	sudden infant death	SSPE	subacute sclerosing panencephalitis
SIDS	sudden infant death syndrome		panencephantis
	-	STAPH	staphylococcal; staphylococcus
SIRS	systemic inflammatory response syndrome	STB	stillborn
SLC	short leg cast	STREP	streptococcal; streptococcus
SLE	systemic lupus erythematosus; Saint Louis encephalitis	STS	serological test for syphilis
	Saint Louis encephantis	STSG	split thickness skin graft
SMR	submucous resection	SUBQ	subcutaneous
SNB	scalene node biopsy	SUD	sudden unexpected death
SO or S&O	salpingo-oophorectomy	500	baddon anoxpooted douth
SOB	shortness of breath	SUDI	sudden unexplained death of an infant
SOM	secretory otitis media		
SOM	sceretory outris media		

SUID	sudden unexpected infant death	TGV	transposition great vessels
SVC	superior vena cava	THA	total hip arthroplasty
SVD	spontaneous vaginal delivery	TI	tricuspid insufficiency
SVT	superventricular tachycardia	TIA	transient ischemic attack
Sx	symptoms	TIE	transient ischemic episode
SY	syndrome	TL	tubal ligation
T&A	tonsillectomy and	TM	tympanic membrane
TAII	adenoidectomy	TOA	tubo-ovarian abscess
TAI	total abdominal hysterectomy	TP	thrombocytopenic purpura
TAL TAO	tendon achilles lengthening	TR	tricuspid regurgitation, transfusion reaction
IAU	triacetyloleandomycin (antibiotic); thromboangiitis obliterans	TCD	
TAPVR	total anomalous pulmonary	TSD	Tay-Sachs disease
	venous return	TTP	thrombotic thrombocytopenic purpura
TAR	thrombocytopenia absent radius (syndrome)	TUI	transurethral incision
TAT	tetanus anti-toxin	TUR	transurethral resection (NOS)
ТВ	tuberculosis; tracheobronchitis		(prostate)
TBC, Tbc	tuberculosis	TURP	transurethral resection of prostate
TCI	transient cerebral ischemia	TVP	total anomalous venous return
TEF	tracheoesophageal fistula	UC	ulcerative colitis
TF	tetralogy of Fallot	UGI	upper gastrointestinal

UL	upper lobe	VSD	ventricular septal defect
UNK	unknown	VT	ventricular tachycardia
UP	ureteropelvic	WBC	white blood cell
UPJ	ureteropelvic junction	WC	whooping cough
URI	upper respiratory infection	WE	Western encephalomyelitis
UTI	urinary tract infection	W/O	without
VAMP	vincristine, amethopterine, 6-mercaptopurine, and prednisone	WPW	Wolfe-Parkinson-White syndrome
VB	vinblastine	YF	yellow fever
VC	vincristine	ZE	Zollinger-Ellison (syndrome)
VD	venereal disease	•	minute
VDRL	venereal disease research lab	"	second(s)
VEE	Venezuelan equine encephalomyelitis	<	less than
VF	ventricular fibrillation	>	greater than
		\	decreased
VH	vaginal hysterectomy; viral hepatitis	†	increased; elevated
VL	vas ligation	$\frac{-}{c}$	with
VM	viomycin	s	without
V&P	vagotomy and pyloroplasty	00	aaaan dama ta
VPC, VPCS	ventricular premature contractions	11	secondary to
VR	valve replacement	00 11 to	secondary to

APPENDIX E

Synonymous Sites/Terms

When a condition of a stated anatomical site is indexed in Volume 3, code condition of stated site as indexed. If stated site is not indexed, code condition of synonymous site.

Alimentary canal Gastrointestinal tract		
Body	Torso, trunk	
Brain	Anterior fossa, basal ganglion, central nervous system, cerebral, cerebrum, frontal, occipital, parietal, pons, posterior fossa, prefrontal, temporal, III and IV ventricle NOTE: Do not use brain when ICD provides for CNS under the reported condition.	
Cardiac	Heart	
Chest	Thorax	
Geriatric	Senile	
Greater sac	Peritoneum	
Hepatic	Liver	
Hepatocellular	Liver	
Intestine	Bowel, colon	
Kidney	Renal	
Larynx	Epiglottis, subglottis, supraglottis, vocal cords	
Lesser sac	Peritoneum	
Nasopharynx, pharynx	Throat	
Pulmonary	Lung	
Right\left hemispheric	Code brain	
Hemispheric NOS	Do not assume brain	
Right\left ventricle	Heart	
Third\fourth ventricle	Brain	
LLL, LUL, RLL, RML, RUL	Lobes of the lungs when reported with lobectomy, pneumonia, etc.	

APPENDIX F

Invalid and Substitute Codes

The following categories are invalid for underlying cause coding in the United States registration areas. Substitute code(s) for use in underlying cause coding appears to the right.

Use the substitute codes when conditions classifiable to the following codes are reported:

Invalid Codes	Substitute Codes	
A150-A153	A162	
A154	A163	
A155	A164	
A156	A165	
A157	A167	
A158	A168	
A159	A169	
A160-A161	A162	
B95-B97 Code the disease(s) classified to other chapters modified by the organism. Do not enter a code for the organism.		
F70	F70 (3-characters only)	
F71	F71 (3-characters only)	

Invalid Codes	Substitute Codes
F72	F72 (3-characters only)
F73	F73 (3-characters only)
F78	F78 (3-characters only)
F79	F79 (3-characters only)
I151-I158	R99
I23	I21 or I22
I240	I21 or I22
I252	1258
I65-I66	163
O08	O00 - O07
O80	O95
O81-O84	O759
P95	P969
R69	R95-R99

Codes for Special Purposes (U00-U99)

Provisional assignment of new codes (U00-U99)

1. Terrorism Classification (*U01-*U03)

NCHS has developed a set of new codes within the framework of the ICD that will allow the identification of deaths from terrorism reported on death certificates through the National Vital Statistics System. Terrorism-related ICD-10 codes for mortality have been assigned to the "U" category which has been designated by WHO for use by individual countries. The asterisk preceding the alphanumeric code indicates the code was introduced by the United States and is not officially part of the ICD.

To classify a death as terrorist-related, it is necessary for the incident to be designated as such by the Federal Bureau of Investigation (FBI). Neither a medical examiner nor a coroner who would be completing/certifying the death certificate, nor the nosologist coding the death certificate would determine that an incident is an act of terrorism. If an incident or event is confirmed by the FBI as terrorism, it may be so described on the certificate. If the incident is confirmed as terrorism after the death certificate is completed, the certificate can be recoded at a later date.

Not to be used unless notified by NCHS

Tabular List

Assault (homicide) *U01-*U02

*U01 Terrorism

Includes: assault-related injuries resulting from the unlawful use of force or violence against persons or property to intimidate or coerce a Government, the civilian population, or any segment thereof, in furtherance of political or social objectives

*U01.0 Terrorism involving explosion of marine weapons

Depth-charge Marine mine Mine NOS, at sea or in harbor Sea-based artillery shell Torpedo Underwater blast

Codes for Special Purposes (U00-U99)

*U01.1 Terrorism involving destruction of aircraft

Includes: aircraft used as a weapon

Aircraft:

- burned
- exploded
- shot down

Crushed by falling aircraft

*U01.2 Terrorism involving other explosives and fragments

Antipersonnel bomb (fragments)

Blast NOS

Explosion (of):

- NOS
- artillery shell
- breech-block
- cannon block
- mortar bomb
- munitions being used in terrorism
- own weapons

Fragments from:

- artillery shell
- bomb
- grenade
- guided missile
- land-mine
- rocket
- shell
- shrapnel

Mine NOS

Codes for Special Purposes (U00-U99)

*U01.3 Terrorism involving fires, conflagration and hot substances

Asphyxia
Burns
Other injury

originating from fire caused directly by fire-producing device or indirectly by any conventional weapon

Petrol bomb

Collapse of
Fall from
Falling from
Hit by object
Jump from

burning building or structure

Conflagration

Fire
Melting
Smoldering

of fittings or furniture

***U01.4** Terrorism involving firearms

Bullet:

- carbine
- machine gun
- pistol
- rifle
- rubber (rifle)

Pellets (shotgun)

*U01.5 Terrorism involving nuclear weapons

Blast effects

Exposure to ionizing radiation from nuclear weapon

Fireball effects

Heat

Other direct and secondary effects of nuclear weapons

Codes for Special Purposes (U00-U99)

*U01.6 Terrorism involving biological weapons

Anthrax Cholera Smallpox

*U01.7 Terrorism involving chemical weapons

Gases, fumes and chemicals:

- Hydrogen cyanide
- Phosgene
- Sarin

*U01.8 Terrorism, other specified

Lasers

Battle wounds

Drowned in terrorist operations NOS Piercing or stabbing object injuries

*U01.9 Terrorism, unspecified

*U02 Sequelae of terrorism

Codes for Special Purposes (U00-U99)

Intentional self-harm (suicide)

*U03

*U03 Terrorism

*U03.0 Terrorism involving explosions and fragments

Includes: destruction of aircraft used as a weapon

Aircraft:

- burned
- exploded
- shot down

Antipersonnel bomb (fragments)

Blast NOS

Explosion (of):

- NOS
- artillery shell
- breech-block
- cannon block
- mortar bomb
- munitions being used in terrorism
- own weapons

Fragments from:

- artillery shell
- bomb
- grenade
- guided missile
- land-mine
- rocket
- shell
- shrapnel

Mine NOS

*U03.9 Terrorism by other and unspecified means

Codes for Special Purposes (U00-U99)

SECTION II – External causes of injury

Air

- blast in terrorism U01.2

Asphyxia, asphyxiation

- by
- - chemical in terrorism U01.7
- - fumes in terrorism (chemical weapons) U01.7
- - gas (see also Table of drugs and chemicals)
- - in terrorism (chemical weapons) U01.7
- from
- - fire (see also Exposure, fire)
- - in terrorism U01.3

Bayonet wound

- in
- - terrorism U01.8

Blast (air) in terrorism U01.2

- from nuclear explosion U01.5
- underwater U01.0

Burn, burned, burning (by) (from) (on)

- chemical (external) (internal)
- - in terrorism (chemical weapons) U01.7
- in terrorism (from fire-producing device) NEC U01.3
- - nuclear explosion U01.5
- - petrol bomb U01.3

Casualty (not due to war) NEC

- terrorism U01.9

Collapse

- building
- - burning (uncontrolled fire)
- - in terrorism U01.3
- structure
- - burning (uncontrolled fire)
- - in terrorism U01.3

Crash

- aircraft (powered)
- - in terrorism U01.1

Codes for Special Purposes (U00-U99)

Crushed

- by, in
- - falling
- - aircraft
- - - in terrorism U01.1

Cut, cutting (any part of body) (by) (see also Contact, with, by object or machine)

- terrorism U01.8

Drowning

- in
- - terrorism U01.8

Effect(s) (adverse) of

- nuclear explosion or weapon in terrorism (blast) (direct) (fireball) (heat) (radiation) (secondary) U01.5

Explosion (in) (of) (on) (with secondary fire)

- terrorism U01.2

Exposure to

- fire (with exposure to smoke or fumes or causing burns, or secondary explosion)
- - in, of, on, starting in
- - terrorism (by fire-producing device) U01.3
- --- fittings or furniture (burning building) (uncontrolled fire) U01.3
- --- from nuclear explosion U01.5

Fall, falling

- from, off
- - building
- - burning (uncontrolled fire)
- --- in terrorism U01.3
- - structure NEC
- - burning (uncontrolled fire)
- - - in terrorism U01.3

Fireball effects from nuclear explosion in terrorism U01.5

Heat (effects of) (excessive)

- from
- - nuclear explosion in terrorism U01.5

Injury, injured NEC

- by, caused by, from
- - terrorism *see* Terrorism
- due to
- - terrorism *see* Terrorism

Codes for Special Purposes (U00-U99)

Jumped, jumping

- from
- - building (see also Jumped, from, high place)
- - burning (uncontrolled fire)
- - - in terrorism U01.3
- - structure (see also Jumped, from, high place)
- - burning (uncontrolled fire)
- - - in terrorism U01.3

Poisoning (by) (see also Table of drugs and chemicals)

- in terrorism (chemical weapons) U01.7

Radiation (exposure to)

- in
- - terrorism (from or following nuclear explosion) (direct) (secondary) U01.5
- --- laser(s) U01.8
- laser(s)
- - in terrorism U01.8

Sequelae (of)

- in terrorism U02

Shooting, shot (*see also* Discharge, by type of firearm)

- in terrorism U01.4

Struck by

- bullet (see also Discharge, by type of firearm)
- - in terrorism U01.4
- missile
- - in terrorism see Terrorism, missile
- object
- - falling
- - from, in, on
- - - building
- - - burning (uncontrolled fire)
- ---- in terrorism U01.3

Suicide, suicidal (attempted) (by)

- explosive(s) (material)
- - in terrorism U03.0
- in terrorism U03.9

Terrorism (by) (in) (injury) (involving) U01.9

- air blast U01.2
- aircraft burned, destroyed, exploded, shot down U01.1
- - used as a weapon U01.1
- anthrax U01.6

Codes for Special Purposes (U00-U99)

Terrorism----continued

- asphyxia from
- - chemical (weapons) U01.7
- - fire, conflagration (caused by fire-producing device) U01.3
- - from nuclear explosion U01.5
- - gas or fumes U01.7
- bayonet U01.8
- biological agents (weapons) U01.6
- blast (air) (effects) U01.2
- - from nuclear explosion U01.5
- - underwater U01.0
- bomb (antipersonnel) (mortar) (explosion) (fragments) U01.2
- - petrol U01.3
- bullet(s) (from carbine, machine gun, pistol, rifle, rubber (rifle), shotgun) U01.4
- burn from
- - chemical U01.7
- - fire, conflagration (caused by fire-producing device) U01.3
- - from nuclear explosion U01.5
- - gas U01.7
- burning aircraft U01.1
- chemical (weapons) U01.7
- cholera U01.6
- conflagration U01.3
- crushed by falling aircraft U01.1
- depth-charge U01.0
- destruction of aircraft U01.1
- disability as sequelae one year or more after injury U02
- drowning U01.8
- effect (direct) (secondary) of nuclear weapon U01.5
- - sequelae U02
- explosion (artillery shell) (breech-block) (cannon block) U01.2
- - aircraft U01.1
- - bomb (antipersonnel) (mortar) U01.2
- - nuclear (atom) (hydrogen) U01.5
- - depth-charge U01.0
- - grenade U01.2
- - injury by fragments (from) U01.2
- - land-mine U01.2
- - marine weapon(s) U01.0

Codes for Special Purposes (U00-U99)

Terrorism----continued

- - mine (land) U01.2
- - at sea or in harbor U01.0
- - marine U01.0
- - missile (explosive) (guided) NEC U01.2
- - munitions (dump) (factory) U01.2
- - nuclear (weapon) U01.5
- - other direct and secondary effects of U01.5
- - own weapons U01.2
- - sea-based artillery shell U01.0
- - torpedo U01.0
- exposure to ionizing radiation from nuclear explosion U01.5
- falling aircraft U01.1
- fire or fire-producing device U01.3
- firearms U01.4
- fireball effects from nuclear explosion U01.5
- fragments from artillery shell, bomb NEC, grenade, guided missile, land-mine, rocket, shell, shrapnel U01.2
- gas or fumes U01.7
- grenade (explosion) (fragments) U01.2
- guided missile (explosion) (fragments) U01.2
- - nuclear U01.5
- heat from nuclear explosion U01.5
- hot substances U01.3
- hydrogen cyanide U01.7
- land-mine (explosion) (fragments) U01.2
- laser(s) U01.8
- late effect (of) U02
- lewisite U01.7
- lung irritant (chemical) (fumes) (gas) U01.7
- marine mine U01.0
- mine U01.2
- - at sea U01.0
- - in harbor U01.0
- - land (explosion) (fragments) U01.2
- - marine U01.0
- missile (explosion) (fragments) (guided) U01.2
- - marine U01.0
- -- nuclear U01.5

Codes for Special Purposes (U00-U99)

Terrorism----continued

- mortar bomb (explosion) (fragments) U01.2
- mustard gas U01.7
- nerve gas U01.7
- nuclear weapons U01.5
- pellets (shotgun) U01.4
- petrol bomb U01.3
- piercing object U01.8
- phosgene U01.7
- poisoning (chemical) (fumes) (gas) U01.7
- radiation, ionizing from nuclear explosion U01.5
- rocket (explosion) (fragments) U01.2
- saber, sabre U01.8
- sarin U01.7
- screening smoke U01.7
- sequelae effect (of) U02
- shell (aircraft) (artillery) (cannon) (land-based) (explosion) (fragments) U01.2
- - sea-based U01.0
- shooting U01.4
- - bullet(s) U01.4
- -- pellet(s) (rifle) (shotgun) U01.4
- shrapnel U01.2
- smallpox U01.6
- stabbing object(s) U01.8
- submersion U01.8
- torpedo U01.0
- underwater blast U01.0
- vesicant (chemical) (fumes) (gas) U01.7
- weapon burst U01.2

Codes for Special Purposes (U00-U99)

PLACE 5 MOD	Date of death 9/11/2001 I (a) Burns (b) Terrorist attack on the Pentagor II	T300 n &U011
Н	Homicide The Pentagon	Date of injury 9/11/2001
	<u>Code</u> as terrorism involving destruction Pentagon incident an act of terrorism.	n of aircraft. The FBI declared the
	Date of death 9/11/2001	
PLACE 5	I (a) Chest trauma (b)	S299
<u>MOD</u>	II World Trade Center Disaster	& U011
Н	Homicide World Trade Center	Date of injury 9/11/2001

<u>Code</u> as terrorism involving destruction of aircraft. The FBI declared the World Trade Center incident an act of terrorism.

2. Severe Acute Respiratory Syndrome [SARS] (U04)

Tabular List

U04 Severe acute respiratory syndrome [SARS]

U04.9 Severe acute respiratory syndrome [SARS], unspecified

SECTION I – Alphabetical index to diseases and nature of injury

Syndrome

- respiratory
- - severe acute U04.9
- severe acute respiratory syndrome (SARS) U04

APPENDIX H

List of Conditions that Causes Diabetes

Acceptable sequences for diabetes "due to" other diseases

Selected Cause	As Cause of
M35.9	E10, E11, E14
E40-E46, E63.9, E64.0, E64.9	E10-E12, E14
B25.2	E10, E13-E14
P35.0	E10, E11
E24	E11
O24.4	E11
B26.3	E13-E14
C25	E13-E14
C78.8 (for pancreas only)	E13-E14
D13.6-D13.7	E13-E14
D35.0	E13-E14
E05-E06	E13-E14
E22.0	E13-E14
E24	E13-E14
E80.0-E80.2	E13-E14
E83.1	E13-E14
E84	E13-E14
E89.1	E13-E14
F10.1-F10.2	E13-E14
G10	E13-E14
G11.1	E13-E14
G25.8	E13-E14
G71.1	E13-E14
K85	E13-E14
K86.0-K86.1	E13-E14

Selected Cause	As Cause of
K86.8-K86.9	E13-E14
M35.9	E13-E14
O24.4	E13-E14
P35.0	E13-E14
Q87.1	E13-E14
Q90	E13-E14
Q96	E13-E14
Q98	E13-E14
Q99.8	E13-E14
S36.2	E13-E14
T37.3	E13-E14
T37.5	E13-E14
T38.0-T38.1	E13-E14
T42.0	E13-E14
T46.5	E13-E14
T46.7	E13-E14
T50.2	E13-E14
Y41.3	E13-E14
Y41.5	E13-E14
Y42.0-Y42.1	E13-E14
Y46.2	E13-E14
Y52.5	E13-E14
Y52.7	E13-E14
Y54.3	E13-E14

A	
Abbreviations	
Standard Abbreviations & Symbols	222
Adjectival Reporting	
Adjectival Modifier with Multiple Conditions	ii, 67
Adjective Reported at end of Diagnostic Entity	ii, 67
Adverse Effects	207
Adverse Effects of Drugs (Therapeutic)	158, 204
Age	
Congenital Malformations	
Appendix A (Rare Causes)	
Appendix B (Created Codes)	•
Appendix C (Geographic Codes)	
Appendix D (Standard Abbreviations & Symbols)	
Appendix E (Synonymous Sites)	
Appendix G (Codes for Special Purposes)	
Assault	
asterisk (*)	2, 242
C	
Causation Table	
CDC (Centers for Disease Control and Prevention)	
Coding Causes of Death nomenclature	1, 6
Coding Conditions Classified to Injuries as Disease Conditions	ii, 75
Combination Code	
Complications of Surgery	i, 34
Conflict in Linkage	
Contributory Cause	10
Created Codes	i, x, 3, 5, 13, 219, 220
D	
dagger (†)	2
Definition of terms	10
Deletion of	iii, 117
Determining Probability of Sequence	ii, 60
Diagnostic Entities	
Multiple One-Term Entity	
One-term Entity	
Diagnostic Term Chart	
Direct Cause of Death	10
Doubtful Diagnoses	
Doubtful Qualifying Expressions	
Interpretation of Either/Or	
Duration	
Conflict in Durations	
Congenital Conditions	
Congenital Malformations	
Effect of Duration on Classification Lower Line Shorter than one Reported Above	
Lower Line Shorter than one Reported Above	105

2a

Sequela (see Modification Rule F)	
Span of Dates	
Subacute	
Two Conditions with one Duration	105
E	
Editing and Interpreting Entries	
Examples of General Principle and Selection Rules	
Exposure	· · · · · · · · · · · · · · · · · · ·
External Causes	
Accident due to Disease Condition	•
Accident Information Entered Outside Part I and II	
Complication of Trauma (Rule 3)	
Found Injured on Highway	
Selecting External Causes as Underlying Cause	
Slight Injuries	
Successive External Causes	· · · · · · · · · · · · · · · · · · ·
Use of the Index and Tabular List	181
G	
Geographic Codes	221
н	
Homicide	201
1	
Implied Disease	
Infrequent	•
Inhalation	IX, 196
Intent of Certifier Biliary Cirrhosis NOS	iii 00
Cerebral Sclerosis	· · · · · · · · · · · · · · · · · · ·
Cervical Dystocia	•
Cesarean Delivery for Inertia Uterus	·
Diaphragmatic Hernia	·
Erythremia	•
Fracture	
General Paresis	•
Gout	,
Hemolytic Anemia	•
Hemorrhagic Purpura NOS	
Hyperparathyroidism	•
Hypoplasia or Dysplasia of Lung	
Hypotonic Labor	
Hypotonic Uterus Dysfunction	·
Inadequate Uterus Contraction	
Intracranial Nontraumatic Hemorrhage of Fetus and Newborn	·
Kyphosis	
Lupus	·
Lupus Erythematosus	•
Mental Disorder	•
Myopathy	•
Organisms and Infections NOS	

Osteonecrosis	iii, 100
Paralysis	iii, 96
Pneumoconiosis	iii, 97
Polycythemia	ii, 90
Psychosis	iii, 93
Scoliosis	iii, 100
Sideroblastic Anemia	iii, 91
Starvation NOS	•
Thrombocytopenia	· · · · · · · · · · · · · · · · · · ·
Uterine Inertia During Labor	-
Varices NOS, Bleeding Varices NOS	
Intervening Cause	-
Introduction	
M	
Major Revisions	
Maternal Death	
Medical Certification	
Misadventures (Surgeries)	207, 211
Modification of the Selected Cause	i, 35
Modification Rules	35, 36
Modification Table	11
N	
NCHS (National Center for Health Statistics)	
Neoplasms	
Common Sites of Metastases	
Doubtful Diagnosis	
Implication of Malignancy	
Malignant Neoplasms	
Malignant Neoplasms of Unspecified Site	
Malignant Neoplasms, Primary Site Indicated	
e e e e e e e e e e e e e e e e e e e	· · · · · · · · · · · · · · · · · · ·
Mass or Lesion with Malignant Neoplasms	· · · · · · · · · · · · · · · · · · ·
Metastatic	
Metastatic From	
Metastatic Neoplasm	
Metastatic To	
Multiple Sites	
Neoplasms Stated Secondary	
Prefixes or Imprecise Definitions	v, 153
Primary Site Unknown	
Nonmedical Connecting Terms	iii, 116
Numbering of Causes Reported	119
o	
Originating Antecedent Cause	12
P	
Parenthetical Entries	ii 68
Perinatal Period	•
Plural Form	
Poisoning Carlo an Managaida	
Carbon Monoxide	ıx, 200

Drugs	ix 197
Preference Code	· · · · · · · · · · · · · · · · · · ·
Q	
Query	ii. 424
Querying Cause of Death	IV, 121
R	
Rare Causes	215
Rare Causes of Death	iv, 123
Relating and Modifying	ii, 70
Exceptions	74
Implied Site	
Relating Specific Categories	
Reported Sequence	
Rule 1	
Rule 2	28
Rule 3	
Rule A (Senility and other III-Defined Conditions)	
Rule C (Linkage)	
Rule D (Specificity)	
Conflict in Specificity	
Rule E (Early and Late Stages of Disease)	
Rule F (Sequela)	
S	
SARS	253
Selecting Originating Antecedent Cause	
Selection of Underlying Cause of Death	•
Selection Rules	
Self-harm	
Sequela of External Causes	
Sequence	
Table of Terms that Stop the Sequence	iv. 120
Sex and Age Limitations	
Standard Abbreviations	
Suffocation (accidental)	
Suicide	
Synonymous Sites	· · · · · · · · · · · · · · · · · · ·
τ	
Tentative Underlying Cause	12 20
Terminal Cause of Death	
Terrorism	
Transports	
Additional Examples	
Air and Space Transport Accidents	
Classifying Accidents Traffic or Nontraffic	
General Instructions	•
Miscellaneous Coding Instructions	
Occupant of ATV or Other Motor Vehicle	•
Status of Victim	
Use of Index and Tabular List	

V01-V89	ix. 187
Victim's Mode of Transport Unknown	
Water Transport Accidents	ix, 193
Water Transport Accidents	i, 3, 12, 36, 38, 180
U	
U.S. Standard Certificate of Death	
UC	
Underlying Cause international rules	
Underlying Cause of Death	
Underlying Cause of Death	ix, 203
w	
W18	ix, 76, 195
W19	ix, 63, 77, 78, 125, 195
WHO (World Health Organization)	