Rapid Cycle Analysis (RCA) to Monitor the Safety of COVID-19 Vaccines in Near Real-Time within the Vaccine Safety Datalink: Guillain-Barré Syndrome (GBS)

Nicola Klein, MD, PhD Kaiser Permanente Vaccine Study Center Kaiser Permanente Northern California

Marshfield Clinic Research Institute
Vaccine Safety Datalink – Immunization Safety Office, CDC



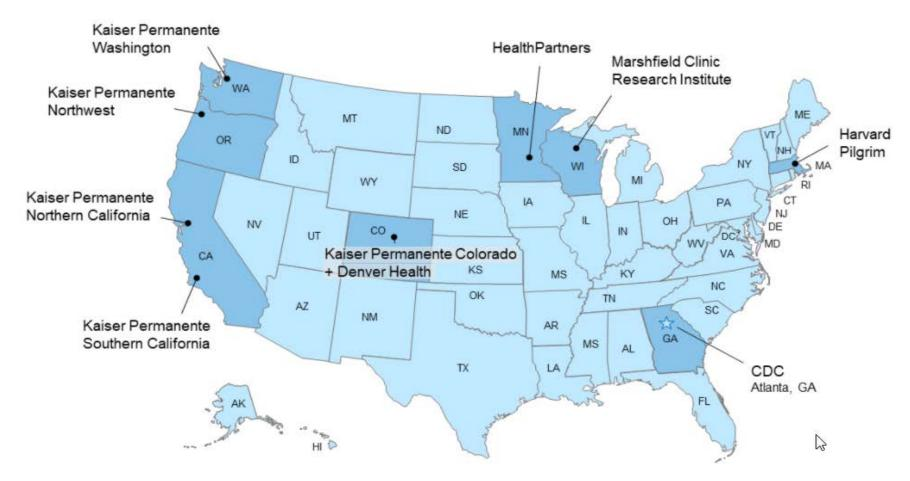


Disclaimer

- The findings and conclusions in this report are those of the authors and do not necessarily represent the official position of the Centers for Disease Control and Prevention (CDC).
- Mention of a product or company name is for identification purposes only and does not constitute endorsement by CDC

The Vaccine Safety Datalink (VSD)

Participating VSD Healthcare Organizations



- Established in 1990
- Collaborative project between CDC and 9 Integrated Health Care Organizations

VSD Rapid Cycle Analysis

The specific aims:

 To monitor the safety of COVID-19 vaccines weekly using prespecified outcomes of interest among VSD members.

 To describe the uptake of COVID-19 vaccines over time among eligible VSD members overall and in strata by age, site, and race/ethnicity.

Project Period: Sept 2020 – August 2023 (3 years)

COVID-19 Vaccine Uptake (Through 7/10/21)

VSD COVID-19 Vaccine Totals

Total Doses Administered Total Doses Admin per 100K # People Received # People Fully
At Least One Dose Vaccinated

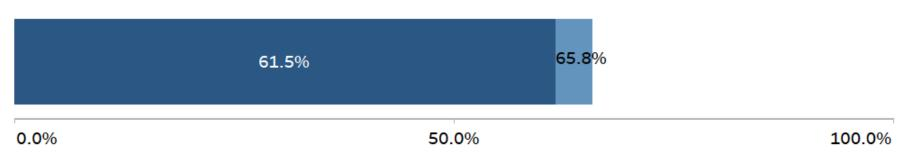
12,470,120

129,637

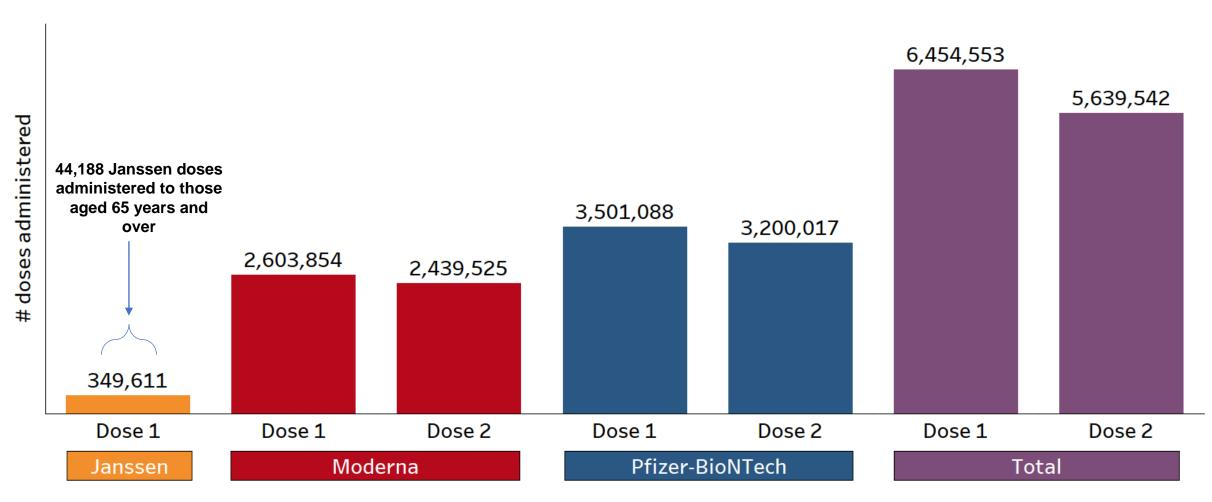
6,615,646

6,219,867

To date, 65.8% of the age eligible VSD population received 1st dose and 61.5% is fully vaccinated



VSD COVID-19 Vaccine Totals



Primary Analyses:
Vaccinated Concurrent
Comparisons with
Sequential Tests
(Data through July 10, 2021)

Outcome events in 21-day risk interval after either dose of any mRNA vaccine Compared with outcome events in <u>vaccinated</u> comparators on the same calendar days

			Sequential Test ¹	
Outcome	Events	Adjusted	1-sided	'Signal' 1-sided
Event	in Risk Interval	Rate Ratio ²	P-value (Fisher)	p < 0.0048
Acute disseminated encephalomyelitis ³	2	NE	0.660	No
Acute myocardial infarction	626	1.02	0.405	No
Appendicitis	821	0.83	0.999	No
Bell's palsy	562	1.02	0.423	No
Cerebral venous sinus thrombosis ³	8	1.61	0.386	No
Disseminated intravascular coagulation	31	0.59	0.979	No
Encephalitis / myelitis / encephalomyelitis	18	1.50	0.312	No
Guillain-Barré syndrome ³	10	0.69	0.828	No
Stroke, hemorrhagic	254	0.96	0.653	No
Stroke, ischemic	1098	0.99	0.609	No
Immune thrombocytopenia	48	0.95	0.627	No
Kawasaki disease	0	0.00	0.163	No
Myocarditis / pericarditis	92	1.16	0.269	No
Seizures	298	1.01	0.472	No
Transverse myelitis ³	4	3.02	0.302	No
Thrombotic thrombocytopenic purpura	6	1.67	0.379	No
Thrombosis with thrombocytopenia syndrome	76	0.88	0.780	No
Venous thromboembolism	646	1.17	0.016	No
Pulmonary embolism	519	0.99	0.555	No

NE= not estimable

¹Sequential test requires 1-sided p < 0.0048 for a signal. This keeps the probability of a false positive signal (due to chance alone) below 0.05 in 2 years of surveillance.

²Adjusted for VSD site, 5-year age group, sex, race/ethnicity, and calendar date. Comparison interval is 22–42 days after either dose.

³Analyses include only confirmed cases. Cases initially confirmed via "quick review" are subsequently removed if not confirmed after full chart review and adjudication.

Outcome events in 21-day risk interval after Janssen vaccine Compared with outcome events in vaccinated comparators on the same calendar days

			Sequential Test ¹	
Outcome Event	Events in Risk Interval	Adjusted Rate Ratio ²	1-sided P-value (Fisher)	'Signal' 1-sided p < 0.0048
Acute myocardial infarction	20	1.32	0.308	No
Appendicitis	29	1.08	0.456	No
Bell's palsy	27	1.70	0.107	No
Disseminated intravascular coagulation	2	1.14	0.692	No
Guillain-Barré syndrome ³	8	1.19	0.682	No
Stroke, hemorrhagic	7	0.79	0.762	No
Stroke, ischemic	36	1.25	0.243	No
Immune thrombocytopenia	4	2.32	0.295	No
Myocarditis / pericarditis	1	3.86	0.313	No
Seizures	9	0.73	0.811	No
Thrombotic thrombocytopenic purpura	2	2.67	0.496	No
Thrombosis with thrombocytopenia syndrome ³	2	NE	0.622	No
Venous thromboembolism	22	1.00	0.574	No
Pulmonary embolism	11	0.43	0.989	No

NE= not estimable

¹Sequential test requires 1-sided p < 0.0048 for a signal. This keeps the probability of a false positive signal (due to chance alone) below 0.05 in 2 years of surveillance.

²Adjusted for VSD site, 5-year age group, sex, race/ethnicity, and calendar date. Comparison interval is 22–42 days after either dose.

³Analyses include only confirmed cases. Cases initially confirmed via "quick review" are subsequently removed if not confirmed after full chart review and adjudication.

GBS Chart Review Summary (Data through July 3, 2021)

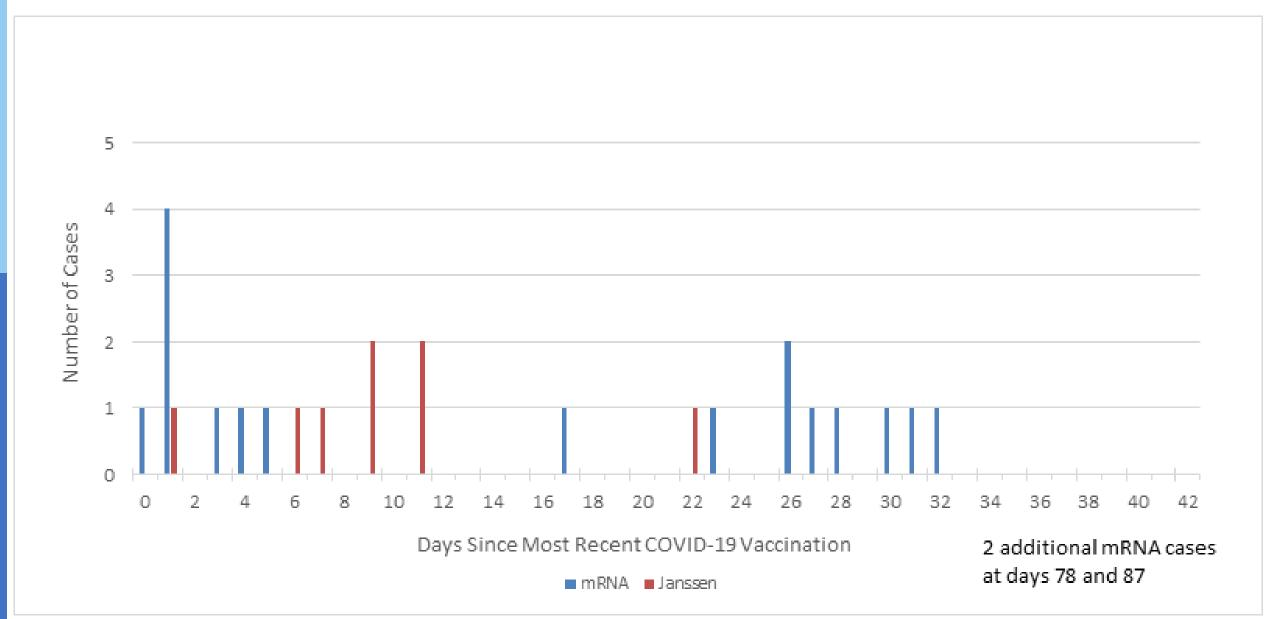
Guillain-Barré Syndrome following any <u>mRNA COVID-19</u> <u>Vaccine:</u> Chart Review Summary (as of July 3, 2021)

- 40 GBS cases identified within 1-98 days following any mRNA vaccine
 - After quick review ruled out 16/39 (1 pending), 23/39 proceeded to full review.
 - 21/23 with completed full review and adjudication (2 pending).
- Adjudication confirmed 19/21 as GBS following any mRNA vaccine
 - 1 case post-vaccination day 0
 - 8 cases post-vaccination days 1-21
 - 8 cases post-vaccination days 22-42
 - 2 case post-vaccination days 43-98

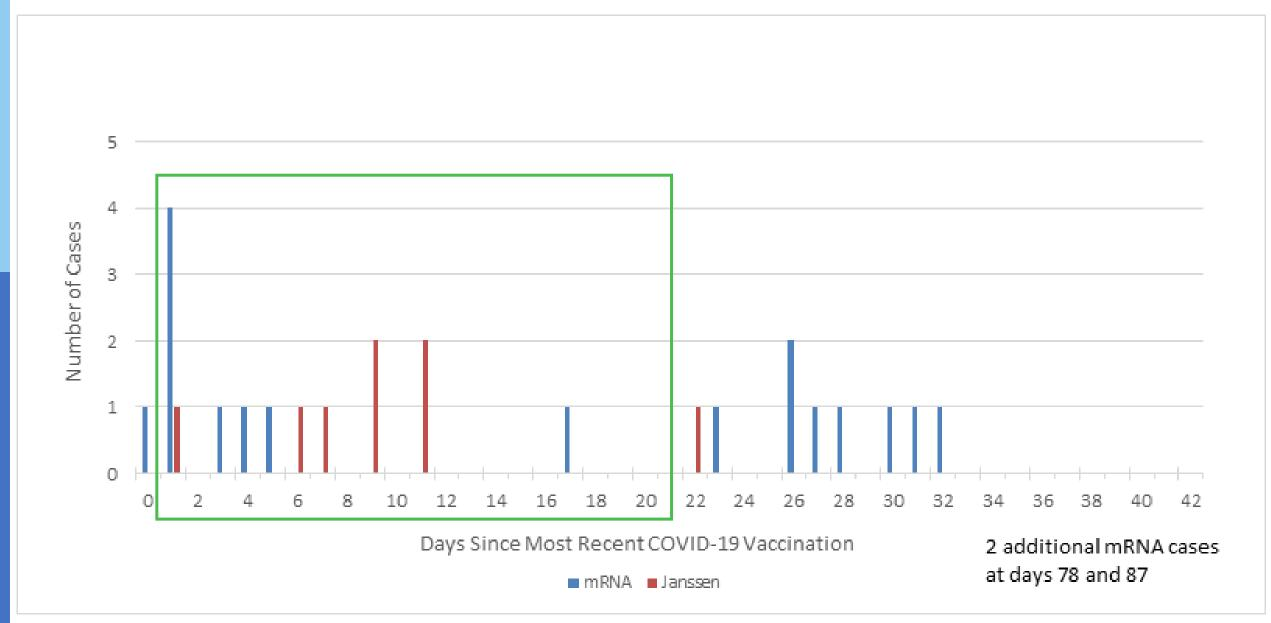
Guillain-Barré Syndrome following <u>Janssen COVID-19</u> <u>Vaccine:</u> Chart Review Summary (as of July 3, 2021)

- 14 GBS cases identified within 1-98 days following Janssen vaccine
 - All 14 cases were quick reviewed (2 ruled out) and 12/14 proceeded to full review.
 - 10/12 with completed review and adjudication (2 pending).
- Adjudication confirmed 8/10 as GBS following Janssen vaccination
 - 7 cases post-vaccination days 1-21
 - 1 case post-vaccination days 22-42

Timing of Confirmed Guillain-Barré Syndrome 0-98 days after COVID-19 Vaccines



Timing of Confirmed Guillain-Barré Syndrome 0-98 days after COVID-19 Vaccines



Characteristics of Confirmed GBS Cases: 1-21 Days

	mRNA (n=8)	Janssen (n=7)		
Age in years, median (range)	70 (44-92)	60 (53-63)		
Age group				
18-64 years	2 (25%)	7 (100%)		
≥65 years	6 (75%)	0 (0%)		
Male sex	4 (50%)	5 (71%)		
Days to symptom onset from most recent dose, median (range)	2 (1-17)	8 (1-11)		
Symptom onset within 21 days of most recent dose	8 (100%)	7 (100%)		
Dose 1	5 (63%)	7 (100%)		
Brighton Collaboration case definition level				
1	0 (0%)	1 (14%)		
2	4 (50%)	3 (43%)		
3	1 (13%)	1 (14%)		
4	3 (38%)	2 (29%)		
History of COVID-19	0 (0%)	0 (0%)		
Outcome at the time of chart review				
Recovered without neurologic sequelae	0 (0%)	0 (0%)		
Recovered with neurologic sequelae	3 (38%)	3 (43%)		
Illness on-going	3 (38%)	4 (57%)		
Died	2 (25%)	0 (0%)		

Unadjusted Incidence Rate of Chart-Confirmed Guillain-Barré Syndrome 1-21 Days after Vaccination

Vaccine	Chart Confirmed Cases in 1-21 Day Risk Interval	Number of Doses	Person- Years	Unadjusted Rate per Million Doses (95% CI)	Unadjusted Rate per 100,000 Person-Year ¹ (95% CI)
mRNA – Either Dose	8	11,715,092	673,558	0.7 (0.3 - 1.3)	1.2 (0.5 – 2.3)
Janssen	7	345,700	19,876	20.2 (8.1- 41.7)	35.2 (14.2 - 72.5)

¹Incidence rates are not adjusted for age, race, sex or VSD site.

Guillain-Barré Syndrome in the VSD after COVID-19 Vaccination: Summary

- The VSD has not identified a signal for any outcome in the primary analyses, including GBS, after the mRNA or Janssen vaccines
 - Analyses do not include head-to-head comparisons of Janssen with mRNA vaccines
- The chart confirmed unadjusted incidence rate of GBS during the 21 days after the Janssen vaccine is much higher than during the 21 days after mRNA vaccines.
- Weekly uptake of Janssen in the VSD has been minimal − ~2,500 to 11,400 doses a week.
- Continued VSD monitoring of GBS is warranted.
 - The VSD will continue to chart review every case of GBS within 1-98 days following any COVID-19 vaccination.

Acknowledgements

Kaiser Permanente Northern California:

 Nicky Klein, Laurie Aukes, Berwick Chan, Bruce Fireman, Kristin Goddard, Ned Lewis, Karen Nunley, Pat Ross, Arnold Yee, Ousseny Zerbo, Nandini Bakshi

Marshfield Clinic Research Institute:

• Jim Donahue, Ed Belongia, Kayla Hanson, Burney Kieke, Dave McClure, Erica Scotty, Tom Boyce

CDC Immunization Safety Office:

 Eric Weintraub, Tat'Yana Kenigsberg, Mike McNeil, Jonathan Duffy, Frank Destefano, Tanya Myers, Tom Shimabukuro, Matt Oster

VSD Sites

- HealthPartners Institute, Minneapolis, Minnesota
- Kaiser Permanente Colorado, Denver, Colorado
- Kaiser Permanente Northwest, Portland, Oregon
- Kaiser Permanente Southern California, Los Angeles, California
- Kaiser Permanente Washington, Seattle, Washington
- Denver Health, Denver, Colorado