# Table of Contents

INTRODUCTION5
Equipping Chief Information Officers (CIOs)
GENERAL
1. Under what authority is this IT Budget - Capital Planning Guidance issued, and how does it relate to A-11 Section 55?
2. How do I submit annual, quarterly, and other regular updates of IT budget and management information, and when is it due?
2.1 Annual Reporting11
2.2 IT Resource Statements
2.3 Regular Updates Reporting
3. How is IT spending categorized?13
4. If I submitted an Agency IT Portfolio Summary last year, how do I revise it this year?14
AGENCY IT INVESTMENT PORTFOLIO SUMMARY15
5. What must I report?
5.1 Budget Account Codes15
5.2 TBM IT Cost Pools and IT Towers
6. How do I complete the Agency IT Investment Portfolio Summary?
6.1 Standard Components in the IT Portfolio18
6.2 IT Cost Pools
6.3 IT Towers
6.4 Standard Components in the IT Portfolio (end of IT Cost Pools and IT Towers), continued 33
AGENCY DATA CENTER SPENDING SUMMARY35
7. How do I report the Agency Data Center Spending Summary table?
8. How do I report the Agency Budget Accounts Summary?
CIO EVALUATION REPORT38
9. What is the CIO Evaluation?
MAJOR IT BUSINESS CASE
10. What is the purpose of this guidance?40
11. How will Agencies manage IT capital assets/Investments?
12. What other requirements does the Major IT Business Case Detail fulfill?43
13. What must I report in the Major IT Business Case and Major IT Business Case Detail, and when?
14. How will Multi-agency Collaboration and Intra-agency Shared Services Investments be captured in

## FY 2019 IT Budget – Capital Planning Guidance

the Major IT Business Case and Major IT Business Case Detail?
16. How will OMB use the Major IT Business Cases?
17. What fields are included and how do I complete the Major IT Business Case?
MAJOR IT BUSINESS CASE DETAIL
IT INFRASTRUCTURE AND MANAGEMENT INVESTMENT REPORTS61
18. How do IT Infrastructure & Management Investment Reports differ from Major Business Cases? 61
19. IT Security and Compliance Investment Report
20. Network Investment Report
21.1 Tower Mapping
21.2 Scenario Mapping70
22. End User Investment Report
APPENDIX A. Legal Regulatory Authorities
APPENDIX B. CODING INSTRUCTIONS FOR SHARED SERVICES INVESTMENTS83
APPENDIX C. Definitions85
APPENDIX D. IT Security Capability Definitions
APPENDIX E. Technology Business Management IT Cost Pools and IT Tower Definitions 121

## Summary of Changes

The following revises references to background information and updates citations to reflect current guidance, including OMB Budget Guidance for FY 2019.

#### Large structural changes:

- Adjusted the major/non-major Investment categorization to apply only to Part 1: Mission and Part 2: Administrative Services and Support Systems Investments, not Part 3: IT Infrastructure, IT Security, and IT Management Investments
- Maintained requirement for Part 1 and Part 2 investments to complete Business Cases
- Discontinued requirement for Part 3 investments to report Business Cases, replacing with Standard Investment Reports corresponding to the type of Standard investment
- Maintained requirement for Part 1 and 2 investments to report CIO ratings
- Discontinued requirement for Part 3 investments to report CIO ratings, maintaining CIO ratings as an optional report on these investments
- Added Standard IT Investments for End User, Network, and Data Center and Cloud

## Updates to Agency IT Investment Portfolio Summary requirements:

- Removed IT Portfolio Part 4: IT Investments for Grants and Other Transferred Funding to Non Federal Organizations for IT
- Added the following:
- Fields 29-55 to capture cost pool data for PY/CY/BY, optional except for Internal Labor cost pool
- Fields 56-85 to capture IT Tower data for PY/CY/BY, optional in September submission and required in January submission (except for Application and Delivery Towers)
- Field 89 to capture Data Center Inventory ID
- Fields 90-92 to capture cloud and non-cloud provisioned services costs
- Removed the following questions:
- Field 17: Cross Boundary Information Identifier
- Field 18: Supports Anti-Terrorism Related Information Sharing Environment
- Fields 31, 33, 35 Number of Government FTEs (now reported under Internal Labor)
- Fields 40-54: Provisioned IT Services Spending
- Fields 52-54: IT Security Spending fields (now included in fields 89-91 IT Tower costs)
- Field 55: End of Life Spending

## Updates to Agency Provisioned IT Service Summary requirements:

 Removed this section as cloud and non-cloud provisioned services costs are added to the IT Investment Portfolio Summary

### Updates to Agency Data Center Spending Summary requirements:

No changes

### Significant Updates to Major IT Business Case requirements:

- Maintained requirement for Part 1 and Part 2 investments to complete Business Cases
- Discontinued requirement for Part 3 investments to report Business Cases, replacing with Standard Investment Reports corresponding to the type of Standard investment
- Added question to collect Paperwork Reduction Act OMB Control Number
- Removed Section F for Cost & Capabilities (applicable for the IT Security and Compliance Standard Investment) as this is being added to the Investment Report section for the IT Security and Compliance Standard Investment
- Added Solicitation ID into Acquisition Strategy Section

### Significant Updates to Major IT Business Case Detail requirements:

- Updated the list of SDLC methodologies
- Added drop down selection for Operational Analysis Table

#### Other:

- Added an Introduction to provide context to this year's guidance and phased approach to TBM elements
- Added a CIO Evaluation Report rather than collecting as part of the Business Case
- Updated language for IT Resource Statements
- Updated Appendix C. Added a list of common IT Budget Capital Planning definitions.
- Updated Appendix D: Added IT Security definitions.
- Added Appendix E: Technology Business Management IT Cost Pool and IT Tower Definitions

# POST-95% SOLUTION CHANGE LOG

 $This\ change\ log\ represents\ revisions\ made\ between\ the\ 95\%\ solution\ release\ on\ May\ 12,\ 2017\ and\ this\ final\ version.$ 

Page	Edit		
4	Add Change Log to Guidance		
6	Edit graphic in Introduction (asterisks & standard investments alignment, reformatting)		
10	Add "CIO Evaluations Report" to Question 2 Table		
19	Delete "(these investments will not be publically viewable on the IT Dashboard)" from National Security Systems field. Further adjustments being considered for 100% solution.		
24	Update to reflect "FY 2017"		
24	Update Cost Pool section introduction to exclude Type 04 Funding Contributions		
29	Update IT Tower section introduction to exclude Type 04 Funding Contributions		
33	Delete word "Inventory" from "Data Center Inventory ID" name for Field 89		
33	Add "This may be applicable to all or many investments within the IT portfolio. The Data Center ID(s) should be populated wherever there is a correlation of associated funding with the investments. The Data Center Standard Investments – Standard IT Infrastructure and Management Category: 05, will definitely have Data Center IDs." to Field 89		
46	Update Life Cycle Costs Table in Business Case		
55	Project Activity Table B.2.2 numbered incorrectly		
63	Update Fields 4-6 of IT Security and Compliance Standard Investment Report to include contributions.		
64	Change "Network Name" to "Investment Name"		
65	Remove Network ID from Network Investment Report, Replace with UII		
67	Delete requirements for five metrics from Network Standard Investment Report		
69	Define Network Metrics , description updated		
74	Replace "Data center or cloud" in Section C introduction with "end user"		
76	Delete requirements for five metrics from End User Standard Investment Report		
77	Correct Numbering Error in Projects Table of End User corrected		
101	Define ISCM in Appendix C		

### INTRODUCTION

This introduction is designed to provide context and insight into the overarching strategy behind the changes outlined in this document. In the FY 2018 IT Budget – Capital Planning Guidance (CPIC Guidance), the Office of Management and Budget (OMB) introduced two standard investments: IT Security and Compliance and IT Management. These investments align with IT Towers in the Technology Business Management (TBM) Framework. Learning from this experience has proven to be important as OMB builds on those changes to position the IT budgeting process to deliver the right information at the right time and enhance decision-making process.

In this FY 2019 CPIC Guidance, OMB is implementing additional changes that build upon what was done in FY 2018 and charting a course that will continue through 2021 cycle and beyond. The cornerstone of this strategy is the TBM Framework.

Technology Business Management (TBM) is a value-management framework instituted by CIOs, CTOs, and other technology leaders. Founded on transparency of costs, consumption, and performance, TBM gives technology leaders and their business partners the facts they need to collaborate on business aligned decisions. Those decisions span supply and demand to enable the financial and performance tradeoffs that are necessary to optimize run-the-business spending and accelerate business change. The framework is backed by a community of CIOs, CTOs, and other business leaders on the Technology Business Management Council.<sup>1</sup>

- From TBM Taxonomy Version 2.0, from the Technology Business Management Council.

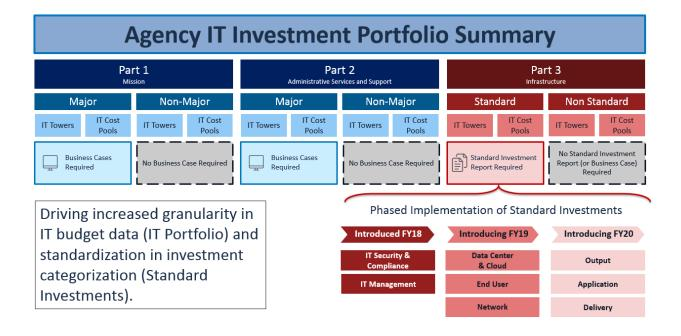
OMB is leveraging this widely adopted taxonomy, used within private, public, and academic sectors and generating significant value. Leveraging a taxonomy that is proactively managed by a non-profit organization alleviates some of the need for the government to identify, define, and achieve consensus on the standards and terms used, thereby ensuring the viability and long-term sustainability of this system. In the future, Federal IT budget data aligned with the taxonomy will become the basis for the IT Capital Planning and Investment Control process.

OMB is planning to follow an incremental process to roll out these changes. There will not be a sudden, wholesale transformation, in which the lights are turned off on the legacy process and turned on the next day with a new TBM-based process. Instead, beginning with last year's Guidance, elements of the new TBM-based approach will be phased-in. Consistent with the Federal IT Acquisition Reform Act (FITARA) OMB Common Baseline Implementation (M-15-14), OMB recognizes that each agency has a different level of maturity and capability to absorb these changes and produce the right data. This is why OMB is emphasizing a multi-year strategy and approach in implementing changes to the CPIC process. The intent is that by sharing, agencies can understand the proposed changes, internalize them, and establish a program to advance IT budgeting into the  $21^{\rm st}$  century.

\_

<sup>&</sup>lt;sup>1</sup> Technology Business Management Council, TBM Taxonomy Version 2.0, October 21, 2016

The below graphic contextualizes the types of structural changes introduced in this CPIC Guidance that will be phased in a multi-year approach.



The most striking change in this graphic is the change to the Part 3: IT Infrastructure, IT Security and IT Management investments. This is a change that OMB has been working towards for a number of years in policy, evidenced in the below list. Working to standardize Part 3 Investments consistent with TBM IT Towers (IT view) and gradually providing more granularity in all IT Investment costs through IT Cost Pools (financial view) and IT Towers, begins to align the categorization of costs with policies around CIO Authorities, commodity IT management, category management, and data center optimization among others.

- M-11-29, "CIO Authorities Commodity IT"
- M-12-10, "Implementing PortfolioStat Commodity IT Consolidation"
- M-13-02, "Improving Acquisition Through Strategic Sourcing"
- M-13-09, "FY 13 PortfolioStat Guidance"
- M-14-12, "Management Agenda Priorities"
- M-15-14, "Management and Oversight of Federal IT"
- M-16-02, "Category Management Laptops and Desktops"
- M-16-12, "Category Management Software Licensing"
- M-16-19, "Data Center Optimization Initiative (DCOI)"
- M-16-20, "Category Management Mobile Devices and Services"

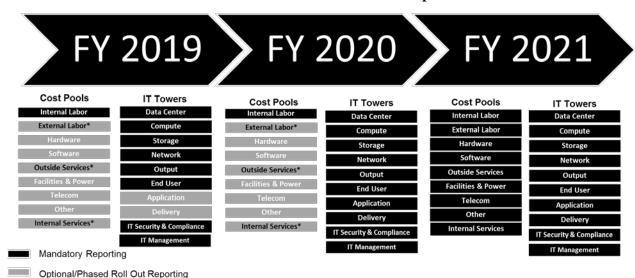
## **Equipping Chief Information Officers (CIOs)**

A key distinction of this year's Guidance is in linking performance data – which OMB has been collecting for a number of years on a range of commodity IT capabilities – with budget resources. The intent is to strongly support CIOs in implementing the authorities within FITARA. Aligning common investments like data centers, end user devices (e.g. laptops, desktops and mobile devices), software, and networks as well as linking budget and performance are critical to making informed decisions about the performance of these investments. Standard IT Investments and associated Investment Reports will capture relevant information to inform decisions and management oversight. Over time, much of the IT data captured within the Integrated Data Collection (IDC) process will be captured as part of the CPIC process to directly connect cost and performance.

Helping CIOs work more closely and in partnership with the Chief Financial Officers (CFOs) is also strategically important, and OMB will continue to leverage mechanisms, like Budget Data Requests (BDRs), in order to ensure that both of these communities are aware of the specific needs in budgeting for IT. Moreover, this year's Guidance introduces the practice of using IT Cost Pools to group spending. This TBM concept closely resembles Budget Object Classes (BOC)s and Sub-Object Classes (SOC)s and will be a rationalizing point for the CIO and CFO organizations. The shift to IT Cost Pools will therefore enable the budget identified by the CIO to be reconciled with the budget submitted by the CFO.

While the opportunity to leverage the IT Cost Pools is promising, OMB recognizes that each agency has a different level of maturity, capability, and resources to meet this change. Therefore, the IT Cost Pool data, while expected to be valuable, is indicated as optional in this guidance. All agencies should endeavor to report the IT Cost Pool data to the greatest extent practical. Some agencies have already been working to achieve this or a closely related capability. Agencies that lack the capabilities or resources to deliver this data should consider what changes are necessary to achieve it and take steps to align reporting with the IT Cost Pools.

While many of the fields introduced are optional, agencies are strongly encouraged to begin reporting these fields as soon as possible. The extended timeframe will afford agencies the opportunity to understand implementation challenges and work directly with OMB to address them before all IT Cost Pools, IT Towers, and Part 3: IT Infrastructure, IT Security, and IT Management Standard Investments and associated IT Investment Reports are required. While these fields are optional, the data will not be made public on the IT Dashboard. The phased approach is depicted in the below illustrations.



**TBM IT Cost Pools and IT Towers Phased Implementation** 

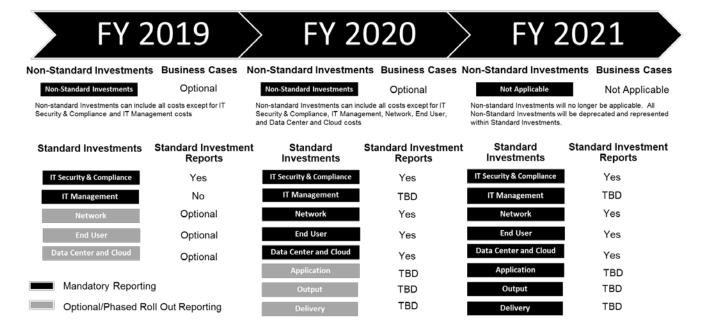
All Investments should work to disaggregate the total investment costs to both IT Cost Pools (financial view) and IT Towers (IT view). Investments may not have costs associated with all IT Cost Pools and IT Towers. The applicable fields should be populated.

**FY 2019 Requirements for IT Cost Pools:** Throughout the FY 2019 cycle, Internal Labor is the only cost pool that will be required. Internal Labor relates to Government FTE costs, which has been reported for years and removed to report as Internal Labor. External Labor, Outside Services and Internal Services should be prioritized as they relate to M-17-22 efforts. Optional and mandatory requirements will remain unchanged during FY 2020 cycle, but this may be adjusted based upon efforts to make this implementation easier.

**FY 2019 Requirements for IT Towers:** IT Security and Compliance IT Tower costs are mandatory for all applicable Investments for the September 2017 submission. For the January 2018 submission, all applicable IT Tower costs (except for Application and Delivery) will be mandatory.

OMB strongly encourages agencies to begin while these fields are optional and work with OMB desk officers on implementation challenges.

# Standard Investments for Part 3 IT Infrastructure, IT Security and IT Management Investments Phased Implementation



**FY 2019 Requirements for Standard IT Investments:** Throughout the FY 2019 cycle, IT Security and Compliance and IT Management are the two mandatory standard Investments. Standard Investments for Network, End User, and Data Center and Cloud are optional. OMB strongly encourages agencies to begin unwinding the costs in existing Non-Standard Investments during FY 2019 and work with OMB desk officers on implementation challenges. These three new Standard IT Investments and the associated Investment Reports will be mandatory in FY 2020 cycle beginning in September 2018.

OMB does not expect that all of the changes identified in this guidance will be made immediately. OMB realizes that changes of this magnitude take time to effectively and properly implement across the Federal government. Rather, this guidance outlines changes that will be implemented over time with the overarching mission of creating a more efficient and collaborative government.

#### **GENERAL**

# 1. Under what authority is this IT Budget - Capital Planning Guidance issued, and how does it relate to A-11 Section 55?

44 U.S.C. § 3602 directs the Administrator to set strategic direction and oversee implementation of agency IT governance activities. As such, <u>Circular A-11 Section 55</u> provides general policy and requirements for Agency IT budget, Investment, and portfolio management, whereas this Guidance includes more detailed information on technical requirements and submissions. This detailed information allows the agency and OMB to review and evaluate each agency's IT spending and to compare IT spending across the Federal government.

# 2. How do I submit annual, quarterly, and other regular updates of IT budget and management information, and when is it due?

The agency's IT budget and management submissions are executed in three components: (1) the Agency IT Portfolio Summary (formerly Exhibit 53) that collects information on all Investments within the IT portfolio; (2) the Major IT Business Cases (formerly Exhibit 300s) for major Investment within Part 1: Investments for Mission Delivery and Part 2: IT Investments for Administrative Services and Support Systems; and (3), and IT Infrastructure, Security, and Management Standard Investment Reports, which correspond with standard Investment reports in Part 3: IT Investments for IT Infrastructure, IT Security, and IT Management. The following table displays the composite budget organization:

Agency IT Portfolio Summary			
Agency IT	Part 1: IT Investments for Mission Delivery		
Investment Portfolio	Part 2: IT Investments for Administrative Services and Support Systems		
Summary	Part 3: IT Investments for IT Infrastructure, IT Security, and IT Management		
	Agency Data Center Spending Summary		
Agency Budget Accounts Summary			
	CIO Evaluation Report		

The IT budget and management requirements have varying reporting frequencies. The following table depicts the frequencies of each:

Budget and Management Requirement	Requirement	Reporting Mechanism	Frequency
Budget	eGov/LoB Contributions Verification	MAX	Annual (August)
Budget	FY 2019 Draft Agency IT Investment Portfolio Summary	Email to Agency Desk Officer	Annual (August)
Budget	FY 2019 Agency IT Portfolio Summary	IT Dashboard	Bi-Annual (September – Request – and January – President's Budget)
Budget	IT Resource Statements	MAX, President's Budget and Congressional Justifications	Bi-Annual (September – Request – and February – President's Budget)
Budget & Management	Major Investment Business Case	IT Dashboard	Bi-Annual (September – Request – and February – President's Budget)
Management	Major Investment Business Case Details	IT Dashboard	Bi-Annual (September, January) Regular Updates Data should be kept updated
Budget & Management	IT Security & Compliance Investment Reports	IT Dashboard	Bi-Annual (September, January)
Budget & Management	Optional: Network Investment Reports	IT Dashboard	Bi-Annual (September, January) Regular Updates Data should be kept updated
Budget & Management	Optional: Data Center and Cloud Investment Reports	IT Dashboard	Bi-Annual (September, January) Regular Updates Data should be kept updated
Budget & Management	Optional: End User Investment Reports	IT Dashboard	Bi-Annual (September, January) Regular Updates Data should be kept updated

## 2.1 Annual Reporting

The following dates satisfy the FY 2019 Capital Planning and Investment Control Requirements:

## • August 21, 2017

o FY 2019 Draft Agency IT Investment Portfolio Summary submission.

## • September 11, 2017

- o FY 2019 Agency IT Portfolio Summary submission (including the Agency IT Investment Portfolio Summary, Agency Data Center Spending Summary, and Agency Budget Accounts Summary):
- FY 2019 IT Resource Statements should be included along with FY 2019 Agency IT Portfolio Summary submission;
- Verification that the required E-Gov/LoB contribution levels are being included in the Agency's budget plans.

## • September 11-15, 2017

- o FY 2019 Major IT Investment Business Case submissions.
- o FY 2019 Standard IT Investment Reports (IT Security & Compliance required)

## • January 2018 (Tentative)

- o Final FY 2019 President's Budget submissions;
- The Certification of "IT Resource Statements" should be included in the Agency's Congressional Justification.

Details and instructions for submitting the verification of eGov/LoB contributions and the Draft Agency IT Investment Portfolio Summary will be forthcoming. All subsequent updates to the Agency IT Investment Portfolio Summary will be submitted to the Federal IT Dashboard (ITDB), or as otherwise directed. The Agency IT capital planning office should coordinate and review all versions/revisions of any section/part of the Agency IT Portfolio and Major IT Business Case with the Agency CIO and CFO prior to submitting the approved version to OMB.

Additional updates to the Agency IT Portfolio Summary, Major IT Investment Business Cases, and Standard Investment Reports may be required after final budget decisions or if the Agency requests supplemental funds that require changes to improve reporting accuracy. Specific instructions and deadlines for submitting updates, corrections, and final submissions will be published outside of this Guidance. If an Agency requests supplemental funds, approves additional funding, or reallocates funding within its authority and these funding changes result in changes to any part of the Agency IT Portfolio Summary, then the Agency should submit a new or revised Agency IT Portfolio Summary as part of their supplemental request.

### 2.2 IT Resource Statements

With reference to the requirements in Circular A-11, Sec. 51.3, CIOs should, in conjunction with their agency's budget submissions, provide the common baseline rating demonstrating the level of CFO/CIO collaboration required to fully implement the Federal IT Acquisitions Reform Act (FITARA) as applicable under existing public law.

- For the Agency IT Portfolio Summary, Agencies are also required to post a copy of these
  certifications, hereby termed their "OMB Budget Justification IT Resource Statement", to the <u>IT</u>
  <u>Resource Statements (BY 2019) MAX submission page</u>. OMB expects that this copy will be
  posted on the same date by which the IT Portfolio is submitted.
- For the Final FY 2019 President's Budget, Agencies should update and include a copy of the final "IT Resource Statement" in the agency's public Congressional Justification materials.

### The IT Resource Statements should include:

a. A statement from the CIO indicating the extent to which the CIO has reviewed and had significant input in approving IT Investments included in this budget request. For example if the CIO has reviewed and approved all the Investments from bureau/component/OpDiv/Mode A, B and C, but not D, then the statement must identify that the CIO reviewed and approved Investments from bureau/component/OpDiv/Mode A, B and C;

- b. A statement from the Chief Financial Officer (CFO) and CIO identifying the extent to which the CIO had a significant role in reviewing planned IT support for major programs and significant increases and decreases in IT resources reflected in this budget;
- c. An update of the CIO's common baseline rating for Element D ("D1. CIO reviews and approves major IT Investment portion of budget request")
  - (1) Incomplete Agency has not started development of a plan describing the changes it will make to ensure that all baseline FITARA responsibilities are in place.
  - (2) Partially Addressed Agency is working to develop a plan describing the changes it will make to ensure that all baseline FITARA responsibilities are in place.
  - (3) Fully Implemented Agency has developed and implemented its plan to ensure that all common baseline FITARA responsibilities are in place; and
- d. The extent to which the CIO can certify the use of incremental development. For example if the CIO can certify that all the Investments from bureau/component/OpDiv/Mode A, B and C, but not D, are using incremental development practices then the statement must identify that the CIO certifies that Investments from bureaus/components/OpDivs/Modes A, B and C are using incremental development practices.

## 2.3 Regular Updates Reporting

- Major and Standard IT Investment updates to the IT Dashboard should be maintained to reflect the most current information available for performance metrics, risks, projects, and/or activities. (see Appendix C for a description of major IT Investments and Standard Investments).
- CIO Evaluation (per 40 U.S.C. § 11315 (c)(2)) should be updated as soon as CIOs have completed their evaluations using the CIO Evaluation Report. There is no mandated reporting frequency; however, OMB does expect at a minimum that these evaluations will occur each time a TechStat occurs, a rebaseline is approved by the Agency head (See M-10-27), when the Business Cases are submitted to OMB in the agency budget request, and when the Business Cases are prepared for the President's Budget release.
- When providing updates to the ITDB, OMB expects that updates are provided within 30 days from the corresponding event (e.g. TechStat sessions, baseline changes, CIO evaluations, status change in projects/activities, status change to the risk information, etc.).

## 3. How is IT spending categorized?

Agencies are required to submit all of their IT budget-related costs to OMB annually. The agency's complete IT Portfolio must be reported for all Investments, regardless of type, including migration-related and funding contributions to IT shared services. The service provider shall report migration-related costs separately to maintain operations for current customers. For the FY 2019 President's Budget submission, IT funding levels reported in the Agency IT Portfolio Summary should be consistent with the agency's budget materials and should be categorized based upon the following three parts:

Category	Description
Part 1. IT Investments for	Report IT Investments that directly support the delivery of the agency's
Mission Delivery	mission. Investments in this part should be listed by the agency-designated
	mission delivery areas. This information should map directly to the
	agency's strategic and annual performance plan. For IT Investments that
	cover more than one mission, report in the mission area with oversight
	over the IT Investment.

Category	Description
Part 2. IT Investments for Administrative Services and Support Systems	Administrative services are comprised of activities that are common across all Agencies and include functional areas such as financial management, human resources, acquisitions, and grants management. Report all Investments for Administrative Services and Support Systems specific to an agency, and IT Investments officially designated as shared services and E-Gov/ Line of Business (LoB). Per OMB M-16-11, officially designated shared service providers (SSPs) include Agencies previously designated by the Department of Treasury's (Treasury) Office of Financial Innovation and Transformation (FIT), the Office of Personnel Management's (OPM) HR Line of Business (HRLoB) as well as any SSPs designated by the General Services Administration's (GSA) Office of Unified Shared Services Management (USSM). Appendix B provides a list of these Investments, SSPs, and E-Gov/LoBs. Agencies must report IT Investments that are contributing towards an SSP or E-Gov/LoB Investment. The SSPs, including those non-designated by USSM, must report IT Investments made in support of the migration of a customer agency as well as IT Investment made to support ongoing operations.
Part 3. IT Investments for IT Infrastructure, IT Security, and IT Management	Report IT Investments for IT goods and services common to all Agencies, such as IT Infrastructure, IT Security, and IT Management. For the FY 2019 submission, Agencies were required to report two standard IT Investments: IT Security and Compliance and IT Management. For the FY 2019 submission, additional standardized Investments are being rolled out for Network, Data Center and Cloud, and End User. Definitions are included in Appendix C. These Investments should be reported at the point of management and thus may be defined at the bureau level and/or by functional components, or at the agency level if the Investments are managed for the enterprise. Consequently, more than one of the same type of standard Investment submitted by Agencies may exist, particularly by federated Agencies, that are managing standard Investments at lower than the enterprise level.

*Note:* Part 4: IT Investments for Grants and Other Non-Federal Organizations for IT are no longer required. While this represented Federal funding appropriated for IT, it was pass-through funding in which there is not agency CIO oversight and authority for the grant funding provided to state, local, and tribal governments as well as non-government entities.

## 4. If I submitted an Agency IT Portfolio Summary last year, how do I revise it this year?

If the agency submitted an Agency IT Portfolio Summary for the FY 2018 Budget, the revised FY 2019 Agency IT Investment Portfolio Summary data must be compliant with the FY 2019 specified formats or it will be rejected. The agency must note change in status for each Investment, as compared to the final FY 2018 President's Budget (May 2017 or most recent update). Changes must be identified and described in columns twelve (12) and thirteen (13) of the Agency IT Investment Portfolio Summary.

It is important that the agency updates its Agency IT Investment Portfolio Summary to reflect current IT Investment data. Note that the PY funding should be updated to reflect the FY 2017 Actuals for the final FY 2019 President's Budget. An OMB Budget Account code for all Funding Sources line items is required for every Investment.

### AGENCY IT INVESTMENT PORTFOLIO SUMMARY

The President's Budget Agency IT Portfolio Summary is a complete report of all IT resources within the agency. Investment costs are to be provided in millions of dollars (\$M). Reporting to three (3) decimal places (precision to thousands of dollars) is recommended, although Agencies may report up to six (6) decimal places (whole dollars). For example, \$4,651,123.756 would be represented as \$4.651123.

## 5. What must I report?

The Agency IT Portfolio Summary includes all IT resources for the IT Investments from all funding sources. This means that for each Investment, the agency must identify the funding source and budgetary resources, including the OMB Budget Account codes, used for the Investment. Agencies should add as many funding source line items as are appropriate for the Investment.

To avoid double-counting or under-counting for E-Gov and/or Multi-agency and/or Intra-agency collaboration Investments and/or Standard IT Infrastructure, IT Security, and IT Management Investments, the total funding source amounts for an Investment must match the Investment line item. To that end, the agency IT Portfolio Summary of the Investment's managing partner should only include funding from its own agency in the "Agency Funding" columns and include funds received from partner Agencies in the "Contributions" columns. Likewise, the partner agency's IT Investment Portfolio Summary should include funding that is being transferred to the managing partner in its own "Agency Funding" columns (using the Investment type: "04-Funding transfer Investments). The Major IT Business Case will include all funding (both from the managing partner's "Agency Funding" as well as the partner agency's contributions).

## 5.1 Budget Account Codes

IT Investment are funded by specific budget accounts assigned to each agency. Agencies should use the following 10-digit number coding system to update or complete their OMB Budget Account identification code information for IT Investment funding sources:

Entry	Description
XXX-xx-xxxx-x	This is the three-digit agency code (See: Appendix C of OMB Circular No.
	<u>A-11</u> ).
xxx-XX-xxxx-x	This is the two-digit bureau code (See: Appendix C of OMB Circular No. A-
	<u>11</u> ).
	Note: The "bureau" code embedded in the OMB account number for a
	funding source might not always refer to a "bureau" as the term is used
	elsewhere.
xxx-xx-XXXX-x	This is a four-digit account code for the OMB budget account, as used by
	the MAX A-11 application where agency budget offices provide budget
	information for the Budget Appendix. (See: Section 79.2 of OMB Circular
	<u>No. A-11</u> ).
xxx-xx-xxxx-X	This is a single -digit Transmittal Code (See: Section 79.2 of OMB Circular
	No. A-11).

### 5.2 TBM IT Cost Pools and IT Towers

In order to increase utility of the data reported in the IT Portfolio Summary and other submissions, OMB is integrating the TBM IT Cost Pools and IT Towers into this year's Guidance. Where Investment spending can be parsed into the IT Cost Pools and Towers, this will provide more granularity and ease the eventual transition to the full TBM model. Agencies will begin unwinding total Investment amounts into TBM IT Cost Pools and IT Towers in order to begin getting more granular data and driving TBM taxonomy adoption. OMB does not expect perfection during FY 2019 submissions. This is being introduced in order to start the process to transition to leveraging TBM data for the CPIC data in the future.

All Investments (Part 1, 2, and 3) shall report IT Cost Pools and IT Tower costs in a phased approach. The expectation is that the sum of the IT Towers categories may equal the investment total, and the sum of the IT Cost Pools categories may equal the investment total. There will be no validation errors built in while agencies work to break costs out in this way. There is not an expectation that all Costs Pools and all IT Tower categories will be applicable for every investment. A policy investment, for instance may be fully comprised of Internal Labor cost pool and IT Management IT Tower.

For Part 1 and Part 2 Investments, the IT Tower fields are available to indicate the applicable costs associated with the IT Towers. OMB is not requiring that IT Tower-related costs be removed from these Part 1 and 2 Investments.

For Part 3 Investments, Agencies will have a mixture of Non-Standard and Standard Infrastructure Investments.

- For Non-Standard Infrastructure Investments, the IT Tower fields are available to indicate the applicable costs associated with the IT Towers.
- For Standard Infrastructure Investments, the corresponding IT Tower fields within the investment
  will likely equate to the total standard Investment costs. In other words, Agencies should report
  costs such that the IT Security and Compliance standard Investment total will be the same as the
  total of the IT Security and Compliance Tower field.

With regards to the TBM IT Cost Pools, agencies may already formulate their IT budget data or obtain execution data that aligns with Budget Object Class (BOC) codes. In that case, agencies may wish to use the table below to begin the alignment between the BOC codes and TBM costs pools and sub pools. Agencies may also need to collect additional data, including three digit BOCs and sub-BOCs (or the equivalent), in order to gain enough granularity to align the IT Cost Pools and BOCs according to their specific use cases. For agencies that do not have IT data that aligns with BOC codes, the total investment costs can be decomposed into the IT Cost Pools using the definitions listed in Appendix E.

IT Cost Pool	Cost Sub-Pool	Budget Object Class (BOC)	Budget Object Class Name
Internal Labor	Expense	11	Personnel Compensation
		12	Personnel Benefits
		13	Benefits for Former Personnel
		40	Grants and Fixed Charges
External Labor	Expense	25	Other Contractual Services
Outside	Consulting	25	Other Contractual Services
Services	Managed	25	Other Contractual Services
	Service		
	Provider		
	Cloud Service	25	Other Contractual Services
	Provider		

IT Cost Dool	Cost Cub Dool	Budget Object	Pudget Object Class Name
IT Cost Pool	Cost Sub-Pool	Class (BOC)	Budget Object Class Name
Hardware	Depreciation/ Amortization	31	Equipment
	Expense	22	Transportation of Things
	Expense	23	Communications, Utilities and Misc Charges
		25	Other Contractual Services
		26	Supplies and Materials
		31	Equipment
	Lease	23	Rent, Communications, and Utilities
	Maintenance	25	Operations & Maintenance of Equipment
	& Support	31	Equipment
Software	Depreciation/	31	Equipment
Software	Amortization	JI	Equipment
	Expense	31	Equipment
	Subscription	31	Equipment
	Maintenance	31	Equipment
	& Support	25	Operations & Maintenance of Equipment
Facilities &	Lease	23	Rent, Communications, and Utilities
Power	Lease	25	Other Contractual Services
10,00	Maintenance	25	Other Contractual Services
	& Support	25	oner confidence services
	Expense	25	Other Contractual Services
	Depreciation/	25	Other Contractual Services
	Amortization		3 4.101
Telecom	Maintenance	23	Rent, Communications, and Utilities
	& Support	-	, , , , , , , , , , , , , , , , , , , ,
	Lease	23	Rent, Communications, and Utilities
	Expense	23	Rent, Communications, and Utilities
	Depreciation/	23	Rent, Communications, and Utilities
	Amortization		
Other	Other	24	Printing and Reproduction
		26	Supplies and Materials
		31	Equipment
		32	Land and Structures
		33	Investment and Loans
		40	Grants and Fixed Charges
		91	Unvouchered
	Training	25	Other Contractual Services
	Travel	21	Travel and Transportation of Persons

# 6. How do I complete the Agency IT Investment Portfolio Summary?

Each Investment identified in the Agency's IT Investment Portfolio Summary must have a Unique Investment Identifier (UII). The UII is the primary key for understanding the different Investments.

6.1 Standard Components in the IT Portfolio

Column/Field	Description		
1	Previous UII [12 digits, required for all legacy Investments]		
	This is the identifier depicting agency code and unique Investment number used		
	to report the Investment in the previous FY 2018 Agency IT Portfolio Summary		
	submission to OMB. Indicating the UII used for a previous submission allows		
	cross-walk and historical analysis spanning FYs. Previous UII is mandatory,		
	with the exception of new Investments. To indicate		
	consolidations/splits/reorganizations, Agencies should provide more than one		
	entry and separate UIIs with commas.		
2	Current UII [12-digit primary key for all Investments]		
	The Current UII includes an agency code and a nine-digit unique identifier.		
	Variable information formerly included in the UII of previous years is not part		
	of the UII primary key.		
	XXX- xxxxxxxxx: The first three digits represent your agency code (see		
	Appendix C of OMB Circular No. A-11).		
	xxx- XXXXXXXXX: The last nine digits serve as the Investment's unique		
	identifier. This identifier should be system-generated and applied at the agency		
	level. It will allow Agencies up to one billion unique identifiers to associate		
	with IT Investments. Once used, the unique identifier must be retired from use		
	for any future new Investment and should remain unchanged for any continuing		
	Investment that is not split, consolidated, or reorganized. If an IT Investment is		
	retired, discontinued, or merged with another IT Investment, the UII persists		
	with that IT Investment.		
3	Shared Services Category [2-digit code] (variable element)		
	00: Code for all Investments other than those coded "24", "36", or "48".		
	24: E-Gov initiatives or an individual agency's participation in one of the E-		
	Gov/LoB initiatives listed in Appendix B.		
	36: Shared Service Providers (SSP) s (and their customers) previously		
	designated by Treasury's FIT and OPM's HRLoB as well as any providers		
	designated by the USSM. Agency contributions to a SSP or a Multi-agency		
	(Inter- or Intra-agency) collaboration should use code 24, not code 36.		
	48: Any Multi-agency (Inter- or Intra-agency) collaboration or an individual		
	agency's participation in one of these initiatives. This includes shared services		
	not officially designated by USSM and excludes E-Gov/LoB initiatives and		
	USSM designated shared services.		
4	Shared Services Identifier [4-digit code]		
	These four digits are applicable for all Investments with a Shared Services		
	Category of 24, 36 or 48. A code will be specifically assigned for all E-		
	Gov/LoB and USSM designated shared services in Appendix B, while		
	Agencies should assign their own four-digit unique codes for Multi-agency		
	initiatives using the "48" shared services category. This code represents the		
	same 4-digit identifier previously provided in the last nine digits of the UII for		
	Investments starting with xxx-99999XXXX.		

Column/Field	Description	
5	Bureau Code [2-digit code] (variable element)	
	The two digits indicate the bureau code of the Investment (see Appendix C of	
	OMB Circular No. A-11). If this is a department-level or an agency-wide	
	activity, use "00" as your bureau code.	
	<i>Note:</i> This field refers to the bureau with management responsibility for the IT	
	Investment, which may differ from the "bureau" code embedded in OMB	
	budget accounts used when providing funding sources.	
6	Part of Agency IT Portfolio Summary [2-digit code] (variable element)	
	These two digits indicate one of the three parts of the Agency IT Portfolio	
	Summary, to which the Investment belongs:	
	01: Part 1. IT Investments for Mission Delivery	
	02: Part 2. IT Investments for Administrative Services and Support Systems	
	03: Part 3. IT Investments for IT Infrastructure, IT Security, and IT	
	Management	
7	Standard IT Infrastructure and Management Category [2-digit code]	
•	These two digits indicate the sub-category of Investments identified as Part 3:	
	IT Investments for IT Infrastructure, IT Security, and IT Management.	
	Agencies must continue to report the two standard Investments introduced last	
	year. IT Security programs should be reflected within an Investment called IT	
	Security and Compliance and use Category 02, and all CIO Function	
	Investments should be reflected within an Investment called IT Management	
	and use Category 03. Three additional standard Investments are being	
	introduced: Network, Data Center and Cloud, and End User. Reporting these	
	three new standard Investments is optional in FY 2019 and will be required in	
	FY 2020. Agencies are encouraged to begin re-aligning Part 3 costs based upon	
	these standard Investments. All other Investments should use Category 01,	
	which will represent Non-Standard Infrastructure Investments. The indicators	
	should represent Standard Investments as follows:	
	01: Not Applicable	
	02: IT Security and Compliance	
	03: IT Management	
	04: Network	
	05: Data Center and Cloud	
	06: End User	
8	Mission Delivery and Management Support Area [2-digit code] (variable	
O	element)	
	These two digits indicate the mission delivery and management support areas.	
	Agencies should assign a unique code for each mission delivery and	
	management support area reported. Agencies shall provide a reference table for	
	mission areas to the ITDB to include:	
	Agency Code [3-digits]	
	Mission Delivery and Management Support Area [2-digit code]	
	• Description [500 characters]	
	Description [200 characters]	

Column/Field	Description
9	Type of Investment [2-digit code] (variable element)
	These two digits indicate the type of Investment being reported as follows:
	01: Major IT Investments
	02: Non-major IT Investments
	03: IT Migration Investment: The portion of a larger asset and for which there is an existing Business Case for the overall asset. The description of the IT Investment should indicate the UII of the major asset Investment of the
	managing partner.  04: Funding Transfer Investments: These are primarily used to indicate the partner contribution to an Investment in another Agency's IT Investment Portfolio Summary. The description of the IT Investment should indicate the UII of the managing partner Investment. Intra-agency collaboration should also use this Investment type.
	05: Standard IT Infrastructure Investments in Part 3: IT Infrastructure, IT Security, IT Management Investments (IT Security and Compliance, IT
	Management, Network, End User, Data Center and Cloud) 06: Non-Standard Infrastructure Investments in Part 3: IT Infrastructure, IT
	Security, IT Management Investments. These investments should report as 01: Not Applicable under the Standard IT Infrastructure and Management Category (Field 8). Because Agencies are transitioning to this TBM-based model but the
	full model will not be available, it is critical that Agencies leverage the structure for elements in infrastructure Investments that do not fit into the previous
	sections. In all instances for these Investments Agencies may downgrade a "Major" Part 3 Investment to "06: Non-Standard Infrastructure Investment"
	provided that they have disaggregated to the greatest extent practical through the use of the other "Standard Investments". Additionally, agencies may not
	have the capacity or the maturity to deliver all of the available Standard Investment reporting identified in the prior sections of this guidance. For those instances in which there is an organization that isn't prepared to report the
	standard Investments, Agencies should consider leveraging the Non-Standard Infrastructure Investment to build up competence and maturity.
10	National Security Systems Identifier [2-digit code]
	These two digits indicate whether the Investment is a National Security System per the Federal Information Security Management Act of 2002 (FISMA), 44 U.S.C. 3542(b)(2) as follows:
	01: Non-National Security System Investment
	02: National Security System Investment
11	Line Item Descriptor [2-digit code] (variable element)
	These two digits identify the nature of the "line item" in the Agency IT
	Portfolio Summary structure. The digits represent the line number in both the
	XML format used for Agencies on the ITDB and the line number in an
	equivalent spreadsheet file (CSV or XLS file), for Agencies not on the ITDB, as follows:
	00: Total Investment title line, structurally the first line for reporting this
	particular Investment
	04: Funding source or appropriation
	09: Any subtotal

Column/Field	Description
12	Change in Investment Status Identifier [2-digit code]
12	This is used when an Investment has a change in status (e.g., downgraded to
	non-major IT Investment, eliminated, retired, consolidated, split) for the current
	budget submission relative to the previous budget cycle. The change of status
	should be indicated with one of the following reasons:
	01: Upgraded from non-major to major IT Investment
	02: Downgraded from major to non-major IT Investment
	03: Split into multiple Investments
	04: Consolidation of Investments
	05: Reorganization
	06: Eliminated by funding
	07: Eliminated by split
	08: Eliminated by consolidation
	09: Eliminated by reorganization
	10: New
	11: No Change in Status
	Note: For any new Standard IT Infrastructure, Security, and Management
	Investment, use Change in Investment Status Identifier 05 (Reorganization).
	Investments that have been split (Change in Investment Status Identifier 3)
	must be included in the Agency IT Portfolio Summary, with new UIIs in the
	Current UII field. Investments that have been consolidated (Change in
	Investment Status Identifier 4) must include their Previous UII in column 1.
13	Agency Description of Change in Investment Status [255 char max]
	This is used when an indicator has been chosen for "Change in Investment
	Status Identifier" in order to provide a description of the rationale for the
	change, which may include impacted UIIs, specific references to legislative
	requirements, or governance board decisions and effective dates.
14	Investment Title
	This is a text field to provide the Investment title. To the extent that they are not
	part of the name used by the agency, other identifiers such as bureaus or other
	numeric codes should not be included as part of an Investment title.
15	Investment Description [255 char max]
	This is a short public-facing description for each Investment. This description
	should explain the purpose of the Investment and what program(s) it supports,
	including the value to the public. The description should be understandable to
	someone who is not an expert of the agency. If the Investment is part of a
	Multi-agency initiative or another Business Case, the agency should describe
	where that Business Case is located in the appropriate agency budget
	submission (e.g., managing partner UII). For example, if the Investment
	represents the agency's participation in an E-Gov or Shared Service initiative,
	the description should state this information and refer to the Current UII of the
16	managing partner's Business Case.
16	FEA BRM Services – Primary service area
	This is the three (3) -digit code that indicates the predominant business function
	served by the Investment (not necessarily the agency's mission/business). BRM
	version 3.1 contains the current mapping codes. [3-digit code]
17	DME PY Agency Funding (PY/2017) [\$M]
	This should indicate FY 2017 amount. See definition of DME in Appendix C.

Column/Field	Description
18	DME PY Contributions (PY/2017) [\$M]
	This should indicate the FY 2017 amount contributed from other Agencies. See
	definition of DME in Appendix C. For Funding Transfer Investments
	(Investment Type "04"), this field should be 0.
19	DME CY Agency Funding (CY/2018) [\$M]
	This should indicate FY 2018 amount. See definition of DME in Appendix C.
20	DME CY Contributions (CY/2018) [\$M]
	This should indicate the FY 2018 amount contributed from other Agencies. See
	definition of DME in Appendix C. For Funding Transfer Investments
	(Investment Type "04"), this field should be 0.
21	DME BY Agency Funding (BY/2019) [\$M]
	This should indicate FY 2019 amount. See definition of DME in Appendix C.
22	DME BY Contributions (BY/2019) [\$M]
	This should indicate the FY 2019 amount contributed from other Agencies. See
	definition of DME in Appendix C. For Funding Transfer Investments
	(Investment Type "04"), this field should be 0.
23	O&M PY Agency Funding (PY/2017) [\$M]
	This should indicate FY 2017 amount. See definition of O&M in Appendix C.
24	O&M PY Contributions (PY/2017) [\$M]
	This should indicate the FY 2017 amount contributed from other Agencies. See
	definition of O&M in Appendix C. For Funding Transfer Investments
	(Investment Type "04"), this field should be 0.
25	O&M CY Agency Funding (CY/2018) [\$M]
	This should indicate FY 2018 amount. See definition of O&M in Appendix C.
26	<b>O&amp;M CY Contributions</b> (CY/2018) [\$M]
	This should indicate the FY 2018 amount contributed from other Agencies. See
	definition of O&M in Appendix C. For Funding Transfer Investments
	(Investment Type "04"), this field should be 0.
27	O&M BY Agency Funding (BY/2019) [\$M]
	This should indicate FY 2019 amount. See definition of O&M in Appendix C.
28	O&M BY Contributions (BY/2019) [\$M]
	This should indicate the FY 2019 amount contributed from other Agencies. See
	definition of O&M in Appendix C. For Funding Transfer Investments
	(Investment Type "04"), this field should be 0.

## 6.2 IT Cost Pools

Columns 29-55 include the IT Cost Pools from the TBM Taxonomy. Definitions are provided in Appendix E. The only cost pool data that is required in the FY 2019 submission year is Total Internal Labor, as that data is related to the FTE costs that have been captured in the CPIC budget submissions for many years. While the TBM definition of Internal Labor includes more than just Government FTE costs, Agencies can simply include these Government FTE costs. Reporting all applicable IT Cost Pools is encouraged for Agencies that can, and OMB acknowledges that Investments will not likely have costs associated with all IT Cost Pools. Funding Transfer Investments (Investment Type "04") are not required to break down costs in this manner.

Column/Field	Description
29	Cost Pool: <b>Total Internal Labor</b> (formerly Government FTE) <b>Cost</b> (PY/2017)
	[\$M]
	This is the total PY cost represented by the number of government FTEs
	associated with the Investment. This includes employee wages, benefits, and
	occupancy expenses, This applies to all Investments; major, non-major, and
	standard IT Infrastructure, IT Security, and IT Management. If an FTE's costs
	are included in the Investment costs for PY, the FTE or portion of the FTE
	should be reported, regardless of the FTE's role in the Investment (e.g.,
	technical, managerial, functional, or governance). FTE cost should reflect the
	fully-loaded cost of government FTEs (as defined by OMB Circular A-76).
	While the definition of Internal Labor includes more than just Government FTE
	costs, Agencies can simply include these Government FTE costs For major IT
	Investments, the total FTE costs reported in this field should match the total
	FTE costs listed on the life cycle cost table in the Major Business Case.
30	Cost Pool: <b>Total Internal Labor</b> (Government FTE) <b>Cost</b> (CY/2018) [\$M]
	This is the total CY cost represented by the number of government FTEs
	associated with the Investment. This includes employee wages, benefits, and
	occupancy expenses, This applies to all Investments: major, non-major, and
	Standard IT Infrastructure, IT Security, and IT Management. If an FTE's costs
	are included in the Investment costs for PY, the FTE or portion of the FTE
	should be reported, regardless of the FTE's role in the Investment (e.g.,
	technical, managerial, functional, or governance). FTE cost should reflect the
	fully-loaded cost of government FTEs (as defined by OMB Circular A-76). For
	major IT Investments, the total FTE costs reported in this field should match the
	total FTE costs listed on the life cycle cost table in the Major Business Case.
	While the definition of Internal Labor includes more than just Government FTE
24	costs, Agencies can simply include these Government FTE costs.
31	Cost Pool: <b>Total Internal Labor</b> (Government FTE) <b>Cost</b> (BY/2019) [\$M]
	This is the total BY cost represented by the number of government FTEs
	associated with the Investment. This includes employee wages, benefits, and
	occupancy expenses, This applies to all Investments: major, non-major, and
	standard IT Infrastructure, Security, and Management. If an FTE's costs are
	included in the Investment costs for BY, the FTE or portion of the FTE should
	be reported, regardless of the FTE's role in the Investment (e.g., technical,
	managerial, functional, or governance). FTE cost should reflect the fully-loaded cost of government FTEs (as defined by OMB Circular A-76). For major IT
	Investments, the total FTE costs reported in this field should match the total
	FTE costs listed on the life cycle cost table in the Major Business Case. While
	the definition of Internal Labor includes more than just Government FTE costs,
	Agencies can simply include these Government FTE costs.
	Agencies can simply include these Government 1-12 costs.

Column/Field	Description
32	Cost Pool: Total External Labor Cost (PY/2017) [\$M] [Optional]
	This is the total PY cost for external labor: contractor fees, travel and expenses,
	associated with this Investment. This applies to all Investments: major, non-
	major, and standard IT Infrastructure, IT Security, and IT Management.
33	Cost Pool: <b>Total External Labor Cost</b> (CY/2018) [\$M] [Optional]
	This is the total CY cost for external labor: contractor fees, travel and expenses,
	associated with this Investment. This applies to all Investments: major, non-
	major, and standard IT Infrastructure, IT Security, and IT Management.
34	Cost Pool: Total External Labor Cost (BY/2019) [\$M] [Optional]
	This is the total BY cost for external labor: contractor fees, travel and expenses,
	associated with this Investment. This applies to all Investments: major, non-
	major, and standard IT Infrastructure, IT Security, and IT Management.
35	Cost Pool: <b>Total Outside Services Cost</b> (PY/2017) [\$M] [Optional]
33	This is the total PY cost for outside services including consulting, managed
	service providers and cloud service providers. Definitions are included in
	Appendix E: TBM Cost Pool and IT Tower definitions. This applies to all
	Investments: major, non-major, and standard IT Infrastructure, IT Security, and
	IT Management.
36	Cost Pool: <b>Total Outside Services Cost</b> (CY/2018) [\$M] [Optional]
30	This is the total CY cost for outside services including consulting, managed
	service providers and cloud service providers. Definitions are included in
	Appendix E: TBM Cost Pool and IT Tower definitions. This applies to all
	Investments: major, non-major, and standard IT Infrastructure, IT Security, and
37	IT Management.  Cost Pool: Total Outside Services Cost (PV/2010) (\$M1 [Ontional])
31	Cost Pool: <b>Total Outside Services Cost</b> (BY/2019) [\$M] [Optional] This is the total BY cost for outside services including consulting, managed
	service providers and cloud service providers. Definitions are included in Appendix E: TBM Cost Pool and IT Tower definitions. This applies to all
	Investments: major, non-major, and standard IT Infrastructure, IT Security, and
	IT Management.
38	· ·
36	Cost Pool: <b>Total Hardware Cost</b> (PY/2017) [\$M] [Optional] This is the total PY cost for hardware including expense, lease, maintenance
	and support, and depreciation and amortization. Definitions are included in
	Appendix E: TBM Cost Pool and IT Tower definitions. This applies to all Investments: major, non-major, and standard IT Infrastructure, IT Security, and
20	IT Management.
39	Cost Pool: <b>Total Hardware Cost</b> (CY/2018) [\$M] [Optional]
	This is the total CY cost for hardware including expense, lease, maintenance
	and support, and depreciation and amortization. Definitions are included in
	Appendix E: TBM Cost Pool and IT Tower definitions. This applies to all
	Investments: major, non-major, and standard IT Infrastructure, IT Security, and
40	IT Management.
40	Cost Pool: <b>Total Hardware Cost</b> (BY/2019) [\$M] [Optional]
	This is the total BY cost for hardware including expense, lease, maintenance
	and support, and depreciation and amortization. Definitions are included in
	Appendix E: TBM Cost Pool and IT Tower definitions. This applies to all
	Investments: major, non-major, and standard IT Infrastructure, IT Security, and
	IT Management.

Column/Field	Description
41	Cost Pool: <b>Total Software Cost</b> (PY/2017) [\$M] [Optional]
	This is the total PY cost for software including expense, subscription,
	maintenance and support, and depreciation and amortization. Definitions are
	included in Appendix E: TBM Cost Pool and IT Tower definitions. This
	applies to all Investments: major, non-major, and standard IT Infrastructure, IT
	Security, and IT Management.
42	Cost Pool: <b>Total Software Cost</b> (CY/2018) [\$M] [Optional]
	This is the total CY cost for software including expense, subscription,
	maintenance and support, and depreciation and amortization. Definitions are
	included in Appendix E: TBM Cost Pool and IT Tower definitions. This
	applies to all Investments: major, non-major, and standard IT Infrastructure, IT
	Security, and IT Management.
43	Cost Pool: <b>Total Software Cost</b> (BY/2019) [\$M] [Optional]
	This is the total BY cost for software including expense, subscription,
	maintenance and support, and depreciation and amortization. Definitions are
	included in Appendix E: TBM Cost Pool and IT Tower definitions. This
	applies to all Investments: major, non-major, and standard IT Infrastructure, IT
	Security, and IT Management.
44	Cost Pool: <b>Total Facilities and Power Cost</b> (PY/2017) [\$M] [Optional]
	This is the total PY cost for facilities and power including expense, lease,
	maintenance and support, and depreciation and amortization. Definitions are
	included in Appendix E: TBM Cost Pool and IT Tower definitions. This
	applies to all Investments: major, non-major, and standard IT Infrastructure, IT
	Security, and IT Management.
45	Cost Pool: <b>Total Facilities and Power Cost</b> (CY/2018) [\$M] [Optional]
73	This is the total CY cost for facilities and power including expense, lease,
	maintenance and support, and depreciation and amortization. Definitions are
	included in Appendix E: TBM Cost Pool and IT Tower definitions. This
	applies to all Investments: major, non-major, and standard IT Infrastructure, IT
	Security, and IT Management.
46	Cost Pool: <b>Total Facilities and Power Cost</b> (BY/2019) [\$M] [Optional]
40	This is the total BY cost for facilities and power including expense, lease,
	maintenance and support, and depreciation and amortization. Definitions are
	included in Appendix E: TBM Cost Pool and IT Tower definitions. This
	applies to all Investments: major, non-major, and standard IT Infrastructure, IT
47	Security, and IT Management.
47	Cost Pool: <b>Total Telecom Cost</b> (PY/2017) [\$M] [Optional]
	This is the total PY cost for telecom including expense, lease, maintenance and
	support, and depreciation and amortization. Definitions are included in
	Appendix E: TBM Cost Pool and IT Tower definitions. This applies to all
	Investments: major, non-major, and standard IT Infrastructure, IT Security, and
40	IT Management.
48	Cost Pool: <b>Total Telecom Cost</b> (CY/2018) [\$M] [Optional]
	This is the total CY cost for telecom including expense, lease, maintenance and
	support, and depreciation and amortization. Definitions are included in
	Appendix E: TBM Cost Pool and IT Tower definitions. This applies to all
	Investments: major, non-major, and standard IT Infrastructure, IT Security, and
	IT Management.

Column/Field	Description
49	Cost Pool: <b>Total Telecom Cost</b> (BY/2019) [\$M] [Optional]
	This is the total BY cost for telecom including expense, lease, maintenance and
	support, and depreciation and amortization. Definitions are included in
	Appendix E: TBM Cost Pool and IT Tower definitions. This applies to all
	Investments: major, non-major, and standard IT Infrastructure, IT Security, and
	IT Management.
50	Cost Pool: <b>Total Other Cost</b> (PY/2017) [\$M] [Optional]
	This is the total other cost for PY including miscellaneous or non-standard
	expenses. Definitions are included in Appendix E: TBM Cost Pool and IT
	Tower definitions. This applies to all Investments: major, non-major, and
	standard IT Infrastructure, IT Security, and IT Management.
51	Cost Pool: <b>Total Other Cost</b> (CY/2018) [\$M] [Optional]
	This is the total other cost for CY including miscellaneous or non-standard
	expenses. Definitions are included in Appendix E: TBM Cost Pool and IT
	Tower definitions. This applies to all Investments: major, non-major, and
	standard IT Infrastructure, IT Security, and IT Management.
52	Cost Pool: <b>Total Other Cost</b> (BY/2019) [\$M] [Optional]
32	This is the total other cost for BY including miscellaneous or non-standard
	expenses. Definitions are included in Appendix E: TBM Cost Pool and IT
	Tower definitions. This applies to all Investments: major, non-major, and
	standard IT Infrastructure, IT Security, and IT Management.
53	Cost Pool: <b>Total Internal Services Cost</b> (PY/2017) [\$M] [Optional]
	This is the total PY internal services cost for shared services charges received
	from other internal shared services groups. Definitions are included in
	Appendix E: TBM Cost Pool and IT Tower definitions. This applies to all
	Investments: major, non-major, and standard IT Infrastructure, IT Security, and
	IT Management.
54	Cost Pool: <b>Total Internal Services Cost</b> (CY/2018) [\$M] [Optional]
J -	This is the total PY internal services cost for shared services charges received
	from other internal shared services groups. Definitions are included in
	Appendix E: TBM Cost Pool and IT Tower definitions. This applies to all
	Investments: major, non-major, and standard IT Infrastructure, IT Security, and
	IT Management.
55	Cost Pool: <b>Total Internal Services Cost</b> (BY/2019) [\$M] [Optional]
	This is the total PY internal services cost for shared services charges received
	from other internal shared services groups. Definitions are included in
	Appendix E: TBM Cost Pool and IT Tower definitions. This applies to all
	Investments: major, non-major, and standard IT Infrastructure, IT Security, and
	IT Management.

## 6.3 IT Towers

Columns 56-85 represent the TBM IT Towers. "IT Towers and sub-Towers are the basic building blocks of services and applications. Examples include compute (e.g., servers, Unix, mainframe), network, application (e.g., app dev, app support and maintenance) and IT management. They are sometimes called domains or functions." Definitions for each are included in Appendix E: TBM Cost Pool and IT Tower Definitions. The Security & Compliance IT Tower is required for submissions in September. For the President's Budget Submission in January, all IT Towers will be required, with the exception of Application and Delivery. Reporting all applicable IT Tower costs is encouraged, and there is acknowledgement that Investments will not likely have costs associated with all IT Towers. Funding Transfer Investments (Investment Type "04") are not required to break down costs in this manner.

Column/Field	Description
56	IT Tower: <b>Total Data Center Cost</b> (PY/2017) [\$M] [Optional in September, Required in January, if applicable]
	This is the total PY data center cost associated with and included in this
	Investment's total cost. This includes enterprise data center and other facilities costs. Definitions are included in Appendix E: TBM Cost Pool and IT Tower
	definitions. For Data Center and Cloud Investments, the expectation is that the sum of Data Center, Compute and Storage in PY will equate to the total PY
	Investment cost. This applies to all Investments: major, non-major, and standard
	IT Infrastructure, IT Security, and IT Management.
57	IT Tower: <b>Total Data Center Cost</b> (CY/2018) [\$M] [Optional in September,
	Required in January, if applicable]
	This is the total CY data center cost associated with and included in this
	Investment's total cost. This includes enterprise data center and other facilities
	costs. Definitions are included in Appendix E: TBM Cost Pool and IT Tower
	definitions. For Data Center and Cloud Investments, the expectation is that the sum of Data Center, Compute and Storage in CY will equate to the total CY
	Investment cost. This applies to all Investments: major, non-major, and standard
	IT Infrastructure, IT Security, and IT Management.
58	IT Tower: <b>Total Data Center Cost</b> (BY/2019) [\$M] [Optional in September,
	Required in January, if applicable]
	This is the total BY data center cost associated with and included in this
	Investment's total cost. This includes enterprise data center and other facilities
	costs. Definitions are included in Appendix E: TBM Cost Pool and IT Tower
	definitions. For Data Center and Cloud Investments, the expectation is that the
	sum of Data Center, Compute and Storage in BY will equate to the total BY
	Investment cost. Additionally, BY Data Center costs associated with non-
	standard Data Center and Cloud Investments, must be added to a standard Data
	Center and Cloud Investments BY Contributions costs and incorporated into the
	relevant Investment report. This applies to all Investments: major, non-major,
	and standard IT Infrastructure, IT Security, and IT Management.

-

<sup>&</sup>lt;sup>2</sup> Technology Business Management Council, TBM Taxonomy Version 2.0, October 21, 2016

Column/Field	Description
59	IT Tower: <b>Total Compute Cost</b> (PY/2017) [\$M] [Optional in September, Required in January, if applicable] This is the total PY compute cost associated with and included in this Investment's total cost. This includes physical and virtual servers, servers running Unix operating systems, IBM AS/400 platform, converged infrastructure that provide compute, storage, and network capabilities in one box, and mainframe computers. Definitions are included in Appendix E: TBM Cost Pool and IT Tower definitions. For Data Center and Cloud Investments, the expectation is that the sum of Data Center, Compute and Storage in PY will
60	equate to the total PY Investment cost. This applies to all Investments: major, non-major, and standard IT Infrastructure, IT Security, and IT Management.  IT Tower: <b>Total Compute Cost</b> (CY/2018) [\$M] [Optional in September, Required in January, if applicable]  This is the total CY compute cost associated with and included in this Investment's total cost. This includes physical and virtual servers, servers
	running Unix operating systems, IBM AS/400 platform, converged infrastructure that provide compute, storage, and network capabilities in one box, and mainframe computers. Definitions are included in Appendix E: TBM Cost Pool and IT Tower definitions. For Data Center and Cloud Investments, the expectation is that the sum of Data Center, Compute and Storage in CY will equate to the total CY Investment cost. This applies to all Investments: major, non-major, and standard IT Infrastructure, IT Security, and IT Management.
61	IT Tower: <b>Total Compute Cost</b> (BY/2019) [\$M] [Optional in September, Required in January, if applicable] This is the total BY compute cost associated with and included in this Investment's total cost. This includes physical and virtual servers, servers running Unix operating systems, IBM AS/400 platform, converged
	infrastructure that provide compute, storage, and network capabilities in one box, and mainframe computers. Definitions are included in Appendix E: TBM Cost Pool and IT Tower definitions. For Data Center and Cloud Investments, the expectation is that the sum of Data Center, Compute and Storage in BY will equate to the total BY Investment cost. This applies to all Investments: major, non-major, and standard IT Infrastructure, IT Security, and IT Management.
62	IT Tower: <b>Total Storage Cost</b> (PY/2017) [\$M] [Optional in September, Required in January, if applicable] This is the total PY storage cost associated with and included in this Investment's total cost. This includes online storage, offline storage,
	mainframe online storage, and mainframe offline storage. Definitions are included in Appendix E: TBM Cost Pool and IT Tower definitions. For Data Center and Cloud Investments, the expectation is that the sum of Data Center, Compute and Storage in PY will equate to the total PY Investment cost. This applies to all Investments: major, non-major, and standard IT Infrastructure, IT Security, and IT Management.
63	IT Tower: <b>Total Storage Cost</b> (CY/2018) [\$M] [Optional in September, Required in January, if applicable] This is the total CY storage cost associated with and included in this Investment's total cost. This includes online storage, offline storage, mainframe online storage, and mainframe offline storage. Definitions are

Column/Field	Description
	included in Appendix E: TBM Cost Pool and IT Tower definitions. For Data Center and Cloud Investments, the expectation is that the sum of Data Center, Compute and Storage in CY will equate to the total CY Investment cost. This applies to all Investments: major, non-major, and standard IT Infrastructure, IT Security, and IT Management.
64	IT Tower: <b>Total Storage Cost</b> (BY/2019) [\$M] [Optional in September, Required in January, if applicable] This is the total BY storage cost associated with and included in this Investment's total cost. This includes online storage, offline storage, mainframe online storage, and mainframe offline storage. Definitions are included in Appendix E: TBM Cost Pool and IT Tower definitions. For Data Center and Cloud Investments the expectation is that the sum of Data Center, Compute and Storage in BY will equate to the total BY Investment cost. This applies to all Investments: major, non-major, and standard IT Infrastructure, IT Security, and IT Management.
65	IT Tower: <b>Total Network Cost</b> (PY/2017) [\$M] [Optional in September, Required in January, if applicable] This is the total PY network cost associated with and included in this Investment's total cost. This includes LAN/WAN, voice, and transport; data network circuits; and associated access facilities and services. Definitions are included in Appendix E: TBM Cost Pool and IT Tower definitions. For the Network standard Investments, the expectation is that the sum of network costs in PY will equate to the total PY Investment cost. This applies to all Investments: major, non-major, and standard IT Infrastructure, IT Security, and IT Management.
66	IT Tower: <b>Total Network Cost</b> (CY/2018) [\$M] [Optional in September, Required in January, if applicable] This is the total CY network cost associated with and included in this Investment's total cost. This includes LAN/WAN, voice and transport; data network circuits and associated access facilities and services. Definitions are included in Appendix E: TBM Cost Pool and IT Tower definitions. For the Network standard Investments, the expectation is that the sum of network costs in CY will equate to the total CY Investment cost. This applies to all Investments: major, non-major, and standard IT Infrastructure, IT Security, and IT Management.
67	IT Tower: <b>Total Network Cost</b> (BY/2019) [\$M] [Optional in September, Required in January, if applicable] This is the total BY network cost associated with and included in this Investment's total cost. This includes LAN/WAN, voice and transport; data network circuits and associated access facilities and services. Definitions are included in Appendix E: TBM Cost Pool and IT Tower definitions. For the Network standard Investments, the expectation is that the sum of network costs in BY will equate to the total BY Investment cost. This applies to all Investments: major, non-major, and standard IT Infrastructure, IT Security, and IT Management.
68	IT Tower: <b>Total Output Cost</b> (PY/2017) [\$M] [Optional in September, Required in January, if applicable] This is the total PY output cost associated with and included in this

Column/Field	Description
	Investment's total cost. This includes central print services. Definitions are
	included in Appendix E: TBM Cost Pool and IT Tower definitions. This applies to all Investments: major, non-major, and standard IT Infrastructure, IT
69	Security, and IT Management.  IT Tower: <b>Total Output Cost</b> (CY/2018) [\$M] [Optional in September,
09	Required in January, if applicable]
	This is the total CY output cost associated with and included in this
	Investment's total cost. This includes central print services. Definitions are
	included in Appendix E: TBM Cost Pool and IT Tower definitions. This
	applies to all Investments: major, non-major, and standard IT Infrastructure, IT
	Security, and IT Management.
70	IT Tower: <b>Total Output Cost</b> (BY/2019) [\$M] [Optional in September,
70	Required in January, if applicable]
	This is the total BY output cost associated with and included in this
	Investment's total cost. This includes central print services. Definitions are
	included in Appendix E: TBM Cost Pool and IT Tower definitions. This
	applies to all Investments: major, non-major, and standard IT Infrastructure, IT
	Security, and IT Management.
71	IT Tower: <b>Total End User Cost</b> (PY/2017) [\$M] [Optional in September,
/1	Required in January, if applicable]
	This is the total PY end user cost associated with and included in this
	Investment's total cost. This includes workspace (workstations), mobile
	devices, end user software, network printers, conferencing and AV equipment,
	IT help desk, and deskside support. Definitions are included in Appendix E:
	TBM Cost Pool and IT Tower definitions. For the End User standard
	Investments, the expectation is that the sum of End User costs in PY will equate
	to the total PY Investment cost. This applies to all Investments: major, non-
	major, and standard IT Infrastructure, IT Security, and IT Management.
72	IT Tower: <b>Total End User Cost</b> (CY/2018) [\$M] [Optional in September,
, –	Required in January, if applicable
	This is the total CY end user cost associated with and included in this
	Investment's total cost. This includes workspace (workstations), mobile
	devices, end user software, network printers, conferencing and AV equipment,
	IT help desk, and deskside support. Definitions are included in Appendix E:
	TBM Cost Pool and IT Tower definitions. For the End User standard
	Investments, the expectation is that the sum of End User costs in CY will equate
	to the total CY Investment cost. This applies to all Investments: major, non-
	major, and standard IT Infrastructure, IT Security, and IT Management.
73	IT Tower: <b>Total End User Cost</b> (BY/2019) [\$M] [Optional in September,
	Required in January, if applicable]
	This is the total BY end user cost associated with and included in this
	Investment's total cost. This includes workspace (workstations), mobile
	devices, end user software, network printers, conferencing and AV equipment,
	IT help desk, and deskside support. Definitions are included in Appendix E:
	TBM Cost Pool and IT Tower definitions. For the End User standard
	Investments, the expectation is that the sum of End User costs in BY will equate
	to the total BY Investment cost. This applies to all Investments: major, non-
	major, and standard IT Infrastructure, IT Security, and IT Management.

Column/Field	Description
74	IT Tower: <b>Total Application Cost</b> (PY/2017) [\$M] [Optional in September and January, if applicable]
	This is the total PY application cost associated with and included in this
	Investment's total cost. This includes application development, support and
	operations, business software, distributed database services, middleware,
	mainframe database services, and mainframe middleware. Definitions are
	included in Appendix E: TBM Cost Pool and IT Tower definitions. This
	applies to all Investments: major, non-major, and standard IT Infrastructure, IT
	Security, and IT Management.
75	IT Tower: <b>Total Application Cost</b> (CY/2018) [\$M] [Optional in September
13	
	and January, if applicable] This is the total DV application past associated with and included in this
	This is the total PY application cost associated with and included in this
	Investment's total cost. This includes application development, support and
	operations, business software, distributed database services, middleware,
	mainframe database services, and mainframe middleware. Definitions are
	included in Appendix E: TBM Cost Pool and IT Tower definitions. This
	applies to all Investments: major, non-major, and standard IT Infrastructure, IT
	Security, and IT Management.
76	IT Tower: <b>Total Application Cost</b> (BY/2019) [\$M] [Optional in September
	and January, if applicable]
	This is the total BY application cost associated with and included in this
	Investment's total cost. This includes application development, support and
	operations, business software, distributed database services, middleware,
	mainframe database services, and mainframe middleware. Definitions are
	included in Appendix E: TBM Cost Pool and IT Tower definitions. This
	applies to all Investments: major, non-major, and standard IT Infrastructure, IT
	Security, and IT Management.
77	IT Tower: Total Delivery Cost (PY/2017) [\$M] [Optional in September and
	January, if applicable]
	This is the total PY delivery cost associated with and included in this
	Investment's total cost. This includes IT service management, project
	management, client management and operations center resources. Definitions
	are included in Appendix E: TBM Cost Pool and IT Tower definitions. This
	applies to all Investments: major, non-major, and standard IT Infrastructure, IT
	Security, and IT Management.
78	IT Tower: <b>Total Delivery Cost</b> (CY/2018) [\$M] [Optional in September and
	January, if applicable]
	This is the total CY delivery cost associated with and included in this
	Investment's total cost. This includes IT service management, project
	management, client management and operations center resources. Definitions
	are included in Appendix E: TBM Cost Pool and IT Tower definitions. This
	applies to all Investments: major, non-major, and standard IT Infrastructure, IT
	Security, and IT Management.
79	IT Tower: <b>Total Delivery Cost</b> (BY/2019) [\$M] [Optional in September and
	January, if applicable]
	This is the total BY delivery cost associated with and included in this
	Investment's total cost. This includes IT service management, project
	management, client management and operations center resources. Definitions
	management, enent management and operations center resources. Definitions

Column/Field	Description
	are included in Appendix E: TBM Cost Pool and IT Tower definitions. This applies to all Investments: major, non-major, and standard IT Infrastructure, IT Security, and IT Management.
80	IT Tower: <b>Total IT Security and Compliance Cost</b> (PY/2017) [\$M] [Required]
	This is the total PY security and compliance cost included in this Investment's total cost. This field replaces the Total Security Cost field in last year's guidance. Definitions are included in Appendix D: List of IT Security
	Capability Definitions. For the IT Security and Compliance standard Investments, the expectation is that the sum of Security and Compliance costs in PY will equate to the total PY Investment cost. This applies to all
	Investments: major, non-major, and standard IT Infrastructure, IT Security, and IT Management.
81	IT Tower: <b>Total IT Security and Compliance Cost</b> (CY/2018) [\$M] [Required]
	This is the total CY security and compliance cost included in this Investment's total cost. This field replaces the Total Security Cost field in last year's guidance. Definitions are included in Appendix D: List of IT Security
	Capability Definitions. For the IT Security and Compliance standard Investments, the expectation is that the sum of Security and Compliance costs
	in PY will equate to the total PY Investment cost. This applies to all Investments: major, non-major, and standard IT Infrastructure, IT Security, and IT Management.
82	IT Tower: <b>Total IT Security and Compliance Cost</b> (BY/2019) [\$M] [Required]
	This is the total BY security and compliance cost included in this Investment's total cost. This field replaces the Total Security Cost field in last year's guidance. Definitions are included in Appendix D: List of IT Security Capability Definitions. For the IT Security and Compliance standard Investments, the expectation is that the sum of Security and Compliance costs
	in PY will equate to the total PY Investment cost. This applies to all Investments: major, non-major, and standard IT Infrastructure, IT Security, and IT Management.
83	IT Tower: <b>Total IT Management Cost</b> (PY/2017) [\$M] [Optional in September, Required in January, if applicable]
	This is the total PY IT Management cost associated with and included in this Investment's total cost. This includes IT management and strategic planning, enterprise architecture, IT finance, and IT vendor management. Definitions are included in Appendix E: TBM Cost Pool and IT Tower definitions. For the IT
	Management standard Investments, the expectation is that the sum of IT Management costs in PY will equate to the total PY Investment cost. This applies to all Investments: major, non-major, and standard IT Infrastructure, IT Security, and IT Management.
84	IT Tower: <b>Total IT Management Cost</b> (CY/2018) [\$M] [Optional in September, Required in January, if applicable]
	This is the total CY IT Management cost associated with and included in this Investment's total cost. This includes IT management and strategic planning, enterprise architecture, IT finance, and IT vendor management. Definitions are

Column/Field	Description
	included in Appendix E: TBM Cost Pool and IT Tower definitions. For the IT
	Management standard Investments, the expectation is that the sum of IT
	Management costs in PY will equate to the total PY Investment cost. This
	applies to all Investments: major, non-major, and standard IT Infrastructure, IT
	Security, and IT Management.
85	IT Tower: <b>Total IT Management Cost</b> (BY/2019) [\$M] [Optional in
	September, Required in January, if applicable]
	This is the total BY IT Management cost associated with and included in this
	Investment's total cost. This includes IT management and strategic planning,
	enterprise architecture, IT finance, and IT vendor management. Definitions are
	included in Appendix E: TBM Cost Pool and IT Tower definitions. For the IT
	Management standard Investments, the expectation is that the sum of IT
	Management costs in PY will equate to the total PY Investment cost. This
	applies to all Investments: major, non-major, and standard IT Infrastructure, IT
	Security, and IT Management.

## 6.4 Standard Components in the IT Portfolio (end of IT Cost Pools and IT Towers), continued

Columns 86-92 correspond to fields collected previously in the IT Portfolio submissions and continued or are fields that have been added and are required for all Investments for the FY 2019 submissions.

Column/Field	Description	
86	Functional/Business Sponsor Name The Functional/Business Sponsor is defined in Appendix C, and provides visibility for Agencies and OMB as to who the sponsor is for each Investment within the IT portfolio.	
87	Functional/Business Sponsor Title Indicate the title of the Functional/Business Sponsor.	
88	<ul> <li>Cloud Computing Alternatives Evaluation [one-digit code]</li> <li>This specifies whether, as of the date of the submission, the Investment, or a component of the Investment, is leveraging, considering, migrating, or posing as a candidate for cloud computing. All Investments should answer this question regardless of the overall life cycle stage of the Investment, as operational Investments should consider cloud computing alternatives during or as a result of an operational analysis. Select one of the following answers: <ol> <li>This Investment or a portion of this Investment is leveraging cloud computing.</li> <li>This Investment is migrating to the cloud.</li> <li>This Investment is considering cloud computing.</li> <li>Cloud computing has NOT been considered.</li> <li>Cloud computing is NOT applicable for any portion of this Investment.</li> <li>Cloud computing has been considered but was not selected.</li> </ol> </li> <li>Note: For Funding Transfer Investments (Investment Type "04"), this field does not need to be completed.</li> </ul>	
89	<b>Data Center ID</b> – The unique identifier (or list of the identifiers) from your agency's data center inventory, which is submitted to OMB on a quarterly basis in conjunction with the Integrated Data Collection (IDC). To be put in contact with your agency's IDC submitters and obtain a list of your agency's correct	

Column/Field	Description
	Data Center IDs, email <a href="mailto:DataPointSupport@omb.eop.gov">Data Center IDs</a> , emailto:Data Center <a href="mailto:Data">Data Center IDs</a> , emailto:Data Center

## AGENCY DATA CENTER SPENDING SUMMARY

## 7. How do I report the Agency Data Center Spending Summary table?

The below table collects the funding levels associated with data centers in order to inform continuous oversight over the DCOI. This is to be completed for costs that the agency incurs for data center assets that the agency owns and operates, or obtains via services (i.e., where the infrastructure is neither owned nor operated by the agency but is procured via a services arrangement). It should include the costs of all data centers (both tiered and non-tiered) as well as the infrastructure used to support Investments in the rest of the Agency IT Portfolio Summary (Parts 1 and 2). Each row is mutually exclusive of the others.

<b>Data Center Cost Category</b>	Total PY (\$M)	Total CY (\$M)
Data Center Labor		
Data Center Software		
Data Center Hardware		
Data Center Electricity		
Data Center Facility		

Column/Field	Definition
<b>Data Center Labor</b>	Data Center Labor costs include all costs of government FTEs (as defined
	by OMB Circular A-76) and contracted personnel associated with the
	operations and maintenance of a data center. If the responsibilities are a
	fraction of a person's or several persons' time, report the portion of each
	individual's salary multiplied by the fraction of their time spent working on
	data center activities.
	<b>In-sourced staff:</b> Labor costs include salary, overtime pay, benefits, and
	"other" employee costs such as job-related travel. Costs for Information
	Security training, however, should be excluded, as should costs associated
	with reductions in workforce, relocations, or retirement.
	Contractor resources: Labor costs include the total spending for contractor
	staff that is supplemental to the agency staff and "operationally" managed by
	the in-house staff.
	For labor associated with outsourced services, spending details by category
	might not be available. In these cases, those costs should be reported under a
	"services" category.
Data Center	Data Center Software costs <u>include</u> server operating systems (both
Software	physical and virtual); virtualization and partitioning software; database and
	data management software; software dedicated to managing and maintaining
	storage systems; middleware; security software; IT management software;
	messaging and collaboration software; and software-related costs linked to
	planning, testing, quality control and quality assurance, and implementing
	disaster recovery.
	Data Center Software costs <u>exclude</u> application software and virtual
D + G +	desktops or VDI.
Data Center	Data Center Hardware costs include processors, storage devices, print
Hardware	devices, tape devices and other peripherals associated with mainframes and
	servers as well as other miscellaneous devices needed to support the
	processing equipment including desktops, laptops, and mobile devices used
	by personnel supporting the data centers.
	Data Center Hardware costs exclude circuit or similar costs needed to
	connect to the network, costs for networking equipment (e.g., routers,

Column/Field	Definition	
	switches, hubs, firewalls, and monitoring equipment), and costs to connect	
	multiple data centers or processors/devices to each other.	
Data Center	Data Center Electricity costs include all electricity used to power data	
Electricity	center operations (e.g., servers, environmental, HVAC, lighting). For small	
	data processing environments, Agencies may estimate Data Center	
	Electricity costs by computing electrical costs per square foot and	
	multiplying by the number of square feet of the data processing environment,	
	or by any other consistent, repeatable, justifiable method.	
Data Center	Data Center Facility costs <u>include</u> :	
Facility	Costs for IT equipment floor space (e.g., raised and no-raised floor space	
	used for IT equipment). This is often calculated as the size of the floor space	
	(square footage) multiplied by the monthly rate for that space $\times$ 12.	
	Costs for office and/or other floor space: This captures the cost for the	
	office space and/or other areas considered part of the data center that is not	
	part of the raised floor space. This is often calculated as the amount of floor	
	space in the data center minus the amount used for IT equipment, multiplied	
	by the monthly rate for that space $\times$ 12.	
	Costs for other facility mechanicals and equipment: These include costs	
	for the Uninterruptible Power Supply (UPS), redundant power supplies, air	
	conditioning/cooling equipment, power distribution equipment, generators,	
	fuel, and cage access control devices.	

#### AGENCY BUDGET ACCOUNTS SUMMARY

#### 8. How do I report the Agency Budget Accounts Summary?

The Agency Budget Accounts Summary provides an orientation of IT funding levels associated with Budget Accounts/Funding Sources listed for each IT Investment in the Agency IT Investment Portfolio Summary. This summary focusing on the Budget Accounts orientation serves as a tool for agency CIOs and CFOs to collaborate and jointly certify the agency's IT submissions. To support FITARA implementation and drive increased CIO authorities, the goal is to increase the IT funding dollar amount that the CIO has direct oversight authority over within each Budget Account.

The Agency Budget Accounts Summary is to be completed at the agency level (NOT at a component organization level or at an individual Investment level) for the PY, CY and the BY. It should include all budget accounts that fund IT across the entire agency, comprehensive of all component level organizations, for agency funding only, not the amounts included in contribution funding columns in the Agency IT Investment Portfolio Summary. While budget account codes are listed within each IT Investment, this table summarizes the total IT funding levels within each account and the CIO's authority for each. For the CIO Oversight Authority column, a dollar amount should be entered depicting the amount within the budget year that the agency CIO (not a component-level CIO) has direct oversight authority over and decision making authority over, within the total IT funding level listed for each budget account. The amounts should include all funding sources (see the definition of Funding Sources in Appendix C) that are spent on IT. The combined agency total funding for each year in this table should be the same as the agency total funding in the IT Investment Portfolio Summary for the same years.

Budget	CIO Oversight	Total Agency	Total Agency	Total Agency
Account	Authority	Funding	Funding	Funding
Code	[BY \$M]	PY 2017	CY 2018	BY 2019

#### CIO EVALUATION REPORT

#### 9. What is the CIO Evaluation?

This report provides CIO numeric evaluation (1-5) for all Part 1 and Part 2 major IT Investments that reflect the CIO's best judgment of the current level of risk for the Investment in terms of its ability to accomplish its goals (per 40 U.S.C. § 11315 (c)(2)). The evaluation could be informed by the following factors, including but not limited to: risk management, requirements management, contractor oversight, historical performance, human capital, and other factors that the CIO deems important to forecasting future success. CIOs should consult with appropriate stakeholders (e.g. Chief Acquisition Officers, chief management officers, program managers, customers, etc.) in making their evaluation. Each evaluation should include a narrative explanation when the numerical rating has changed since the last evaluation and a numeric rating based on the aforementioned factors.

While CIOs have authority and responsibility over the entire IT portfolio, OMB is only requiring CIO evaluations for major IT Investments that relate to Mission and Administrative Services and Support Systems Investments (Part 1 and Part 2 of the Agency IT Portfolio Summary). OMB is not requiring CIO evaluations for Part 3: IT Infrastructure, IT Security, and IT Management Investments as these reflect a new requirement and level of effort for Agencies to re-work their Investment portfolio. Agencies may elect to provide CIO Evaluations for Part 3 Investments at their discretion.

The following factors and supporting examples can be used to inform the CIO Evaluation:

<b>Evaluation Factor</b>	Supporting Examples
Risk Management	<ul> <li>Risks and associated impact are well understood by senior leadership.</li> <li>Risk log is current and complete.</li> <li>Risks are clearly prioritized.</li> <li>Risk response plans are in place to manage risks.</li> <li>Change control is established and communicated to all stakeholders (especially with system and process dependencies).</li> <li>Note: Risk management implies that active risks are being managed and mitigated accordingly. Active risks include, but are not limited to funding cuts and staffing changes.</li> </ul>
Requirements Management	<ul> <li>Product delivery horizons are small in duration and cost.</li> <li>Investment objectives are clear and scope is controlled.</li> <li>Requirements are clear and validated.</li> <li>Stakeholders are actively involved in the requirements process per appropriate methodology.</li> <li>Product backlog is prioritized periodically based on recent release and stakeholder feedback.</li> </ul>
Contractor Oversight	<ul> <li>Acquisition strategy is defined and managed via an Integrated Program/Project Team which includes all the relevant disciplines</li> <li>Agency receives key deliverables and reports, such as current status, and risk logs.</li> <li>Agency is providing appropriate management of contractors such that the government is monitoring, controlling, and mitigating the impact of any adverse contract performance.</li> </ul>
Performance Human Capital	<ul> <li>No significant projected deviations from planned cost, schedule, scope, cost savings/return on Investment, and value of the Investment metrics.</li> <li>Lessons learned and best practices are incorporated and adopted.</li> <li>Qualified management and execution team for the IT Investments and/or</li> </ul>
Transan Capital	contracts supporting the Investment.

<b>Evaluation Factor</b>	Supporting Examples	
	<ul> <li>Low turnover rate and hiring contingency in place.</li> </ul>	
Other	• Other factors that the CIO deems important to forecasting future success.	

The following fields will comprise the CIO Evaluation Report:

Column /Field	Description
1	UII [12-digit primary key for all Investments]
2	CIO Rating
3	CIO Comments

#### MAJOR IT BUSINESS CASE

#### 10. What is the purpose of this guidance?

OMB provides specific policy, procedural, and analytic guidelines for planning, budgeting, acquisition, and management of major IT capital Investments in addition to general guidance issued in <a href="OMB Circular No. A-11">OMB Circular No. A-130</a>.

The Agency IT Portfolio Summary and Major IT Business Cases (including Business Case and Business Case Detail) describe the justification, planning, and implementation of an individual capital asset included in the Agency IT Portfolio Summary and serve as key artifacts of the agency's Enterprise Architecture (EA) and CPIC processes.

Beginning in this FY 2019 cycle, Business Cases are only required for Part 1 and Part 2 major IT Investments. OMB will not be requiring Part 3 Investments to complete Business Cases due to the level of effort required to transition to a new Standard Investment structure. Agencies may elect to submit Business Cases for Part 3 Non-Standard Investments at their discretion.

Together, the Major IT Business Case and Major IT Business Case Details provide the budgetary and management information necessary for sound planning, management, and governance of major IT Investments. These documents help Agencies explicitly align IT Investments with strategic and performance goals, and ultimately provide value to the public by making Investment and management information more transparent. As architecture-driven IT Investments are funded in the "Select" CPIC phase, the Investments move forward into the implementation phase. The system development life cycle processes are then followed and actual outputs, schedule, and operational performance expenditures are tracked against planned numbers using performance-based management processes as part of the CPIC "Control" Phase.

#### 11. How will Agencies manage IT capital assets/Investments?

There are three primary OMB Circulars that describe the complete set of requirements regarding the management of IT resources:

- 1. The <u>Capital Programming Guide</u> of OMB Circular No. A-11 provides guidance on the principles and techniques for effective capital programming.
- 2. OMB Circular No. A-11, Appendix J explains the principles of financing capital asset acquisitions.
- 3. OMB Circular No. A-130 establishes additional requirements for EAs, planning and control of information systems and IT Investments, IT Governance, and performance management.

These requirements include, but are not limited to, the following objectives of the CPIC processes for their portfolio of IT resources:

- Implement the strategies and requirements of and manage the full scope of decisions related to all Agencies' IT described in <u>FITARA</u>, Title VIII Subtitle D of the National Defense Authorization Act (NDAA) for Fiscal Year 2015, Pub. L. No. 113-291.
- Ensure that the planning and management of agency IT resources fully implement the requirements of <a href="OMB Circular No. A-130">OMB Circular No. A-130</a>, "Management of Federal Information Resources."
- Ensure that covered Agencies shall continue to provide information to the ITDB, as detailed within this guidance, which is issued annually in conjunction with the release of OMB Circular A-11. As a part of that guidance, agency engagements including PortfolioStat, FedStat, OMB and/or agency-led TechStat reviews, and Desk Officer Reviews will be used to meet FITARA requirements. Per OMB M-15-14:
  - o TechStat Sessions A TechStat is a face-to-face, evidence-based accountability review of an IT program with agency leadership. TechStat sessions are a tool for getting ahead of

critical problems in an Investment, turning around underperforming Investments, or terminating Investments if appropriate. For all agency-led TechStat reviews of Investments, the agency shall contact <a href="mailto:ofcio@omb.eop.gov">ofcio@omb.eop.gov</a> with the subject line, "[Agency Acronym] TechStat Notification," at least two weeks ahead of the TechStat session. Agencies shall follow the agency's TechStat policy and procedures based on the CIO.gov <a href="mailto:TechStat Toolkit">TechStat Toolkit</a> when managing TechStat sessions. Agencies shall report the outcomes and outputs of all TechStat sessions quarterly, to include a root cause analysis of performance issues, corrective action plans which address these causes, and a timeline for implementing the corrective actions. More detailed reporting guidance is included in the quarterly IDC instructions.

- Evaluate and select capital assets that will support core mission functions performed by the
  Federal Government and that demonstrate projected returns on Investment that are clearly equal
  to or better than alternative uses of available public resources. Specifically for IT, the Investments
  should be informed by and should address performance gaps and goals identified in an agency's
  strategic plan, annual performance plan, and EA implementation Roadmap and IT asset
  inventory.
- Initiate improvement to existing assets or acquisition of new assets only after considering alternative governmental source or private sector solutions. Agencies shall maintain an up-to-date comprehensive inventory of all IT systems, IT hardware and software assets at the agency, bureau and program levels that includes details on the product, vendor, and version types.
- Assign an agency functional/business sponsor (separate from the PM) for each Investment who is
  responsible for the program or function supported or implemented by the Investment. The
  sponsor is responsible for expressing the value of, ensuring successful implementation of, and
  providing accurate and timely data for the IT Investment to the agency CIO and OMB. Each
  major and non-major IT Investment listed in Agency IT Portfolio Summary must include the
  name of the functional/business sponsor name and title.
- Encourage iterative (e.g. agile) development whenever possible to ensure that solutions are
  delivered using an iterative approach through close collaboration with product owners and
  business sponsors who are embedded in iterative (e.g. agile) teams which allows for frequent
  reassessment in an incremental manner by implementing IT reforms based upon current guidance
  and best practices such as U.S. Digital Service Playbook, <u>TechFAR</u>, modular development
  guidance, and Investment guidance.
- Encourage iterative (e.g. agile) development and digitalization where ever possible. Digitalization is an alternative delivery method to automation. "digitalization" is purposely and deliberately differentiated from "automation," a process which has been underway for decades.
  - O Automation can be characterized as the use of information technology to speed up existing business processes and interactions, and often can bring significant computing power to assist in performing tasks which would otherwise require excessive amounts of labor and resources. Examples of automation include payroll processing, performing bookkeeping and financial calculations, and even first and second generation web forms that largely mirror the paper forms and business practices upon which they were originally based.
  - O Digitalization is fundamentally different from automation in that one of its core premises is to prioritize customer experience. Another core premise of automation is that the power of information technology and the use of user and ecosystem interaction data can, and should be harnessed to redefine, optimize, and personalize the experiences by which Agencies interact both internally and externally. Quite often, digitalization harnesses newer forms of technology (such as mobile, sensors, social media, metadata, shared services, etc.) to deliver a differentiated and personalized end-user experience.

- Structure major planning and acquisition into useful segments with a narrow scope and brief duration. These segments should make adequate use of competition and appropriately allocate risk between the Federal Government and the contractor. The agency CIO must approve or define the cost, schedule, and performance goals for major acquisitions, and the agency's CFO must evaluate the proposed cost goals.
- Based on the agency Information Resources Management (IRM) Strategic Plan, agency leadership will ensure a continuous linkage between Federal, agency, and bureau EAs, demonstrating such consistency through alignment with the agency's Enterprise Roadmap and target architecture, compliance with agency business requirements and standards, as well as identification of milestones, as defined in the agency's EA transition strategy.
- Institute performance measures and management processes to monitor and compare actual performance to planned results. Each methodology should have a set of measures that are consistent, appropriate, and tailored to that methodology.
- Achieve, on average, 90 percent of agency cost, schedule, and performance goals for major acquisitions, per requirements of <u>Federal Acquisition Streamlining Act of 1994 (FASA, Title V)</u>. Through the TechStat process and as part of the Clinger-Cohen Act responsibility, Agency Heads should review major acquisitions that have not achieved 90 percent of the goals to determine whether there is a continuing need and what corrective action, including termination, should be taken.
- Ensure that Agencies' financial management systems conform to the requirements of <a href="OMB Circular No. A-123">OMB Circular No. A-123</a>, <a href="Appendix D">Appendix D</a> (formerly OMB Circular A-127).
- Conduct post-implementation or post-occupancy reviews of capital programming and acquisition processes and projects to validate estimated costs and benefits and to document effective management practices (e.g., lessons learned) for broader use.
- Establish oversight mechanisms that require periodic review of operational capital assets to determine how mission requirements might have changed and whether the asset continues to fulfill ongoing and anticipated mission requirements, deliver intended benefits to the agency and customers, and meet user requirements.
- Develop, maintain, and submit within five business days (upon OMB request) the following Investment artifacts for all major IT Investments, as applicable:
  - o Risk management plan and risk register
  - o Investment charter, including IPT
  - o Acquisition Strategy
  - o Investment-level alternative analysis and benefit-cost analysis
  - o Release Plan with budget baseline\*
  - Product Backlog\*
  - o Sprint Plan with backlog and burn down chart\*
  - o Operational analyses (for operational and mixed life cycle systems)
  - o Post implementation review results (Investment level or project-specific)
  - o Documentation of Investment re-baseline management approval(s)
  - O Documentation/justification of an Investment's elimination due to funding, consolidation, reorganization, or split

\*Release plan, Product backlog and sprint plans are project level and not IT Investment level specific. These are required only for software development projects listed under major IT Investments and only for those being managed using iterative (e.g. agile) methodology.

*Note*: Specific artifacts standard Part 3: IT Infrastructure, IT Security and Management Investments have not been specified.

#### 12. What other requirements does the Major IT Business Case Detail fulfill?

The Major IT Business Case Detail is designed to coordinate OMB's collection of agency information for its reports to Congress, as required by the <u>Federal Acquisition Streamlining Act of 1994 (FASA, Title V)</u> and <u>Clinger-Cohen Act of 1996</u>. The Major IT Business Case should demonstrate support for the mission statements, long-term goals and objectives, and annual performance plans developed pursuant to the <u>Government Performance and Results Act – Modernization Act (GPRA-MA) of 2010</u>. Major IT Business Case Detail on Major IT Investments establishes reporting requirements through the ITDB to ensure the proper execution of those Investments against the established performance plans.

## 13. What must I report in the Major IT Business Case and Major IT Business Case Detail, and when?

The policy and budget justification principles in the Major IT Business Case and Major IT Business Case Details apply to all Agencies of the Executive Branch of the Federal Government that are subject to Executive Branch review (see Clinger-Cohen Act of 1996). Section 25 of OMB Circular No. A-11 details this authority to collect and review Business Cases for major IT Investments.

All information necessary to complete the Major IT Business Case and Major IT Business Case Detail should already exist as part of the agency's overall capital planning activities and within project- and program-specific documentation. The materials used to populate Major IT Business Case and Major IT Business Case Detail should be readily available to OMB upon request.

Additional information on the submission process will be posted on the <u>OMB MAX Community IDC</u> <u>page</u>. As always, pre-decisional, IT security-sensitive, and procurement-sensitive information will not be displayed to the public.

All software development projects must produce usable functionality at intervals of no more than six months. Projects that do not involve software development are not required to leverage iterative/agile methodologies. All projects within Investments are required to use modular development principles. All major software development projects within Investments are required to incorporate contract terms that require the use of modular/iterative (e.g. agile) development principles.

Major IT Business Case Details on major IT Investments shall establish cost, schedule, and performance targets for PY and CY. Furthermore, periodic performance metrics updates for ongoing operations will vary according to the nature of the metric, as indicated in Table C1.A.

# 14. How will Multi-agency Collaboration and Intra-agency Shared Services Investments be captured in the Major IT Business Case and Major IT Business Case Detail?

The managing partners (lead agency that provides services or coordination services to other Agencies or other units within their agency) will take the lead in completing and submitting the Multi-agency collaboration or Intra-agency shared services Major IT Business Case and Major IT Business Case Detail, managing it through the managing partner's capital programming and budget process. The managing partner for Multi-agency or Intra-agency collaboration Investments is also responsible for ensuring that the Investment is included in the their Agency IT Portfolio Summary. It should include all necessary information from the partner agencies (customers who receive services from the managing partners) and should have been approved by all necessary partner organizations through the appropriate governance process.

Specifically, the tracking of partner agency funding, and related capital assets (e.g., migration Investments, Centers of Excellence, Shared Service Providers, supporting components) for Government-wide E-Gov and Line of Business Investments will be captured via the <a href="Maintenance-of-

Shared Service Providers (SSP)s are required to submit Major IT Business Cases using the UIIs listed in

Appendix B. Agencies with significant Investments in financial management, human resources, grants, or acquisitions systems, and/or services that would either provide new or modify existing capabilities to be used government-wide or that would duplicate those already available are required to submit a Major IT Business Case. To help guide OMB funding determinations, the General Services Administration's Unified Shared Services Management (USSM) Office will provide recommendations to OMB on whether customer and provider strategies align with the government-wide shared service approach. When an agency selects a USSM designated Shared Service Provider for migration, the lead in completing and submitting the Major IT Business Case will switch from the customer to the provider. The provider is responsible for coordinating with the customer to provide the total cost of migration. The customer agency will still include this Investment in their Agency IT Portfolio Summary and reference the Current UII of the provider agency in the "Investment Description" field.

During the development of the shared services Major IT Business Case and Major IT Business Case Detail, Agencies are encouraged to utilize the <u>USSM</u> M3 Playbook. The M3 Playbook was created using leading practices and lessons learned from previous migration efforts to increase the likelihood of successful migrations. The USSM will monitor Investments to ensure Agencies are following the disciplined processes outlined in the M3 Playbook and assess project risk in partnership with OMB. Agencies are encouraged to submit the documentation identified in the M3 Playbook for each phase of the Investment for review. High risk Investments, as identified by the USSM in partnership with OMB, will be required to receive approval from OMB prior to advancing to the next phase as identified in the M3 Playbook. OMB may require additional information related to these Investments and will work with the customer and provider Agencies to coordinate data requests.

Partner Agencies should reference the name and Current UII of the Multi-agency/Intra-agency shared services Investment in the "Investment Description" field of their own partner Agency IT Portfolio Summary. Partner agencies should also ensure their activities and participation are included in the appropriate sections of the Multi-agency major IT Business Case. The entire Life Cycle Cost total for the Investment, including funds provided by partner Agencies, should be included in the Multi-agency Collaboration or Intra-agency Shared Services Investments Business Case.

Investments that provide a service to other agencies but do not receive contributions from partner Agencies should be reported as Multi-agency Collaboration Investments. Investments for Multi-agency collaboration, shared services, and/or LoBs will be reflected in the managing partner's annual Enterprise Roadmap submission to OMB.

Managing partners that provide Multi-agency services should ensure that funding is prioritized to accommodate building and obtaining approval of a shared architecture. Approval should be obtained through a working governance model that includes partner Agencies, customers, and OMB.

OMB may require additional information from partner agencies related to the Multi-agency collaboration Major IT Investments. When necessary, OMB will work with the managing partners to coordinate data requests.

#### 16. How will OMB use the Major IT Business Cases?

The Major IT Business Case is one component of the agency's total budget justification (see Section 51.2 of OMB Circular No. A-11). OMB uses data reported in the Major IT Business Case to make quantitative decisions about budgetary resources consistent with the Administration's program priorities as well as qualitative assessments about whether the agency's programming processes are consistent with OMB policies and guidance. OMB may request additional supporting information from Agencies as necessary.

#### 17. What fields are included and how do I complete the Major IT Business Case?

Each Investment identified in the Major IT Business Case must have a UII. The Major IT Business Case captures data on the strategic relevance, planning, budgeting, and technical capability for agency major IT

Investments. Section A refers to the Investment UII's 12-digit coding. Section B includes additional fields concerning how the Investment relates to and supports the agency mission, its cost effectiveness, and a description of leadership. Section C includes fields relevant to Investment past, current, and out-year budgeting. Section D concerns Investment current and planned contract acquisition strategy. Section E includes fields for capturing Systems data for Administrative Services and Support Systems IT Investments. Agencies should complete relevant sections based on the type of Major IT Investment as described in that chart in Section 3: How is IT Spending Categorized?

The following are the sections of the Major IT Business Case:

Section A: General Information		
Column /Field	Description	
1	Investment Name	
2	UII [12-digit primary key for all Investments]	

	Section B: Investment Detail
Column /Field	Description
1	Briefly describe the Investment's purpose, goals, and current and/or anticipated benefits (quantitative and/or qualitative). Include the Investment's specific contribution to mission delivery or agency management support functions and identify key customers, stakeholders, and other beneficiaries. [2500 char]
2	Provide at least one agency Strategic objective code (A-11 Section 230) and/or agency Priority Goal code (A-11 Section 250) that this Investment aligns to on performance.gov. If this Investment aligns to more than one agency strategic objective code and/or agency Priority goal code list all that apply. If your agency does not report to performance.gov please use "0". You may locate the full list of current agency Strategic objective codes by downloading the spreadsheet available on performance.gov. [5 digits] This is required for Agency IT Portfolio Summary Part 1 and Part 2 Investments, not for Part 3 Investments.  Briefly describe the Investment's return on Investment, including benefits (internal and
3	external to the government), and outcomes achieved or planned. The planned performance measures in table C.1.A should map to the Investment's planned outcomes and benefits as described in this section. [2500 char]
4	Provide specific requirements for this Investment (i.e. legislative mandates, outstanding audit findings or material weakness, Presidential Directive) and how this Investment will meet the requirement. Additionally, provide any applicable URLs to associated requirements. [2500 char]
5	Identify the foremost program supported by this Investment, using the Program Code in the Federal Program Inventory Reference Table. If this Investment does not primarily support a single program (e.g. provides Department-wide infrastructure, or supports multiple programs evenly), enter "No Primary Program". [XXX-XXX or "000-000" for "No Primary Program"]
6	If this Investment eliminates or reduces another major or non-major IT Investment(s), please list the Investment(s) and their status as represented below. (Eliminated or reduced Investments should be listed until removed from the Agency's IT Investment Portfolio Summary. Most eliminated Investments should remain in the Agency's IT Investment Portfolio Summary for two years.)  • Investment UII(s) [12-digit UII]  • To Be Status [to be eliminated/to be reduced]

Does the Investment include a shared service (intra- or Inter-agency (current and/or planned)?   Yes/No		Section B: Investment Detail		
Does the Investment include a shared service (intra- or Inter-agency (current and/or planned)? [Yes/No]		Description		
Ccurrent and/or planned)? [Yes/No]	/Field			
Are all systems in this Investment PIV-enabled systems (per HSPD-12 and OMB Memorandum M-11-1)? [Yes/No]  Public URL(s): Provide any public facing URLs associated with this Investment, including APIs (if applicable). List as many URLs as apply, https://  Paperwork Reduction Act OMB Control Number(s): If systems contained in this Investment collect data from the public, please identify the OMB Control Numbers which authorize that data collection as per the Paperwork Reduction Act. Use Reginfo at the following link to identify information collection requests and OMB control numbers. Agencies can work with their Records Officers to determine the applicability. [Optional]  PM Name: Provide the name of the Investment-level project/program manager. [250 char]  PM Email: Provide the e-mail address of the Investment-level project/program manager. [250 char]  PM Qualifications  The qualification/experience level of the PM (per OMB M-04-19).  Select one of the following: FAC-P/PM(DAWIA-3) – Senior FAC-P/PM(DAWIA-2) – Mid-Level FAC-P/PM(DAWIA-1) – Entry Level Other certification with 4 or more years of PM experience (within the last five years) Other certification with between 2 and 4 years of PM experience (within the last five years) Other certification, but with 4 or more years of PM experience (within the last five years) No certification, but with 4 or more years of PM experience (within the last five years) No certification, but with between 2 and 4 years of PM experience (within the last five years)	7	· · · · · · · · · · · · · · · · · · ·		
and OMB Memorandum M-11-11)? [Yes/No]  Public URL(s): Provide any public facing URLs associated with this Investment, including APIs (if applicable). List as many URLs as apply, https://  Paperwork Reduction Act OMB Control Number(s): If systems contained in this Investment collect data from the public, please identify the OMB Control Numbers which authorize that data collection as per the Paperwork Reduction Act. Use Reginfo at the following link to identify information collection requests and OMB control numbers. Agencies can work with their Records Officers to determine the applicability. [Optional]  PM Name: Provide the name of the Investment-level project/program manager. [250 char]  PM Email: Provide the e-mail address of the Investment-level project/program manager. [250 char]  PM Qualifications  The qualification/experience level of the PM (per OMB M-04-19).  Select one of the following:  FAC-P/PM(DAWIA-3) – Senior  FAC-P/PM(DAWIA-3) – Senior  FAC-P/PM(DAWIA-1) – Entry Level  Other certification with 4 or more years of PM experience (within the last five years)  Other certification with between 2 and 4 years of PM experience (within the last five years)  Other certification, but with 4 or more years of PM experience (within the last five years)  No certification, but with 4 or more years of PM experience (within the last five years)  No certification, but with between 2 and 4 years of PM experience (within the last five years)				
Public URL(s): Provide any public facing URLs associated with this Investment, including APIs (if applicable). List as many URLs as apply, https://   Paperwork Reduction Act OMB Control Number(s): If systems contained in this Investment collect data from the public, please identify the OMB Control Numbers which authorize that data collection as per the Paperwork Reduction Act. Use Reginfo at the following link to identify information collection requests and OMB control numbers. Agencies can work with their Records Officers to determine the applicability. [Optional]   PM Name: Provide the name of the Investment-level project/program manager. [250 char]   PM Email: Provide the e-mail address of the Investment-level project/program manager. [250 char]   PM Qualifications   PM Qualifications   The qualification/experience level of the PM (per OMB M-04-19).   Select one of the following:   FAC-P/PM(DAWIA-3) - Senior   FAC-P/PM(DAWIA-3) - Senior   FAC-P/PM(DAWIA-1) - Entry Level   Other certification with 4 or more years of PM experience (within the last five years)   Other certification with less than two years of PM experience (within the last five years)   No certification, but with 4 or more years of PM experience (within the last five years)   No certification, but with between 2 and 4 years of PM experience (within the last five years)	8			
APIs (if applicable). List as many URLs as apply, https://  Paperwork Reduction Act OMB Control Number(s): If systems contained in this Investment collect data from the public, please identify the OMB Control Numbers which authorize that data collection as per the Paperwork Reduction Act. Use Reginfo at the following link to identify information collection requests and OMB control numbers. Agencies can work with their Records Officers to determine the applicability. [Optional]  PM Name: Provide the name of the Investment-level project/program manager. [250 char]  PM Email: Provide the e-mail address of the Investment-level project/program manager. [250 char]  PM Qualifications  The qualification/experience level of the PM (per OMB M-04-19).  Select one of the following: FAC-P/PM(DAWIA-3) – Senior FAC-P/PM(DAWIA-2) – Mid-Level FAC-P/PM(DAWIA-1) – Entry Level Other certification with 4 or more years of PM experience (within the last five years) Other certification with between 2 and 4 years of PM experience (within the last five years) No certification, but with 4 or more years of PM experience (within the last five years) No certification, but with 4 or more years of PM experience (within the last five years)				
Paperwork Reduction Act OMB Control Number(s): If systems contained in this Investment collect data from the public, please identify the OMB Control Numbers which authorize that data collection as per the Paperwork Reduction Act. Use Reginfo at the following link to identify information collection requests and OMB control numbers. Agencies can work with their Records Officers to determine the applicability. [Optional]  PM Name: Provide the name of the Investment-level project/program manager. [250 char]  PM Email: Provide the e-mail address of the Investment-level project/program manager. [250 char]  PM Qualifications  PM Qualifications  The qualification/experience level of the PM (per OMB M-04-19).  Select one of the following: FAC-P/PM(DAWIA-3) – Senior FAC-P/PM(DAWIA-2) – Mid-Level FAC-P/PM(DAWIA-1) – Entry Level Other certification with 4 or more years of PM experience (within the last five years)  Other certification with less than two years of PM experience (within the last five years)  No certification, but with 4 or more years of PM experience (within the last five years)  No certification, but with 4 or more years of PM experience (within the last five years)  No certification, but with between 2 and 4 years of PM experience (within the last five years)	9			
Investment collect data from the public, please identify the OMB Control Numbers which authorize that data collection as per the Paperwork Reduction Act. Use Reginfo at the following link to identify information collection requests and OMB control numbers. Agencies can work with their Records Officers to determine the applicability. [Optional]  PM Name: Provide the name of the Investment-level project/program manager. [250 char]  PM Email: Provide the e-mail address of the Investment-level project/program manager. [250 char]  PM Qualifications  The qualification/experience level of the PM (per OMB M-04-19). Select one of the following: FAC-P/PM(DAWIA-3) – Senior FAC-P/PM(DAWIA-2) – Mid-Level FAC-P/PM(DAWIA-1) – Entry Level Other certification with 4 or more years of PM experience (within the last five years) Other certification with between 2 and 4 years of PM experience (within the last five years) Other certification, but with 4 or more years of PM experience (within the last five years) No certification, but with 4 or more years of PM experience (within the last five years) No certification, but with between 2 and 4 years of PM experience (within the last five years)				
authorize that data collection as per the Paperwork Reduction Act. Use Reginfo at the following link to identify information collection requests and OMB control numbers. Agencies can work with their Records Officers to determine the applicability. [Optional]  PM Name: Provide the name of the Investment-level project/program manager. [250 char]  PM Email: Provide the e-mail address of the Investment-level project/program manager. [250 char]  PM Qualifications  The qualification/experience level of the PM (per OMB M-04-19).  Select one of the following: FAC-P/PM(DAWIA-3) – Senior FAC-P/PM(DAWIA-2) – Mid-Level FAC-P/PM(DAWIA-1) – Entry Level Other certification with 4 or more years of PM experience (within the last five years) Other certification with between 2 and 4 years of PM experience (within the last five years) Other certification with less than two years of PM experience (within the last five years) No certification, but with 4 or more years of PM experience (within the last five years) No certification, but with 4 or more years of PM experience (within the last five years) No certification, but with between 2 and 4 years of PM experience (within the last five years)	10	* ' ' ' ' ' ' ' ' ' ' ' ' ' ' ' ' ' ' '		
following link to identify information collection requests and OMB control numbers. Agencies can work with their Records Officers to determine the applicability. [Optional]  PM Name: Provide the name of the Investment-level project/program manager. [250 char]  PM Email: Provide the e-mail address of the Investment-level project/program manager. [250 char]  PM Qualifications  The qualification/experience level of the PM (per OMB M-04-19).  Select one of the following:  FAC-P/PM(DAWIA-3) – Senior  FAC-P/PM(DAWIA-2) – Mid-Level  FAC-P/PM(DAWIA-1) – Entry Level  Other certification with 4 or more years of PM experience (within the last five years)  Other certification with between 2 and 4 years of PM experience (within the last five years)  Other certification with less than two years of PM experience (within the last five years)  No certification, but with 4 or more years of PM experience (within the last five years)  No certification, but with 4 or more years of PM experience (within the last five years)  No certification, but with between 2 and 4 years of PM experience (within the last five years)				
Agencies can work with their Records Officers to determine the applicability. [Optional]  PM Name: Provide the name of the Investment-level project/program manager. [250 char]  PM Email: Provide the e-mail address of the Investment-level project/program manager. [250 char]  PM Qualifications  The qualification/experience level of the PM (per OMB M-04-19). Select one of the following: FAC-P/PM(DAWIA-3) – Senior FAC-P/PM(DAWIA-2) – Mid-Level FAC-P/PM(DAWIA-1) – Entry Level Other certification with 4 or more years of PM experience (within the last five years) Other certification with between 2 and 4 years of PM experience (within the last five years) Other certification with less than two years of PM experience (within the last five years) No certification, but with 4 or more years of PM experience (within the last five years) No certification, but with 4 or more years of PM experience (within the last five years) No certification, but with 4 or more years of PM experience (within the last five years)				
PM Name: Provide the name of the Investment-level project/program manager. [250 char]  PM Email: Provide the e-mail address of the Investment-level project/program manager. [250 char]  PM Qualifications  The qualification/experience level of the PM (per OMB M-04-19).  Select one of the following: FAC-P/PM(DAWIA-3) – Senior FAC-P/PM(DAWIA-2) – Mid-Level FAC-P/PM(DAWIA-1) – Entry Level Other certification with 4 or more years of PM experience (within the last five years) Other certification with between 2 and 4 years of PM experience (within the last five years) Other certification with less than two years of PM experience (within the last five years) No certification, but with 4 or more years of PM experience (within the last five years) No certification, but with 4 or more years of PM experience (within the last five years) No certification, but with between 2 and 4 years of PM experience (within the last five years)				
PM Email: Provide the e-mail address of the Investment-level project/program manager. [250 char]  PM Qualifications  • The qualification/experience level of the PM (per OMB M-04-19).  • Select one of the following: • FAC-P/PM(DAWIA-3) – Senior • FAC-P/PM(DAWIA-2) – Mid-Level • FAC-P/PM(DAWIA-1) – Entry Level • Other certification with 4 or more years of PM experience (within the last five years) • Other certification with between 2 and 4 years of PM experience (within the last five years) • Other certification with less than two years of PM experience (within the last five years) • No certification, but with 4 or more years of PM experience (within the last five years) • No certification, but with 4 or more years of PM experience (within the last five years) • No certification, but with between 2 and 4 years of PM experience (within the last five years)				
PM Qualifications  The qualification/experience level of the PM (per OMB M-04-19).  Select one of the following:  FAC-P/PM(DAWIA-3) – Senior  FAC-P/PM(DAWIA-2) – Mid-Level  FAC-P/PM(DAWIA-1) – Entry Level  Other certification with 4 or more years of PM experience (within the last five years)  Other certification with between 2 and 4 years of PM experience (within the last five years)  Other certification with less than two years of PM experience (within the last five years)  No certification, but with 4 or more years of PM experience (within the last five years)  No certification, but with 4 or more years of PM experience (within the last five years)  No certification, but with between 2 and 4 years of PM experience (within the last five years)	11	1 141 (Value: 1 Tovide the name of the investment-level project/program manager. [250 char]		
PM Qualifications  The qualification/experience level of the PM (per OMB M-04-19).  Select one of the following: FAC-P/PM(DAWIA-3) – Senior FAC-P/PM(DAWIA-2) – Mid-Level FAC-P/PM(DAWIA-1) – Entry Level Other certification with 4 or more years of PM experience (within the last five years) Other certification with between 2 and 4 years of PM experience (within the last five years) Other certification with less than two years of PM experience (within the last five years)  Other certification with less than two years of PM experience (within the last five years)  No certification, but with 4 or more years of PM experience (within the last five years)  No certification, but with between 2 and 4 years of PM experience (within the last five years)	12	<b>PM Email</b> : Provide the e-mail address of the Investment-level project/program manager. [250]		
<ul> <li>The qualification/experience level of the PM (per OMB M-04-19).</li> <li>Select one of the following:</li> <li>FAC-P/PM(DAWIA-3) – Senior</li> <li>FAC-P/PM(DAWIA-2) – Mid-Level</li> <li>FAC-P/PM(DAWIA-1) – Entry Level</li> <li>Other certification with 4 or more years of PM experience (within the last five years)</li> <li>Other certification with between 2 and 4 years of PM experience (within the last five years)</li> <li>Other certification with less than two years of PM experience (within the last five years)</li> <li>No certification, but with 4 or more years of PM experience (within the last five years)</li> <li>No certification, but with between 2 and 4 years of PM experience (within the last five years)</li> </ul>	12			
<ul> <li>The qualification/experience level of the PM (per OMB M-04-19).</li> <li>Select one of the following:</li> <li>FAC-P/PM(DAWIA-3) – Senior</li> <li>FAC-P/PM(DAWIA-2) – Mid-Level</li> <li>FAC-P/PM(DAWIA-1) – Entry Level</li> <li>Other certification with 4 or more years of PM experience (within the last five years)</li> <li>Other certification with between 2 and 4 years of PM experience (within the last five years)</li> <li>Other certification with less than two years of PM experience (within the last five years)</li> <li>No certification, but with 4 or more years of PM experience (within the last five years)</li> <li>No certification, but with between 2 and 4 years of PM experience (within the last five years)</li> </ul>	13	PM Qualifications		
<ul> <li>FAC-P/PM(DAWIA-3) – Senior</li> <li>FAC-P/PM(DAWIA-2) – Mid-Level</li> <li>FAC-P/PM(DAWIA-1) – Entry Level</li> <li>Other certification with 4 or more years of PM experience (within the last five years)</li> <li>Other certification with between 2 and 4 years of PM experience (within the last five years)</li> <li>Other certification with less than two years of PM experience (within the last five years)</li> <li>No certification, but with 4 or more years of PM experience (within the last five years)</li> <li>No certification, but with between 2 and 4 years of PM experience (within the last five years)</li> </ul>	13	• The qualification/experience level of the PM (per OMB M-04-19).		
<ul> <li>FAC-P/PM(DAWIA-2) – Mid-Level</li> <li>FAC-P/PM(DAWIA-1) – Entry Level</li> <li>Other certification with 4 or more years of PM experience (within the last five years)</li> <li>Other certification with between 2 and 4 years of PM experience (within the last five years)</li> <li>Other certification with less than two years of PM experience (within the last five years)</li> <li>No certification, but with 4 or more years of PM experience (within the last five years)</li> <li>No certification, but with between 2 and 4 years of PM experience (within the last five years)</li> </ul>		Select one of the following:		
<ul> <li>FAC-P/PM(DAWIA-1) – Entry Level</li> <li>Other certification with 4 or more years of PM experience (within the last five years)</li> <li>Other certification with between 2 and 4 years of PM experience (within the last five years)</li> <li>Other certification with less than two years of PM experience (within the last five years)</li> <li>No certification, but with 4 or more years of PM experience (within the last five years)</li> <li>No certification, but with between 2 and 4 years of PM experience (within the last five years)</li> </ul>		• FAC-P/PM(DAWIA-3) – Senior		
<ul> <li>Other certification with 4 or more years of PM experience (within the last five years)</li> <li>Other certification with between 2 and 4 years of PM experience (within the last five years)</li> <li>Other certification with less than two years of PM experience (within the last five years)</li> <li>No certification, but with 4 or more years of PM experience (within the last five years)</li> <li>No certification, but with between 2 and 4 years of PM experience (within the last five years)</li> </ul>		• FAC-P/PM(DAWIA-2) – Mid-Level		
<ul> <li>Other certification with between 2 and 4 years of PM experience (within the last five years)</li> <li>Other certification with less than two years of PM experience (within the last five years)</li> <li>No certification, but with 4 or more years of PM experience (within the last five years)</li> <li>No certification, but with between 2 and 4 years of PM experience (within the last five years)</li> </ul>		• FAC-P/PM(DAWIA-1) – Entry Level		
<ul> <li>Other certification with less than two years of PM experience (within the last five years)</li> <li>No certification, but with 4 or more years of PM experience (within the last five years)</li> <li>No certification, but with between 2 and 4 years of PM experience (within the last five years)</li> </ul>		• Other certification with 4 or more years of PM experience (within the last five years)		
<ul> <li>Other certification with less than two years of PM experience (within the last five years)</li> <li>No certification, but with 4 or more years of PM experience (within the last five years)</li> <li>No certification, but with between 2 and 4 years of PM experience (within the last five years)</li> </ul>		• Other certification with between 2 and 4 years of PM experience (within the last five		
<ul> <li>years)</li> <li>No certification, but with 4 or more years of PM experience (within the last five years)</li> <li>No certification, but with between 2 and 4 years of PM experience (within the last five years)</li> </ul>		years)		
<ul> <li>No certification, but with 4 or more years of PM experience (within the last five years)</li> <li>No certification, but with between 2 and 4 years of PM experience (within the last five years)</li> </ul>		*		
<ul> <li>years)</li> <li>No certification, but with between 2 and 4 years of PM experience (within the last five years)</li> </ul>				
<ul> <li>No certification, but with between 2 and 4 years of PM experience (within the last five years)</li> </ul>		*		
years)				
		*		
1 to certification, out with less than two years of 1 in experience (within the last in e		No certification, but with less than two years of PM experience (within the last five		
years)		•		

#### **Section C: Life Cycle Costs**

Provide the total estimated life cycle cost for this Investment by completing the following table. All totals represent all IT resources and budgetary sources of funding consistent with the Agency IT Portfolio Summary. Totals are to be reported in **millions of dollars**. Variations from planned expenditures will be reflected in Tables B.2.1 and B.2.2 in the Major IT Business Case Detail. Federal personnel costs should be included only in the rows designated as including Govt. FTE costs, such as the Internal Labor Cost Pool, and should be excluded from other costs.

For Multi-agency Investments, this table should include all funding (both managing and partner agency contributions), and subsequently may not match figures provided in the Agency IT Portfolio Summary.

To the degree possible, the costs associated with the entire life cycle of the Investment should be included

in this table. Whether solutions being developed in an iterative (e.g. agile) fashion or other development methodology, for years beyond BY+1, please provide your best estimates for planning purposes, understanding that estimates for out-year spending will be less certain than estimates for BY+1 or earlier.

For lines in the table that ask for changes in your current submission compared to your most recent previous submission, please use the FY 2018 President's Budget as your previous submission. When making comparisons, please ensure that you compare same-year-to-same-year (e.g., the FY17 level for 2017 versus the FY18 level for 2017). Significant changes from the previous submission should be reflected in an updated Investment-level Alternatives Analysis, subject to OMB review.

*Note*: Do not enter information for the dark gray cells (these will be calculated).

PY-1 &	PY 2017	CY	BY	BY+1	BY+2	BY+3	BY+4 & Beyond
2 2 2 2 2	2017	2018	2019	2020	2021	2022	20,011
Final President's Budget (%)  Table/Field Description							
2.a. In which year did or will this Investment begin? [YYYY]							
<i>Specify a year, e.g. PY-1</i> = 2016							
In which year will this Investment reach the end of its estimated useful life? [YYYY]							
Specify a year, e.g. BY+5 = 2024  Compare the funding levels for PV and CV to the final EV 2019 President's Budget							
When making comparisons, ensure that you compare same-year-to-same-year (e.g.,							
the FY17 level for 2017 versus the FY18 level for 2017).							
	Prior  I or will the g. PY-1 = ll this Inveg. BY+5 = ding levels ars. Brieflemparisons	Prior 2017  di or will this Investig. $PY-1=2016$ Il this Investment $g. BY+5=2024$ ding levels for $PY$ ears. Briefly explant $PY$ are $PY$ and $PY$ are $PY$ and $PY$ are $PY$ are $PY$ are $PY$ and $PY$ are $PY$ are $PY$ are $PY$ and $PY$ are $PY$ are $PY$ are $PY$ are $PY$ are $PY$ are $PY$ and $PY$ are $PY$ are $PY$ are $PY$ and $PY$ are $PY$ are $PY$ are $PY$ and $PY$ are $PY$ and $PY$ are $PY$ are $PY$ and $PY$ are $PY$ and $PY$ are $PY$ are $PY$ and $PY$ are $PY$ and $PY$ are $PY$ and $PY$ are $PY$ are $PY$ and $PY$ are $PY$ are $PY$ and $PY$ are $PY$ are $PY$ are $PY$ are $PY$ and $PY$ are $PY$ are $PY$ are $PY$ and $PY$ are $PY$ are $PY$ are $PY$ and $PY$ are $PY$ and $PY$ are $PY$ are $PY$ and $PY$ are $PY$ and $PY$ are $PY$ are $PY$ and $PY$ are $PY$ and $PY$ are $PY$ and $PY$ are $PY$ are $PY$ and $PY$ are $PY$ are $PY$ and $PY$ are $PY$ and $PY$ are $PY$ and $PY$ are $PY$ and $PY$ are	Prior 2017 2018  d or will this Investment $g. PY-1 = 2016$ Il this Investment reach to $g. BY+5 = 2024$ ding levels for PY and Covers. Briefly explain any imparisons, ensure that yellows are that yellows and the property of the prior of	Prior 2017 2018 2019  If or will this Investment begin? $g. PY-1 = 2016$ If this Investment reach the end $g. BY+5 = 2024$ ding levels for PY and CY to the ears. Briefly explain any signific imparisons, ensure that you comparisons, ensure that you comparisons.	Prior 2017 2018 2019 2020  If or will this Investment begin? [YYYY] $g. PY-1 = 2016$ If this Investment reach the end of its est $g. BY+5 = 2024$ ding levels for PY and CY to the final F pars. Briefly explain any significant charmparisons, ensure that you compare same amparisons, ensure that you compare same	Prior 2017 2018 2019 2020 2021  If or will this Investment begin? [YYYY]  g. $PY-1 = 2016$ Ill this Investment reach the end of its estimated by $g. BY+5 = 2024$ ding levels for PY and CY to the final FY 2019 ars. Briefly explain any significant changes. [56]  Imparisons, ensure that you compare same-year-	Prior 2017 2018 2019 2020 2021 2022  If or will this Investment begin? $[YYYY]$ $g. PY-1 = 2016$ If this Investment reach the end of its estimated useful life $g. BY+5 = 2024$ ding levels for PY and CY to the final FY 2019 President ears. Briefly explain any significant changes. $[500 \ char]$ imparisons, ensure that you compare same-year-to-same-year-

#### Section D: Acquisition/Contract Strategy

#### **Existing Contracts**

In the table below, provide all awarded prime contracts (or call/task orders) for the Investment (sub-award details are not required) that are in progress with an active period of performance. Planned contracts/procurements in pre-award, including procurements in the market research phase, are not to be included. Completed and expired contracts do not need to be included. Data definitions can be found on the Federal Procurement Data System.

For contract details like contract value and contract types, OMB will pull the authoritative data from FPDS.gov. If the Investment Integrated Project Team (IPT) has questions regarding the data pulled from FPDS, the IPT lead should contact the contract specialist on the IPT with questions.

Field	Data Description	
<b>Procurement Instrument</b>	The unique identifier for each contract, agreement, or order (FPDS	
Identifier (PIID)	data element 1A).	
Referenced PIID	The unique identifier for the Indefinite Delivery Vehicles (IDV), such as a Government-wide Acquisition Contract (GWAC), Indefinite Delivery Contract (IDC), Federal Supply Schedule (FSS), Basic Ordering Agreement (BOA), or Blanket Purchase Agreement (BPA) under which the contractor support was obtained. This field is only required for IDVs and is FPDS data element 1C.	
Modular Approaches/	Information if acquisition planning, award, and management	
Contracting	actions apply the principles and strategies described in "Contracting Guidance to Support Modular Development"? [Yes/No]	
Agile Development	Does this contract employ iterative development techniques (e.g agile)? [Yes/No]	
Purpose of needing this procurement.	A brief description of the purpose of the award, the goods or services to be obtained under the award, and how they fit in the overall project. While the description in FPDS could be used, OMB requests the Investment IPT provide a summary description for this field to supplement the FPDS data as the IPT information will provide more details.  [500 char]	
IT Lease	If this acquisition/contract contains a lease (as defined by OMB Circular A-11 Appendix-B), what kind of lease does this contract include? Select from:  • Lease-purchase without substantial private risk • Lease-purchase with substantial private risk • Capital lease • Operating lease • Other • Not Applicable	
Information Security Clause	Does this contract include information security clauses regarding the use, storage, or other processing of data? [Yes/No]	

### **Acquisition Strategy**

For planned procurements for this Investment (including those in any pre-award phase, to include active solicitation) please provide the following table. Information on planned Intra-agency Agreements (IAA) or Memoranda of Understanding (MOU) should be included in table 2 of this section.

Field	Data Description
Description	A brief description of the planned purpose of contract or Inter-agency support, the
of the	expected outcomes to be obtained, the support to be acquired (goods or services), and
planned	which project outcome or goal will be met or supported by this contract support.
contract	Recommend that agencies articulate labor, products, and outcomes. [1000 char]
support	
Anticipated	[MM/DD/YYYY]. The purpose of this field is to gain insight and to get ahead of the
award date	solicitation process.
or IAA/MOU	5011011111101 p1000551
signature	
Solicitation	If applicable. The unique identifier used to advertise in FedBizOpps. In the event of
ID	multiple solicitations, the most recent Solicitation ID shall be included. If a
	Solicitation ID is not available, please include a Pre-Solicitation ID.
Length of	What is the expected time frame for which this support is needed (please express in
planned	terms of base time frame and options?
period of	[e.g. 90 days, 180 days, 1 year, 2 years, 5 years] [20 char]
support	[c.g. 50 days, 100 days, 1 year, 2 years, 5 years] [20 char]
Anticipated	The anticipated value of the required support.
Value	The uniterpated value of the required support.
Modular	Does the acquisition planning, award, and management approach apply the principles
Approaches/	and strategies described in "Contracting Guidance to Support Modular
Contracting	Development"? [Yes/No]
Will there be	For software development acquisitions, will this contract or suite of contracts or IAA
Agile	or MOU employ iterative (e.g. agile) development techniques? [Yes/No/NA]
Development	of 1100 chiploy herative (e.g. agne) development techniques. [103/110/111]
Potential	What existing sources (schedules, BPAs, contracts, Inter-agency collaborations, or
sources	other shared services) or shared services have been considered as potential solutions
Sources	or sources to meet this need? If an existing solution cannot be leveraged, indicate the
	challenges and rationale.
	[CIOSP3, Schedule 70, etc.]
	[500 char]
Provider	What strategies are being considered or have been performed to reach out to
engagement	innovative providers [i.e. market engagement, RFI's, Industry Days, FBO
- inguigement	procurement identifier, etc.]?
	[1000 char]
IT Lease	Might this planned procurement contain a lease (as defined by OMB Circular A-11
II Louise	Appendix-B)?
	[Yes/No]
	<i>Note</i> : Agencies are required to submit to their OMB representatives leasing and other
	non-routine financing proposals for review of the scoring impact and budget
	requirements (see A-11 Appendix B—Budgetary Treatment of Lease-Purchases and
	Leases of Capital Assets).
	Deades of Capital Assets).

If the planned contract support or shared service replaces an existing contract arrangement, provide the existing contract(s) that this procurement will replace/restructure or supplement. For each existing contract provide the following:

Field	Data Description
PIID	The unique identifier for each contract, agreement, or order, (FPDS data element
	1A)
Referenced PIID	The unique identifier for the Indefinite Delivery Vehicles (IDV), such as a
	Government-wide Acquisition Contract (GWAC), Indefinite Delivery Contract
	(IDC), Federal Supply Schedule (FSS), Basic Ordering Agreement (BOA), or
	Blanket Purchase Agreement (BPA) under which the contractor support was
	obtained This field is only required for IDVs. And is FPDS data element 1C.

## Section E: Systems Inventory (Administrative Services and Support Systems only)

For Investments designated as Part 2 - Administrative Services and Support Systems in column 6 (by entering code "02") of the IT Investment Portfolio Summary, provide a list of systems included in this Investment.

Note: Responses to this field are per FISMA definitions.

Field	Data Description
System Name	[250 char max]
Initial Operating Year	[YYYY]
Last Major Tech Refresh Date	[MM/DD/YYYY]
End of Contracted Support	[MM/DD/YYYY] Final day of the period of
	performance.
Average # of users per month	[10-digit integer]

#### MAJOR IT BUSINESS CASE DETAIL

Major IT Business Case Detail is used to provide OMB with Current Year (FY 2018) and Budget Year (FY 2019) Investment plans and performance data. Include in this exhibit, at a minimum, all projects, activities, and operations scheduled to commence or continue in the CY and/or BY. Information in the Major IT Business Case Detail should reflect current status; therefore, the Federal ITDB should be updated as soon as the data becomes available for continuous updates.

In Major IT Business Case Detail, Investments are described as:

- Investment
  - o Projects
    - Activities
  - Operations

Report information about these areas in the following Major IT Business Case Detail sections:

- A.1: General Information: Enter basic information about the major IT Investment.
- A.2: *Investment Risk:* Identify all open risks to the Investment.
- B.1: *Projects*: Identify all of the Investment's projects with activities occurring in CY and BY.
- B.2: Activities: Outline the activities that are performed to achieve the outcome of each project.
- C.1: *Operational Performance Information*: Identify performance targets and results for evaluating operations.

Section A.1: General Information			
Column /Field	Column / Field Description		
1	Investment Name		
	Agency-provided name of Investment, consistent with Agency IT Portfolio		
	Summary.		
2	UII [12-digit primary key for all Investments]		
	Agency-provided UII, consistent with Agency IT Portfolio Summary.		

#### Section A.2: Investment Risk

Risk assessments should include both project and operational risk information from all stakeholders and should be performed throughout the life cycle of the Investment. This section should follow the Regular Updates Reporting schedule (see Section 2.3).

In Table A.2, list active risks at the Investment level and provide risk assessment information. The risks listed should be consistent with what is included in management briefings or agency status reviews on an ongoing basis. It is not necessary to address all 19 OMB Risk Categories. There is not a specified number of risks for Agencies to include for each Investment (minimum of 1). Include the following data in Table A.2:

Column /Field	Description
1	Risk Name
	A short description that identifies the risk, the cause of the risk, and the effect that
	the risk may have on the Investment. [500 char]

	Section A.2: Investment Risk
2	Risk Category
	The relevant OMB Risk Category for each risk.
	Risk categories include:
	1) Schedule
	2) Initial costs
	3) Life cycle costs
	4) Technical obsolescence
	5) Feasibility
	6) Reliability of systems
	7) Dependencies and interoperability between this Investment and others
	8) Surety (asset protection) considerations
	9) Risk of creating a monopoly for future procurements
	10) Capability of agency to manage the Investment
	11) Overall risk of Investment failure
	12) Organizational and change management
	13) Business
	14) Data/info
	15) Technology
	16) Strategic
	17) Security
	18) Privacy
	19) Project resources
	20) Records management
3	Risk Probability
	The likelihood of a negative impact for the risk. [Low, Medium, High]
4	Risk Impact
	The level of a potential negative impact for the risk. [Low, Medium, High]
5	Mitigation Plan
	A short description of how to mitigate the risk. [500 char]

#### **Section B: Project Plan and Execution Data**

Tables B.1, B.2.1, and B.2.2 are used to report all projects with activities underway in any portion of CY or BY, regardless of where the project occurs in the Investment life cycle (projects may be conducted in Planning, DME, and/or Maintenance). At a minimum, Tables B.1, B.2.1, and B.2.2 should include:

- Projects and activities that started in a previous fiscal year (PY and earlier) that have not been completed by the beginning of the CY;
- Projects and activities that start and finish in the CY and BY **or** start but do not finish in CY or BY; and
- Projects and activities commencing beyond the BY may also be reported, as available.

Include the following data in Table B.1:

Column /Field	Description
1	Unique Project ID
	An agency-specified number that uniquely identifies the project within the
	Investment.

	Section B: Project Plan and Execution Data
2	Project Name
	Name used by the agency to refer specifically to the project.
3	Objectives/Expected Outcomes
	Description of the project's functionality, capability, or goal.
4	Project Start Date
	Actual start date of in-progress projects or planned start of projects that have not yet
	begun (may be before the current FY or activities listed in Table B.2.1).
	[MM/DD/YYYY]
5	Project Completion Date
	Planned date of completion of in-progress projects or actual completion date of
	projects that have been completed (may be after BY or completion date of activities
	listed in activities Table B.2.1). [MM/DD/YYYY]
6	Project Life-Cycle Cost
	Enter the total cost of all activities related to the project as described in OMB
	Circular A-131 (in \$ millions). This only includes costs for the project, and does not
	include O&M or other sustainment costs.
7	System Development Life Cycle (SDLC) Methodology
	Which development methodology does this project use?
	1) Waterfall (Software or System Development)
	2) Iterative (Software or System Development): Incremental, Spiral, Agile
	3) Not Primarily a Software Development Project or a Systems Development
0	Project
8	Production Release each 6 months or less?
	Does this Project have a production release containing useable functionality at least
	every 6 months? [Yes, No, N/A]
9	Comment
	If this Project does not provide a production release at least every 6 months, please
10	provide a rationale as to why.
10	When was the last date that a revised product was deployed to production?
	This question collects information on how frequently changes to the system are
	deployed. A change can mean a new or removed feature, a patch, or a bug fix that
	was deployed via a change in the system's application code. If a system is under
	version control, this date can be easily determined by looking at the date on which
	the most recent commit to the production version of the codebase was made. If there
	has not yet been a release to production, provide the projected first production deployment date. This field is not required for SDLC Methodology 7 "Not Primarily
	1 1
	a Software Development Project." [MM/DD/YYYY]

Each project listed in table B.1 should have at least one associated activity. Please include any relevant non-iterative (e.g. agile) project activities in Table B.2.1 and include iterative project activities in Table B.2.2.

#### **Project Activity Table B.2.1**

In Table B.2.1, describe, at a minimum, all non-iterative (e.g. agile) project activities for projects in Table B.1 that started in a previous FY (PY and earlier) and that have not been completed by the beginning of the CY, as well as activities that are scheduled to start in the current FY and BY. In line with modular development principles, each software development project must produce usable functionality at intervals of no more than six months. Include the following data in Table B.2.1:

	Project Activity Table B.2.1
Column /Field	Description
1	Unique Project ID
	An agency-specified number that uniquely identifies the project within this Investment.
2	Activity Name
	A short description consistent with the critical steps within the agency project
	management methodology.
3	Activity Description
	Describe what work is accomplished by the activity.
4	Structure ID
	Agency-specified identifier that indicates the work breakdown structure (WBS) the
	agency uses to associate the activity with other activities or a project. Provide this in the
	format of "x.x.x.x.x" where the first string is the Unique Project ID and each following
	string (separated by periods) matches the structure ID of a parent activity. See below for
	more guidance about parent and child activities expressed through this structure.
	[x.x.x.x.x]
5	Type of Activity
	This should only be provided for activities that do not have a child (i.e., lowest level)
	and that are active/open as of October 1, 2016. Not every project will have every type
	of activity listed below. Completion of this activity primarily provides:
	1) Conceptualization/Planning
	2) Requirements Gathering
	3) Design / User Experience (UX)
	4) Prototype 5) Pavalarment
	5) Development 6) Security Testing
	6) Security Testing 7) Iterative Testing
	<ul><li>7) Iterative Testing</li><li>8) Iterative Release</li></ul>
	9) Regression Testing
	10) User Acceptance Testing
	11) Development Operations (DevOps) / Configuration Management
	12) Quality Assurance
	13) Production Release
	14) Retirement
	15) This is not a software development related activity
	16) Other
6	Critical Path
	Is this activity on the critical path of the successful completion of the project. [Yes/No]
7	Start Date Planned
	The planned start date for the activity. This is the baseline value.
8	Start Date Projected
	If the activity has not yet started, enter the current planned start date of the activity.
9	Start Date Actual
	When the activity starts, enter the actual start date here.
10	Completion Date Planned
	The planned completion date for the activity. This is the baseline value.
11	Completion Date Projected
	If the activity has not yet completed, enter the current planned completion date of the
	activity.
	<b>→</b>

	Project Activity Table B.2.1
12	Completion Date Actual
	When the activity ends, enter the actual completion date here.
13	Total Costs Planned
	The planned total cost for the activity. This is the baseline value. $[$M]$
	Note: For programs that are employing earned value management, Agencies should
	reflect "budget at completion" in the "Total Costs Planned" field and "estimated at
	completion" in the "Total Costs Projected" field.
14	Total Costs Projected
	When the activity is not yet completed, enter the current planned total cost of the
	activity. [\$M]
	Note: For programs that are employing earned value management, Agencies should
	reflect "budget at completion" in the "Total Costs Planned" field and "estimated at
	completion" in the "Total Costs Projected" field.
15	Total Costs Actual
	When the activity ends, enter the actual total costs for the activity here. $[$M]$

#### **Reporting Parent and Child Activities (WBS Structure)**

"Child" activities may be grouped under "Parent" activities to reflect the WBS used by the agency to manage the Investment. If a WBS is not used by the agency, report the relationship between parent activities and child activities in "Structure ID" using this method. Agencies are encouraged to report a transparent view of the Investment baseline on the Federal ITDB (at least Level 3 of the WBS). Levels 1 and 2 typically do not provide enough information to describe the work to be accomplished in short enough duration that early warnings of Investment performance can be identified (M-10-27).

When reporting an activity, enter the "Structure ID" as a period-delimited string consisting of the "Unique Project ID" and each nested parent activity between the project level and the child activity. The "Structure ID" to enter will vary depending on the activity's WBS level.

Example: For child activity 3 that is part of parent activity 10, which in turn is part of parent activity 2, which in turn is part of Project A, enter: A.2.10.3

- Project A
  - o Parent Activity 2
    - Parent Activity 10
      - Child Activity 3

There is no limit to the number of nested "child" and "parent" relationships allowed, and this depth may vary from activity to activity and from project to project.

If any of a parent activity's child activities occurs in the current FY, then <u>all</u> child activities of the parent activity must be reported, regardless of their timing. This is to ensure that a complete view of the parent activity is available.

All activities with no child activities must have, at a minimum, *Unique Project ID*, *Activity Name*, *Activity Description*, *Structure ID*, *Type of Activity*, *Start Date Planned*, *Start Date Projected (or Actual)*, *Completion Date Planned*, *Completion Date Projected (or Actual)*, *Total Costs Planned*, and *Total Costs Projected (or Actual)*.

Completed activities must also have *Start Date Actual*, *Completion Date Actual*, and *Total Costs Actual*. Any parent activities with a child activity must be completely described by the aggregate attributes of its child activities. In the ITDB, the cost and schedule information for parent activities will be based on the cost and schedule information of the lowest level of child activities reported. Agency-submitted cost and

schedule information is not required for parent activities.

Unique Project ID	Activity Name	Structure ID	Start Date Planned	Completion Date Planned	Planned Total Costs
A	Design	A.2	2/1/2017	2/29/2017	\$2.5
A	Business	A.2.1	2/1/2017	2/10/2017	\$1.0
	Requirements				
A	Technical	A.2.2	2/11/2017	2/20/2017	\$1.0
	Requirements				
A	Architecture	A.2.3	2/21/2017	2/29/2017	\$0.5

Parent activities like the one highlighted above (Structure ID: A.2) are optional. Reported parent activities values will be ignored, as calculated values will be determined by aggregating the cost and schedule information reported in the child activities.

#### **Project Activity Table B.2.2**

If iterative methodology (e.g. agile) is being used, the below table can be leveraged as an alternative to Table B.2.1. This table is being added as an optional alternative to table B.2.1 for iterative-based development projects. This table comes at Agencies' request for an iterative-friendly alternative to report performance. Either table B.2.1 or B.2.2 should be used to enter project activity data the same project can appear in both tables, if applicable. In Table B.2.2, describe, at a minimum, all iterative (e.g. agile) project activities for projects in Table B.1 that started in a previous FY (PY and earlier) and that have not been completed by the beginning of the CY, as well as activities that are scheduled to start in the current FY and BY. The terms and concepts in Table B.2.2 are based on the Agile Scrum Methodology. If you are using another iterative methodology, still complete the table in line with the Agile Scrum Methodology.

~ 1	
Column	Description
/Field	
1	Unique Project ID
	An agency-specified number that uniquely identifies the project within this
	Investment.
2	Release Name
	(Activity Name) Feature as defined in Product Backlog.
3	Release Number
	Iteration/Feature as defined in Product Backlog.
4	Release Description (Activity Description)
5	Start Date Planned
	Release start date planned. [MM/DD/YYYY]
6	Start Date Actual
	Release start date actual. [MM/DD/YYYY]
7	Completion Date Planned
	Release completion date planned. [MM/DD/YYYY]
8	Completion Date Actual
	Release completion date actual. [MM/DD/YYYY]
9	Total Costs Planned
	Total cost planned for the release. [\$M]
10	Total Costs Actual
	Total cost actual for the release. [\$M]
11	NPI
	Number of planned iterations/sprints in the release.

12	NPE
12	Number of planned Epics (fraction of an Epic is acceptable).
13	NCE
13	Number of completed Epics in a release (fraction of an Epic is acceptable).
14	NCI
	Number of completed iterations/sprints in a release.
15	DTC
	How many direct technical contributors are on the project (inclusive of government or
	contractor engineers and designers that contribute directly to the code base; this
	number might not equate to the total FTE at the Investment level).
16	DPC
	How many other staff contribute directly to the project (inclusive of government or
	contractor project managers, testers, agile coaches, and others; this number might not
	equate to the total FTE at the Investment level).

#### **Section C: Operational Data**

Section C applies to operational and mixed life-cycle Investments with operational components. It focuses on operational analysis results and performance metrics.

#### **Operational Analysis**

Provide the date and results of the last Operational Analysis (for operational and mixed life cycle systems/Investments).

Date of Analysis	Analysis Results	Analysis Conclusion
[MM/DD/YYYY]	[Limit: 2500 char]	[Drop Down menu: continue as
	Include a summary of the	is, initiate remediation action,
	results including identified	initiate innovation action, initiate
	actions.	modernization/replacement
		action, initiate disposal action]

#### **Operational Performance**

Performance of operational Investments is continuously monitored to demonstrate the Investment is meeting the needs of the Agency, delivering expected value, and/or being modernized and replaced consistent with the Agency's enterprise architecture. Measures used for monitoring performance should be as "outcome" based as possible rather than "output" based, and should help benchmark Investment performance and should trigger considerations of how the Investment's objectives could be better met, how costs could be reduced, and whether the organization should continue performing a particular function. The <a href="OMB Capital Programming Guide">OMB Capital Programming Guide</a> (page 44-46) directs that operational performance metrics should seek to answer more subjective questions in the specific areas of:

**Customer Satisfaction (Process Results)** – Analysis should focus on whether the Investment supports the Investment's customer processes as designed. The focus is on how well the Investment is delivering goods or services it was designed to deliver. Metrics appropriate for monitoring performance in this area might address the following:

- Process execution (e.g. acquisition, efficiency, correctness, completeness, timing);
- Product or service delivery (e.g. quality, timeliness, coverage, availability, satisfaction);
- Technology functionality or usability (e.g. end-user satisfaction);
- Increased access to innovative contractors and providers; and
- Technology performance (e.g. service level agreements).

**Strategic and Business Results** – Analysis should focus on the effect the Investment has on the performing organization. The focus is on how well the Investment contributes to the organization's achievement of strategic goals, fulfillment of its mission, and/or meeting service level agreements with its customers. Metrics appropriate for monitoring performance in this area would be specific to the strategic or business concern and would typically address effectiveness or the Investment contribution.

**Financial Performance** – Analysis should focus on the comparison of current performance with a pre-established cost baseline. The Investment should also be subjected to a periodic review for reasonableness and cost efficiency. Metrics appropriate for monitoring performance in this area might address the following:

- Cost control (e.g. costs remaining within the specified constraints);
- Cost reasonableness (e.g. with respect to the cost of similar Investments benchmarks); and
- Cost efficiency (e.g. cost per unit transaction, user, query especially units of business interest).

**Innovation** – Analysis should focus on identifying means of maintaining or improving Investment performance in terms of the three areas. The focus is on how current acceptable performance might be maintained with fewer resources (i.e. improved efficiency) and/or acceptable performance might be improved with modernized, enhanced, or replaced assets.

Of all the metrics in use to monitor Investment performance fully, <u>report a minimum of five</u>, drawing on those that best reflect the value of the Investment based upon the following:

- 1. Customer Satisfaction (Process Results): Provide a minimum of one metric that reflects this area
- 2. Strategic and Business Results: Provide a minimum of three metrics that reflects this area.
  - a. At least one of the metrics must have a monthly reporting frequency.
  - b. For Investments listed in Part 1 of the Agency IT Investment Portfolio Summary, at least one of these metrics must contribute to a Strategic Objective or Agency Priority Goal.
- 3. Financial Performance: Reporting metrics that reflect this area is optional.
- 4. *Innovation:* Reporting metrics that reflect this area is optional.

*Note:* The fifth metric, or more as Agencies may report more than five metrics, can come from any category.

All data will be displayed to the public on the ITDB. Ensure that all metrics provided are publicly releasable.

#### **Defining Metrics**

Use the following table to define the attributes of each individual metric:

Table C.1.A		
Column	Description	
/Field		
1	Metric ID	
	Unique ID provided by Agency for the metric. When reporting actual results (see	
	below), use this ID to reference the correct metric. [numeric]	

	Table C.1.A
Column /Field	Description
2	Metric Description  Description to help the user understand what is being measured. In this field, describe the units used, any calculation algorithm used, and the definition or limits of the
	population or "universe" measured. [500 char]
3	Unit of Measure Brief indication of what quantity is measured (e.g. number, percentage, dollar value) for each metric. [50 char]
4	Performance Measurement Category Mapping Identify the measurement category, as shown above table C.1A. [Measurement Category]
5	Agency Baseline Capability  What was the quantitative value of your Agency's capability per this metric prior to this Investment's life cycle. If your Agency has not measured this capability before, you may leave this field blank; otherwise, provide the numeric value of the historic capability measurement.
6	2017 Target  Metric target value from 2017, relative to the reporting frequency. [numeric]
7	2018 Target Metric target value for 2018, relative to the reporting frequency. [numeric]
8	Measurement Condition Indicates whether a desired result would be "over target," indicating that the trend should maintain or increase, or "under target," indicating that the trend should maintain or decrease. [Over target/Under target]
9	Reporting Frequency How often actual measurements will be reported (monthly, quarterly, semi-annually, or annually). Annual reporting frequencies are reserved for annual operating cost measures, performance measures associated with the Agency's annual performance plan, or other measures that can only be appropriately measured on an annual basis. [Monthly, Quarterly, Semi-Annual, Annual]
10	Agency Strategic Objective or Priority Goal  Each Investment must have at least one active metric in the Strategic and Business Results category (of any reporting frequency) tied to the foremost Agency strategic objective (SO), or Agency priority goal (APG). (As required by A-11 Section 230 and Section 250 respectively). Provide that code for the associated metric, using the appropriate code on performance.gov. Agencies that are not required to report to performance.gov may use the "0" code. [Goal Code]
11	Is the Metric Retired?  Check this box when performance metrics are no longer useful for Investment management. [Check Box]

## **Providing Actual Results**

As actual results are measured at the appropriate frequency, they should be reported as new entries in Table C.1.B:

Table C.1.B		
Column /Field	Description	
1	Metric ID	
1	Unique ID provided by Agency for the metric. When reporting actual results (see	
	below), use this ID to reference the correct metric. [numeric]	
2	Actual Result	
2	Actual result measured. [numeric]	
3	Date of Actual Result	
3	End date of the most recent reporting period. [MM/DD/YYYY]	
1	Comment	
4	Comments for metrics that have not been met will be valuable for OMB and Agency	
	Reviewers. [500 char] (optional)	

When adding a new metric, include historical actual result information as available.

#### IT INFRASTRUCTURE AND MANAGEMENT INVESTMENT REPORTS

# 18. How do IT Infrastructure & Management Investment Reports differ from Major Business Cases?

Beginning with last year's Guidance, Standard IT Infrastructure Investments were introduced. IT Security and Compliance Standard Investment had specific reporting requirements that were part of the Major IT Business Case. This year's Guidance introduces separate Investment Reports with relevant reporting requirements for each Standard IT Infrastructure and Management Investment. Agencies shall, in a multi-year phased approach, realign costs represented in their IT Portfolio Summary Part 3: Infrastructure, Security and Management Non-Standard Investments into Standard Investments that will be consistent throughout and across each Agency. This is intended to provide more visibility to agency CIOs. This approach is in contrast to aggregated and inconsistent Investments at and within each agency. The Standard Investments are related to costs associated with all agencies, not mission-specific, rather commodity IT. As such, each type of Standard Investment will have reports tailored to the commodity IT data that it comprises. Each Investment Report will have its own reporting requirements and frequency.

The required Standard Investments include the following, for which definitions are included in Appendix C: IT Management (*Note:* This standard Investment type does not have an associated Investment Report), IT Security and Compliance, Network, Data Center and Cloud, and End User.

Standard Investment	Reporting Level	Relationship to other reporting	Frequency
IT Security and Compliance	Every cyber security program should be represented as a separate Investment	PMC NIST Framework Performance Metrics: collecting the data required within this Investment Report enables an alignment of budget to risk and performance, thus improving strategic budgeting and decision-making.	Bi-Annually; September – Request – and February – President's Budget
Network	(Optional) Each Network should be represented as a separate Investment	NA	Bi-Annually Quarterly: Projects and Metrics
Data Center and Cloud	(Optional) Each tiered data center should be represented as a separate Investment	IDC: The data required within this Investment Report enables alignment of budget to Data Center inventory and performance metrics.	Bi-Annually Regular updates
End User	(Optional) Agency's discretion whether to report at an agency level, component level, or more granular. Recommend at the point in which End User Services are managed.	IDC: The data required within this Investment Report replaces data previously captured within the IDC.	Bi-Annually Regular updates
Part 3 Non- Standard Infrastructure Investments	Existing major or non-major investments that have not been realigned with Standard Investments (note: Non-Standard Investments will be deprecated by FY 2021 cycle)	As Standard Investments are created the reliance upon non-categorized investments decreases.	Bi-Annually Regular updates

#### 19. IT Security and Compliance Investment Report

Cybersecurity is a top priority for the Administration, and Agencies are now required to report on their standard Investments for IT Security and Compliance at the level that they are managed and executed. In the spirit and support of FISMA and FITARA, every organization managing a security program must now report an Investment to provide visibility of costs and outcomes of its cybersecurity activities. For any Investment designated as an IT Security and Compliance Standard Investment (code "02" in Column 7 of the IT Investment Portfolio Summary), complete the following Investment report.

The following are the sections of the IT Security and Compliance Investment Report:

Section A: General Information	
Column /Field	Description
1	Investment Name
2	UII [12-digit primary key for all Investments]

#### Section B: IT Security Costs and Capabilities

Each dollar spent should maintain or enhance security posture and reduce risks. The intent of this Investment report is to align budget with performance measures that drive cybersecurity outcomes, which will be achieved using data provided in this Investment Report in combination with Agency-reported FISMA metrics. For this reason, it is imperative that Agency CPIC representatives work closely with component and department Chief Information Security Officers to identify security costs and necessary expenditures to address cyber risks to the Agency. Agencies have long reported their performance on metrics tied to the fulfillment of FISMA, which has allowed OMB to work with Agencies to analyze performance over time. During the FY 2017 President's Budget Process, OMB began tying both FISMA metrics and Agency-reported spending on cybersecurity efforts to the NIST Cybersecurity Framework. Aligning these data collections allowed OMB to better understand how Agencies were distributing their cybersecurity resources and compare these results to performance on the associated FISMA metrics. The IT Security and Compliance Investment Business Case will further this effort, providing Agencies with the ability to derive an even greater understanding of how both Agency-wide and bureau level budgeting behavior is driving cybersecurity performance in key areas. The table below provides Agencies and bureaus with the ability to report cyber spending at the sub-component/tool level. OMB understands the need for maximum flexibility in budgeting for cybersecurity and urges Agencies to use this Business Case as a tool to clearly explain the value derived from bureau-level and Agency-wide Investments in IT Security and Compliance.

Each record in the table below should represent a unique security capability that corresponds to a <u>NIST Framework Function</u>. The total spending for a given function area will be aggregated based on the spending reported under the capabilities for that category. If no capabilities are reported for a NIST Framework Function, there will be zero spending associated with the category. Agencies should ensure they resubmit security Investments from prior years, as previously submitted information has not transferred over. This information is not required to be updated on a monthly basis.

Following the submission of the IT Security and Compliance Investment Report, Agencies will be asked to identify their top ten priority capabilities from the IT Security Investments. This prioritization should reflect Agency-level priorities, and Agencies will be asked to explain how these Investments will impact Agency risk and provide any additional justification for the Investments.

For any Investment designated as an IT Security and Compliance Standard Investment (code "02" in Column 7 for "Standard IT Infrastructure and Management Category" of the IT Investment Portfolio Summary), complete the following table:

Column/Field	Description
1	NIST Framework Category
	Each capability will be mapped to one of the 5 categories below:
	1) Identify
	2) Protect
	3) Detect
	4) Respond
	5) Recover
2	Capability
	List the capability associated with the spending in the PY, CY and/or BY years.
	Agencies are not required to submit a record for each capability or NIST Framework
	Category. However, at the Agency level, Agencies should try to ensure they provide at
	least one Capability for each NIST Framework Category. To facilitate more complete
	reporting, each NIST Framework Category includes an <i>Other</i> capability category
	Agencies may utilize for cybersecurity costs that would not have otherwise been
	accounted for. Agency spending in any specific <i>Other</i> capability category should not
	exceed 10% of the total spending for that NIST Framework Category. If the reported
	spending exceeds 10% of overall NIST Function area, Agencies should revisit the
	capability descriptions to determine if any components of the Investment fall under an
	existing capability. The descriptions of each capability are included in Appendix D.
3	Purpose/Outcome
	Describe the purpose and intended outcomes from money spent on the reported
	capability. Also describe any expected fluctuations in spending across the 3 years.
	[1000 char]
4	PY 2017 Total
	Indicate the PY 2017 total on the reported capability, which should include the sum of
	agency funding and contributions. The sum of all of the Security & Compliance
	Investment's capabilities should exactly match the sum of total PY DME and O&M
	Agency Funding and Contributions (columns 17, 18, 23, and 24), as well as match the
	PY Security & Compliance Cost (column 80) for the Investment from the IT Portfolio.
5	CY 2018 Total
	Indicate the CY 2018 planned total on the reported capability, which should include the
	sum of agency funding and contributions. The sum of all of the Security & Compliance
	Investment's capabilities should exactly match the sum of total CY DME and O&M
	Agency Funding and Contributions (columns 19, 20, 25, and 26), which should also
	match the CY Security & Compliance Cost (column 81) for the Investment from the IT
	Portfolio.
6	BY 2019 Total
	Indicate the total BY 2019 planned total on the reported capability, which should
	include the sum of agency funding and contributions. The sum of all of the Security &
	Compliance Investment's capabilities should exactly match the sum of total BY DME
	and O&M Agency Funding and Contributions (columns 21, 22, 27, and 28) for the
	Investment from the IT Portfolio.

#### 20. Network Investment Report

This Network Standard Investment Report is optional for the FY 2019 cycle and will be required for the FY 2020 cycle. Agencies are encouraged to leverage this report during the FY 2019 cycle so that refinements can be incorporated for the FY 2020 cycle. Any data reported during the FY 2019 cycle will not be made public on the IT Dashboard.

As required in 40 U.S. Code § 11314, the Administrator of GSA is preparing the next generation follow-on to the FTS 2000 program. In order to ensure an orderly transition from the current Networx and Washington Inter-agency Telecommunications System (WITS) capabilities to the future Enterprise Infrastructure Solutions (EIS) contract, Agencies are required to create budget plans for their network and telecommunications capabilities using the Network Investment type. The scope of budget and performance data for this type of IT Investment is different from the mission/business Investment and the other specialty types of Investments. The data collected in the Network/Telecommunications Investment is tailored to only capture data relevant to that type of Investment.

Just as this guidance indicates that Security Investments should be identified where security is managed, Network/Telecommunications Investments should also be identified where the network and telecommunications activities are managed. As is the case where each place an Agency operates a Security Operations Center (SOC) constitutes a Security Investment, each place an Agency operates a Network Operations Center (NOC) will constitute a Network/Telecommunications Investment.

Additionally, Executive Branch Agencies have an existing set of requirements for managing their network and telecommunications capabilities. The data reported is intended to support Agencies and provide OMB with the right level of visibility to measure the extent to which Agencies are complying with those requirements.

Each Network/Telecommunications Investment shall request budget resource requests with the following categories of data:

Service Area	Service Description
Transition Services	Transition services related to the migration from Networx/local network and telecommunications capabilities to EIS capabilities
Data Services	VPN, Ethernet, Optical Wavelength Services, SONET, Private Line, Dark Fiber, IP services
Voice Services	VoIP and Traditional Voice services, Circuit Switched Data Service, Toll Free
Satellite Service	Satellite (mobile and fixed)
Managed Services	Managed Network Services (Including NOCs), web conferencing services, Unified Communications, Integrated Performance Monitoring, Managed Mobility, Audio Conferencing, Video Conferencing
Service Related Equipment	Equipment
Service Related	Sum of both internal and external labor to deliver network or voice services
Labor	not collected in other categories
Cable and Wiring	Cable and Wiring
Access Arrangements	Dedicated Access Arrangements

The following are the fields in a Network Investment:

Section A: General Information		
Column/Field	Description	
1	Investment Name	
2	UII [12-digit primary key for all Investments]	
3	<b>Brief Description</b> – Brief description of the organizational/geographic area or areas	
	supported by the network	
4	Network Primary POC – The name of the primary point of contact for this	
	network's operations	
5	Primary POC Email – The email address of the primary POC	
6	<b>Anticipated EIS Transition Date</b> – The date by which it is expected that this	
	network Investment will be transitioned over to the future EIS contract. If this	
	network is not intending to transition to EIS, please indicate such by identifying that it	
	is not applicable, "N/A".	

### **Section B: Investment Cost Details**

Complete a table for each Investment component (Transition Services, IPv6 Data Services, IPv4 Data Services, VoIP Voice Services, Legacy Voice Services, Toll Free Voice Services, Managed Network Services NOC, Managed Network Services Unified, Satellite Services, Equipment, Labor, Cable and Wiring, Access Arrangements). The budget definition helps with Agencies in portfolio reviews, and will allow for alignment to appropriate strategic sourcing solutions.

*Note*: This will be reviewed with proposed cost tables in other standard Investments and normalized where applicable.

Column/Field	Description
1	Network Component
	Note: Accepted responses in this field will be limited to the areas described above,
	specifically:
	<ul> <li>Transition Services</li> </ul>
	<ul> <li>IPv6 Data Services</li> </ul>
	<ul> <li>IPv4 Data Services</li> </ul>
	<ul> <li>VoIP Voice Services</li> </ul>
	<ul> <li>Legacy Voice Services</li> </ul>
	<ul> <li>Toll Free Voice Services</li> </ul>
	<ul> <li>Managed Network Services NOC</li> </ul>
	Managed Network Services Unified
	Satellite Services
	• Equipment
	• Labor
	Cable and Wiring
	Access Arrangements
	Definitions for these types can be found above
2	PY 2017 Costs [\$M]
3	CY 2018 Costs [\$M]
4	BY 2019 Costs [\$M]

#### **Section C: Contracts**

#### **Existing Contracts**

In the table below, provide all awarded prime contracts (or call/task orders) for the Investment (sub-award details are not required). Completed and/or expired contracts do not need to be included. Data definitions can be found at Federal Procurement Data System.

For contract details like contract value and contract types, OMB will leverage the authoritative data from FPDS.gov. If the Investment IPT has questions regarding the data used from FPDS, the IPT lead should contact the contracting officer or the contract specialist on the IPT with questions.

Column/Field	Description	
1	<b>Procurement Instrument Identifier (PIID)</b> – The unique identifier for each	
	contract, agreement, or order (FPDS data element 1A). This field will be null for	
	solicitations which are in the pre-award stage.	
2	Solicitation Identifier – Identifier used to link transactions in FPDS-NG to	
	solicitation information. [Variable (Maximum 25 characters)]	
3	Is IPv4 permitted? [yes/no]	
4	Current Task Order Completion Date – The date by which this Task Order will be	
	completed and have no additional options.	
<b>Future Contra</b>	cts	
For planned pro	For planned procurements for this Network Investment (including those in any pre-award phase, to	
include active se	olicitation) please include the following data:	
Column/Field	Description	
5	<b>Acquisition Strategy</b> – A brief description of the strategy including a description of	
	the capabilities to be consolidated or retired by the future acquisition and the extent to	
	which there is partnering and/or the sharing or resources of capabilities. If an existing	
	solution cannot be leveraged, indicate the obstacle and the rationale.	

## **Section D: Projects**

[Variable (Maximum 25 characters)]

Is IPv6 supported? [Yes/No]

**Anticipated Award Date** – [MM/DD/YYYY]

**Solicitation Identifier** – If in the active solicitation phase of the acquisition process, the identifier used to link transactions in FPDS-NG to solicitation information.

Agencies will be working to modernize their network and telecommunication capabilities to more effectively manage capacity, increase connectivity, improve reliability, and achieve other goals. For this reason, Agencies will identify and report the performance of these modernization projects. Agencies should take care to identify projects which transition to IPv6 and VoIP. The scope of the projects does not include network-specific projects that were completed in the PY or prior. Only projects that are active in the CY and anticipated in the BY should be reported. Subsequent budget guidance will include project reporting for PY, CY, and BY. Project data should generally be updated on a monthly basis.

on a monanty custor	
Column/Field	Description
1	Network Project Name
2	Network Project ID – Primary key for network projects
3	Brief Description – Brief description of the project
4	Objectives/Outcome – [Transition to IPv6   Transition to VoIP   Other]
5	Output – In an IPv6 transition, number of nodes upgraded to IPv6, in a VoIP
	transition, number of phones upgraded to VoIP.
6	Start Date Planned — The planned start date for the project. This is the baseline
	value.

7	<b>Start Date Actual</b> – When the project starts, enter the actual start date here.
8	Completion Date Planned – The planned completion date for the project. This is the
	baseline value.
9	Completion Date Actual – When the project ends, enter the actual completion date
	here.
10	Total Costs Planned – The planned total cost for the project. This is the baseline
	value. [\$M]
11	Total Costs Actual – When the project ends, enter the actual total costs for the
	project here. [\$M]

#### **Section E: Performance Metrics**

Performance of an Investment is continuously monitored to demonstrate the Investment is meeting the needs of the Agency, delivering expected value, and/or being modernized and replaced consistent with the Agency's enterprise architecture. Measures used for monitoring performance should be as "outcome" based as possible rather than "output" based, and should help benchmark Investment performance and should trigger considerations of how the Investment's objectives could be better met, how costs could be reduced, and whether the organization should continue performing a particular function. The <a href="OMB">OMB</a> <a href="Capital Programming Guide">Capital Programming Guide</a> (page 44-46) directs that operational performance metrics should seek to answer more subjective questions in the specific areas of:

**Customer Satisfaction (Process Results)** – Analysis should focus on whether the Investment supports the Investment's customer processes as designed. The focus is on how well the Investment is delivering goods or services it was designed to deliver. Metrics appropriate for monitoring performance in this area might address the following:

- Process execution (e.g. efficiency, correctness, completeness, timing);
- Product or service delivery (e.g. quality, timeliness, coverage, availability, satisfaction);
- Technology functionality or usability (e.g. end-user satisfaction); and
- Technology performance (e.g. service level agreements).

**Strategic and Business Results** – Analysis should focus on the effect the Investment has on the performing organization. The focus is on how well the Investment contributes to the organization's achievement of strategic goals, fulfillment of its mission, and/or meeting service level agreements with its customers. Metrics appropriate for monitoring performance in this area would be specific to the strategic or business concern and would typically address effectiveness or the Investment contribution.

**Financial Performance** – Analysis should focus on the comparison of current performance with a pre-established cost baseline. The Investment should also be subjected to a periodic review for reasonableness and cost efficiency. Metrics appropriate for monitoring performance in this area might address the following:

- Cost control (e.g. costs remaining within the specified constraints);
- Cost reasonableness (e.g. with respect to the cost of similar Investments benchmarks); and
- Cost efficiency (e.g. cost per unit transaction, user, query especially units of business interest).

**Innovation** – Analysis should focus on identifying means of maintaining or improving Investment performance in terms of the three areas. The focus is on how current acceptable performance might be maintained with fewer resources (i.e. improved efficiency) and/or acceptable performance might be improved with modernized, enhanced, replaced assets.

## **Defining Metrics**

Use the following table to define the attributes of each individual metric:

Column /Field	Description
1	Metric ID
	Unique ID provided by agency for the metric. When reporting actual results (see
	below), use this ID to reference the correct metric. [numeric]
2	Metric Description
	Description to help the user understand what is being measured. In this field, describe
	the units used, any calculation algorithm used, and the definition or limits of the
	population or "universe" measured. [500 char]
3	Unit of Measure
	Brief indication of what quantity is measured (e.g. number, percentage, dollar value)
	for each metric. [50 char]
4	Performance Measurement Category Mapping
	Identify the measurement category, as shown above table C.1A. [Measurement
	Category]
5	Agency Baseline Capability
	What was the quantitative value of your agency's capability per this metric prior to
	this Investment's life cycle? If your agency has not measured this capability before,
	you may leave this field blank. Otherwise, provide the numeric value of the historic
	capability measurement.
6	2017 Target
	Metric target value from 2017, relative to the reporting frequency. [numeric]
7	2018 Target
	Metric target value for 2018, relative to the reporting frequency. [numeric]
8	Measurement Condition
	Indicates whether a desired result would be "over target," indicating that the trend
	should maintain or increase, or "under target," indicating that the trend should
	maintain or decrease. [Over target/Under target]
9	Reporting Frequency
	How often actual measurements will be reported (monthly, quarterly, semi-annually,
	or annually). Annual reporting frequencies are reserved for annual operating cost
	measures, performance measures associated with the agency's annual performance
	plan, or other measures that can only be appropriately measured on an annual basis.
	[Monthly, Quarterly, Semi-Annual, Annual]
10	Agency Strategic Objective or Priority Goal
	Each Investment must have at least one active metric in the Strategic and Business
	Results category (of any reporting frequency) tied to the foremost agency strategic
	objective (SO), or agency priority goal (APG) (as required by A-11 Section 230 and
	Section 250 respectively). Provide that code for the associated metric, using the
	appropriate code on performance.gov. Agencies that are not required to report to
	performance.gov may use the "0" code. [Goal Code]
11	Is the Metric Retired?
	Check this box when performance metrics are no longer useful for Investment
	management. [Check Box]

### **Providing Actual Results**

As actual results are measured at the appropriate frequency, they should be reported as new entries in the below table:

Column /Field	Description
1	Metric ID
	Unique ID provided by Agency for the metric. When reporting actual results (see
	below), use this ID to reference the correct metric. [numeric]
2	Actual Result
	Actual result measured. [numeric]
3	Date of Actual Result
	End date of the most recent reporting period. [MM/DD/YYYY]
4	Comment
	Comments for metrics that have not been met will be valuable for OMB and agency
	Reviewers. [500 char] (optional)

When adding a new metric, include historical actual result information as available.

The table below lists standard metrics to be used for this Investment Report.

<b>Metric Description</b>	Definitions
Latency	The delay or amount of time it takes a unit of data (referred to as a
	packet) to traverse from one endpoint (i.e. client laptop) to the
	other end point (i.e. server or host system) across a network.
	Factors that contribute to latency include propagation delay,
	bandwidth delay, protocol delay and congestion. Can be collected
	as Monthly average in ms or Peak Hour Average.
Jitter	Variation of network latency
Packet Loss	A condition where packets are 'dropped' and do not reach their
	final destination
Network Availability	The time a network that is continuously operational for a desirably
	long length of time. Availability can be measured relative to
	"100% operational" or "never failing".
DNS Availability	The time a DNS that is continuously operational for a desirably
	long length of time. Availability can be measured relative to
	"100% operational" or "never failing".

#### 21. Data Center and Cloud Standard Investment Report

The Data Center and Cloud Standard Investment Report is optional for the FY 2019 cycle and will be required for the FY 2020 cycle for each of their tiered data centers and private-sector cloud instances.<sup>3</sup> Agencies are encouraged to leverage this report during the FY 2019 cycle so that refinements can be incorporated for the FY 2020 cycle. Any data reported during the FY 2019 cycle will not be made public on the ITDB.

#### 21.1 Tower Mapping

The new Data Center and Cloud Standard Investment Report type combines three TBM Framework IT Towers: Data Center, Compute, and Storage.

- **Data Center:** Purpose-built data center facilities that house and protect critical IT equipment including the space, power, environment controls, racks, and cabling, and that require data center specific upkeep (commonly known as "smart hand" support).
- Compute: Physical servers running a version of Microsoft's Windows Server or the Linux operating system; IBM AS/400 platform; servers running vendor-specific, proprietary Unix operating systems (e.g., IBM AIX, Sun Solaris, HP UX); and traditional mainframe computers and operations running legacy operating systems.
- **Storage:** Offline storage resources used for archival, backup, and recovery efforts to prevent data loss or data corruption, support disaster recovery and compliance requirements of the distributed storage; and mainframe offline storage (i.e. any storage resources used for archive, backup and recovery to support data loss, data corruption, disaster recovery, and compliance requirements of the mainframe storage).
- Cloud: Virtual servers running a version of Microsoft's Windows Server or the Linux operating system; hardware, software, labor, and support services and central storage such as SAN, NAS, and similar technologies for the distributed compute infrastructure; and equipment, software, and labor to run and operate; mainframe online storage (i.e. attached storage arrays and the associated equipment, software, and labor) to run and operate.

#### 21.2 Scenario Mapping

Data Center and Cloud Standard Investment Reports shall be captured at the physical location where the data center is located or, for cloud environments, at the management unit operating the cloud infrastructure. This shall include all tiered data centers, including those housing high-performance computing (HPC)<sup>4</sup> capabilities. This standard Investment type will accommodate Agencies' different data center infrastructure configurations as follows:

• A Single Tiered Data Center: In this scenario, the agency is reporting this data center through the quarterly IDC with a Tier Classification equal to "Tiered". This data center requires a Data Center and Cloud Standard Investment Report. In addition, the agency shall provide the Federal Real Property Profile ID (for physical data centers in owned or leased property) associated with their data center. Agencies with multiple tiered data centers shall submit spending on each data center data center *separately*.

<sup>&</sup>lt;sup>3</sup> These categorizations of data centers map to Agencies' quarterly IDC submissions, in which each record is identified as a tiered data center, a non-tiered data center, or a private-sector cloud instance, as per the definitions established in OMB M-16-19, "Data Center Optimization Initiative (DCOI)", August 1, 2016,

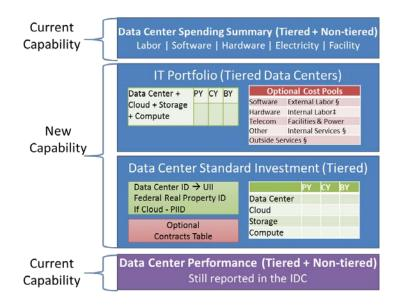
https://obamawhitehouse.archives.gov/sites/default/files/omb/memoranda/2016/m\_16\_19\_1.pdf and in OMB's Quarterly IDC Instructions.

<sup>&</sup>lt;sup>4</sup> Computing capabilities that are measured in floating point operations per second (FLOPS) typically either gigaFLOPS (10<sup>9</sup>) or teraFLOPS (10<sup>12</sup>).

- A Tiered Data Center with High Performance Computing (HPC) Capabilities: In this scenario the agency is reporting this data center through the quarterly IDC with a Tier Classification equal to "Tiered" and with a non-zero number of HPC nodes. This data center requires a Data Center and Cloud Standard Investment Report. In addition, the agency shall provide the Federal Real Property Profile ID (for physical data centers in owned or leased property) associated with their data center with HPC capabilities.
- Tiered Data Center with a Physical Location Connected to One or More Cloud Capabilities: In this scenario the agency is reporting this data center through the quarterly IDC with a Tier Classification equal to "Tiered" and the facility is connected to one or more cloud capabilities. For example, an agency might manage some resources in-house, while hosting other key parts of their IT infrastructure as a public or managed service (also known as a hybrid cloud). This data center requires a Data Center and Cloud Standard Investment Report. Furthermore, all cloud instances associated with this data center should be identified by their corresponding Procurement Instrument Identifier (PIID).
- A Data Center that Consumes Data Center Shared Services from another agency: In this scenario the agency is reporting this data center through the quarterly IDC with a Tier Classification equal to "Tiered" and the facility is connected to one or more cloud capabilities. As a result, the agency would report spending associated with the Internal Services (i.e. federal managed service provider) cost pool.
- A Data Center that Provides Data Center Shared Services to another agency: Federal government data centers that are providing data center shared services to another federal government agency shall incorporate their costs for each cost pool associated with the data center for each applicable sub-Tower.
- A Cloud Data Center (also known as private-sector cloud or "the public cloud"): This scenario includes IaaS and PaaS as well as HPC-equivalent cloud implementations not located on Federal facilities. SaaS costs will be captured under the End User Investment. The agency shall incorporate their cost for each cost pool associated with their cloud data center for each sub-Tower. Agencies with multiple cloud data centers shall report spending on each instance separately. All cloud Investments should be separated by their corresponding Procurement Instrument Identifier number (PIID).
- A Non-Tiered Data Center with a Physical Location: This scenario does not require submission of a Data Center and Cloud Standard Investment Report. OMB shall infer spending on these data centers in the aggregate, using appropriate columns from Agencies' Data Center Spending Summary Table minus the sum of spending on tiered and cloud data centers from the Data Center and Cloud Standard Investment Reports.

The "Data Center ID" identifier in OMB's Integrated Data Collection (IDC) will be used to connect Agencies' data centers inventory and performance data. This will be combined with budget and spending data that will be captured in their Data Center and Cloud Standard Investment and associated Investment Reports to inform oversight and Investment decision-making by both the Agencies and OMB.

There is not an expectation that the sum of these standard Investment totals will match the total Data Center Spending Summary. The following illustration depicts the state of reporting for the Data Center and Cloud Standard Investment Reports:



Section A: General Information		
Column /Field	Description	
1	Investment Name	
2	UII [12-digit primary key for all Investments]	
3	OMB Agency Code (See: Appendix C of OMB Circular No. A-11)	
4	OMB Bureau Code (See: Appendix C of OMB Circular No. A-11)	
5	<b>Data Center ID</b> – The unique identifier from your agency's data center inventory, which	
	is submitted to OMB on a quarterly basis in conjunction with the Integrated Data	
	Collection (IDC). Each of your agency's Data Center and Cloud Standard Investment	
	Report must map to its corresponding IDC record by way of this identifier. To be put in	
	contact with your agency's IDC submitters and obtain a list of your agency's correct "Data	
	Center ID"s, email <u>DataPointSupport@omb.eop.gov</u> .	
6	Federal Real Property Profile ID – The unique identifier used for records in GSA's	
	Federal Real Property Management System, pursuant to Executive Order 13327. <i>Required</i>	
	for all physical data centers in owned or leased property.	

### **Section B: Investment Cost Details**

The table below shall be reported for each of the tiered and cloud data centers in each agency's inventory. All costs shall be reported for each of the PY, CY, and BY submission years and shall be expressed in millions of US dollars.

Column/Field	Description				
1	Component				
	Note: Accepted responses in this field will be limited to the areas described above,				
	specifically:				
	Data Center				
	• Cloud				
	• Storage				
	• Compute				
2	PY 2017 Costs [\$M]				
3	CY 2018 Costs [\$M]				
4	BY 2019 Costs [\$M]				

# **Section C: Contracts/Acquisition Strategy**

Beginning with the FY 2019 submissions, Agencies have the option to submit the following contracts tables, which will allow OMB to view Agencies' contract information associated with each data center or cloud Investment through FPDS using the Procurement Instrument Identifier (PIID).

**Existing Contracts** – for all awarded prime contracts (or task orders). Completed contracts do not need to be included. Data definitions can be found at the <u>Federal Procurement Data System</u>.

Column/	Description
Field	
1	Procurement Instrument Identifier (PIID) – The unique identifier for each contract,
	agreement, or order (FPDS data element 1A). Will be null for solicitations in the pre-award
	stage.
2	Solicitation Identifier – Identifier used to link transactions in FPDS-NG to solicitation
	information.
3	Current Task Order Completion Date [MM/DD/YYYY]— The date by which this Task
	Order will be completed and have no additional options.
4	<b>Physical Data Center</b> – Indicate whether this contract is related to a physical data center.

Future Contracts				
For planned procurements for this Investment (including those in any pre-award phase, as well as active				
solicitation	ns) please include the following data:			
Column/	Description			
Field				
5	<b>Acquisition Strategy</b> – A brief description of the strategy, including a description of the			
	capabilities to be consolidated or retired by the future acquisition and the extent to which			
	there is partnering and/or the sharing of resources or capabilities.			
6	<b>Solicitation Identifier</b> – If in the active solicitation phase of the acquisition process, the			
	identifier used to link transactions in FPDS-NG to solicitation information.			
7	Anticipated Award Date [MM/DD/YYYY]			

8 **Physical Data Center** [Yes/No] – Indicate whether this contract is related to a physical data center

#### **Section D: Performance Measures**

For the 2019 budget year submissions, performance metrics and measures for Data Center and Cloud Investments shall continue to be calculated by OMB from Agencies' quarterly IDC data center inventory submissions, in order to reduce agency burden and ensure consistency and fidelity of those metrics. OMB will leverage the "Data Center ID" to combine performance and spending data for each individual data center or cloud instance.

# 22. End User Standard Investment Report

This End User Investment Report is optional for the FY 2019 cycle and will be required for the FY 2020 cycle. Agencies are encouraged to leverage this report during the FY 2019 cycle so that refinements can be incorporated for the FY 2020 cycle. Any data reported during the FY 2019 cycle will not be made public on the IT Dashboard.

Agencies have the ability to determine the most appropriate level of and approach to reporting Investments in this section. The crucial requirement is that the Investments are reported where they are managed. If, for example, software is acquired and deployed at the enterprise level, then a single Investment identifying the software that is managed in that manner makes sense. If there is a bureau, component, mode or sub-agency that acquires and manages other off the shelf software to meet a local requirement, those acquisitions and their budget should be reported separately.

The End User Investment Report should include costs and relevant information necessary for decision-making and management oversight of the agency's End User portfolio which includes:

- Workspace (Workstations): Client compute physical desktops, portable laptops, thin client machines, peripherals (including monitors, pointer devices and attached personal printers) used by individuals to perform work. This does not include furniture. This aligns directly with the Laptop/Desktop category management memorandum M-16-02.
- **Mobile Devices:** Client compute tablets, smart phones (iOS, Android, Windows Mobile) and apps used by individuals to perform work. This aligns directly with the mobile category management memorandum, M-16-20.
- End User Software: Client related software used to author, create, collaborate, and share documents and other content. Examples include email, communications, messaging, work processing, spreadsheets, presentations, desktop publishing, graphics, and others. Optional Level 3 categories include Productivity, Communications, and Collaboration. This aligns to the category management software memorandum M-16-12, as well as the Cybersecurity National Action Plan (CNAP).
- **Network Printers:** Printers located on or near users' desktops. Examples include network connected personal printers, ink-jet printers, laser printers, departmental or copy-room printers. Only include network connected printers. Do not include personal printers connected directly to an end user computer, they should be included in Workspace (above).
- Conferencing & AV: Audio and video conferencing equipment typically used in conference rooms and dedicated telepresence rooms to enable workforce communications.
- IT Helpdesk: Centralized Tier 1 help desk resources that handle user requests, answer questions, and resolve issues.
- **Deskside Support:** Local support resources that provide on-site support for moves, adds, changes, and hands on issue resolution.

Information and data collected through this report will be used for category management analysis and oversight. OMB memos on Category Management are listed in Appendix A. The desire is to capture budget and performance data in one central place and no longer need to capture this data within the Integrated Data Collection (IDC) quarterly reporting process.

The following are the sections of the End User Investment Report:

Section A: General Information				
Column /Field	Description			
1	Investment Name			
2	UII [12-digit primary key for all Investments]			

#### **Section B: Investment Cost Details**

The below table includes Investment components/sub-Towers (workspace, mobile devices, end user software, network printers, conferencing & AV, IT Helpdesk, Deskside Support). This Investment may not have all components/sub-Towers, please complete the table based upon what is applicable for the scope of this Investment. The budget definition helps with Agencies in portfolio reviews, and will allow for alignment to appropriate strategic sourcing solutions.

Column /Field	Description						
1	End User Component						
	Note: Accepted responses in this field will be limited to the areas described above,						
	specifically:						
	<ul> <li>Workspace</li> </ul>						
	<ul> <li>Mobile Devices</li> </ul>						
	<ul> <li>End User Software</li> </ul>						
	Network Printers						
	<ul> <li>Conferencing &amp; AV</li> </ul>						
	IT Helpdesk						
	Deskside Support						
2	Total PY 2017 Costs [\$M]						
3	Total CY 2018 Costs [\$M]						
4	Total BY 2019 Costs [\$M]						

# **Section C: Contracts/Acquisition Strategy Tables**

Beginning with the FY 2019 submissions, Agencies have the option to submit the following contracts tables, which will allow OMB to view Agencies' contract information associated with each end user Investment through FPDS using the Procurement Instrument Identifier (PIID).

**Existing Contracts** – for all awarded prime contracts (or task orders). Completed contracts do not need to be included. Data definitions can be found at the <u>Federal Procurement Data System</u>.

Column	Description
/ Field	2 434P-43
1	<b>Procurement Instrument Identifier (PIID)</b> – The unique identifier for each contract, agreement, or order (FPDS data element 1A). Will be null for solicitations in the pre-award
	stage.
2	<b>Solicitation Identifier</b> – Identifier used to link transactions in FPDS-NG to solicitation information.

- 3 **Current Task Order Completion Date** The date by which this Task Order will be completed and have no additional options.
- 4 **Contract Type** The area of end user under which the contract falls, limited to the End User Components defined above, specifically:
  - Workspace
  - Mobile Devices
  - End User Software
  - Network Printers
  - Conferencing & AV
  - IT Helpdesk
  - Deskside Support

#### **Future Contracts**

For planned procurements for this Investment (including those in any pre-award phase or active solicitations) please include the following data:

solicitations) please include the following data.						
Column	Description					
/ Field						
5	<b>Acquisition Strategy</b> – A brief description of the strategy, including a description of the					
	capabilities to be consolidated or retired by the future acquisition and the extent to which					
	there is partnering and/or the sharing or resources of capabilities.					
6	<b>Solicitation Identifier</b> – If in the active solicitation phase of the acquisition process, the					
	identifier used to link transactions in FPDS-NG to solicitation information.					
7	Anticipated Award Date – [MM/DD/YYYY]					
8	Contract Type – The area of end user under which the contract falls, limited to the End					
	User Components defined above, specifically:					
	<ul> <li>Workspace</li> </ul>					
	<ul> <li>Mobile Devices</li> </ul>					
	<ul> <li>End User Software</li> </ul>					
	Network Printers					
	• Conferencing & AV					
	IT Helpdesk					
	Deskside Support					

# **Section D: Projects**

Please complete if there are efforts to roll out deployments for strategic initiatives within this Investment area. Examples might include:

- Laptop/Desktop Refresh
- Laptop/Desktop Standard Configurations
- Helpdesk consolidation
- Software license consolidation
- Migration to cloud collaboration tools

Column/Field	Description
1	End User Project Name
2	End User Project ID – primary key for End User projects
3	Brief Description – Brief description of the project
4	<b>Start Date Planned</b> [MM/DD/YYYY] – The planned start date for the project. This is
	the baseline value.
5	Start Date Actual [MM/DD/YYYY] – When the project starts, enter the actual start

	date here.
6	Completion Date Planned [MM/DD/YYYY] – The planned completion date for the
	project. This is the baseline value.
7	Completion Date Actual [MM/DD/YYYY] – When the project ends, enter the actual
	completion date here.

#### **Section E: Performance Metrics**

Performance of an Investment is continuously monitored to demonstrate the Investment is meeting the needs of the agency, delivering expected value, and/or being modernized and replaced consistent with the agency's enterprise architecture. Measures used for monitoring performance should be as "outcome" based as possible rather than "output" based, should help benchmark Investment performance, and should trigger considerations of how the Investment's objectives could be better met, how costs could be reduced, and whether the organization should continue performing a particular function. The <a href="OMB Capital Programming Guide">OMB Capital Programming Guide</a> (page 44-46) directs that operational performance metrics should seek to answer more subjective questions in the specific areas of:

**Customer Satisfaction (Process Results)** – Analysis should focus on whether the Investment supports the Investment's customer processes as designed. The focus is on how well the Investment is delivering goods or services it was designed to deliver. Metrics appropriate for monitoring performance in this area might address the following:

- Process execution (e.g. efficiency, correctness, completeness, timing);
- Product or service delivery (e.g. quality, timeliness, coverage, availability, satisfaction);
- Technology functionality or usability (e.g. end-user satisfaction); and
- Technology performance (e.g. service level agreements).

**Strategic and Business Results** – Analysis should focus on the effect the Investment has on the performing organization. The focus is on how well the Investment contributes to the organization's achievement of strategic goals, fulfillment of its mission, and/or meeting service level agreements with its customers. Metrics appropriate for monitoring performance in this area would be specific to the strategic or business concern and would typically address effectiveness or the Investment contribution.

**Financial Performance** – Analysis should focus on the comparison of current performance with a pre-established cost baseline. The Investment should also be subjected to a periodic review for reasonableness and cost efficiency. Metrics appropriate for monitoring performance in this area might address the following:

- Cost control (e.g. costs remaining within the specified constraints);
- Cost reasonableness (e.g. with respect to the cost of similar Investments benchmarks); and
- Cost efficiency (e.g. cost per unit transaction, user, query especially units of business interest).

**Innovation** – Analysis should focus on identifying means of maintaining or improving Investment performance in terms of the three areas. The focus is on how current acceptable performance might be maintained with fewer resources (i.e. improved efficiency) and/or acceptable performance might be improved with modernized, enhanced, replaced assets.

### **Defining Metrics**

Use the following table to define the attributes of each individual metric:

Column /Field	Description					
1	Metric ID					
	Unique ID provided by agency for the metric. When reporting actual results (see					
	below), use this ID to reference the correct metric. [numeric]					
2	Metric Description					
	Description to help the user understand what is being measured. In this field, describe					
	the units used, any calculation algorithm used, and the definition or limits of the					
	population or "universe" measured. [500 char]					
3	Unit of Measure					
	Brief indication of what quantity is measured (e.g. number, percentage, dollar value)					
	for each metric. [50 char]					
4	Performance Measurement Category Mapping					
	Identify the measurement category, as shown above table C.1A. [Measurement					
	Category]					
5	Agency Baseline Capability					
	What was the quantitative value of your agency's capability per this metric prior to					
	this Investment's life cycle. If your agency has not measured this capability before,					
	you may leave this field blank. Otherwise, provide the numeric value of the historic					
	capability measurement.					
6	2017 Target					
	Metric target value from 2017, relative to the reporting frequency. [numeric]					
7	2018 Target					
	Metric target value for 2018, relative to the reporting frequency. [numeric]					
8	Measurement Condition					
	Indicates whether a desired result would be "over target," indicating that the trend					
	should maintain or increase, or "under target," indicating that the trend should					
	maintain or decrease. [Over target/Under target]					
9	Reporting Frequency					
	How often actual measurements will be reported (monthly, quarterly, semi-annually,					
	or annually). Annual reporting frequencies are reserved for annual operating cost					
	measures, performance measures associated with the agency's annual performance					
	plan, or other measures that can only be appropriately measured on an annual basis.					
	[Monthly, Quarterly, Semi-Annual, Annual]					
10	Agency Strategic Objective or Priority Goal					
	Each Investment must have at least one active metric in the Strategic and Business					
	Results category (of any reporting frequency) tied to the foremost agency strategic					
	objective (SO), or agency priority goal (APG) (as required by A-11 Section 230 and					
	Section 250 respectively). Provide that code for the associated metric, using the					
	<u>appropriate code on performance.gov.</u> Agencies that are not required to report to					
	performance.gov may use the "0" code. [Goal Code]					
11	Is the Metric Retired?					
	Check this box when performance metrics are no longer useful for Investment					
	management. [Check Box]					

# **Providing Actual Results**

As actual results are measured at the appropriate frequency, they should be reported as new entries in the below table:

Column /Field	Description					
1	Metric ID					
	Unique ID provided by agency for the metric. When reporting actual results (see					
	below), use this ID to reference the correct metric. [numeric]					
2	Actual Result					
	Actual result measured. [numeric]					
3	Date of Actual Result					
	End date of the most recent reporting period. [MM/DD/YYYY]					
4	Comment					
	Comments for metrics that have not been met will be valuable for OMB and agency					
	Reviewers. [500 char] (optional)					

When adding a new metric, include historical actual result information as available.

# **Available Metrics**

Please leverage the below standard metrics for End User to the extent possible. Agencies are not limited to only reporting the below metrics.

Metric Description	Unit of Measure	Target 2017	Target 2018	Measurement Condition	Reporting Frequency	Performance Measurement Category Mapping
% of all procured laptops and desktops compliant with the standard specifications	Percent	80	80	Over Target	Quarterly	2 - Strategic and Business Results
% of equipment covered by this investment that complies with the agency-wide uniform refresh cycle	Percent			Over Target	Quarterly	2 - Strategic and Business Results
Cost per agency user for Workspace/ Workstations	\$	Agency can use the PMA Benchmark Report to help set these targets		Under Target	Quarterly	2 - Strategic and Business Results
Cost per agency user for Mobile Devices	\$			Under Target	Quarterly	2 - Strategic and Business Results
Cost per agency user for End User Software	\$			Under Target	Quarterly	2 - Strategic and Business Results
Cost per agency user for Network Printers	\$			Under Target	Quarterly	2 - Strategic and Business Results
Cost per agency user for Conferencing & AV	\$			Under Target	Quarterly	2 - Strategic and Business Results
Cost per agency user	\$			Under Target	Quarterly	2 - Strategic and

for IT Helpdesk					Business Results
Cost per agency user for Deskside Support	\$		Under Target	Quarterly	2 - Strategic and Business Results
Help Desk Services -Time to First Response	Minutes		Under Target	Monthly	1 - Customer Satisfaction (Results)
Help Desk Services - First Call Resolution Rate	%	Agency can use the PMA Benchmark Report to help set these targets	Over Target	Monthly	1 - Customer Satisfaction (Results)
Help Desk Services - Abandonment Rate	%	Agency can use the PMA Benchmark Report to help set these targets	Under Target	Monthly	1 - Customer Satisfaction (Results)

#### APPENDIX A. LEGAL REGULATORY AUTHORITIES

The Federal Government must effectively manage its portfolio of capital assets to ensure scarce public resources are wisely invested. Capital programming integrates the planning, acquisition, and management of capital assets into the Budget decision-making process. It is intended to assist Agencies in improving asset management and in complying with the results-oriented requirements of:

- The Federal Information Technology Acquisition Reform (FITARA) is Title VIII Subtitle D Sections 831-837 of <u>H.R.3979 Carl Levin and Howard P. "Buck" McKeon National Defense</u> Authorization Act for Fiscal Year 2015.
- The Clinger-Cohen Act of 1996, which requires Agencies to use a disciplined CPIC process to acquire, use, maintain, and dispose of IT in alignment with the agency's EA planning processes.
   OMB policy for the management of Federal information resources is detailed in <u>Circular No. A-130 (P.L. 104-106)</u>, Management of Federal Information Resources.
- The Government Performance and Results Act (GPRA) of 1993, which establishes the foundation
  for Budget decision making to achieve strategic objectives in order to meet agency mission
  objectives. Instructions for preparing strategic plans, annual performance plans, and annual
  program performance reports are provided in Part 6 of OMB Circular No. A-11, Section 220
  (P.L. 103-62).
- The <u>GPRA Modernization Act of 2010 (P.L. 111-352)</u>, which requires quarterly performance assessments of Federal Government priorities and establishes Agency Performance Improvement Officers and the Performance Improvement Council.
- The Federal Managers Financial Integrity Act of 1982 (P.L. 97-255), Chief Financial Officers Act of 1990 (CFO Act) (P.L. 101-576), and Federal Financial Management Improvement Act of 1996 (P.L. 104-208), which require accountability of financial and program managers for financial results of actions taken, control over the Federal Government's financial resources, and protection of Federal assets. OMB policies and standards for developing, operating, evaluating, and reporting on financial management systems are contained in Circular No. A-127, Financial Management Systems and OMB Circular No. A-136.
- The Paperwork Reduction Act of 1995 (P.L. 96-511), which requires Agencies to perform their information resources management activities in an efficient, effective, and economical manner.
- The <u>Federal Information Security Management Act (FISMA) of 2002 (P.L. 107-347)</u>, which requires Agencies to integrate IT security into their capital planning and EA processes, conduct annual IT security reviews of all programs and systems, and report the results of those reviews to OMB.
- The E-Government Act of 2002 (P.L. 107–347), which requires Agencies to support Governmentwide E-Government (E-Gov) initiatives and to leverage cross-agency opportunities to further E-Gov. The Act also requires Agencies to establish a process for determining which government information the agency intends to make available and accessible to the public on the Internet and by other means. In addition, the Act requires Agencies to conduct and make publicly available privacy impact assessments (PIAs) for all new IT Investments, administering information in an identifiable form collected from or about members of the public.
- The National Technology Transfer and Advancement Act of 1995 (P.L. 104-113) and OMB Circular No. A-119, which state that voluntary consensus standards are the preferred type of standards for Federal Government use. When it would be inconsistent with law or otherwise impractical to use a voluntary consensus standard, Agencies must submit a report to OMB through NIST describing the reason(s) for the agency's use of government-unique standards in lieu of voluntary consensus standards.
- The Federal Records Act (44 U.S.C. Chapters 21, 29, 31, and 33), which requires Agencies to establish standards and procedures to ensure efficient and effective records management. The National Archives and Records Administration (NARA) issues policies and guidance for

- Agencies to meet their records management goals and requirements. NARA also provides policies and guidance for planning and evaluating Investments in electronic records management.
- The Privacy Act of 1974 (5 U.S.C. § 552a), which is an omnibus "code of fair information practices" that attempts to regulate the collection, maintenance, use, and dissemination of personal information by Federal executive branch Agencies.
- NIST Special Publication 800-146 concepts and definitions regarding cloud computing.
- Recent OMB IT policies and guidance, including:
- Federal Information Technology Shared Services Strategy
- The Common Approach to Federal Enterprise Architecture
- The Federal Enterprise Architecture, Version 2.0
- Contracting Guidance to Support Modular Development
- The Federal Cloud Computing Strategy
- <u>Digital Government Strategy: Building a 21st Century Platform to Better Serve the American</u> People
- Security Authorization of Information Systems in Cloud Computing Environments (FedRAMP)
- National Strategy for Information Sharing and Safeguarding
- OMB memo M-11-29 Chief Information Officer Authorities
- OMB memo M-13-08 Improving Financial Systems Through Shared Services
- OMB memo M-13-09 Fiscal Year 2013 PortfolioStat Guidance: Strengthening Federal IT Portfolio Management
- OMB memo M-13-13 Open Data Policy-Managing Information as an Asset
- OMB memo M-13-14 Fiscal Year 2016 Budget Guidance
- OMB memo M-14-03 Enhancing the Security of Federal Information and Information Systems
- OMB memo M-14-08 Fiscal Year 2015 PortfolioStat
- OMB memo M-15-14 Management and Oversight of Federal Information Technology
- OMB memo M-16-11 Improving Administrative Functions Through Shared Services
- Executive Order 13514, Federal Leadership in Environmental, Energy, and Economic Performance
- Executive Order 13423, Strengthening Federal Environmental, Energy, and Transportation Management
- Executive Order 13642, Making Open and Machine Readable the New Default for Government Information, May 9, 2013
- Executive Order 13587, Structural Reforms to Improve the Security of Classified Networks and the Responsible Sharing and Safeguarding of Classified Information
- Federal Acquisition Regulation, including subchapter B, parts 5 through 12 and part 23
- Federal Management Regulation, including subchapters B and C
- Energy Independence and Security Act of 2007 (P.L. 110-140), including sections 431 through 435 and 523 through 525
- Energy and Policy Act of 2005 (P.L. 109–58), including sections 103, 104, 109, and 203

# APPENDIX B. CODING INSTRUCTIONS FOR SHARED SERVICES INVESTMENTS

For Agencies' shared services Investments which are not included in the two tables below, these should be coded "48" for the "Shared Services Category" field in the IT Portfolio Summary.

E-Gov and LoB Initiative Investments (Shared Services Category Code "24")				
E-Gov or LoB Initiative	Acronym	Managing Partner Agency	Includes	Shared Services Identifier
Benefits.Gov		Labor		0020
Budget Formulation and Execution LoB	BFELoB	Education		3200
Disaster Assistance Improvement Plan		DHS		4100
E-Rulemaking		EPA		0060
Federal Health Architecture LoB	FHALoB	HHS		1400
Financial Management LoB	FMLoB	Treasury	Former GMLoB	1100
Geospatial LoB	GeoLoB	Interior		3100
Grants.Gov		HHS		0160
Human Resources LoB	HRLoB	OPM		1200
Integrated Award Environment	IAE	GSA	Former IAE-Loans & Grants	0230
Performance Management LoB	PMLoB	GSA		0900
Federal PKI Bridge	FPKI	GSA		0090
Recreation.Gov		USDA		0010
Security, Suitability, and Credentialing LoB	SSCLoB	OPM	New UII ending assigned for FY17 process.	1250
USAJOBS	USAJOBS	OPM	Former RecruitOnestop	1218
USA Services		GSA		0040

OMB M-16-11 defined shared service providers as providers designated by Treasury FIT or OPM HRLOB previously and USSM going forward. The below table reflects current USSM designated shared services.

A Partner agency should list its Investment as Type 04 Funding Transfer and report funding in the Agency Funding fields. Managing Partner agency should report their Investment as a Type 01 Major Investment and reports funding from customers in the Agency Contribution fields.

USSM Designate	USSM Designated Shared Services Investments/Providers (Shared Services Category Code "36")				
Shared Service Investment	USSM De Provider	esignated Shared Service	Acronym	Includes	Shared Services Identifier
Agency Accounting Services (AAS)	Treasury	Administrative Resource Center	ARC	Financial Management	1101
HR LoB - HR Connect	Treasury	Treasury Shared Service Center	TSSC	Core HR	1201
Defense Civilian Personnel Data System	DoD	Defense Civilian Personnel Advisory Service	DCPAS	Core HR	1202
Defense Civilian Pay System	DoD	Defense Finance and Accounting Service	DFAS	Payroll	1203
IBC FMLoB Shared Service Provider	DOI	Interior Business Center	IBC	Financial Management	1102
IBC Shared Service Center (HRLoB)	DOI	Interior Business Center	IBC	Core HR, Payroll	1204
DOTXX129: Delphi Version Two	DOT	Enterprise Services Center	ESC	Financial Management	1103
HHS Integrated Personnel Management Service	HHS	Program Support Center	PSC	Core HR	1205
Human Capital Information Technology Services	GSA	HRLoB Shared Service Center	HRLoB SSC	Core HR	1206
PAR (e-Payroll)	GSA	HRLoB Shared Service Center	HRLoB SSC	Payroll	1207
OCFO FSSP	USDA	National Finance Center	NFC	Financial Management	1104
OCFO-NFC Shared Services	USDA	National Finance Center	NFC	Core HR, Payroll	1208

# APPENDIX C. DEFINITIONS

The list of common IT Budget – Capital Planning definitions is provided below:

Term	Source Document	Definition
Adequate Incremental Development	OMB Memo M-15-14	For development of software or services, planned and actual delivery of new or modified technical functionality to users occurs at least every six (6) months.
Agency Chief Information Officer (CIO), as defined in statute	OMB Memo M-15-14	The CIO at the headquarters level of a department or establishment of the government as defined in Section 20 of OMB Circular A-11 (contrasts with "Bureau CIO").
Agile Development	Agile Manifesto	Software development that emphasizes interacting with people over rigorous process, working software instead of documentation, a focus on customer needs and learning from the experience of development.
Alternatives Analysis	Capital Programming Guide	This term refers to a method for addressing the various options for meeting the performance objectives of an Investment, including the return on Investment of the various options. The analysis is performed prior to the initial decision to implement a solution and updated periodically, as appropriate, to capture changes in the context for an Investment decision. Alternatives Analysis should be performed for Investments with projects in the planning or DME stages, whereas strictly operational Investments should instead perform operational analyses until such time as a decision is made to re-evaluate the Investment or to resume development, modernization or enhancement. This terms refers to best practices outlined in the Capital Programming Guide under "I.4-Alternatives to Capital Assets" and "Evaluate Asset Options"
Application Programming Interface (API)	IT Budget - Capital Planning Guidance	API refers to a protocol intended to be used as an interface by software components to communicate with each other. An API is a library that may include specification for routines, data structures, object classes, and variables.
Apportionment	31 U.S.C. § 1513(b); Executive Order 11541; OMB Circular A-11 Section 120	This term refers to an OMB-approved plan to use budgetary resources (31 U.S.C. § 1513(b); Executive Order 11541). It typically limits the obligations you may incur for specified time periods, programs, activities, projects, objects, or any combination thereof. It may also place limitations on the use of other resources, such as FTEs or property. An apportionment is legally binding, and obligations and expenditures (disbursements) that exceed an apportionment are a

Source Document	Definition
	violation of, and are subject to reporting under, the
	Antideficiency Act (31 U.S.C. § 1517(a)(1), (b)).
OMB Memo M-10-27	This term refers to the approved work breakdown
	structure, costs, schedule, and performance goals
	for a given Investment. For additional information
	on baselines and baseline management, see OMB
	Memo M-10-27, "Information Technology
	Investment Baseline Management Policy".
OMB Circular A-94;	Benefit-Cost Analysis refers to the recommended
Capital Planning Guide	technique to use in a formal economic analysis of
-	government programs or projects. Guidance for
	Benefit-Cost Analysis is described in OMB
	Circular A-94.
OMB Circular A-11 Section	Authority provided by federal law to enter into
20.4	financial obligations that will result in immediate or
	future outlays involving Federal Government funds.
	The basic forms of budget authority include (1)
	appropriations, (2) borrowing authority, (3) contract
	authority, and (4) authority to obligate and expend
	offsetting receipts and collections.
OMB Circular A-11 Section	This term refers to an amount available to enter into
	new obligations and to liquidate them. Budgetary
	resources are made up of new budget authority
	(including direct spending authority provided in
	existing statute and obligation limitations) and
	unobligated balances of budget authority provided
	in previous years. Direct spending authorities
	include appropriations and collections of fees
	authorized under 42 U.S.C. § 14953.
OMB Memo M-15-14	Official with the title or role of CIO within a
	principal subordinate organizational unit of the
	Agency, as defined in Section 20 of OMB Circular
	A-11, or any component organization of the
	Agency (contrasts with "Agency CIO").
FEA Consolidated Reference	This term refers to one of six (6) reference models
	of the Federal Enterprise Architecture. The BRM is
	a classification taxonomy used to describe mission
	sectors, business functions, and services that are
	performed within and between Federal Agencies
	and with external partners. It provides a functional
	view of Federal Government organizations and
	their LoBs, including mission and support business
	services opportunities for collaboration, shared
	services, and solution reuse can be identified by
	mapping IT Investments to the BRM.
Capital Programming Guide,	Capital Assets refer to land, structures, equipment,
Appendix 1	intellectual property (e.g., software), and IT
**	(including the output of IT service contracts) that
	has been acquired by the Federal Government and
	OMB Memo M-10-27  OMB Circular A-94; Capital Planning Guide  OMB Circular A-11 Section 20.4  OMB Circular A-11 Section 20.4  OMB Memo M-15-14  FEA Consolidated Reference Model Document, Version 2.3  Capital Programming Guide,

Term	Source Document	Definition
		have an estimated useful life of two years or more. See Appendix One (1) of the Capital Programming Guide for a more complete definition of capital assets.
Capital Investment (or Investment)	IT Budget - Capital Planning Guidance	This term refers to the planning, development, and acquisition of a capital asset and the management and operation of that asset through its usable life after the initial acquisition. IT capital Investments may consist of one or more assets which provide functionality in an operational (production) environment.
Capital Planning and Investment Control (CPIC)	40 U.S.C. § 11302	This term refers to a decision-making process that ensures IT Investments integrate strategic planning, budgeting, procurement, and management of IT in support of Agency missions and business needs. The CPIC process has three distinct phases: Select, Control, and Evaluate. See 40 U.S.C. § 11302 for statutory requirements and Clinger-Cohen Act of 1996.
Capital Programming	IT Budget - Capital Planning Guidance	This term refers to an integrated process within an Agency that focuses on the planning, budgeting, procurement, and management of the Agency's portfolio of capital Investments to achieve the Agency's strategic goals and objectives with the lowest overall cost and least risk.
Cloud Computing	NIST Special Publication 800-145 - The NIST Definition of Cloud Computing	Cloud computing is a model for enabling convenient, on-demand network access to a shared pool of configurable computing resources (e.g., networks, servers, storage, applications, and services) that can be rapidly provisioned and released with minimal management effort or service provider interaction. Cloud computing promotes availability and is composed of five essential characteristics (On-demand self-service, Broad network access, Resource pooling, Rapid elasticity, Measured Service); three service models (Cloud Software as a Service (SaaS), Cloud Platform as a Service (PaaS), Cloud Infrastructure as a Service (IaaS)); and, four deployment models (Private cloud, Community cloud, Public cloud, Hybrid cloud). Key enabling technologies include:  (1) fast wide-area networks,  (2) powerful, inexpensive server computers, and  (3) high-performance virtualization for commodity hardware (see NIST Special Publication 800-145 - The NIST Definition of Cloud Computing for official government definition).
Cloud Computing	IT Budget - Capital Planning Guidance	This term refers to implementation and operational costs directly attributable to the cloud computing

Term	Source Document	Definition
Spending		systems within the Investment for the specified
		year.
Cloud First	OMB Memo M-13-09	This term refers to OMB's Cloud First policy,
Policy		launched in December 2010, which is intended to
		accelerate the pace at which the government
		realizes the value of cloud computing by requiring
		Agencies to evaluate safe, secure cloud computing
		options before making any new Investments. Per
		the Federal Cloud Computing Strategy, Agencies
		should evaluate their technology sourcing plans to
		include consideration and application of cloud
		computing solutions as part of the budget process.
		Agencies should seek to optimize the use of cloud
		technologies in their IT portfolios to take full
		advantage of the benefits of cloud computing in
		order to maximize capacity utilization, improve IT
		flexibility and responsiveness, and minimize costs.
		When evaluating options for new IT deployments,
		OMB requires that Agencies default to cloud-based
		solutions whenever a secure, reliable, cost-effective
		cloud option exists. Additionally, Agencies shall
		continually evaluate cloud computing solutions
		across their IT portfolios, regardless of Investment
C-11-1	EEA Constituted Defenses	type or life cycle stage.  Collaboration tools include all software and
Collaboration Tools	FEA Consolidated Reference	
10018	Model Document, Version 2.3	services used to support digital collaboration (e.g., wiki, social media services, document/file sharing,
	<u>2.3</u>	web conferencing solutions, and text messaging,
		desktop video conferencing solutions). Capabilities
		that allow for the concurrent, simultaneous
		communication and sharing of content, schedules,
		messages and ideas within an organization:
		Threaded Discussions support the running log of
		remarks and opinions about a given topic or
		subject; Document Library supports the grouping
		and archiving of files and records on a server;
		Shared Calendaring allows an entire team as well as
		individuals to view, add and modify each other's
		schedules, meetings and activities; Task
		Management supports a specific undertaking or
		function assigned to an employee.
		• Costs include all IT related to the collaboration
		solution including software licenses, server,
		communications, and specialized hardware
		equipment, data center allocation / charges, storage,
		<ul><li>backup solution, and contractors.</li><li>Does NOT include IT costs related to e-mail,</li></ul>
		office productivity software (e.g., office software
		suites, groupware, e-mail clients), or services for
		which the Agency does not pay (e.g., OMB MAX).
		which the Agency does not pay (e.g., OND MAA).

Term	Source Document	Definition
		Does NOT include IT costs associated with
		conference-room audio or video teleconferencing as
		these are included under telecommunications.
Commodity IT	OMB Memo M-11-29;	This term refers to a category of back-office IT
	OMB Memo M-12 -10;	services whose functionality applies to most, if not
	Federal IT Shared Services	all, Agencies (e.g., infrastructure and asset
	<u>Strategy</u>	management, e-mail, hardware and software
		acquisition, and help desks). This also relates to
		OMB's PortfolioStat initiative and a CIO-lead
		business approach to the delivery of IT
		infrastructure, enterprise IT, and
		administrative/business systems that emphasizes
		pooling Agencies' purchasing power across their
		entire organization through shared services as a
		provider or consumer, instead of standing up
		separate independent services to eliminate
		duplication, rationalize the Agency's IT
		Investments, and drive down costs.
		There are three categories of Commodity IT:
		• Enterprise IT – Items that pertain to this are: E-
		mail; Collaboration; Identity and Access
		Management; IT Security (Not Identity and Access
		Mgmt.); and Web Hosting, Infrastructure, and
		Content.
		• IT Infrastructure - Items that pertain to this are:
		Desktop Systems; Mobile Devices; Mainframes and
		Servers; and Telecommunications.
		• Business Systems - Items that pertain to this are:
		Financial Management; Human Resources
		Management; Grants-Related Federal Financial
		Assistance; Grants-Related Transfer to State and
		Local Governments.
Community	NIST Special Publication	This term refers to cloud computing technology in
Cloud	800-145 - <u>The NIST</u>	which the cloud infrastructure is provisioned for
	Definition of Cloud	exclusive use by a specific community of
	Computing	consumers from organizations that have shared
		concerns (e.g., mission, security requirements,
		policy, and compliance considerations). It may be
		owned, managed, and operated by one or more of
		the organizations in the community, a third party, or
		some combination of them, and it may exist on or
		off premises (see NIST Special Publication 800-145
Contributions	IT Dudget Conite! Plansing	-The NIST Definition of Cloud Computing.
Contributions	IT Budget - Capital Planning	This term refers to both monetary contributions, or
(or Expected	<u>Guidance</u>	a dollar-equivalent of In-kind services and fees for
Contributions)		services provided by a partner Agencies/sub-
		Agencies to managing partners or shared service
		providers. Contributions can collected from partner
		Agencies or partner sub-Agencies by either Multi-

Term	Source Document	Definition
		Agency collaborations or Intra-Agency shared
		services.
		<ul> <li>Contributions represents the sum portion for all</li> </ul>
		funds collected by the managing partner of the
		shared service.
		<ul> <li>Fee-for-service (a type of contribution) are</li> </ul>
		typically use the Economy Act, 31 U.S.C. § 1535 as
		the authorization for the transfer of funds. Other
		monetary contributions or in-kind equivalents
		contributions typically use the Clinger-Cohen Act
		of 1996, 40 U.S.C. § 1424.
Cost	Capital Planning Guide	Defined in Statement of Federal Financial
		Accounting Concepts (SFFAC) No. 1, Objectives
		of Federal Financial Reporting, as the monetary
		value of resources used. Defined more specifically
		in Statement of Federal Financial Accounting
		Standards (SFFAS) No. 4, Managerial Cost
		Accounting Concepts and Standards for the Federal
		Government, as the monetary value of resources
		used or sacrificed or liabilities incurred to achieve
		an objective, such as to acquire or produce a good
		or to perform an activity or service. Depending on
		the nature of the transaction, cost may be charged to
		operations immediately (i.e., recognized as an
		expense of the period) or to an asset account for
		recognition as an expense of subsequent periods. In
		most contexts within SFFAS No. 7, Accounting for Revenue and Other Financing Sources, "cost" is
		used synonymously with expense.
Cost Avoidance	OMB Circular A-131	An action taken in the immediate time frame that
Cost Avoidance	OND Circular A-151	will decrease costs in the future. For example, an
		engineering improvement that increases the mean
		time between failures and thereby decreases
		operation and maintenance costs is a cost avoidance
		action (as defined in OMB Circular A-131).
Cost Savings	OMB Circular A-131	Cost Saving refers to the reduction in actual
8.		expenditures to achieve a specific objective (as
		defined in OMB Circular A-131).
Critical Path	OMB E-Gov	An activity in which a delay in completion causes a
		corresponding delay in the ultimate completion of
		the project by at least an equal amount of time.
Data Center	OMB Memo M-16-19	"For the purposes of this memorandum, rooms with
		at least one server, providing services (whether in a
		production, test, staging, development, or any other
		environment), are considered data centers.
		However, rooms containing only print servers,
		routing equipment, switches, security devices (such
		as firewalls), or other telecommunications
		components shall not be considered data centers."

Term	Source Document	Definition
Data Center and	IT Budget - Capital Planning	Tiered data center facilities that house and protect
Cloud Standard	Guidance	critical IT equipment including the space, power,
Investment		environment controls, racks, cabling and "smart
III v estillelle		hand" support. Compute capabilities in all industrial
		capacity form factors and specifically including
		high-performance computing capabilities. Cloud
		capabilities including PaaS and IaaS. Online and
		network attached storage.
Dataset	OMB Memo M-13-13	This term refers to a collection of structured data
Dataset	OND Memo W-13-13	presented in tabular or non-tabular form (per OMB
		M-13-13 Open Data Policy-Managing Information
		as an Asset).
Defense	IT Budget - Capital Planning	DAWIA of 1990 (P.L. 101-510) refers to a
Acquisition	Guidance	congressional act that established for the
Workforce	<u>Outdance</u>	Department of Defense an Acquisition Corps to
		1 1
Improvement Act (DAWIA)		professionalize the acquisition workforce in the
of 1990 (P.L.		DoD through education, training, and work
101-510)		experience.
Dependency	IT Budget - Capital Planning	Dependency refers to the identification of
Dependency	Guidance	relationships between projects and operational
	Guidance	assets within an Investment as well as the
		identification of relationships between Investments.
		Action taken by one affects the other. Identification
		of dependencies is critical to the management of
		project, program, and portfolio risk.
Desktop and	OMB Circular A-11 (2010)	Desktop and Laptop systems are defined as "End
Laptop systems	OMB Circulal A-11 (2010)	User Systems" that can consist of any of the
Laptop systems		following: desktops and laptops, printers (both
		individual and shared), print servers; and scanners.
		This category includes the local hardware and
		software (PC operating systems, office automation
		suites) cost associated with the device as well as
		any related support costs (excluding help desk).
		Desktops and laptops
		Peripherals (scanners, fingerprint scanners, etc.)
		• Software/Desktop Applications (PC operating
		systems, office automation suites)
		• Local printers, shared printers, fax machines or
		the cost of supplies (e.g., toner and paper)
Development,	IT Budget - Capital Planning	DME refers to projects and activities leading to new
Modernization,	Guidance	IT assets/systems, as well as projects and activities
and	Guidance	that change or modify existing IT assets to
Enhancement		substantively improve capability or performance,
(DME)		
(DME)		implement legislative or regulatory requirements, or
		meet an Agency leadership request. DME activity
		may occur at any time during a program's life
		cycle. As part of DME, capital costs can include
		hardware, software development and acquisition

Term	Source Document	Definition
		costs, commercial off-the-shelf acquisition costs, government labor costs, and contracted labor costs for planning, development, acquisition, system integration, and direct project management and overhead support.
Disposition Cost	IT Budget - Capital Planning Guidance	Disposition Cost refers to the cost of retiring a capital asset once its useful life is completed or a replacement asset has superseded it; disposition costs may be included in operational activities near the end of the useful life of an asset.
Earned Value Management (EVM)	American National Standards Institute (ANSI)/Electronic Industries Alliance (EIA) Standard– 748–1998, Earned Value Management Systems. Additional information on EVMS is available at www.acq.osd.mil/evm.	EVM refers to an integrated management system that coordinates the work scope, schedule, and cost goals of a program or contract, and objectively measures progress toward these goals. EVM is a tool used by program managers to:  (1) quantify and measure program/contract performance,  (2) provide an early warning system for deviation from a baseline,  (3) mitigate risks associated with cost and schedule overruns, and  (4) provide a means to forecast final cost and schedule outcomes.  The qualities and operating characteristics of earned value management systems (EVMS) are described in American National Standards Institute  (ANSI)/Electronic Industries Alliance (EIA) Standard–748–1998, Earned Value Management Systems. Additional information on EVMS is available at <a href="https://www.acq.osd.mil/evm">www.acq.osd.mil/evm</a> .
E-mail	FEA Consolidated Reference Model Document, Version 2.3	Electronic mail is the exchange of computer generated and stored messages by telecommunication. An e-mail can be created manually via messaging applications or dynamically/ programmatically such as automated response systems. For Agencies that have outsourced e-mail services to another Agency or vendor, this is the obligation for e-mail related costs.  • Costs should include the full cost of the e-mail solution including software licenses, server and communications hardware, equipment, data center allocation/charges, storage, backup solution, and contractors.  • Does not include the cost of the end user client computing device/software or the telecommunications cost for the LAN/WAN/wireless costs.
Enterprise	OMB Circular A-130	This term refers to the strategic, business, and

Term	Source Document	Definition
Architecture		technology and documentation of the current and
(EA)		desired relationships among business and
		management processes and IT of an organization.
		An EA includes the rules and standards and systems
		life cycle information to optimize and maintain the
		environment which the Agency wishes to create and
		maintain through its IT portfolio. An EA must
		provide a strategy that enables the Agency to
		support its current state and provides a roadmap for
		transition to its target environment. An EA defines
		principles and goals and sets a direction on such
		issues as the promotion of interoperability, open
		systems, publics access, end-user satisfaction, and
		IT security.
Enterprise	OMB Memo M-13-09	This term refers to a document that describes the
Roadmap		business and technology plan for the entire
		organization using EA methods. The Roadmap
		provides current views, future views, and transition
		plans at an appropriate level of detail for all IT
		Investments, services, systems, and programs. The
		Enterprise Roadmap also contains an IT asset
		inventory using the FEA Reference Models and
		other attachments or appendices for CPIC, EA,
		shared service, and other planning products
		requested by OMB that provide additional
		information regarding Roadmap plans.
Epic	Forthcoming Agile	An Epic is the total number of sprints needed to
	Development GuidanceAgile	complete a release as determined by Product Owner
	Methodology	or Manager.
		Example: Release 1:
		Epic 1:
		Sprint 1
		User Stories 1-4 Sprint 2
		User Stories 5-8
End User	IT Budget - Capital Planning	End User includes:
Standard	Guidance	Client compute physical desktops, portable laptops,
Investment	Guidanee	thin client machines, peripherals (including
nivestment		monitors, pointer devices and attached personal
		printers) used by individuals to perform work
		Client compute tablets, smart phones (iOS,
		Android, Windows Mobile) and apps used by
		individuals to perform work.
		Client related software used to author, create,
		collaborate and share documents and other content.
		Examples include email, communications,
		messaging, word processing, spreadsheets,
		presentations, desktop publishing, graphics and
		productions, desired profishing, graphics and

Term	Source Document	Definition
		others. Audio and video conferencing equipment typically used in conference rooms and dedicated telepresence rooms to enable workforce communications.  Centralized Tiered help desk resources that handle user requests, answer questions and resolve issues.  Local support resources that provide on-site support for moves, adds, changes and hands on issue resolution.
Evaluation (by Agency CIO)	IT Budget - Capital Planning Guidance	This term refers to the CIO's best judgment of the current level of risk for an Investment in terms of its ability to accomplish its goals (40 U.S.C. § 11315(c)(2)). The evaluation should be informed by the following factors, including, but not limited to: risk management, requirements management, contractor oversight, historical performance, human capital and other factors that the CIO deems important to the forecasting future success. Each evaluation should include narrative to address/explain the rating. This is particularly important whenever the rating has changed since the last evaluation.
Federal Acquisition Certification for Program and Project Managers (FAC-P/PM)	FAC-P/PM	Federal Acquisition Certification for Program and Project Managers (FAC-P/PM) refers to a certification program that was established to clearly identify general training and experience requirements for program and project managers (PMs) in civilian Agencies. The FAC-P/PM focuses on essential competencies needed for program managers and PMs. The certification program does not include functional or technical competencies, such as those for IT or Agency-specific competencies. Defense Agencies have a similar certification program under DAWIA. Agencies were required to be compliant with FAC-P/PM starting in FY 2008. Available levels are Entry/Apprentice, Mid/Journeyman, and Expert/Advanced for FAC-P/PM and 1, 2, and 3 for DAWIA.
Federal Enterprise Architecture (FEA)	IT Budget - Capital Planning Guidance	This term refers to a business-based documentation and analysis framework for Agency and governmentwide improvement. The FEA provides standardized methods to describe the relationship between an Agency's strategic goals, business functions, and enabling technologies at various levels of scope and complexity. The FEA is comprised of documentation in six domain areas

Term	Source Document	Definition
	-	(strategic goals, business services, data and
		information, systems and applications,
		infrastructure, and security) that includes required
		and elective artifacts. More information about the
		FEA is available in The Common Approach to
		Federal Enterprise Architecture (OMB, May 2,
		2012) and at FEA Reference Model document
		library.
FEA Mapping	FEA Consolidated Reference	This term refers to the unique identifiers for the
Codes	Model Document, Version	information contained in the FEA Reference
Coucs	2.3	Models. The mapping codes are used to align
	<u>2.3</u>	information reported by Agencies back to a
		common FEA taxonomy. Use of the Reference
		Models provides a common vocabulary and
		framework to relate information captured across the
		Federal Government. The first three-digit code
		indicates the primary service area served by this
		Investment (the three-digit BRM service code). The
		second through fifth three-digit codes indicate the
		secondary services associated with this Investment.
		Guidance on the codes for these mappings can be
		found at FEA Reference Model document library.
Federal IT	www.itdashboard.gov	This term refers to a website
Dashboard	www.ndashboard.gov	(www.itdashboard.gov) that enables Federal
(ITDB)		Agencies, industry, the general public, and other
(IIDD)		stakeholders to view details regarding the
		performance of Federal IT Investments. The ITDB
		is used by the Administration and Congress to
		inform budget and policy decisions.
Financial	OMB Circular A-123,	This term refers to systems necessary to support
Management	Appendix D (formerly OMB	financial management, including automated and
Systems	Circular A-127).	manual processes, procedures, controls, data,
Systems	Circular 11 121).	hardware, software, and support personnel
		dedicated to the operation and maintenance of
		system functions. The following are examples of
		financial management systems: core financial
		systems, procurement systems, loan systems, grants
		systems, payroll systems, budget formulation
		systems, billing systems, and travel systems (see
		OMB Circular A-127 for additional information
		and guidance).
Full Funding	OMB Circular A-11, Section	Full Funding means appropriations are enacted
	31.5	sufficient to complete a useful segment of a capital
	<del></del>	project or Investment (or the entire project or
		Investment, if it is not divisible into useful
		segments) before any obligations for the useful
		segment (or project or Investment) may be incurred.
		Incrementally funding the planning and acquisition
		of capital assets (or useful segments), without
		or captur abboth (or abertar beginning), without

Term	Source Document	Definition
		certainty if or when future funding will be
		available, can result in poor planning, inadequate
		justification of asset acquisition, higher acquisition
		costs, cancellation of projects, the loss of sunk
		costs, or inadequate funding to maintain and
		operate the assets. Requests for procurement
		programs must provide for full funding of the entire
		cost (see Section 31.5 of OMB Circular A-11 and
		the Capital Programming Guide).
Functional/Busi	IT Budget - Capital Planning	This term refers to the Agency official who is
ness Sponsor	Guidance	responsible for the program or function supported
		or implemented by the Investment (44 U.S.C. §
		3501 (a) (4)).
		The sponsor is responsible for expressing the value
		of, ensuring successful implementation of, and
		providing accurate and timely data for the IT
		Investment to the Agency CIO and OMB. The
		designated person may (or may not) be the same as
		the "Business Process owner/Subject Matter
		Expert" serving on the IPT. Each major and non-
		major IT Investment must include the name of the
		functional/business sponsor as well as the
		individual's title.
Funding	Capital Planning Guide	There are two types of funding for projects:
		(1) Full funding means that appropriations are
		enacted that are sufficient in total to complete a
		useful segment of a capital project (Investment)
		before any obligations may be incurred for that
		segment. When capital projects (Investments) or
		useful segments are incrementally funded, without
		certainty if or when future funding will be
		available, it can result in poor planning, acquisition
		of assets not fully justified, higher acquisition costs,
		projects (Investments) delays, cancellation of major projects (Investments), the loss of sunk costs, or
		inadequate funding to maintain and operate the
		assets. Budget requests for full acquisition propose
		for full funding.
		(2) Incremental (annual) funding means that
		appropriations are enacted that only fund an annual
		or other part of a useful segment of a capital project
		(Investment). OMB or the Congress may change
		the Agency's request for full finding to incremental
		funding in order to accommodate more projects in a
		year than would be allowed with full funding.
Funding Source	IT Budget - Capital Planning	Funding Source refers to the direct appropriation or
	Guidance	other budgetary resources an Agency receives for
		an IT Investment. When "original paying accounts"
		within Agencies are transferring resources to a

Term	Source Document	Definition
Term	Source Document	different Agency account that ultimately supports the IT Investment (for example, when bureau accounts are paying into a central CIO office account or a working capital fund), the funding source provided in Agency IT Investment Portfolio should be the account that ultimately pays contracts and other costs for the Investment directly (not the original account(s) for the funds); the point of execution. Note: For Agencies on the ITDB, funding sources are planned as the primary drivers in the algorithm to display "spending by bureau," rather than using the bureau code associated with
		Investments. It is critical that valid OMB Budget Account (funding source) codes be provided for each funding source in Agency submissions.
Funding Transfer Investment	IT Budget - Capital Planning Guidance	This term refers to the portion of funding a partner Agency provides funding contributions to another IT Investment. The description of the IT Investment should indicate the UII of the managing partner Investment.
Government Information	OMB Circular A-130	Government Information refers to information created, collected, processed, disseminated, or disposed of by or for the Federal Government.
Gross Savings	IDC	The amount of cost savings (per Circular A-131) on an annual basis without taking into account the one-time costs of implementing the cost savings or cost avoidance strategy (as defined in <a href="OMB Circular A-131">OMB Circular A-131</a> ).
Help desk (End User Support)	FEA Business Reference Model v 3.0	Help Desk Services involves the operation of a service center to respond to government and contract employees' end user device and software support needs (includes, but is not limited to, costs related to employees, contractors, and ticket management software).
Hybrid Cloud	NIST Special Publication 800-145 - The NIST Definition of Cloud Computing	Cloud computing technology in which the cloud infrastructure is a combination of two or more distinct cloud infrastructures (private, community, or public) that remain unique entities, but are bound together by standardized or proprietary technology that enables data and application portability (e.g., cloud bursting for load balancing between clouds) (see NIST Special Publication 800-145 - The NIST Definition of Cloud Computing for official government definition).
Identity and Access Management	OMB Circular A-11 (2010)	Includes funding of activities required to implement HSPD-12 and the Federal Identity, Credentialing and Access Management (FICAM) roadmap segment architecture requirements as directed by OMB. This includes but is not limited to HSPD-12

Term	Source Document	Definition
		PIV Card deployment and operations, logical PIV
		Card access implementations, to include network
		and application access, identity management
		systems, physical access control systems, etc.
		• Costs include all IT related to identity and access
		management including cost of PIV cards,
		certificates, software licenses, server and
		communications hardware, equipment, data center
		allocation/charges, storage, backup solution and
		contractors.
Information	44 U.S.C. § 3506(b)(2);	IRM Strategic Plan refers to a document that
Resources	OMB Circular A-130	addresses all information resources management of
Management	OND Circular 11 130	an Agency. Agencies must develop and maintain
(IRM) Strategic		their IRM strategic plans as required by 44 U.S.C. §
Plan		3506(b)(2) and OMB Circular A-130. IRM strategic
1 Ian		plans should support the Agency's strategic plan
		that is required in OMB Circular A-11; provide a
		description of how information resources
		management activities help accomplish the
		Agency's missions delivery area and program
		decisions; and ensure IRM decisions are integrated
		with management support areas, including
		organizational planning, budget, procurement,
		financial management, and human resources
T.C.	OMP.M. M.04.25	management.
Information	OMB Memo M-04-25	This term refers to all functions pertaining to the
Security		protection of federal information and information
		systems from unauthorized access, use, disclosure,
		disruptions, modification, or destruction, as well as
		the creation and implementation of security
		policies, procedures and controls. It includes the
		development, implementation, and maintenance of
		security policies, procedures, and controls across
		the entire information life cycle. These functions
		should include implementation and activities
		associated with NIST 800-37, Security Awareness
		training (but not the technical infrastructure
		required for the delivery of training), FISMA
		compliance reporting, development of a security
		policy, and security audits and testing.
		• IT security should include systems that oversee
		Agency IT needs.
		<ul> <li>Do Not Include IT costs related to Identity or</li> </ul>
		Access Management systems/solutions.
		<ul> <li>Do Not Include physical protection of an</li> </ul>
		organization (e.g., guards, cameras, and facility
		protection).
Information	44 U.S.C. § 3502;	Information System refers a discrete set of
System	OMB Circular A-130	information resources organized for the collection,

Term	Source Document	Definition
		processing, maintenance, use, sharing, transmission,
		or dissemination of information, in accordance with
		defined procedures, whether automated or manual
		(see Circular A-130 and 44 U.S.C. § 3502).
Information	OMB Memo M-15-14	IT is defined as:
Technology (IT)	OMB Memo M-15-14	A. Any services or equipment, or interconnected system(s) or subsystem(s) of equipment, that are used in the automatic acquisition, storage, analysis, evaluation, manipulation, management, movement, control, display, switching, interchange, transmission, or reception of data or information by the Agency; where  B. such services or equipment are 'used by an Agency' if used by the Agency directly or if used by a contractor under a contract with the Agency that requires either use of the services or equipment, or requires either use of the services or equipment to a significant extent in the performance of a service or the furnishing of a product.  C. IT includes computers, ancillary equipment (including imaging peripherals, input, output, and
		storage devices necessary for security and surveillance), peripheral equipment designed to be controlled by the central processing unit of a computer, software, firmware and similar procedures, services (including provisioned services such as cloud computing and support services that support any point of the life cycle of the equipment or service), and related resources.  D. IT Includes High Performance Computing (HPC) capabilities including capabilities that are not commodity in nature.  E. IT does not include any equipment that is acquired by a contractor incidental to a contract that
		does not require use of the equipment.
IT Investment	OMB Circular A-11 Section 55	This term refers to the expenditure of IT resources to address mission delivery and management support. An IT Investment may include a project or projects for the development, modernization, enhancement, or maintenance of a single IT asset or group of IT assets with related functionality, and the subsequent operation of those assets in a production environment. All IT Investments should have a defined life cycle with start and end dates, with the end date representing the end of the currently estimated useful life of the Investment, consistent with the Investment's most current alternatives analysis if applicable.  When the asset(s) is essentially replaced by a new system or technology, the replacement should be

Term	Source Document	Definition
		reported as a new, distinct Investment, with its own
		defined life cycle information.
IT Program	IT Budget - Capital Planning	IT Program Managers and IT Project Managers
Managers and	<u>Guidance</u>	refers to the IPT members responsible for IT
IT Project		Investments and lead the required IPT for the
Managers		Investment. In some cases, IT program managers
		and PMs can hold positions in other classification
		series; however they must still meet the requisite Federal certification and/or IT program
		management experience requirements. Further
		definitions are available in the Office of Personnel
l		Management's Job Family Standard for
		Administrative Work in the Information
		Technology Group (series 2200 in the Federal
		Classification and Job Grading Systems).
IT Resources	OMB Memo M-15-14	IT Resources is defined as:
		A All Agency budgetomy recovered and are all
		A. All Agency budgetary resources, personnel, equipment, facilities, or services that are primarily
		used in the management, operation, acquisition,
		disposition, and transformation, or other activity
		related to the life cycle of IT;
		10.0000 10 0.00 0.00 0.1 11,
		B. acquisitions or Inter-Agency agreements that
		include IT and the services or equipment provided
		by such acquisitions or Inter-Agency agreements;
		but
		C. does not include grants to third parties which
		establish or support IT not operated directly by the
		Federal Government.
IT Systems for	40 U.S.C. § 5141 & 5142	Any telecommunications or information system
National		operated by the United States Government, the
Security		function, operation, or use of which:
		1. involves intelligence activities;
		2. involves cryptologic activities related to national
		security;
		3. involves command and control of military forces;
		4. involves equipment that is an integral part of a
		weapon or weapons system; or
		5. subject to subsection (b), is critical to the direct fulfillment of military or intelligence missions.
		(b) LIMITATION. Subsection (a)(5) does not
		include a system that is to be used for routine
		administrative and business applications (including
		payroll, finance, logistics, and personnel
		management applications). National Security
		Systems are required to report as a part of the
		Capital Planning process.

Term	Source Document	Definition
Information Security Continuous Monitoring (ISCM)	FISMA	A system which provides ongoing observation, assessment, analysis, and diagnosis of an organization's cybersecurity: posture, hygiene, and operational readiness. For more information, please visit <a href="https://www.performance.gov/node/3401/view?view=public">https://www.performance.gov/node/3401/view?view=public</a>
Infrastructure as a Service (IaaS) Cloud Computing	NIST Special Publication 800-145 - The NIST Definition of Cloud Computing	The capability provided to the consumer to provision processing, storage, networks, and other fundamental computing resources where the consumer is able to deploy and run arbitrary software, which can include operating systems and applications. The consumer does not manage or control the underlying cloud infrastructure but has control over operating systems, storage, and deployed applications; and possibly limited control of select networking components (e.g., host firewalls) (see NIST Special Publication 800-145 - The NIST Definition of Cloud Computing for official government definition).
Integrated Program/ Project Team (IPT)	Capital Planning Guide	A multi-disciplinary team led by a program/project manager responsible and accountable for planning, budgeting, procurement and life-cycle management of the Investment to achieve its cost, schedule, and performance goals. Team skills include: budgetary, financial, capital planning, procurement, user, program, architecture, earned value management, security, and other staff as appropriate. In order for OMB to approve the Investment budget, an IPT must include at a minimum: a qualified, fully dedicated IT program manager; a contracting specialist, if applicable; an IT specialist; an IT security specialist; and a business process owner or subject matter expert (SME). Other members of the IPT might include enterprise architects; IT specialists with specific expertise in data, systems, or networks; capital planners; or performance specialists. Key members of the IPT should be colocated during the most critical junctures of the program, to the maximum extent possible. Agencies should establish IPT members' individual performance goals to hold team members accountable for both individual functional goals and the overall success of the program. The Investment IPT should be defined in a program or an IPT charter.
Inter-Agency Acquisition	31 U.S.C. § 1535	Inter-Agency Acquisition refers to the use of the Federal Supply Schedules; a Multi-Agency contract (i.e., a task order or delivery order contract

Term	Source Document	Definition
		established by one Agency for use by multiple
		government Agencies to obtain supplies and
		services, consistent with the Economy Act, <u>31</u>
		<u>U.S.C. § 1535</u> ) or a governmentwide acquisition
		contract (i.e., a task order or delivery order contract
		for IT established by one Agency for
		Governmentwide use operated by an executive
		agent, as designated by OMB pursuant to Section
IT A soot	Capital Dragramming Cuida	11302(3) of the Clinger-Cohen Act of 1996).  This term refers to anything (tangible or intangible)
IT Asset	Capital Programming Guide	
		that has value to an organization, including, but not limited to: a computing device, IT system, IT
		network, IT circuit, software (both an installed
		instance and a physical instance), virtual computing
		platform (common in cloud and virtualized
		computing), and related hardware (e.g., locks,
		cabinets, keyboards) as well as people and
		intellectual property (including software). Assets
		are the lowest level at which IT is planned,
		acquired, implemented, and operated.
IT Management	IT Budget - Capital Planning	A standard Investment category to capture all costs
Investment	Guidance	associated with IT Management and Strategic
		Planning (including CIO and other senior
		leadership FTE costs), Enterprise Architecture,
		Capital Planning, Project Management Offices, IT
		Budget/Finance, and IT Vendor Management, 508
		Compliance, general IT policy and reporting, and
		IT Governance. This may include Investments
		mapped to FEA BRM "Executive Direction and
TTD M':	TED 1 ( C : 1D)	Management."
IT Migration	IT Budget - Capital Planning	This term refers to the migration costs associated
Investment	Guidance	with systems in a Shared Service partner Agency
		that are not captured by the managing partner when
		the partner Agency is migrating to the shared system. The description of the IT Investment should
		indicate the UII of the major IT Investment of the
		managing partner.
IT Security and	IT Budget - Capital Planning	A standard Investment category to capture all costs
Compliance	Guidance	associated with IT Security resources setting policy,
Investment		establishing process and means, and measuring
		compliance and responding to security breaches.
		Additionally, the Investment captures costs
		associated with IT compliance such as establishing
		controls and measuring compliance to relevant legal
		and compliance requirements. The Investment also
		includes costs associated with privacy but does not
		include mission (non-IT) security and compliance.
IT Service	<u>ISO 20000</u>	A means of delivering IT, in combination with any
		inherent people or processes, of value to customers

Term	Source Document	Definition
		by facilitated outcomes customers want to achieve
		without the ownership of specific costs and risks.
		(See: <u>ISO 20000</u> )
Iteration / Sprint	Agile Methodology	A distinct sequence of activities with a baselined
		plan and valuation criteria resulting in a release.
Life Cycle Costs	Capital Programming Guide;	Life Cycle Costs refers to all Investment costs
	OMB Circular A-131	(including government FTEs) from the
		commencement of the Investment through its
		estimated useful life (or the composite estimated
		useful life of the assets within the Investment),
		independent of the funding source (e.g., revolving
		fund, appropriated fund, working capital fund, trust
		fund). For more information about life cycle costs,
		see the Capital Programming Guide of OMB
		Circular A-11 and OMB Circular A-131.
Mainframes and	OMB Circular A-11 (2010)	This term refers to a subset of the Mainframes and
Servers		Servers Systems & Support apportionment
		category. The definition for this data center
		commodity IT area applies equally to any data
		processing environment (such as production,
		backup, DR/COOP, test, development, etc.) and
		typically includes:
		Hardware (storage controllers, storage servers):
		Includes all dedicated storage hardware devices
		such as controllers, servers, disk arrays, tape
		libraries, and optical jukeboxes, as well as supplies (media) used to store data offline such as tapes.
		<ul> <li>Software: Includes software dedicated to</li> </ul>
		managing the storage systems, including creation
		and setup, storage maintenance, reporting, security,
		monitoring, backup/restore, archival, replication,
		media handling and data migration/tiering.
		Disaster recovery: Includes the hardware,
		software, facilities and contracts specifically
		dedicated to disaster recovery for storage
		management.
		Outsourcing: Includes third party and outsource
		contracts, such as managed storage services and
		cloud-based storage.
		• Personnel: In-house costs for government
		personnel (salaries and benefits) and costs for
		contract personnel supporting
		operations/maintenance, engineering/technical
		services, planning and process management,
		services administration, management and
		administration allocated to storage systems.
Maintenance	Federal Accounting	Maintenance refers to the activity necessary to keep
	Standards Advisory Board	an asset functioning as designed during the O&M
	Statement of Federal	phase of an Investment. Maintenance activities may

Term	Source Document	Definition
	Financial Accounting Standards Number 10	also include, but are not limited to, operating system upgrades, technology refreshes, and security patch implementations. Some maintenance
		activities should be managed as projects and reported in Section B of Major IT Investment
		Update. As defined in the Federal Accounting Standards Advisory Board Statement of Federal
		Financial Accounting Standards Number 10, maintenance excludes activities aimed at expanding the capacity of an asset or otherwise upgrading it to serve needs different from or significantly greater than those originally intended
Major IT	OMB Memo M-15-14	than those originally intended.  An IT Investment in Part 1 and Part 2 of the IT
Investment	SMB Mello M 13 1.	Portfolio requiring special management attention because of its importance to the mission or function to the government; significant program or policy implications; high executive visibility; high
		development, operating, or maintenance costs;
		unusual funding mechanism; or definition as major
		by the Agency's CPIC process. Agencies should
		also include all "major automated information system" as defined in 10 U.S.C. § 2445 and all
		"major acquisitions" as defined in the OMB
		Circular A-11 Capital Programming Guide
		consisting of information resources. OMB may
		work with the Agency to declare IT Investments as
		major IT Investments. Agencies must consult with assigned OMB desk officers and Resource
		Management Offices (RMOs) regarding which
		Investments are considered "major." Investments
		not considered "major" are "non-major."
Managing	Federal IT Shared Services	This term refers to the lead Agency that is
Partner	Strategy, May 2, 2012	responsible for coordinating the implementation of the E-Gov or LoB initiative. The managing partner maintains an IT shared service with approval by
		Agency leadership for Intra-Agency services, and
		also by OMB for Inter-Agency services. The
		Managing Partner organization, often referred to as
		the Program Management Office (PMO), develops, implements, and maintains financial and service
		models as well as contracts with Customers and
		Suppliers using strategic sourcing vehicles
		whenever practicable. The Managing Partner PMO
		is responsible for the success of the IT shared service, and reports using metrics developed by the
		Federal Agency for its own Intra-Agency IT shared
		services, and by the Federal CIO Council's Shared
		Services Subcommittee for Inter-Agency LoB.
		Managing Partners are also responsible for
		maintaining contracts with Customer Agencies that

Term	Source Document	Definition
		allow the Customer Agency to terminate the contract if specified levels of service are not maintained.
Modular Development	Contracting Guidance to Support Modular Development, June 14, 2012	An approach that focuses on the delivery of specific Investments, projects, or activities of an overall capability by progressively expanding upon delivered capabilities until the full capability is realized. Investments may be decomposed into discrete projects, increments, or useful segments, each of which is undertaken to develop and implement products and capabilities that the larger Investment delivers. For more information, see Contracting Guidance to Support Modular Development (OMB, June 14, 2012).
Mobile Devices	OMB Circular A-11 (2010)	Total non-desktop, non-laptop, small form factor wireless end user device costs, including: hardware (including handsets, tablets, and wireless modems such as air cards), software, labor, maintenance, and service (including network service, such as cellular voice and data plans). Help desk costs should not be included here.
Net Savings	OMB Circular A-131	The amount of cost savings (per <u>Circular A-131</u> ) minus the cost required to implement and operate the cost savings or cost avoidance strategy.
Network Standard Investment	IT Budget - Capital Planning Guidance	Includes both local area networks (LAN) as well as landline voice phone capabilities (non-mobile). Physical and wireless local area network connecting equipment within the core data centers and connecting end users in office working areas to the Agency's broader networks. Wide area network equipment, labor and support services directly connecting data centers, offices and third parties. Also includes voice resources which enable or distribute voice services through on premise equipment including PBX, VoIP, voicemail and handsets.
Network storage	OMB Circular A-130	Applies to any data processing environment (such as production, backup, DR/COOP, test, development, etc.) and includes:  • Hardware (storage controllers, storage servers): Includes all dedicated storage hardware devices such as controllers, servers, disk arrays, tape libraries, and optical jukeboxes, as well as supplies (media) used to store data offline such as tapes.  • Software: Includes software dedicated to managing the storage systems, including creation and setup, storage maintenance, reporting, security, monitoring, backup/restore, archival, replication, media handling and data migration/tiering.

Term	Source Document	<ul><li>Definition</li><li>Disaster recovery: Includes the hardware,</li></ul>
		software, facilities and contracts specifically
		dedicated to disaster recovery for storage
		management.
		Outsourcing: Includes third party and outsource
		contracts, such as managed storage services and
		cloud-based storage.
		Personnel: In-house costs for government
		personnel (salaries and benefits) and costs for
		contract personnel supporting
		operations/maintenance, engineering/technical
		services, planning and process management,
		services administration, management and
		administration allocated to storage systems.
		<i>Note</i> : Dollars should only appear in ONE category,
		for example network storage OR mainframes and
		servers.
New IT	IT Budget - Capital Planning	This term refers to an IT Investment and its
Investment	Guidance	associated projects that is newly proposed by the
mvesunent	Guidance	Agency and that has not been previously
		reported/funded by OMB. An asset(s) within an
		Investment that is essentially replaced by a new
		system or technology may be reported as a new,
		distinct Investment, with its own defined life cycle
		costs, or may be included within the current
		Investment.
Non-Major IT	IT Budget - Capital Planning	This term refers to any IT Investment in the
Investment	Guidance	Agency's IT Portfolio that does not meet the
		definition of "major IT Investment" (01), "Funding
		Transfer Investment" (04) or "IT Migration
		Investment" (03). All non-major IT Investments
		must be reported in the Agency IT Investment
		Portfolio. For more details see section 10 of CPIC
		IT Portfolio Guidance.
Ongoing IT	IT Budget - Capital Planning	Ongoing IT Investment refers to an Investment and
Investment	Guidance	its associated assets, including both maintenance
		projects and operational activities, that has been
		through a complete Budget Cycle with OMB with
		respect to the President's Budget for the current
		year (CY) — in this case, for FY 2017.
Operational	Capital Planning Guide;	This term refers to a method of examining the
Analysis	GAO-13-87	ongoing performance of an operating asset
•		Investment and measuring that performance against
		an established set of cost, schedule, and
		· · · · · · · · · · · · · · · · · · ·
		Investment's objectives could be better met, how
		performance goals. An operational analysis is, by nature, less structured than performance reporting methods applied to developmental projects and should trigger considerations of how the

Term	Source Document	Definition
Operations	OMB Circular A-130;	costs could be reduced, and whether the organization should continue performing a particular function. Guidance for Operational Analysis is described in the Capital Programming Guide. Best Practices can also be found in GAO's GAO-13-87 report.  This term refers to the day-to-day management of
	IT Budget - Capital Planning Guidance	an asset in which the asset is in operations production environment and produces the same product or provides a repetitive service. Operations include, but are not limited to, activities that operate data centers, help desks, operational centers, telecommunication centers, and end-user support services. Operational activities are located in Section C of the Major IT Investment Update part of the FY16 CPIC Guidance.
Operations and Maintenance (Steady State) Costs	IT Budget - Capital Planning Guidance	Operations & Maintenance Costs refers to the expenses required to operate and maintain an IT asset that is operating in a production environment. O&M costs include costs associated with operations, maintenance activities, and maintenance projects needed to sustain the IT asset at the current capability and performance levels. It includes Federal and contracted labor costs, corrective hardware and software maintenance, voice and data communications maintenance and service, replacement of broken or obsolete IT equipment, overhead costs, business operations and commercial services costs, and costs for the disposal of an asset. Also commonly referred to as steady state.
Partner (Customer) Agency	Federal IT Shared Services Strategy, May 2, 2012	This term refers to the Agency in an inter/intra Agency collaboration (such as an E-Gov or LoB initiatives or a shared services). The Federal Agency or sub-organization that contracts with and pays a Managing Partner to receive an IT shared service. The Customer Agency organization may be required to interact with a Supplier for the coordination of day-to-day service issues. The Managing Partner handles major contract issues and resolves escalation items with Suppliers. The Partner Agency usually provides resources (e.g., funding, FTEs, in-kind) for the management, development, deployment, or maintenance of a common solution. The partner Agency is also responsible for including the appropriate line items in its own Agency IT Investment Portfolio budget submission, and reflecting the amount of the contribution for each of the initiatives to which the Agency provides resources.

Term	Source Document	Definition
Performance	FEA Consolidated Reference	PRM refers to one of six reference models of the
Reference	Model Document, Version	FEA. The PRM allows Agencies to better manage
Model (PRM)	2.3;	the business of government at a strategic level, by
Woder (Fravi)	GPRA 2010 Public Law 111-	providing a means for using the EA to measure the
	352	success of Investments and their impact on strategic
	<del></del>	outcomes. The PRM establishes a line of sight to
		outcomes and a common language to describe the
		outputs and measures used to achieve strategic
		objectives through coupled business services
		(mission and support). The PRM shows the linkage
		between internal business components and the
		achievement of business and customer-centric
		outputs and outcomes. Most importantly, the PRM
		helps to support planning and decision-making
		based on comparative determinations of which
		programs and services are more efficient and
		effective. The PRM is both a taxonomy and a
		standard method for performance measurement as it
		provides for a common approach to performance
		and outcome measurements throughout the
		Executive Branch of the Federal Government, as is
		required by the Government Performance and
		Results Modernization Act of 2010 (P.L. 111-352).
		Current PRM service codes can be found in PRM version 3.
Performance-	FAR 37.101	Performance-Based Acquisition Management refers
Based	1'AK 37.101	to a documented, systematic process for program
Acquisition		management, which includes the integration of
Management		program scope, schedule and cost objectives, the
- Tranagement		establishment of a baseline plan for
		accomplishment of program objectives, and the use
		of earned value techniques for performance
		measurement during execution/acquisition of the
		program. This type of management includes
		prototypes and tests to select the most cost-effective
		alternative during the planning phase; the work
		during the acquisition phase; and any
		developmental, modification, or upgrade work done
		during the O&M phase. A performance-based
		acquisition (as defined in the FAR 37.101) or
		contract/agreement with a defined quality assurance
		plan that includes performance standards/measures
		should be the basis for monitoring contractor or in-
DI '	40 11 0 0 0 11 21 7	house performance of this phase.
Planning	40 U.S.C. § 11315;	Planning refers to preparing, developing, or
	OMB Circular A-130	acquiring the information used to design the asset;
		assess the benefits, risks, and risk-adjusted costs of
		alternative solutions; and establish realistic cost,
		schedule, and performance goals for the selected
		alternative, before either proceeding to full

Term	Source Document	Definition
		acquisition of the capital project or useful
		component or terminating the project. Planning
		must progress to the point where the Agency is
		ready to commit to achieving specific goals for the
		completion of the acquisition before proceeding to
		the acquisition phase. Information gathering
		activities to support planning may include market
		research of available solutions, architectural
		drawings, geological studies, engineering and
		design studies, and prototypes. Planning may be
		general to the overall Investment or may be specific
		to a useful component. For Investments developed
		or managed using an incremental or agile
		methodology, planning will be conducted
		throughout the entire acquisition, focusing on each
		iteration/sprint.
Platform as a	NIST Special Publication	The capability provided to the consumer to deploy
Service (PaaS)	800-145 - The NIST	onto the cloud infrastructure consumer-created or
Cloud	Definition of Cloud	acquired applications created using programming
Computing	Computing	languages, libraries, services, and tools supported
Computing	Computing	by the provider. The consumer does not manage or
		control the underlying cloud infrastructure
		including network, servers, operating systems, or
		storage, but has control over the deployed
		applications and possibly configuration settings for
		the application-hosting environment (NIST Special
		Publication 800-145 - The NIST Definition of Cloud
		Computing).
PortfolioStat	OMB memo M-13-09;	PortfolioStat refers to a face-to-face, evidence-
Review	FY13 PortfolioStat	based review of an Agency's IT portfolio. Reviews
Review	Guidance: Strengthening	can be used to identify and address a broad range of
	Federal IT Portfolio	issues, including management of commodity IT,
	Management	duplication of Investments, and alignment with the
	Wanagement	Agency's mission and strategy. More detail
		regarding the PortfolioStat process is described in
		OMB memo M-13-09 – Fiscal Year 2013
		PortfolioStat Guidance: Strengthening Federal IT
		Portfolio Management
Post-	Capital Programming Guide;	PIR refers to an evaluation of how successfully the
Implementation	OMB Circular A-130	Investment or project objectives were met and how
Review (PIR)	On the Chemical II 150	effective the project management practices were in
ROTION (I III)		keeping the Investment or project on track. A PIR
		can be conducted after a project has been
		completed, or after an Investment concludes the
		implementation phase. Additional details regarding
		the PIR process is described in the Capital
		Programming Guide.
Privacy Impact	OMB Memo M-03-22	Privacy Impact Assessment is a process for
Assessment	ONID MOINO M-03-22	examining the risks and ramifications of using IT to
1 100C00IIICIII		Chairming the risks and rainfreductions of using 11 to

Term	Source Document	Definition
		collect, maintain, and disseminate information from or about members of the public in an identifiable form. The process also is also used to identify and evaluate protections and alternative processes to mitigate the impact to privacy of collecting such information. Consistent with OMB guidance M-03-22 regarding implementing the privacy provisions of the E-Government Act, Agencies must conduct and make publicly available PIAs for all new or significantly altered IT Investments that administer information in an identifiable form collected from or about members of the public.
Private Cloud	NIST Special Publication 800-145 - The NIST Definition of Cloud Computing	Cloud computing technology in which the cloud infrastructure is provisioned for exclusive use by a single organization comprising multiple consumers (e.g., business units). It may be owned, managed, and operated by the organization, a third party, or some combination of them, and it may exist on or off premises. (NIST Special Publication 800-145 - The NIST Definition of Cloud Computing).
Product Backlog	Forthcoming Agile Development GuidanceAgile Methodology	This term refers to a comprehensive to-do list, expressed in priority order based on the business value each piece of work will generate.
Product Owner	Forthcoming Agile Development GuidanceAgile Methodology	The Product Owner is responsible for maximizing the value of the product and the work of the Development Team. The Product Owner is the sole person responsible for managing the Product Backlog. Product Backlog management includes: Clearly expressing Product Backlog items; Ordering the items in the Product Backlog to best achieve goals and missions; Optimizing the value of the work the Development Team performs; Ensuring that the Product Backlog is visible, transparent, and clear to all, and shows what the Scrum Team will work on next; and, Ensuring the Development Team understands items in the Product Backlog to the level needed.  The Product Owner may do the above work, or have the Development Team do it. However, the Product Owner remains accountable.  The Product Owner is one person, not a committee. The Product Owner may represent the desires of a committee in the Product Backlog, but those wanting to change a Product Backlog item's priority must address the Product Owner.  For the Product Owner to succeed, the entire

Term	Source Document	Definition
		organization must respect his or her decisions. The Product Owner's decisions are visible in the content and ordering of the Product Backlog. No one is allowed to tell the Development Team to work from a different set of requirements, and the Development Team isn't allowed to act on what anyone else says.
Project	40 U.S.C. § 11315; OMB Circular A-130	This term refers to a temporary endeavor undertaken to accomplish a unique product or service with a defined start and end point and specific objectives that, when attained, signify completion. Projects can be undertaken for the development, modernization, enhancement, disposal, or maintenance of an IT asset. Projects are composed of activities. When reporting project status, to the maximum extent practicable, Agencies should detail the characteristics of "increments" under modular contracting as described in the Information Technology Management Reform Act of 1996 (ITMRA, also known as the "Clinger-Cohen Act") and the characteristics of "useful segments," as described in OMB Circular A-130.
Project Manager Level of Experience	Federal IT Project Manager Guidance Matrix published by the CIO Council	This term refers to the specific certification(s) or number of years of direct project management experience that the PM holds. Examples of PM certifications include FAC-P/PM, Project Management Institute's Project Management Professional (PMP), and other recognized certifications. Refer to Federal IT Project Manager Guidance Matrix published by the CIO Council.
Provisioned IT Service	IT Budget - Capital Planning Guidance	Provisioned IT Service is a new category of funds that must be reported as appropriate. A "Provisioned IT Service" refers to an IT service that is (1) owned, operated, and provided by an outside vendor or external government organization (i.e., not managed, owned, operated, and provided by the procuring organization) and (2) consumed by the Agency on an as-needed basis. Provisioned IT services are considered subcategories of DME and O&M. Examples of Provisioned IT Service may include the purchase of E-Gov LoB from another Federal Agency, or the purchase of SaaS, PaaS, IaaS from a private service provider, or the purchase of shared services or cloud services. Provisioned IT Service excludes Software Licenses but includes both Intra-Agency and Inter-Agency Shared Services.
Public Cloud	NIST Special Publication 800-145 - <u>The NIST</u>	Cloud computing technology in which the cloud infrastructure is provisioned for open use by the

Term	<b>Source Document</b>	Definition
	Definition of Cloud	general public. It may be owned, managed, and
	Computing	operated by a business, academic, or government
		organization, or some combination of them. It exists
		on the premises of the cloud provider. (NIST
		Special Publication 800-145 - The NIST Definition
		of Cloud Computing).
Records	44 U.S.C. § 3502;	Records refers to all books, papers, maps,
	OMB Circular A-130	photographs, machine-readable materials, or other
		documentary materials, regardless of physical form
		or characteristics, made or received by an Agency
		of the United States Government under Federal law
		or in connection with the transaction of public
		business. Records may also include items that are
		preserved or appropriate for preservation by that
		Agency or its legitimate successor as evidence of
		the organization, functions, policies, decisions,
		procedures, operations, or other activities of the Federal Government or because of the
		informational value of data in them. Library and museum material made or acquired and preserved
		solely for reference or exhibition purposes, extra
		copies of documents preserved only for
		convenience of reference, and stocks of
		publications and processed documents are may not
		be included as records.
Release	Forthcoming Agile	A Release is a release of a product that is shipped to
	Development GuidanceAgile	the customer. Each development project has a set
	Methodology	number of releases, and within the releases can be
		multiple versions if that is how the Product Owner
		or Manager sets up the schedule.
		Example for Release #0001:
		Version 1: login, logout, password management
		Epics: 1
		Sprints: 3
		Total Story Points: 48
		Version 2: purchase history
		Version 3: saving preferences
Risk	Capital Programming Guide	Risk Management refers to a systematic process of
Management		identifying, analyzing, and responding to risk. It
_		includes maximizing the probability and
		consequences of positive events and minimizing the
		probability and consequences of adverse events to
		overall objectives. Risk management should be
		conducted throughout the entire life cycle of the
		program.
Risk	Capital Programming Guide	Risk Management Plan refers to a documented and
Management		approved plan developed at the onset of the
Plan		Investment and maintained throughout that

Term	Source Document	Definition
		specifies the risk management process.
"Shadow IT" or "Hidden IT"	OMB Memo M-15-14	Refers to spending on IT that is not fully transparent to the Agency CIO and/or IT resources included as a portion of a program that is not primarily of an "information technology" purpose but delivers IT capabilities or contains IT resources. For example, a grants program that contains a portion of its spending on equipment, systems, or services that provide IT capabilities for administering or delivering the grants.
Shared Service Provider	IT Budget - Capital Planning Guidance	This term refers to the provider of a technical solution and/or service that supports the business of multiple Agencies using a shared architecture. For Multi-Agency services, this is the Managing Partner of the Investment.
Shared Services	Federal IT Shared Services Strategy, May 2, 2012	This term refers to services that are provided by one Federal organization to other Federal organizations that are outside of the provider's organizational boundaries. Shared services may be Intra-Agency or Inter-Agency. There are three categories of shared services in the Federal Government: commodity IT, support, and mission services.  • Commodity IT – including IT infrastructure and Enterprise IT services.  • Support Services –capabilities that support common business functions performed by nearly all Federal organizations. These include functional areas such as budgeting, financial, human resources, asset, and property and acquisition management.  Shared Commodity IT and Support Services are considered to be IT; associated costs must be included/reported as part of the IT Portfolio.  • Mission Services – These are core purpose and functional capabilities of the Federal Government; such as disaster response, food safety, national defense, and employment services.
Software as a Service (SaaS) Cloud Computing	NIST Special Publication 800-145 - The NIST Definition of Cloud Computing	The capability provided to the consumer to use the provider's applications running on a cloud infrastructure. The applications are accessible from various client devices through either a thin client interface, such as a web browser (e.g., web-based e-mail), or a program interface. The consumer does not manage or control the underlying cloud infrastructure including network, servers, operating systems, storage, or even individual application capabilities, with the possible exception of limited user-specific application configuration settings (see NIST Special Publication 800-145 - The NIST

Term	Source Document	Definition
		<u>Definition of Cloud Computing</u> ).
Standard IT Infrastructure, Security and Management Investment	IT Budget - Capital Planning Guidance	See also IT Management, IT Security and Compliance, Data Center and Cloud, Network and End User Standard Investment definitions.
Standard	IT Budget - Capital Planning	Formerly Part 3: IT Infrastructure Investments that
Investment	Guidance  Guidance	have been disaggregated to their discrete components and managed separately.
Standard Investment Report	IT Budget - Capital Planning Guidance	Reports submitted on a regular basis to accompany Standard Investments, which include performance metrics, projects, and a variety of other metrics specific to the type of infrastructure
TBM IT Cost Pool and IT Tower Definitions	TBM Council v2 IT Budget - Capital Planning Guidance	See Appendix E.
TechStat Accountability Review	OMB Memo M-10-31	This term refers to a face-to-face, evidence-based review of an IT program with Bureau/Agency leadership and OMB as appropriate. TechStat sessions enable the Federal Government to turn around, halt, or terminate IT Investments that do not produce dividends for the American people. More detail regarding the TechStat process is described in the TechStat Training Deck (see <a href="https://cio.gov/deliver/techstat">https://cio.gov/deliver/techstat</a> ).
Telecommunications	44 U.S.C. § 3542; OMB Circular A-130; OMB Circular A-11 (2010)	Includes telecommunications that are organized, procured and managed and/or operated by the Agency. Services may be provided for elements such as voice (voicemail, legacy voice service, and VoIP), data communications through the Wide Area Network (WAN)/Local Area Network (LAN) and associated access/transport options, Trusted Internet Connection (TIC), non-desktop Audio and Video Teleconference (VTC), and associated communications infrastructure elements (e.g., Structured Cabling Costs).  • Voice Network/Services are (WASP/WITS, Legacy Analogue/Digital Voice, Voice Mail, Conference Bridge, automated operator services, and VoIP).  • Wide Area Network (WAN) is a private, public or hybrid geographically dispersed network.  • Local Area Network (LAN) is a private, public, or hybrid local area network.  • Trusted Internet Connection (TIC) infrastructures, which provide a layer of consolidation and security for internet facing traffic.  • Video Teleconferencing (VTC) is a collaborative

Term	Source Document	Definition
		meeting communications method. Only shared (non-desktop) locations should be included under telecommunications unless the desktop instance is a part of a specialized VTC used for remote or ad hoc shared connectivity. Typically utilizes PRI, IP, ISDN or Ethernet for connectivity.  • Labor Costs including - FTE, Contract Support, Managed Services, and Other elements. Excludes cellular equipment, devices or services which are included in Mobile Devices.
Unique Investment Identifier (UII)	OMB Memo M-11-33	UII refers to a persistent numeric code applied to an Investment that allows the identification and tracking of an Investment across multiple FYs of an Agency's IT portfolio. The UII is composed of a three-digit Agency code concatenated with a nine-digit unique Investment number generated by the Agency. Some nine-digit numbers are reserved for OMB to assign and may not be assigned by Agencies, as controlled by the restrictions described in the section on "Variable Information." http://www.whitehouse.gov/sites/default/files/omb/memoranda/2011/m11-33.pdf - Page 14
User Stories	AgileManifesto.org	This term refers to high level requirements written by the project stakeholders or customers. These requirements are prioritized and further developed during sprints and determined acceptable by product owner or manager and stakeholders or customers.
Web Hosting, Infrastructure, and Content	OMB Circular A-11 (2010)	The following describes Infrastructure, and Content Management, Web Hosting:  • IT Infrastructure Maintenance involves the planning, design, and maintenance of an IT Infrastructure to effectively support automated needs (e.g., platforms, networks, servers, printers).  • Content Management includes capabilities to manage the storage, maintenance and retrieval of documents and information of a system or website.  • Web Hosting refers capabilities to manage and provide availability to a web site or application, often bound to a Service Level Agreement (SLA).  • Where appropriate, overlapping dollars should be entered in Mainframes and Servers only.

## APPENDIX D. IT SECURITY CAPABILITY DEFINITIONS

NIST Framework Function	Capability	Definition
Identify	Continuous Diagnostics and Mitigation (CDM)	Costs associated with implementing and maintaining the tools associated with the CDM program. This includes costs associated with software licensing, support (contractor and/or Federal employee), and appropriate training.
Identify	Non-CDM ISCM - Asset Inventory (HW, SW)	Costs associated with ISCM capabilities related to maintaining awareness of hardware and software assets connected to the Agency network that do not fall under the CDM program.
Identify	Non-CDM ISCM - Detecting, alerting, and blocking unauthorized assets	Costs associated with ISCM capabilities related to the detection of unauthorized hardware and software (i.e.whitelisting), the alerting of security personnel, and the subsequent blocking of unauthorized assets that do not fall under the CDM program.
Identify	Attainment and renewal of system ATOs	Costs associated with the attainment and renewal, either annual or continuous, of authorizations to operate (ATOs) for Agency information systems. This includes costs associated with security control testing and system-specific contingency planning and testing.
Identify	Standards Development and Propagation	Cybersecurity is becoming more standards-based to further improve automation, interoperability, and efficiency. NIST has the lead to develop standards, coordinate, and support Agencies.
Identify	Other Identify Capabilities	To include other cybersecurity costs associated with the Identify function that have not been accounted for in other capability areas, including for management. Agencies must specify the activities attributed to this capability category and the spending associated with each activity. Agency spending in Other Identify Capabilities should not exceed 10% of total spending in the Identify function area.
Protect	Trusted Internet Connections	Costs associated with the acquisition and maintenance of Trusted Internet Connections (TICs) or obtaining services via a government Trusted Internet Connection Access Provider (TICAP) or a Managed Trusted Internet Protocol Services (MTIPS) provider.
Protect	Credentialing	Credentialing is a system by which identification cards, such as Personal Identity Verification (PIV) cards, or other tokens are used to authenticate a person and transmit skills, qualifications, and other attributes associated with that identity. This includes requiring authentication to access data/data systems; utilizing a physical token (e.g., ID badge) that reflects a particular level of assurance (LOA) required for access to a physical or logical enterprise enclave; verifying and maintaining the verification of a particular end-user's identity; federating the identities/access/authorities granted; and confirming the identity of a potential user before being allowed access to the physical or logical enclaves of the enterprise.  For Agencies that provide credentialing services, the spending for such services should be called out as a separate

NIST Framework Function	Capability	Definition
Protect	Authorization and Least Privilege	Credentialing capability from the Agency's internal capabilities.  Least privilege is the principle that only the minimum necessary rights should be assigned to a subject and should be in effect for the shortest duration necessary. This includes managing the particular usage rights an authorized user has on a device or system; utilizing mechanisms by which a previously authenticated users are allowed to perform actions such as using a particular system within the enterprise; and ensuring authorization after access involves the user roles assigned and the access privileges this extends to data systems.
Protect	Insider Threat	Per Executive Order 13587, Agencies are each required to establish an Insider Threat Program. This program should include capabilities for deterring, detecting, and mitigating insider threat; leveraging counterintelligence (CI), security, information assurance, and other relevant functions and resources to identify and counter insider threats; monitoring and auditing information for insider threat detection and mitigation; developing and implementing sharing policies and procedures; promulgating additional department and Agency guidance, if needed, to reflect unique mission requirements; implementing and performing self-assessments of compliance with insider threat policies and standards; and enabling independent assessments.
		This should incorporate spending previously included under the Data Visibility capability.
Protect	Security Configuration Compliance and Auditing	Configuration management is the discipline and processes that keep track of how hardware, operating systems, software versions, and updates that are installed are deployed as part of the enterprise computing infrastructure. From a security standpoint, using unauthorized configurations is a negative and changes to configurations may be indicators of compromise that should be blocked from access until remedied.
		This should incorporate spending previously included under the Configuration Management capability).
Protect	Vulnerability Management	Proactively managing vulnerabilities can reduce or eliminate the potential for exploitation and involve considerably less time and effort than responding after an exploitation. This metric includes costs associated with the identification, assessment, and management of security vulnerabilities. This includes patch management.
Protect	Vulnerability Testing and Analysis	Assessing the vulnerability of an enterprise by multiple means of vulnerability scanning and penetration testing, including automated Penetration Testing, formal Red Team Exercise, and continuous Red Team hacking to identify remaining vulnerabilities. This includes services provided by the DHS

NIST Framework Function	Capability	Definition
		National Cybersecurity Assessment and Technical Services (NCATS) team and those acquired under the GSA Highly Adaptive Cybersecurity Services (HACS) Special Item Numbers (SINs).  Formerly Vulnerability Assessment
Protect	Security Training	Costs associated with the creation and utilization of cybersecurity awareness and training (CSAT) materials, including tools, design, and training completion tracking. This includes conducting phishing exercises and role-specific training for users with significant security capabilities.
Protect	Cloud Services	The practice of acquiring cloud services and applications and ensuring they meet adequate security expectations. This includes assessing potential cloud services for alignment with established FedRAMP security baselines; acquiring tools to enhance the security of cloud-based applications; granting Agency ATOs for systems and service with an existing FedRAMP ATO; and the granting of ATOs to cloud service providers.
Protect	Data Safeguarding – Data At Rest	Safeguarding data at rest involves strong data encryption. This begins with individual encrypted files, progressing to device encryption, data set encryption, etc. Ultimately, it can include data destruction to prevent compromise, including such concepts as remote data wiping and ephemeral data.
Protect	Data Encryption - Data in Motion	Safeguarding data in motion requires encryption as well, starting with methods of encrypted file transfer, encrypted emails, and progressing through transport layer security/SSL to virtual private networks to highly secure individual data networks.
Protect	Research & Development	R&D related to cyber security and information assurance to protect computer-based systems from actions that compromise or threaten to compromise the authentication, availability, integrity, or confidentiality of these systems and/or the information they contain.
Protect	Counterintelligence	Information gathered and activities conducted to protect against cyber espionage, other intelligence activities, or sabotage conducted for or on behalf of foreign powers, organizations, or persons, or international terrorist activities.
Protect	Other Protect Capabilities	To include other cybersecurity costs associated with the Protect function that have not been accounted for in other capability areas, including for management. Agencies must specify the activities attributed to this capability category and the spending associated with each activity. Agency spending in Other Protect Capabilities should not exceed 10% of total spending in the Protect function area.
Detect	Anti-Phishing	The practice of implementing technologies and processes and that reduce the risk of malware introduced through email and social engineering. This includes anti-phishing and -spam

NIST Framework Function	Capability	Definition
		filters; analyzing incoming email traffic using sender authentication, reputation filters, embedded content detection, and suspicious attachments; and utilizing sender authentication protocols on outgoing email traffic to allow recipients to verify the originator.
Detect	Data Loss Prevention	Data Loss Prevention refers to technology deployed at the user endpoint or network level that is designed to discover sensitive content and block its exfiltration from the control of the enterprise. DLP systems are principally concerned with the data exiting a perimeter gateway, including emails, instant messages and Web 2.0 applications. However, this can be extended to copying of sensitive data to other media, such as a thumb drive; inappropriate collection and storage on a user endpoint; or printing of sensitive data.
Detect	Intrusion Prevention	The practice of intrusion prevention involves blocking and reporting suspicious activity on the enterprise perimeter or network. These can be security threats or policy violations. Intrusion prevention can include dropping of malicious packets, blocking/filtering a specific URL, and so forth.
Detect	Malware Defense	Includes the cost of anti-virus solutions, as well as tools designed for anti-exploitation, blocking known phishing websites and IP addresses, scanning assets for malware prior to connecting to an unclassified network, and/or web content filtering.
Detect	Other Detect Capabilities	To include other cybersecurity costs associated with the Detect function that have not been accounted for in other capability areas, including for management. Agencies must specify the activities attributed to this capability category and the spending associated with each activity. Agency spending in Other Detect Capabilities should not exceed 10% of total spending in the Detect function area.
Respond	Incident Management & Response	Costs associated with responding to and managing information security incidents. This includes case management – recording, ticketing, tracking, reporting, resolution – of a security incident; Security Operations Center (SOC) operators; and incident response planning and testing.
Respond	Other Respond Capabilities	To include other cybersecurity costs associated with the Respond function that have not been accounted for in other capability areas, including for management. Agencies must specify the activities attributed to this capability category and the spending associated with each activity. Agency spending in Other Respond Capabilities should not exceed 10% of total spending in the Respond function area.
Recover	Disaster Recovery	Costs associated with returning a system or systems to operating capability following a disaster, including through the use of back-up and restore techniques, duplicate "continuity of operations (COOP) sites", cloud-based restoration, or full

NIST Framework Function	Capability	Definition
		cloud-based COOP operations.
Recover	Incident Recovery	Costs associated with remediating the impacts of a particular cyber-related (electronic) incident (per OMB memorandum M-15-01) to return the system, application, or e-mail to normal, non-threatening behavior.
Recover	Incident Notification	The practice of providing public/internal notifications to potentially impacted persons following cybersecurity incidents involving the possible loss of PII and offering remediation for those adversely affected. This includes assessing potential impact to the public or internal populations; issuing public/internal notifications following an incident; tracking the issuance of notifications; and the acquisition and use of credit monitoring and credit repair services.
Recover	Other Recover Capabilities	To include other cybersecurity costs associated with the Recover function that have not been accounted for in other capability areas, including for management. Agencies must specify the activities attributed to this capability category and the spending associated with each activity. Agency spending in Other Recover Capabilities should not exceed 10% of total spending in the Recover function area.

## APPENDIX E. TECHNOLOGY BUSINESS MANAGEMENT IT COST POOLS AND IT TOWER DEFINITIONS

The list of TBM Tower definitions is provided below:

Tower	Sub-Tower	Definition
Data Center	Enterprise Data Center	Purpose-built data center facilities that house and protect critical IT equipment including the space, power, environment controls, racks, cabling, and "smart hand" support.
	Other Facilities	Computer rooms and MDF/IDF/telco closets that house IT equipment in corporate headquarters, call centers, or other general purpose office buildings.
Compute	Servers	Physical and virtual servers running a version of Microsoft's Windows Server or the Linux operating system; includes hardware, software, labor and support services. Optional Level 3 categories include: Windows, Linux and Public Cloud Compute.
	Unix	Servers running vendor-specific, proprietary Unix operating systems (e.g., IBM AIX, Sun Solaris, HP UX); includes hardware, software, labor and support services.
	Midrange	Servers running IBM AS/400 platform including hardware, software, labor and support services.
	Converged Infrastructure	Purpose-built appliances that provide compute, storage and network capabilities in one box.
	Mainframe	Traditional mainframe computers and operations running legacy operating systems.
Storage	Online Storage	Central storage such as SAN, NAS and similar technologies for the distributed compute infrastructure; includes the equipment, software and labor to run and operate. Optional Level 3 categories include: On-Prem, Public Cloud Storage.
	Offline Storage	Offline storage resources used for archive, backup & recovery to support data loss, data corruption, disaster recovery and compliance requirements of the distributed storage.
	Mainframe Online Storage	Mainframe attached storage arrays and the associated equipment, software and labor to run and operate.
	Mainframe Offline Storage	Any storage resources used for archive, backup & recovery to support data loss, data corruption, disaster recovery and compliance requirements of the

Tower	Sub-Tower	Definition
		mainframe storage.
Network	LAN/WAN	Physical and wireless local area network connecting equipment within the core data centers and connecting end users in office working areas to the company's broader networks. Wide area network equipment, labor and support services directly connecting data centers, offices and third parties (excludes telecom and communication services). Optional Level 3 categories include: LAN, WAN.
	Voice	Voice resources which enable or distribute voice services through on-premise equipment including PBX, VoIP, voicemail and handsets (excludes telecom and communication services).
	Transport	Data network circuits and associated access facilities and services; includes dedicated and virtual data networks and internet access. Also includes usage associated with mobility and other data transit based on usage billing. Voice network circuits and associated access facilities and services. Also includes usage associated with standard telephone calls and 800 number service. Both voice and data transport may include terrestrial and non-terrestrial (e.g., satellite) technologies.  Optional Level 3 categories include: Data, Voice.
Output	Central Print	Central print services; often provided to support customer billing or customer documentation support processes. Unit of measure: page.
End User	Workspace	Client compute physical desktops, portable laptops, thin client machines, peripherals (including monitors, pointer devices and attached personal printers) used by individuals to perform work.
	Mobile Devices	Client compute tablets, smart phones (iOS, Android, Windows Mobile) and apps used by individuals to perform work.
	End User Software	Client related software used to author, create, collaborate and share documents and other content. Examples include email, communications, messaging, word processing, spreadsheets, presentations, desktop publishing, graphics and others. Optional Level 3 categories include Productivity; Communications; Collaboration.

Tower	Sub-Tower	Definition
	Network Printers	Printers located on or near users' desktops. Examples include network connected personal printers, ink-jet printers, laser printers, departmental or copy-room printers. Only include network connected printers. Do not include printers connected to an end user computer. Also include multi-functional
	Conferencing & AV	Audio and video conferencing equipment typically used in conference rooms and dedicated telepresence rooms to enable workforce communications.
	IT Help Desk	Centralized Tier 1 help desk resources that handle user requests, answer questions and resolve issues.
	Deskside Support	Local support resources that provide on-site support for moves, adds, changes and hands on issue resolution.
Application	Application Development	Resources involved with the analysis, design, development, code, test and release packaging services associated with application development projects.  Optional Level 3 categories include: Development, QA
	Application Support & Operations	The operations, support, fix and minor enhancements associated with existing applications.
	Business Software	Software expenditures including licensing, maintenance and support related to off-the-shelf software purchases.
	Database	Distributed database services focused on the physical database (versus the logical design) including DBAs, DBMS, tools and operational support.
	Middleware	Distributed platform, application and system integration resources enabling cross application development, communications and information sharing.
	Mainframe Database	Mainframe database services focused on the physical database (versus the logical design) including the DBAs, DBMS, tools and operational support.
	Mainframe Middleware	Mainframe platform, application and system integration resources enabling cross application development, communications and information sharing.
Delivery	IT Service Management	Resources involved with the incident, problem and change management activities as part of the IT Service Management process (excludes the Tier 1 help desk).
	Project Management	Resources involved with managing and supporting IT

Tower	Sub-Tower	Definition
	33.2 2 3 3 3	related projects including business and IT-driven initiatives.
	Client Management	Resources or "account managers" aligned with the lines of business to understand business needs, communicate IT products, services and status of IT projects.
	Operations Center	Centralized IT Operations Center resources including monitoring and intervention e.g., NOC (network operations center), GOC (global operations center).
Security & Compliance	Security	IT Security resources setting policy, establishing process & means, measuring compliance and responding to security breaches. Optional Level 3 categories include: Cyber Security.
	Compliance	IT Compliance resources setting policy, establishing controls and measuring compliance to relevant legal and compliance requirements. Optional Level 3 categories include: Data Privacy.
	Disaster Recovery	IT Disaster Recovery resources setting DR policy, establishing process & means, dedicated failover facilities, performing DR testing. NOTE: DR designated equipment is included directly in its own sub-Tower (e.g., extra servers for DR are included in Compute Tower, etc.).
IT Management	IT Management & Strategic Panning	IT management and administration resources; typically CIO, senior IT leaders and administrative support including centralized IT strategy and planning.
	Enterprise Architecture	Enterprise architecture services including business, information, application and technical architecture to drive standardization, integration and efficiency among business technology solutions.
	IT Finance	Resources involved in the planning, budgeting, spend management and chargeback of IT expenditures and the costing of IT products and services.
	IT Vendor Management	Resources involved in the selection, contract management, oversight, performance management and general delivery of services by 3rd party vendors and external service providers.

The list of TBM cost pool definitions is provided below:

Cost Pool	Cost Sub-Pool	Definition
	Operatin	ng Expenditures (OpEx)
Internal Labor	Expense	Employee wages, benefits, expenses & occupancy. This represents government employees.
External Labor	Expense	External contractor fees, travel, and expenses. This represents contractors when contractor labor is known and not just wrapped up into "Outside Services" contract costs.
Outside Services	Consulting	External consulting project-based services.
	Managed Service Providers	External managed service providers.
	Cloud Service Providers	External public cloud service providers including IaaS, PaaS, and SaaS.
Hardware	Expense	Hardware expense of non-capitalized purchases (e.g., spare parts, consumables or equipment below capitalization threshold).
	Lease	Hardware lease expenditures (e.g., hardware purchased through a supplier or financial services leasing arrangement).
	Maintenance & Support	Hardware maintenance and support expenditures.
	Depreciation & Amortization	Hardware depreciation of capitalized purchases.
Software	Expense	Software expense of non-capitalized software purchases.
	Subscription	Software subscription expenditures.
	Maintenance & Support	Software maintenance and support expenditures.
	Depreciation & Amortization	Software depreciation of capitalized software license purchases & software development efforts.
Facilities and Power	Expense	Data center space, power, security and other operating expenses (e.g., co-location facility services, electricity, water, etc.).
	Lease	Data center lease expenditures.
	Maintenance & Support	Data center maintenance & support expenditures.

Cost Pool	Cost Sub-Pool	Definition
	Depreciation &	Data center depreciation of facility build and leasehold
	Amortization	improvements (e.g., raised floor Investments,
		power/PDU infrastructure, and rack build-out).
Telecom	Expense	Voice and data network connectivity expenses
		including circuit and usage expenditures.
	Lease	Telecom lease expenditures.
	Maintenance & Support	Telecom maintenance & support expenditures.
	**	Depreciation/amortization of any capitalized telecom
	Depreciation &	expenditures; typically, this will show up under
	Amortization	Hardware or Facilities depreciation/amortization.
Other	Other	Miscellaneous or non-standard expenses.
Internal Services	Shared Service	Miscellaneous charges received from other internal
		shared services groups (e.g., HR service fees from the
		HR department). Real estate management fees for
		space and power should be included in the Facilities
		and Power cost pool. Note: Organizational
		components transferring funding to another component
		would list the funding under internal services. The
		receiving organization would report in the
		contributions field and represent the costs in the
		appropriate cost pool(s).
		xpenditures (CapEx)
Internal Labor	Capital	Capitalized labor (internal employees)
External Labor	Capital	Capitalized labor (external contractors)
Hardware	Capital	Capitalized hardware expenditures
Software	Capital	Capitalized software expenditures
Outside Services	Capital	Capitalized services
Facilities & Power	Capital	Capitalized leasehold improvements
Telecom	Capital	Capitalized telecom expenditures